JUDICIAL BRANCH

ANNUAL STATISTICAL REPORT

FISCAL YEAR 2016



Photo Crec Idréa N. Cháv

Supreme Court of Colorado

2 EAST 14TH AVENUE DENVER, CO 80203 (720) 625-5460

NANCY E. RICE CHIEF JUSTICE

I am pleased to present the Judicial Department's annual statistical report, providing data on probation programs and the number and type of cases filed and resolved in Colorado's courts during the fiscal year that ended June 30, 2016. The information in the report presents an overview of our efforts to expand access to justice, improve management of people sentenced to probation, and ensure all disputes filed in the state's courts get the attention they should. Here, I want to highlight a relatively new program that has improved the public's access to the legal system.

Some counties in Colorado have financial limitations that have led to deferred courthouse maintenance or renovation. That, along with the simple fact that many courthouses around the state are decades old, provided the impetus to create a grant fund to help update our court facilities. House Bill 2014-1096 created the Underfunded Courthouse Facility Commission, which is tasked with distributing grant funds to help counties with financial limitations ensure their courthouses are secure, efficient and welcoming. The third round of grants will be awarded later this year. So far, the commission has granted \$2.6 million to 13 counties for work ranging from improvements to security and layout to helping fund new courthouse construction.

Grants have ranged from a few thousand dollars to help fund small remodeling projects to \$1.1 million to help with construction of a new courthouse. In Dolores County, for example, a \$7,615 grant went toward enclosing the previously open court clerk's space, providing a secure door and intake window to help ensure the confidentiality of personal and financial information stored in files, as well as creating space for a public access computer terminal. Prowers County used a \$100,000 grant to repair or replace nearly 100-year-old curbs and sidewalks to ensure safe access to the courthouse in Lamar. A \$1.1 million grant to Alamosa County will supplement voter-approved funding to replace a deteriorating courthouse that lacks modern security, safety, comfort and technological features.

The Underfunded Courthouse Facility grants program is one example of the Colorado Judicial Department's continuing commitment to ensuring equal access for all to the legal system; to treating all with dignity, respect and concern; and to cultivating public trust and confidence through the thoughtful stewardship of public resources.

Sincerely,

Nang E. Rico Nancy E. Rice

Forward	<i>i</i>
Colorado Judicial Districts Map	ii
Organization Chart of the Judicial Department	iii

I. SUPREME COURT

List of Supreme Court Justices	_1
Narrative	_2
Table 1: Supreme Court Caseload, Fiscal Year 1978 to Fiscal Year 2016	_3
Table 2: Distribution of Case Filings in the Supreme Court, Fiscal Year 1990 to Fiscal Year 2016	_4
Table 3: Distribution by Type of Case Filed in the Supreme Court, Fiscal Year 2007 to Fiscal Year 2016	_5
Table 4: Distribution of Case Terminations, Fiscal Year 1992 to Fiscal Year 2016	_6
Table 5: Supreme Court Written Opinions, Fiscal Year 2005 to Fiscal Year 2016	_ 7
Table 6: Distribution of Supreme Court Cases at Issue, End of Fiscal Year 2016	_8
Table 7: Distribution of Supreme Court Cases Not at Issue, End of Fiscal Year 2016	_8

II. COURT OF APPEALS

List of Court of Appeals Judges	9
Narrative	10
Table 8: Caseload of Court of Appeals, Fiscal Year 1974 to Fiscal Year 2016	11
Table 9: Distribution of Case Filings and Percent Change for Fiscal Year 2015 and Fiscal Year 2016	
	12
Table 10: Distribution of Case Terminations and Percent Change for Fiscal Year 2015 and Fiscal Year	2016
	12
Chart A: Case Filings and Terminations	13

III. DISTRICT COURT

List of District Court Judges	_14
Narrative	_15
Chart 1 and Chart 2: District Court Case Filings- Proportion of Cases by Class, Ten Year Comparison, Fiscal Year 2005 and Fiscal Year 2016	_16
Table 11: District Court Filings, Terminations and Percent Change for Fiscal Year 2015 and Fiscal Year 2016	_17
Table 12: District Court Caseload, Fiscal Year 2005 to Fiscal Year 2016	_18
Table 13: District Court Filings. Terminations and Percent Change, Fiscal Year 2015 to Fiscal Year 2016	619
Table 14: District Court Filings and Terminations for Fiscal Year 2016 20- 20- 20-	-21
Table 15: Court and Jury Trials for District Court for Fiscal Year 2016 22-	-23
Table 16: Civil Filings by Case Type for Fiscal Year 201624-	-31

Table 17: Domestic Filings by Case Type for Fiscal Year 2016	32-33
Table 18: Criminal Filings by Case Type for Fiscal Year 2016	34-39
Table 19: DUI Felony Filings by District for Fiscal Year 2016	40
Table 20: Juvenile Filings by Case Type for Fiscal Year 2016	41-44
Table 21: Juvenile Delinquency Filings by Case Type for Fiscal Year 2016	45-52
Table 22: Mental Health Filings by Case Type for Fiscal Year 2016	53-54
Table 23: Probate Filings by Case Type for Fiscal Year 2016	55-62

IV. COUNTY COURT

List of Cou	unty Court Judges	63
Narrative _		64
	d 4: Filings- Proportion of Cases by Type, Ten Year Comparison, Fiscal Year 2005 and Fis	scal 65
Table 24:	Filings, Terminations and Percent Change for Fiscal Year 2015 and Fiscal Year 2016	66
Table 25: (County Court Caseload, Fiscal Year 2007 to Fiscal Year 2016	67
Table 26: (County Court Filings, Terminations and Percent Change, Fiscal Year 2015 to Fiscal Year 2	2016 _
		68
Table 27: 0	County Court Filings and Terminations for Fiscal Year 2016	_ 69-70
Table 28: (Court and Jury Trials for County Court for Fiscal Year 2016	_ 71-72
Table 29: 1	DUI/DWAI Filings by District for Fiscal Year 2016	73
Table 30: (Civil Filings by Case Type for Fiscal Year 2016	_ 74-75
Table 31:	Misdemeanor Filings by Case Type for Fiscal Year 2016	_ 76-83
Table 32: S	Small Claims by Case Type for Fiscal Year 2016	_ 84-85
Table 33:	Traffic Filings by Case Type for Fiscal Year 2016	_ 86-87

V. WATER COURT

List of Water Court Judges	88
Narrative	89
Table 34: Filings, Claims and Percent Change for Fiscal Year 2015 and Fiscal Year 2016	90

VI. OFFICE OF DISPUTE RESOLUTION

Narrative	91
Table 35: ADR Services Provided by Case Type and Disposition Percentage, Fiscal Year 2016	
	92
Table 36: ADR Services Provided by District and Case Type, Fiscal Year 2016	93
Table 37: Mediation Services Provided by District and Case Type, Fiscal Year 2016	94

VII. FINANCIAL INFORMATION

Narrative	95
Chart 6: Colorado Judicial Branch, Fiscal Year 2016 Statewide Total Appropriations	96
Chart 7: Colorado Judicial Branch, Fiscal Year 2016 Judicial Appropriation by Agency	96
Chart 8: Colorado Judicial Branch, Fiscal Year 2016 Judicial Appropriation by Major Program	97
Chart 9: Colorado Judicial Branch, Fiscal Year 2016 Judicial Appropriation by Major Cost Recovery_	97
Narrative Collections	98
Table 38: Colorado Judicial Branch, Collections	99
Chart 5: Restitution Assessments and Collections (non-DOC)	_ 100
Chart B: Restitution By Year of Sentence1	01-106

VIII. COLORADO PROBATION

List of Chief Probation Officers	107
Probation Overview	108-110
Table 39: Grand Totals – Adult Regular, Private, Juvenile Regular, Intensive Programs, Monitoring Investigations for Fiscal Year 2015 and Fiscal Year 2016	
Table 40: Colorado Adult Probation State Regular and Non-DUI/DWAI Private Combined Successful/Unsuccesful Terminations Fiscal Year 2016	112
Regular Adult State Probation	

Regular Adult State Probation

Table 41: Adult Probation: Fiscal Year 2016 Investigations	_113
Table 42: Adult Probation: Fiscal Year 2016 New Clients by Offense Type	_114
Table 43: Adult Probation: Fiscal Year 2016 New Clients by Court of Origin	_115
Table 44: Adult Probation: Fiscal Year 2016 New Clients by Supervision Type	_116
Table 45: Adult Probation: Fiscal Year 2016 New Clients by Gender	_117
Table 46: Adult Probation: Fiscal Year 2016 New Clients by Age	
Table 47: Adult Probation: Fiscal Year 2016 New Clients by Ethnic Group	_119
Table 48: Adult Probation: Fiscal Year 2016 Successful/Unsuccesful Terminations	_120
Table 49: Adult Probation: Fiscal Year 2016 All Probation Supervision Closure Types	_121
Table 50: Adult Probation: Fiscal Year 2016 Type of Revocation	
Table 51: Adult Probation: Fiscal Year 2016 Length of Stay	_123
Table 52: Adult Probation: Fiscal Year 2016 State Adult and All Private Adult Probation Active Client	
June 30, 2016	_124
Table 53: Adult Probation: Fiscal Year 2016 Active Clients Risk Levels on June 30, 2016	_125
Table 54: Adult Probation: Fiscal Year 2016 Regular Adult, Domestic Violence and Sex Offender Clien Risk Levels on June 30, 2016	t _126
Table 55: Adult Probation: Fiscal Year 2016 Problem Solving Court, Mental Health and Economic Crir	пе

 Table 55: Adult Probation: Fiscal Year 2016 Problem Solving Court, Mental Health and Economic Crime

 Client Risk Levels on June 30, 2016
 127

Private Probation

Table 56: Private Probation: Fiscal Year 2016 New Clients by Supervision Type	128
Table 57: Private Probation: Fiscal Year 2016 New Clients by Gender	129
Table 58: Private Probation: Fiscal Year 2016 New Clients by Age: Non DUI/DWAI	130
Table 59: Private Probation: Fiscal Year 2016 New Clients by Age: DUI/DWAI	131
Table 60: Private Probation: Fiscal Year 2016 New Clients by Ethnic Group: Non DUI/DWAI	132
Table 61: Private Probation: Fiscal Year 2016 New Clients by Ethnic Group: DUI/DWAI	133
Table 62: Private Probation: Fiscal Year 2016 Successful/Unsuccesful Terminations	134
Table 63: Private Probation: Fiscal Year 2016 All Closure Types: Non DUI/DWAI	135
Table 64: Private Probation: Fiscal Year 2016 All Closure Types: DUI/DWAI	136
Table 65: Private Probation: Fiscal Year 2016 Type of Revocation	137
Table 66: Private Probation: Fiscal Year 2016 Length of Stay	138
Table 67: Private Probation: Fiscal Year 2016 Active Non-DUI/DWAI Client Risk Levels on June 30	, 2016
	139

Table 68: Private Probation: Fiscal Year 2016 Active DUI/DWAI Client Risk Levels on June 30, 2016 _ 140

Regular Juvenile Probation

Table 69: Juvenile Probation: Fiscal Year 2016 Investigations	141
Table 70: Juvenile Probation: Fiscal Year 2016 New Clients by Offense Type	142
Table 71: Juvenile Probation: Fiscal Year 2016 New Clients by Supervision Type	143
Table 72: Juvenile Probation: Fiscal Year 2016 New Clients by Gender	144
Table 73: Juvenile Probation: Fiscal Year 2016 New Clients by Age	145
Table 74: Juvenile Probation: Fiscal Year 2016 New Clients by Ethnic Group	146
Table 75: Juvenile Probation: Fiscal Year 2016 Successful/Unsuccesful Terminations	147
Table 76: Juvenile Probation: Fiscal Year 2016 All Probation Supervision Closure Types	148
Table 77: Juvenile Probation: Fiscal Year 2016 Type of Revocation	149
Table 78: Juvenile Probation: Fiscal Year 2016 Length of Stay	150
Table 79: Juvenile Probation: Fiscal Year 2016 Active Client Risk Levels on June 30, 2016	151
Table 80: Juvenile Probation: Fiscal Year 2016 Active Juvenile Regular and Juveniles Who Have Commit	ted
Sexual Offenses Client Risk Levels, on June 30, 2016	152
Table 81: Juvenile Probation: Fiscal Year 2016 Active Problem Solving Court and Mental Disorder Clien	ıt
Risk Levels on June 30, 2016	153

Probation Intensive Programs: Adult Intensive Supervision Probation (AISP):

 Table 82: Adult Intensive Supervision (AISP)/Limit Setter Intensive Probation (LISP): Fiscal Year 2016
 New Clients by Order Type ____ _____ 154

 Table 83: Adult Intensive Supervision (AISP)/Limit Setter Intensive Probation (LISP): Fiscal Year 2016
 Successful/Unsuccessful Terminations _____ 155

Table 84: Adult Intensive Supervision (AISP)/Limit Setter Intensive Probation (LISP): Fiscal Year 2010 Discharges	
Table 85: Adult Intensive Supervision (AISP)/ Limit Setter Intensive Probation (LISP): Fiscal Year 201 Type of Revocation	
Sex Offender Intensive Supervision Probation (SOISP):	
Table 86: Sex Offender Intensive Supervision (SOISP): Fiscal Year 2016 New Clients by Order Type	
Table 87: Sex Offender Intensive Supervision (SOISP): Fiscal Year 2016 Successful/Unsuccesful Termiantions	
Table 88: Sex Offender Intensive Supervision (SOISP): Fiscal Year 2016 Discharges	
Table 89: Sex Offender Intensive Supervision (SOISP): Fiscal Year 2016 Type of Revocation	
Female Offender Program (FOP):	
Table 90: Female Offender Program (FOP): Fiscal Year 2016 New Clients by Order Type	162
Table 91: Female Offender Program (FOP): Fiscal Year 2016 Successful/Unsuccesful Terminations	
	_ 163
Table 92: Female Offender Program (FOP): Fiscal Year 2016 Discharges	_ 164
Table 93: Female Offender Program (FOP): Fiscal Year 2016 Type of Revocation	165
Juvenile Intensive Supervision Probation (JISP):	
Table 94: Juvenile Intensive Supervision (JISP): Fiscal Year 2016 New Clients by Order Type	_ 166
Table 95: Juvenile Intensive Supervision (JISP): Fiscal Year 2016 Successful/Unsuccesful Terminations	_167
Table 96: Juvenile Intensive Supervision (JISP): Fiscal Year 2016 Discharges	_ 168
Table 97: Juvenile Intensive Supervision (JISP): Fiscal Year 2016 Type of Revocation	_ 169
Intensive Programs Summary:	
Table 98: Intensive Programs Active Clients Summary on June 30, 2016	_170
Victim Services:	
Table 99: Summary of Victim Services Fiscal Year 2012 to Fiscal Year 2016	
Table 100: Victims Services Notifications for Fiscal Year 2016 Table 101: Victim Services Notification of Critical Probation Events for Fiscal Year 2016	_ 172 173
Table 101. Vicum Scroles Inolyteanon of Critical I robation Elenis for Listal Tear 2010	_ 175
Alcohol and Drug Driving Safety Programs (ADDS):	
Table 102: ADDS: Fiscal Year 2016 New State DUI/DWAI Monitored Clients	_ 174
Table 103: ADDS: Fiscal Year 2016 New State DUI/DWAI Monitored Clients by Gender	_ 175
Table 104: ADDS: Fiscal Year 2016 New State DUI/DWAI Monitored Clients by Ethnic Group	_ 176
Table 105: ADDS: Fiscal Year 2016 New State DUI/DWAI Monitored Clients by Age	_ 177
Table 106: ADDS: Fiscal Year 2016 State DUI/DWAI Monitored Clients Successful/Unsuccessful	

Terminations_____

Table 107: ADDS: Fiscal Year 2016 State DUI/DWAI Monitored Clients Closure Types	_ 179
Table 108: ADDS: Fiscal Year 2016 State DUI/DWAI Monitored Clients Type of Revocation	_ 180
Table 109: ADDS: Fiscal Year 2016 State DUI/DWAI Monitored Clients Length of Stay	181
Table 110: ADDS: Fiscal Year 2016 Total Active DUI/DWAI Monitored Clients on June 30, 2016	182

IX. GLOSSARY OF TERMS

Probation	183-184
Supreme Court	_ 185-186
Trial Courts	187-212

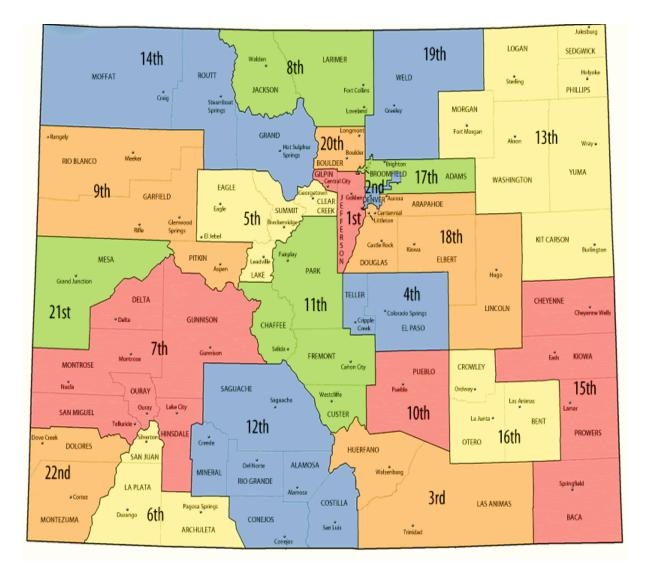
Foreword

The Colorado Judicial Branch joins the Legislative and Executive branches to form the government of the State of Colorado. The Judicial Branch is charged with two responsibilities: resolving disputes and supervising offenders on probation.

The Colorado Judicial Department Annual Statistical Report for Fiscal Year 2015 provides information about the Colorado state courts. Profiled in this report are caseload statistics for the Colorado Supreme Court, Court of Appeals, District Courts, County Courts, Water Courts, as well as summarized financial information for the Judicial Department.

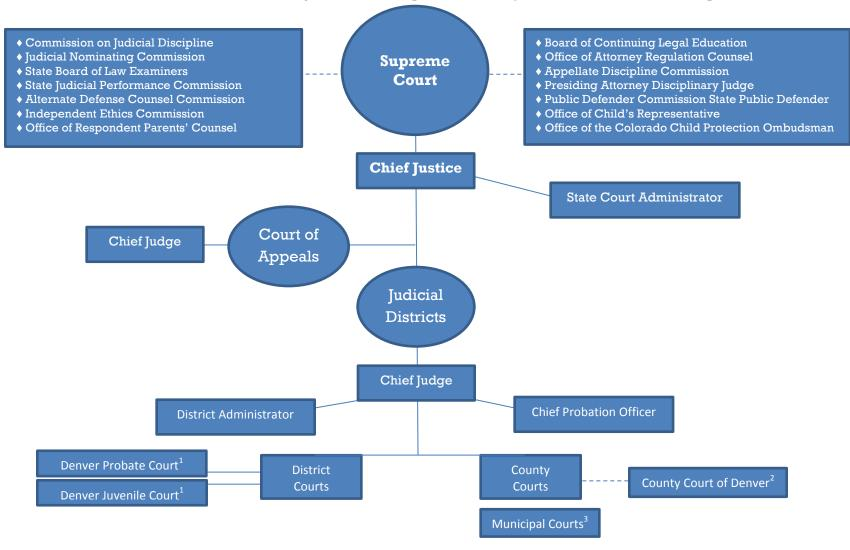
All references in this report reflect data gathered for Fiscal Year 2016 (July 1, 2015 through June 30, 2016), unless otherwise specified. This report is also available electronically by accessing the Colorado Judicial Department's Web site at <u>www.courts.state.co.us</u>. If you need additional information regarding this document, please contact the Office of the State Court Administrator, Court Services Division or Division of Probation Services at (720) 625-5000.

Colorado Judicial Districts



Organization Chart

The Colorado court system consists of the Supreme Court, an intermediate Court of Appeals, district courts and county courts. Each county has both a district court and a county court. Special probate and juvenile courts created by the Colorado Constitution exist in the City and County of Denver. Colorado statutes also authorize locally funded municipal courts with jurisdiction limited to municipal ordinance violations.



1 Exclusive to the City and County of Denver. In the rest of the state, the district court is responsible for juvenile and probate matters.

2 The Denver County Court functions as a municipal as well as a county court and is separate from the state court system.

3 Created and maintained by local government but subject to Supreme Court rules and procedures.

SECTION I: SUPREME COURT

Supreme Court Justices and Appointment Dates

Chief Justice Nancy E. Rice

Appointed: August 5, 1998 Appointed Chief Justice: January 8, 2014

> Nathan B. Coats Appointed April 24, 2000

Alison H. Eid Appointed February 15, 2006

Monica M. Márquez Appointed September 8, 2010

Brian D. Boatright Appointed November 21, 2011

William W. Hood, III Appointed January 13, 2014

Richard L. Gabriel Appointed June 23, 2015

Gregory J. Hobbs, Jr.

Appointed April 18, 1996 Retired September 1, 2015

*This list consists of Justices that served during Fiscal Year 2016

Colorado Supreme Court

The Colorado Supreme Court is the state's court of last resort. Its decisions are binding on all County and District Courts, as well as the Court of Appeals.

The Supreme Court is composed of seven justices who serve renewable 10-year terms. The Chief Justice is selected from the membership of the body and serves at the pleasure of the majority of the justices. The Chief Justice also serves as the executive head of the Colorado Judicial Department and is the ex officio chair of the Supreme Court Nominating Commission. The Chief Justice appoints the Chief Judge of the Court of Appeals and the Chief Judge of each of the state's 22 judicial districts, and is vested with the authority to assign judges (active or retired) to perform judicial duties.

Requests to review decisions of the Colorado Court of Appeals constitute a majority of the Supreme Court filings. The Supreme Court also has direct appellate jurisdiction over cases in which a statute has been held to be unconstitutional, cases involving decisions of the Public Utilities Commission, writs of habeas corpus, cases involving adjudication of water rights, summary proceedings initiated under the Election Code, and prosecutorial appeals concerning search and seizure questions in pending criminal proceedings. All of these appeals are filed directly with the Supreme Court, and, these cases bypass the Court of Appeals. The Supreme Court also has exclusive jurisdiction to promulgate rules governing practice and procedure in civil and criminal actions.

Colorado's attorneys are licensed and disciplined by the Supreme Court. The court's attorney regulation system, funded by attorney registration fees, regulates the profession. In addition, the court oversees the State Court Administrator, Board of Continuing Legal Education, Board of Law Examiners, Commission on Judicial Discipline, and Unauthorized Practice of Law Committee.

Oral arguments are open to the public and you are welcome to visit the court. The clerk's office can assist you in planning a court visit. For more information, please contact Clerk of the Colorado Supreme Court, at 2 East 14th Avenue, Denver, Colorado 80203; or call (720) 625-5150 or (800) 888-0001.

Case announcements, oral argument schedules, rules, Chief Justice Directives, protocols, links to committees and commissions, and general information about the court is available on the Judicial Branch's website at:

http://www.courts.state.co.us/Index.cfm.

Table 1: Supreme Court Caseload Fiscal Years 1978 through 2016

Fiscal Year	Cases Pending July 1	Cases Filed	Total Caseload	Cases Terminated(a)	Case Pendii June 3
1079 70	250	044	1 201	077	111
1978-79	350	941	1,291	877	414
1979-80	414	950	1,364	893	471
1980-81	471	966	1,437	979	458
1981-82	458	1,052	1,510	1,006	504
1982-83	504	971	1,475	1,038	437
1983-84	437	1,069	1,506	950	556
1984-85	556	967	1,523	1,011	512
1985-86	512	988	1,500	973	527
1986-87	527	970	1,497	1,036	461
1987-88	461	1,022	1,483	1,001	482
1988-89	482	1,198	1,680	1,215	465
1989-90	465	1,300	1,765	1,261	504
1990-91	504	1,265	1,769	1,326	443
1991-92	443	1,313	1,756	1,286	470
1992-93	470	1,251	1,721	1,261	460
1993-94	460	1,277	1,737	1,290	447
1994-95	447	1,358	1,805	1,316	489
1995-96	489	1,401	1,890	1,368	522
1996-97	522	1,511	2,033	1,432	601
1997-98	601	1,520	2,121	1,561	560
1998-99	560	1,525	2,085	1,609	476
1999-00	476	1,617	2,093	1,563	530
2000-01	530	1,367	1,897	1,425	472
2001-02	472	1,368	1,840	1,415	425
2002-03	425	1,401	1,826	1,441	385
2003-04	385	1,317	1,702	1,319	383
2004-05	383	1,466	1,849	1,451	398
2005-06	398	1,393	1,791	1,400	391
2006-07	391	1,534	1,925	1,450	475
2007-08	475	1,657	2,132	1,760	372
2008-09	372	1,643	2,015	1,554	461
2009-10	461	1,518	1,979	1,554	425
2010-11	425	1,387	1,812	1,440	372
2011-12	372	1,494	1,866	1,612	254
2012-13	254	1,457	1,711	1,508	203
2012-10	204	1,465	1,668	1,401	267
2014-15	267	1,549	1,816	1,624	192
2015-16	192	1,494	1,686	1,522	164

Table 2:

Distribution of Case Filings in the Supreme Court Fiscal Years 1992 thorugh Fiscal Year 2016

		Transfers		
	Direct	From Court	Reopene	
Fiscal Year	Filings	of Appeals	d Cases	Total Filings
1991-92	1,292	21	0	1,313
1992-93	1,235	16	0	1,251
1993-94	1,270	7	0	1,277
1994-95	1,356	2	0	1,358
1995-96	1,389	11	1	1,401
1996-97	1,507	4	0	1,511
1997-98	1,517	3	0	1,520
1998-99	1,521	4	0	1,525
1999-00	1,613	4	0	1,617
2000-01	1,363	4	0	1,367
2001-02	1,361	7	0	1,368
2002-03	1,393	8	0	1,401
2003-04	1,310	7	0	1,317
2004-05	1,463	3	0	1,466
2005-06	1,387	6	0	1,393
2006-07	1,530	4	0	1,534
2007-08	1,653	4	0	1,657
2008-09	1,638	5	0	1,643
2009-10	1,504	14	0	1,518
2010-11	1,379	8	0	1,387
2011-12	1,485	9	0	1,494
2012-13	1,455	2	0	1,457
2013-14	1,458	7	0	1,465
2014-15	1,534	15	0	1,549
2015-16	1,479	15	0	1,494

Table 3:

Distribution by Type of Case Filed in the Supreme Court Fiscal Years 2009 through 2016

	00 00	00 10	10 11	44.40	40.40	42.44	44 45	45.46
	08-09	09-10	10-11	11-12	12-13	13-14	14-15	15-16
Criminal Appeals	1	1	2	0	0	0	2	0
Original Proceedings	269	318	270	240	259	250	242	227
Petitions in Certiorari	1112	967	909	1005	1039	1026	1089	1075
Civil Appeals (a)	13	19	14	31	5	17	15	5
Interlocutories	17	19	18	16	9	12	9	14
Statutory Reviews (b)	4	16	15	14	4	0	0	35
Habeas Corpus	16	21	25	38	13	28	56	41
Bail Reductions	0	0	0	0	0	0	0	0
Non-Adversary Sentence Reviews	0	0	0	0	0	0	0	0
Interrogatories	0	1	0	0	0	0	0	0
Reapportionment	0	0	0	1	0	0	0	0
Reopened Cases	0	0	0	0	0	0	0	0
Rule 21.1	0	3	0	0	0	0	2	2
Judicial Discipline or Disability	0	0	0	0	0	1	0	0
Request for Stay Pending Appeal	1	0	0	0	0	0	0	0
Unauthorized Practice	21	12	18	17	10	11	13	16
Original Proceedings								
In Discipline	16	26	12	16	4	4	4	3
Disability	0	0	0	1	1	0	0	0
Continuing Legal Education	155	92	89	92	101	87	91	49
Multi-District Litigation	18	22	17	23	12	29	26	27
Total	1,657	1,643	1,517	1,387	1,494	1,457	1,549	1,494

(a) Includes P.U.C. decisions, water cases, and constitutional questions

(b) Includes Ballot Title Reviews

Table 4: Distribution of Case Terminations Fiscal Years 1993 through 2016

	.	Disposed of		Transferred to	
Fiscal	Disposed of by	Without	Total	Court of	Total
Year	Written Opinion	Opinion	Dispositions	Appeals	Terminations
1992-93	181	1,059	1,240	21	1,261
1993-94	192	1,093	1,285	5	1,290
1994-95	233	1,077	1,310	6	1,316
1995-96	193	1,176	1,369	1	1,370
1996-97	214	1,212	1,426	6	1,432
1997-98	187	1,372	1,559	2	1,561
1998-99	196	1,413	1,609	6	1,615
1999-00	111	1,452	1,563	0	1,563
2000-01	128	1,291	1,419	6	1,425
2001-02	121	1,287	1,408	7	1,415
2002-03	85	1,354	1,439	2	1,441
2003-04	89	1,228	1,317	2	1,319
2004-05	93	1,357	1,450	1	1,451
2005-06	78	1,321	1,399	1	1,400
2006-07	86	1,361	1,447	3	1,450
2007-08	99	1,658	1,757	3	1,760
2008-09	67	1,484	1,551	3	1,554
2009-10	75	1,478	1,553	1	1,554
2010-11	98	1,339	1,437	3	1,440
2011-12	76	1,533	1,609	3	1,612
2012-13	77	1,429	1,506	2	1,508
2013-14	88	1,313	1,401	0	1,401
2014-15	67	1,557	1,624	1	1,522

Table 5: Supreme Court Written Opinions Fiscal Years 2006 through 2016

Fiscal Year	Number of Opinions Announcing Judgment of the Court	Number of Partial Concurrences and Dissents	Number of Dissents	Number of Concurrences and Special Concurrences	Total Number of Written Opinions
2005.00	78	7	18	8	111
2005-06		7		•	
2006-07	83	2	19	12	116
2007-08	95	6	32	14	147
2008-09	66	3	33	8	110
2009-10	68	9	22	4	103
2010-11	98	9	29	4	140
2011-12	76	7	33	8	124
2012-13	77	6	27	11	121
2013-14	88	11	27	11	137
2014-15	67	10	16	4	97
2015-16	73	2	27	8	110

*Since FY2001, attorney discipline opinions are issued by the presiding disciplinary judge.

Tables 6 and 7:Distribution of Supreme Court Cases at Issue and Not at IssueEnd of Fiscal Year 2016

Table 6	Distribution of Supreme Court Cases at Issue End of FY 2016							
		Original Proceedings	Certiorari	Appeals	Grievances	Total		
	Cases at issue awaiting oral argument	0	1	0	0	1		
	Cases at issue awaiting submission of briefs	0	0	0	0	0		
	Cases orally argued awaiting opinion	7	29	4	0	40		
	Cases submitted without argument	0	0	1	0	1		
	Opinions announced awaiting action on rehearing	0	2	0	0	2		
	Total	7	32	5	0	44		

Table 7	7 Distribution of Supreme Court Cases Not at Issue End of FY 2016							
	Pending Cases	Total						
	Certiorari granted, awaiting briefs on merits	39						
	Certiorari pending	83						
	Appeals pending	2						
	Original proceedings pending	6						
	Interlocutory appeals pending	8						
	Grievance matters pending	1						
	Unauthorized practice pending	1						
	Judicial discipline pending	0						
	Total	140						

SECTION II: COURT OF APPEALS

Court of Appeals Judges and Appointment Dates

Chief Judge Alan M. Loeb

Appointed: July 15, 1988 Became Chief Judge: June 7, 2013

Daniel M. Taubman Appointed: November 11, 1992

> John D. Dailey Appointed: January 7, 2000

John R. Webb Appointed: February 1, 2002

Dennis Graham Appointed: July 1, 2002

Robert D. Hawthorne Appointed: August 12, 2004

Gilbert M. Roman Appointed: August 1, 2005

David Furman Appointed: December 16, 2005

> Steve Bernard Appointed: July 5, 2006

Diana Terry Appointed: July 5, 2006

Jerry N. Jones Appointed: July 5, 2006 Nancy J. Lichtenstein Appointed: April 30, 2008

> David J. Richman Appointed: June 30, 2008

Laurie A. Booras Appointed: January 13, 2009

Gale T. Miller: Appointed: January 13, 2009

Maria Teresa "Terry" Fox Appointed: January 7, 2011

> Stephanie Dunn Appointed: November 23, 2012

Anthony J. Navarro Appointed: January 18, 2013

Karen M Ashby Appointed: October 1, 2013

Michael H. Berger Appointed: December 17, 2013

Elizabeth L. Harris Appointment: July 23, 2015

Rebecca Rankin Freyre Appointment: November 16, 2015

Colorado Court of Appeals

The Colorado Court of Appeals is the state's intermediate appellate court. Twenty-Two judges, who sit in panels or divisions of three, serve renewable eight-year terms. The mission of the Court of Appeals is to provide the citizens of Colorado with clear, impartial and timely resolution of appealed orders and judgments as provided by law.

The body was created by statute; accordingly, jurisdiction is limited to areas specified by statute, together with the inherent powers granted to all courts in the state. However, in cases of first impression, or where existing law is not dispositive, the Court of Appeals is a law-making court.

The Court of Appeals is generally the first court to hear appeals of judgments and orders in criminal, juvenile, civil, domestic relations and probate matters. In addition, the Court of Appeals has specific appellate jurisdiction over decisions originating from a number of state administrative boards and agencies, including the Industrial Claim Appeals Office. Its determination of an appeal is final unless the Colorado Supreme Court agrees to hear the matter.

Oral arguments are open to the public and you are always welcome to visit the court. For more information pertaining to the Court of Appeals, or to observe oral arguments, contact the Clerk of the Court at (720) 625-5150 or (800) 888-0001. The Court of Appeals is located at 2 East 14th Avenue, Denver, Colorado 80203.

General information about the court and links to published opinions, oral argument schedules, rules and forms and policies are available on-line at http://www.courts.state.co.us/Courts/Court_Of_Appeals/Index.cfm

Table 8:Caseload of Court of AppealsFiscal Years 1975 through 2016

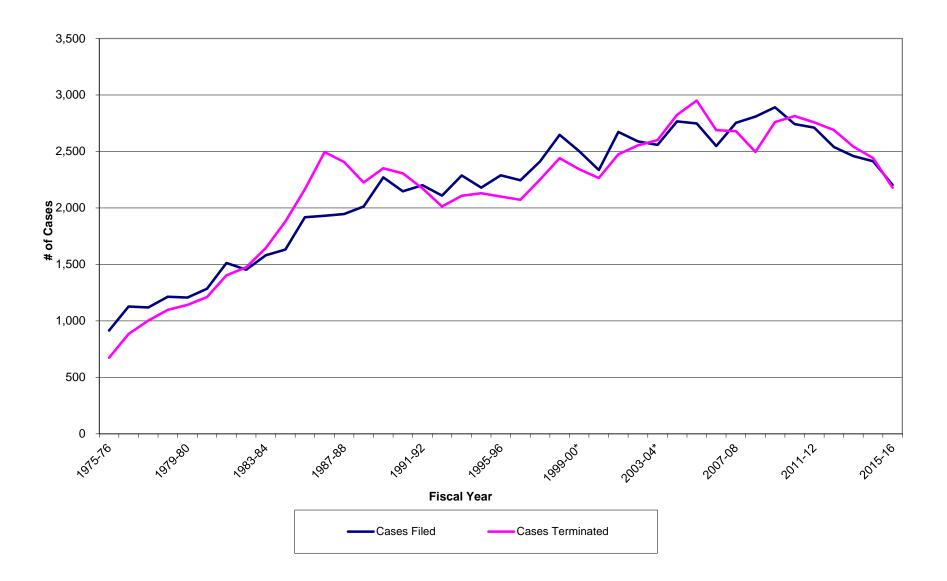
				Cases
Fiscal	Cases Pending	Cases	Cases	Pending
Year	July 1	Filed	Terminated	June 30
i cai	July I	Theu	Terminated	Julie Ju
1975-76	592	915	833	674
1976-77	674	1,128	918	884
1977-78	884	1,119	1,000	1,003
1978-79	1,003	1,214	1,119	1,098
1979-80	1,098	1,207	1,164	1,141
1980-81	1,139	1,285	1,213	1,211
1981-82	1,211	1,512	1,320	1,403
1982-83	1,403	1,453	1,381	1,475
1983-84	1,475	1,580	1,411	1,644
1984-85	1,644	1,631	1,396	1,879
1985-86	1,879	1,917	1,630	2,166
1986-87	2,166	1,930	1,602	2,494
1987-88	2,494	1,946	2,034	2,406
1988-89	2,406	2,012	2,193	2,225
1989-90	2,225	2,270	2,144	2,351
1990-91	2,351	2,147	2,192	2,306
1991-92	2,306	2,201	2,335	2,172
1992-93	2,172	2,109	2,269	2,012
1993-94	2,012	2,287	2,192	2,107
1994-95	2,107	2,179	2,156	2,130
1995-96	2,130	2,289	2,318	2,101
1996-97	2,101	2,245	2,274	2,072
1997-98	2,072	2,410	2,231	2,251
1998-99	2,251	2,647	2,458	2,440
1999-00*	2,440	2,502	2,599	2,343
2000-01	2,343	2,335	2,414	2,264
2001-02	2,264	2,673	2,463	2,474
2002-03*	2,474	2,589	2,510	2,553
2003-04*	2,553	2,558	2,511	2,600
2004-05*	2,600	2,766	2,542	2,824
2005-06	2,824	2,748	2,622	2,950
2006-07	2,950	2,548	2,810	2,688
2007-08	2,688	2,753	2,761	2,680
2008-09	2,680	2,809	2,994	2,495
2009-10	2,495	2,890	2,625	2,760
2010-11	2,760	2,742	2,690	2,812
2011-12	2,812	2,711	2,765	2,758
2012-13	2,758	2,539	2,608	2,689
2013-14	2,689	2,458	2,605	2,542
2014-15	2,542	2,413	2,513	2,442
2015-16	2,442	2,204	2,466	2,180
	•		2000, and 2003-2	
have been ame	nded to reflect	a manual co	unt of open cases	

Table 9 and Table 10:Distribution of Case Filings, Terminations and Percentage ChangeFiscal Years 2015 and 2016

Distribution of Ca	Table 9: se Filings and	Percent Ch	ange
Case Filings	FY 2015	FY 2016	% Change
Criminal	1,020	915	-10.3%
Civil	988	882	-10.7%
ICAO (1)	213	170	-20.2%
Other (juvenile, agency)	192	237	23.4%
Total	2,413	2,204	-8.7%
(1) Industrial Claims Appeals O	ffice		

Distribution of Case Te	erminations a	and Percent	Change
Case Terminations	FY 2015	FY 2016	% Change
Published Opinions	179	193	7.8%
Unpublished Opinions	1,588	1,530	-3.7%
Dismissed	731	728	-0.4%
Transferred to Supreme Court	15	15	0.0%
Total	2,513	2,466	-1.9%

Chart A: Court of Appeals Case Filings and Terminations



SECTION III: DISTRICT COURT

District Court Judges

First Judicial District

Philip J. McNulty, Chief Judge Randall C. Arp Christie Bachmeyer Phillips Margie Enquist Dennis Hall Diego Hunt Ann Gail Meinster Christopher J. Munch Lily W. Oeffler Jeffrey R. Pilkington Tamara Russell Laura A. Tighe Todd L. Vriesman Christopher Zenisek

Second Judicial District

Michael A. Martinez, Chief Judge Karen L. Brody Edward D. Bronfin **Ross Buchanan** Martin F. Egelhoff J. Eric Elliff Ann B. Frick Kandace Gerdes Shelley I. Gilman David Goldberg Morris B. Hoffman A. Bruce Iones Kenneth M. Laff Catherine A. Lemon John W. Madden, IV Andrea P. McCallin Robert L. McGahey, Jr. R. Michael Mullins Sheila A. Rappaport William D. Robbins Elizabeth A. Starrs Michael J. Vallejos Brian Whitney

Denver Juvenile Court David Brett Woods, Presiding Judge Laurie Clark Donna J. Schmalberger

Denver Probate Court Elizabeth D. Leith, Presiding Judge

Third Judicial District Claude W. Appel, Chief Judge Leslie J. Gerbracht

Fourth Judicial District

Gilbert Martinez, Chief Judge William B. Bain Linda Billings Vela **Jill Brady** Robin Chittum Theresa M. Cisneros Edward S. Colt Jann DuBois David A. Gilbert Deborah J. Grohs Barbara L. Hughes Thomas K. Kane Robert L. Lowrey Michael P. McHenry G. David Miller David Prince Marla Prudek Timothy Schutz Larry E. Schwartz Scott A. Sells David L. Shakes Gregory R. Werner

Fifth Judicial District

Mark D. Thompson, Chief Judge Paul R. Dunkelman Frederick W. Gannett Russell H. Granger D. Wayne Patton Karen A. Romeo

Sixth Judicial District

Gregory G. Lyman, Chief Judge Suzanne F. Carlson William L. Herringer Jeffrey R. Wilson

Seventh Judicial District

J. Steven Patrick, Chief Judge Mary E. Deganhart Jeff B. Herron Steven L. Schultz David S. Westfall Keri Yoder

Eighth Judicial District

Stephen J. Schapanski, Chief Judge Carroll Michelle Brinegar Julie K. Field Thomas R. French Stephen E. Howard Daniel J. Kaup Gregory M. Lammons Deven R. Odell

Ninth Judicial District

James B. Boyd, Chief Judge Denise K. Lynch John F Neiley Daniel B. Petre Christopher Seldin

Tenth Judicial District

Deborah R. Eyler, Chief Judge William Alexander David W. Crockenberg Thomas B. Flesher Kim Karn Jill S. Mattoon Larry C. Schwartz

Eleventh Judicial District

Patrick W. Murphy, Chief Judge Stephen A. Groome Ramsey L. Lama Lynette M. Wenner David M. Thorson

Twelfth Judicial District

Pattie P. Swift, Chief Judge Martin A. Gonzales Michael A. Gonzales Patrick Hayes

Thirteenth Judicial District

Michael K. Singer, Chief Judge Charles M. Hobbs Kevin Hoyer Douglas R. Vannoy

Fourteenth Judicial District Michael A. O'Hara III, Chief Judge Shelley A. Hill Mary C. Hoak

Fifteenth Judicial District

Stanley A. Brinkley, Chief Judge Michael Davidson P. Douglas Tallman

Sixteenth Judicial District

Mark A. MacDonnell, Chief Judge Michael A. Schiferl

Seventeenth Judicial District

Patrick T. Murphy, Chief Judge Emily Anderson C. Scott Crabtree Katherine R. Delgado Thomas R. Ensor F. Michael Goodbee Robert W. Kiesnowski, Jr. Edward C. Moss John E. Popovich, Jr. Donald S. Quick Jill-Ellyn Straus Ted C. Tow Mark D. Warner Francis C. Wasserman Craig R. Welling

Eighteenth Judicial District

Carlos Armando Samour, Jr., Chief Judge Michelle Amico Marilyn Leonard Antrim Richard B. Caschette Natalie Chase F. Stephen Collins Christopher C. Cross Phillip Douglas Patricia Herron Jeffrey K. Holmes Kurt A. Horton Gary M. Kramer Paul A. King Fredrick Martinez Bonnie H.McLean Peter Michaelson Charles M. Pratt Gerald J. Rafferty Teresa Slade Michael Spear David Stevens Elizabeth B. Volz Elizabeth A. Weishaupl John Wheeler Shay Whitaker

Nineteenth Judicial District

James F. Hartmann, Chief Judge W. Troy Hause Julie Hoskins Timothy Kerns Marcelo A. Kopcow Shannon Lyons Thomas J. Quammen Elizabeth B. Strobel Todd Taylor

Twentieth Judicial District

Maria Berkenkotter, Chief Judge Ingrid S. Bakke Patrick Butler Andrew Hartman Judith LaBuda Bruce Langer Andrew MacDonald Thomas F. Mulvahill Norma A. Sierra

Twenty-First Judicial District

David A. Bottger, Chief Judge Brian J. Flynn Thomas M. Deister Dick Gurley Valerie J. Robinson

Twenty-Second Judicial District Douglas S. Walker, Chief Judge Todd J. Plewe

*This list consists of Judges that served during Fiscal Year 2016.

District Court

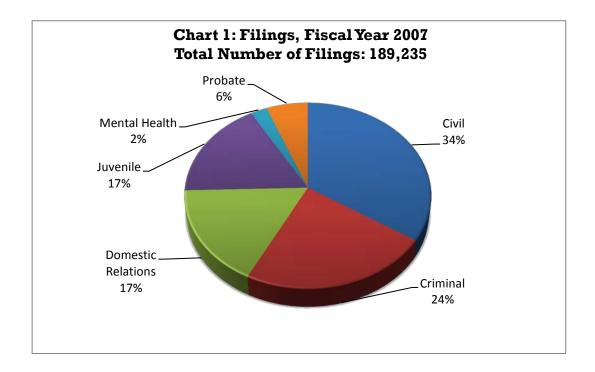
Colorado is sectioned into 22 Judicial Districts encompassing all 64 counties. Across the state, district boundaries are aligned with county lines – some districts include just one county, while others include as many as seven counties. Each district has at least one district court location. The Supreme Court Chief Justice appoints a Chief Judge for each district to serve as the Chief Judicial Officer. In addition, each district has at least one other district court judge who may preside in more than one district court within that judicial district, particularly in rural areas of the state. There were 188 district judges during Fiscal Year 2016.

District judges preside over felony criminal matters, civil claims in any amount, juvenile matters (including adoption, dependency and neglect matters, juvenile delinquency, and paternity actions), probate, mental health, divorce proceedings, and water cases. Additionally, district judges preside over jury trials, handle appeals from Colorado's municipal and county courts, and review decisions of administrative boards and agencies. District decisions may be appealed to the Colorado Court of Appeals and/or to the Colorado Supreme Court.

In Fiscal Year 2016, there were 217,569 case filings at the district court level (excluding water cases). Colorado's district courts were able to terminate 226,765 cases during that same 12-month period. Compared to Fiscal Year 2015, district court filings in Fiscal Year 2016 have increased by 2.40 percent increasing from 221,450 cases to the current level of filings. The greatest area of increase was in Criminal filings, which increased by 12.47 percent. The next greatest area of growth was in Mental Health filings, which increased by 4.95 percent during Fiscal Year 2016.

Information specific to each of the 22 Judicial Districts, including contact information, is available at <u>https://www.courts.state.co.us/Courts/District/Choose.cfm</u>.

Chart 1 and Chart 2: District Case Filings Proportion of Cases by Class - Ten Year Comparison



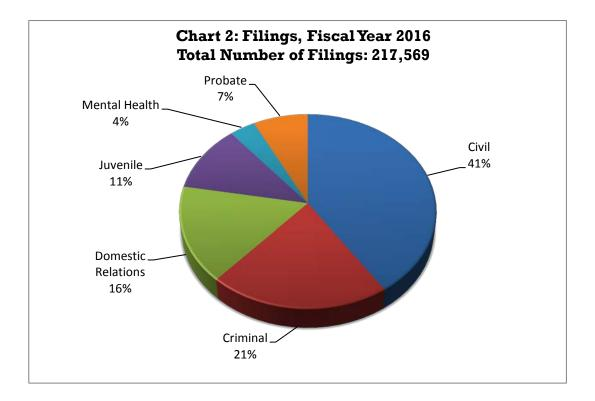


Table 11:

District Court Filings, Terminations, and Percent Change Fiscal Year 2015 and Fiscal Year 2016

Filings Compared to Previous Year								
	EV4E	EV46	Percent					
Case Class	FY15	FY16	Change					
Civil	101,112	88,277	-12.69%					
Criminal	40,903	46,004	12.47%					
Domestic Relations	34,841	34,966	0.36%					
Juvenile	24,681	24,324	-1.45%					
Mental Health	7,326	7,689	4.95%					
Probate	15,728	16,309	3.69%					
Total	224,591	217,569	-3.13%					

Terminations Compared to Previous Year									
			Percent						
Case Class	FY15	FY16	Change						
Civil	101,355	88,758	-12.43%						
Criminal	39,343	42,730	8.61%						
Domestic Relations	34,352	34,877	1.53%						
Juvenile	23,274	22,518	-3.25%						
Mental Health	7,408	7,731	4.36%						
Probate	15,718	16,151	2.75%						
Total	221,450	212,765	-3.92%						

Table 12: District Court Caseload Fiscal Year 2007 to Fiscal Year 2016

Case Class	FY07	FY08	FY09	FY10	FY11	FY12	FY13	FY14	FY15	FY16
CIVIL										
New Cases Filed	64,603	64,199	67,480	116,346	125,597	169,055	108,634	96,325	101,112	88,277
Cases Terminated	65,029	64,021	65,909	117,836	126,804	169,186	111,606	97,728	101,355	88,758
CRIMINAL										
New Cases Filed	44,245	40,494	39,464	36,993	35,966	35,551	37,888	37,966	40,903	46,004
Cases Terminated	45,200	43,396	40,169	37,905	36,324	34,957	37,293	37,615	39,343	42,730
DOMESTIC RELATIONS										
New Cases Filed	32,230	33,025	33,190	35,624	36,009	35,434	34,630	34,907	34,841	34,966
Cases Terminated	31,933	32,518	32,426	34,965	35,748	35,683	34,593	35,067	34,352	34,877
JUVENILE										
New Cases Filed	32,500	33,370	32,165	30,360	29,958	28,731	27,296	24,600	24,681	24,324
Cases Terminated	30,993	32,391	30,170	29,855	29,326	26,462	26,951	23,866	23,274	22,518
MENTAL HEALTH										
New Cases Filed	4,459	4,713	4,795	5,159	5,543	6,064	6,480	7,072	7,326	7,689
Cases Terminated	4,626	4,487	4,865	5,127	5,483	5,744	6,531	7,072	7,408	7,731
PROBATE										
New Cases Filed	11,198	11,551	11,443	12,189	13,655	14,042	15,553	15,203	15,728	16,309
Cases Terminated	11,187	12,574	11,780	12,777	14,067	17,387	15,578	15,387	15,718	16,151
TOTAL										
New Cases Filed	189,235	187,352	188,537	236,671	246,728	288,877	230,481	216,073	224,591	217,569
Cases Terminated	188,968	189,387	185,319	238,465	247,752	289,419	232,552	216,735	221,450	212,765

Table 13: District Court Filings, Terminations, and Percent Change Fiscal Year 2015 and Fiscal Year 2016

District		Filings			Termination	s
			Percent			Percent
	FY15	FY16	Change	FY15	FY16	Change
1	21,260	20,382	-4.13%	20,973	20,116	-4.09%
2	32,254	30,274	-6.14%	32,029	30,031	-6.24%
Juvenile-2	3,239	3,241	0.06%	3,239	3,037	-6.24%
Probate-2	3,462	3,623	4.65%	3,505	3,505	0.00%
3	1,263	1,313	3.96%	1,249	1,199	-4.00%
4	29,783	28,853	-3.12%	29,185	27,802	-4.74%
5	3,771	3,505	-7.05%	3,759	3,484	-7.32%
6	2,664	2,764	3.75%	2,617	2,622	0.19%
7	3,790	3,648	-3.75%	3,696	3,511	-5.01%
8	10,691	10,822	1.23%	10,511	10,808	2.83%
9	3,399	3,186	-6.27%	3,242	3,194	-1.48%
10	8,620	8,727	1.24%	8,504	8,544	0.47%
11	3,563	3,540	-0.65%	3,471	3,319	-4.38%
12	2,484	2,759	11.07%	2,513	2,455	-2.31%
13	3,162	3,296	4.24%	3,173	3,179	0.19%
14	2,203	1,932	-12.30%	2,074	2,020	-2.60%
15	974	924	-5.13%	983	949	-3.46%
16	1,348	1,404	4.15%	1,349	1,299	-3.71%
17	22,066	20,941	-5.10%	21,773	20,880	-4.10%
18	33,476	31,645	-5.47%	33,053	31,213	-5.57%
19	11,620	11,524	-0.83%	11,391	10,945	-3.92%
20	10,534	10,358	-1.67%	10,415	10,091	-3.11%
21	7,759	7,651	-1.39%	7,559	7,356	-2.69%
22	1,206	1,257	4.23%	1,187	1,206	1.60%
State Total ^(a)	224,591	217,569	-3.13%	221,450	212,765	-3.92%

^(a) Totals do not include Water Court.

Table 14: District Court Filings and Terminations Fiscal Year 2016

		Crim	ninal	Ci	vil	Domestic	c Relations	Juve	enile	Mental	Health
District	Court Location	Filings	Term.	Filings	Term.	Filings	Term.	Filings	Term.	Filings	Term.
1	Gilpin	184	196	114	128	29	26	17	14	12	10
•	Jefferson	4,080	3,835	7,640	7,715	3,300	3,421	2,335	2,088	755	825
	Total	4,264	4,031	7,754	7,843	3,329	3,447	2,352	2,102	767	835
	Denver	5,761	5,523	19,898	19,843	4,615	4,665	n/a	n/a	n/a	n/a
2	Denver Juvenile	n/a	n/a	n/a	n/a	n/a	n/a	3,241	3,037	n/a	n/a
-	Denver Probate		n/a	n/a	n/a	n/a	n/a	n/a	n/a	1,399	1,303
	Total	5,761	5,523	19,898	19,843	4,615	4,665	3,241	3,037	1,399	1,303
3	Huerfano		111	105	104	54	72	73	55	5	4
	Las Animas <i>Total</i>	228 382	223 334	270 375	254 358	147 201	129 2 <i>01</i>	176 2 <i>4</i> 9	146 2 <i>01</i>	7 12	6 10
	Total	302	334	375	550	201	201	249	201	12	10
	El Paso	6,538	6,251	9,479	9,548	5,698	5,763	3,294	2,428	1,316	1,316
4	Teller	248	225	319	326	119	129	85	67	16	16
	Total	6,786	6,476	9,798	9,874	5,817	5,892	3,379	2,495	1,332	1,332
	Clear Creek	102	108	126	132	64	63	74	84	6	5
	Eagle	367	353	959	946	200	230	98	97	17	18
5	Lake	72	64	124	132	53	43	35	37	9	9
	Summit	274	248	480	461	136	141	36	39	13	14
	Total	815	773	1,689	1,671	453	477	243	257	45	46
	Archuleta	125	105	337	252	84	75	37	35	11	11
6	La Plata	599	589	699	711	297	279	131	132	84	86
·	San Juan		3	31	30	4	3	2	1	0	0
	Total	735	697	1,067	993	385	357	170	168	95	97
	Delta	158	147	398	404	285	253	119	102	9	7
	Gunnison	145	138	218	220	76	66	47	42	2	2
7	Hinsdale	6	7	16	21	3	4	2	0	1	1
1	Montrose	382	280	485	531	324	301	229	207	15	15
	Ouray	25	22	74	76	16	22	0	4	0	0
	San Miguel		49	132	163	44	39	12	16	4	4
	Total	775	643	1,323	1,415	748	685	409	371	31	29
8	Jackson	5	5	14	14	7	8	1	1	1	0
0	Larimer	2,516	2,407	3,681	3,745	1,868	1,794	1,471	1,597	400	387
	Total	2,521	2,412	3,695	3,759	1,875	1,802	1,472	1,598	401	387
	Garfield	595	513	918	924	403	439	133	221	29	23
9	Pitkin	83	71	410	411	109	117	57	15	7	7
	Rio Blanco	51	46	94	95	40	48	16	25	0	0
	Total	729	630	1,422	1,430	552	604	206	261	36	30
10	Pueblo	2,581	2,346	2,648	2,707	1,219	1,219	1,301	1,262	345	378
	Chaffee	195	148	206	199	136	119	103	74	10	8
	Custer	35	36	58	58	16	16	21	16	2	2
11	Fremont	636	539	549	566	327	340	353	327	53	45
	Park	69	92	250	241	93	87	66	57	15	15
	Total	935	815	1,063	1,064	572	562	543	474	80	70

Prot	oate	То	tal
Filings	Term.	Filings	Term
35	25	391	399
1,881	1,833	19,991	19,717
<i>1,916</i>	<i>1,85</i> 8	<i>20,3</i> 82	<i>20,11</i> 6
n/a	n/a	30,274	30,031
n/a	n/a	3,241	3,037
2,224	2,202	3,623	3,505
2,224	2,202	<i>37,138</i>	36,573
39	38	430	384
55	57	883	815
94	95	1,313	1,199
1,667	1,654	27,992	26,960
74	79	861	842
1,741	1,733	<i>28,8</i> 53	27,802
42	40	414	432
139	143	1,780	1,787
21	21	314	306
58	56	997	959
260	260	3,505	3,484
77	77	671	555
232	228	2,042	2,025
3	5	51	42
312	310	2,764	2,622
120	141	1,089	1,054
42	39	530	507
5	2	33	35
159	151	1,594	1,485
15	14	130	138
21	21	272	292
362	368	3,648	3,511
8	8	36	36
850	842	10,786	10,772
<i>858</i>	<i>850</i>	<i>10,822</i>	<i>10,808</i>
134	132	2,212	2,252
72	69	738	690
35	38	236	252
241	239	<i>3,18</i> 6	3,194
633	632	8,727	8,544
87	82	737	630
25	21	157	149
144	141	2,062	1,958
91	90	584	582
347	334	3,540	<i>3,319</i>

Table 14: District Court Filings and Terminations Fiscal Year 2016

						I	iscal real	2010			
		Crin	ninal	Ci	vil	Domestic	Relations	Juve	enile	Mental	Health
District	Court Location	Filings	Term.	Filings	Term.	Filings	Term.	Filings	Term.	Filings	Term.
	Alamosa	555	386	236	228	197	195	164	137	32	31
	Conejos	125	83	66	66	55	58	58	63	6	6
12	Costilla	61	68	81	68	22	20	16	15	1	1
12	Mineral	4	6	11	12	2	0	1	0	2	2
	Rio Grande	210	208	124	124	91	82	98	76	15	14
	Saguache	59	37	66	73	54	46	39	39	6	7
	Total	1,014	788	584	571	421	401	376	330	62	61
	Kit Carson	101	81	88	89	45	44	37	38	6	8
	Logan	326	336	262	258	145	163	148	169	31	30
	Morgan		272	359	351	212	201	209	192	32	28
13	Phillips		18	47	49	15	17	21	18	4	4
	Sedgwick		26	31	30	23	18	6	8	2	2
	Washington		25	55	51	30	33	17	15	2	2
	Yuma		65	103	94	46	41	26	25	4	7
	Total	891	823	945	922	-10 516	517	464	465	81	, 81
	, ota,	001	020	040	522	010	017	404	400	01	01
	Grand	69	89	206	232	71	75	15	18	3	1
14	Moffat	298	282	203	212	124	115	95	112	5	6
	Routt	164	170	341	360	115	123	40	36	7	7
	Total	531	541	750	804	310	313	150	166	15	14
	Baca	36	39	33	31	31	30	17	20	4	4
15	Cheyenne	10	13	25	27	7	5	6	6	1	1
15	Kiowa	7	10	21	25	3	3	5	13	1	1
	Prowers	245	237	126	133	76	78	105	102	15	14
	Total	298	299	205	216	117	116	133	141	21	20
	Bent	80	58	60	66	18	24	29	32	6	5
16	Crowley	97	85	84	83	39	33	22	24	1	1
	Otero	282	252	192	193	181	172	153	136	8	7
	Total	459	395	336	342	238	229	204	192	15	13
17	Adams	4,166	3,982	8,413	8,459	2,958	2,997	2,020	2,057	511	559
	Broomfield	377	321	738	763	397	400	170	155	71	71
	Total	4,543	4,303	9,151	9,222	3,355	3,397	2,190	2,212	582	630
	Arapahoe	3,556	3,369	10,656	10,733	3,543	3,498	2,259	2,138	811	827
18	Douglas	985	853	3,866	3,903	1,553	1,559	925	874	214	208
10	Elbert	111	87	294	313	122	134	55	52	17	18
	Lincoln	106	81	64	69	28	27	23	25	4	5
	Total	4,758	4,390	14,880	15,018	5,246	5,218	3,262	3,089	1,046	1,058
19	Weld	2,570	2,359	4,000	3,978	1,992	1,856	1,743	1,528	264	264
20	Boulder	2,305	2,139	3,896	3,954	1,460	1,369	1,137	1,061	605	620
21	Mesa	1,952	1,651	2,438	2,418	1,303	1,300	982	998	440	440
	Dolores	13	18	44	44	16	18	3	5	0	0
22	Montezuma	386	344	316	312	226	232	115	105	15	13
	Total	399	362	360	356	242	250	118	110	15	13
	State Total		42,730	88,277	88,758	34,966	48,877	24,324	22,518	7,689	7,731
			,			,• ••	,•	, • = .	,••	.,	-,

h	Prol	bate	То	tal
n.	Filings	Term.	Filings	Term
	75	70	1,259	1,047
	32	30	342	306
	77	78	258	250
	9	9	29	29
	61	70	599	574
	48	47	272	249
	302	304	2,759	2,455
	51 97 103 32 16 46 54 399	48 93 33 17 30 <i>61</i> 371	328 1,009 1,220 148 111 181 299 3,296	308 1,049 1,133 139 101 156 293 3,179
	45	47	409	462
	49	47	774	774
	82	88	749	784
	176	1 <i>8</i> 2	1,932	2,020
	42	43	163	167
	18	21	67	73
	21	23	58	75
	69	70	636	634
	150	157	924	949
	29	34	222	219
	23	21	266	247
	100	73	916	833
	152	128	1,404	1,299
)	979	986	19,047	19,040
	141	130	1,894	1,840
	1,120	1,116	<i>20,941</i>	<i>20,880</i>
7 }	1,778 563 86 26	1,770 559 86 25	22,603 8,106 685 251	22,335 7,956 690 232
i8	2,453	2,440	31,645	31,213
1	955	960	11,524	10,945
,)	955	900 948	10,358	10,091
)	536	549	7,651	7,356
	18	17	94	102
	105	98	1,163	1,104
	123	115	<i>1,257</i>	<i>1,20</i> 6
1	16,309	16,151	217,569	212,765

Table 15:Court and Jury Trials for District CourtFiscal Year 2016

		Crin	ninal	Ci	vil	Juve	enile	То	tal
		Court	Jury	Court	Jury	Court	Jury	Court	Jury
District	Court Location		Trials	Trials	Trials	Trials	Trials	Trials	Trials
1	Gilpin		4	1	0	0	0	1	4
	Jefferson		119	30 31	18 <i>18</i>	17 17	1	49 50	138 <i>142</i>
	Total	2	123	31	10	17	1	50	142
2	Denver	0	107	57	67	0	0	57	174
	Denver Juvenile	0	0	0	0	48	5	48	5
	Total	0	107	57	67	48	5	105	179
3	Uuarfana	0	1	0	0	0	0	•	4
3	Huerfano Las Animas		1 1	0 2	0 0	0 0	0 0	0 2	1 1
	Total		2	2	0	0	0	2	2
		-			-	-	-		
4	El Paso		170	18	36	24	3	46	209
	Teller		2	2	0	1	9	3	11
	Total	4	172	20	36	25	12	49	220
5	Clear Creek	0	4	3	0	1	0	4	4
	Eagle		5	2	0	0	0	2	5
	Lake		1	1	0	0	1	1	2
	Summit		7	0	0	0	0	2	7
	Total	2	17	6	0	1	1	9	18
6	Archuleta	0	4	0	1	1	0	1	5
U	La Plata		4	2	1	0	0	2	5
	San Juan		0	0	0	0	0	0	0
	Total		8	2	2	1	0	3	10
7	Delta		2	2	0	0	0	2	2
	Gunnison Hinsdale		3 0	2 0	0 0	0 0	0 0	2 0	3 0
	Montrose		3	0	1	0 2	0	2	4
	Ouray		0	0	0	0	0	0	0
	San Miguel		1	1	0	0	0	1	1
	Total	0	9	5	1	2	0	7	10
0	le che cu		0	0	0	0	0		•
8	Jackson Larimer		0 27	0 6	0 18	0 8	0 0	0 15	0 45
	Total		27	6	18	0 8	0	15	45 45
9	Garfield		10	3	1	0	1	3	12
	Pitkin		0	2	4	0	0	2	4
	Rio Blanco <i>Total</i>		0 10	0 5	0 5	0 0	1 2	0 5	1 17
	Iotal		10	5	0	0	۷	5	17
10	Pueblo	1	29	3	4	9	1	13	34
11	Chaffee		1	0	0	1	0	1	1
	Custer		0	2 2	0 3	0 3	0 0	2 6	0
	Fremont Park		2 2	2 1	3 0	3 0	0	0	5 2
	Total		5	5	3	4	0	10	8
		•							

_				iscal Y					4 - 1
			ninal	Ci		Juve			tal
District	Court Location	Court	Jury Trials	Court Trials	Jury Trials	Court Trials	Jury Trials	Court Trials	Jury Trials
12	Alamosa Conejos		0 0	1 0	1 0	2 0	0 0	3 0	1 0
	Costilla		2	0	0	0	1	0	3
	Mineral		1	0	0	0	0	0	1
	Rio Grande	0	0	0	1	0	0	0	1
	Saguache		1	2	0	2	1	4	2
	Total	0	4	3	2	4	2	7	8
13	Kit Carson	0	1	0	1	1	0	1	2
	Logan		5	2	0	0	0	2	5
	Morgan	0	7	0	0	2	1	2	8
	Phillips		0	0	0	1	0	1	0
	Sedgwick		0	0	0	0	0	1	0
	Washington Yuma		0 5	0 1	0 0	0 2	0 0	0 3	0 5
	Total	1	18	3	1	6	1	10	20
14	Grand		0	3	0	0	0	3	0
	Moffat		7 2	1	1	0	0 0	1	8 3
	Routt <i>Total</i>		2 9	1 5	1 2	0 0	0	1 5	3 11
	10141	Ŭ	Ũ	Ū	2	U	Ũ	Ŭ	
15	Baca		0	0	0	0	0	0	0
	Cheyenne		0	0	1	0	0	0	1
	Kiowa	0	0	0	0	0	0	0	0
	Prowers <i>Total</i>	0 <i>0</i>	0 0	0 0	0 1	0 <i>0</i>	0 0	0 0	0 1
	10141	Ŭ	Ū	U	,	U	Ũ	Ŭ	
16	Bent		0	1	0	0	0	1	0
	Crowley		1	0	0	0	0	0	1
	Otero <i>Total</i>	0 <i>0</i>	3 4	0 1	2 2	0 0	0 0	0	5 6
	TOLAT	0	4	1	2	U	0	,	U
17	Adams	0	100	12	16	9	4	21	120
	Broomfield		4	4	4	0	1	4	9
	Total	0	104	16	20	9	5	25	129
18	Arapahoe	1	107	41	35	29	3	71	145
	Douglas		13	17	17	7	3	25	33
	Elbert		2	6	1	0	0	6	3
	Lincoln		3	0	0	0	0	1	3
	Total	3	125	64	53	36	6	103	184
19	Weld	1	50	8	12	33	2	42	64
	D		~~~	-	6 2	~	~	_	
20	Boulder	0	38	5	20	2	0	7	58
21	Mesa	3	54	4	4	10	3	17	61
20	Delaws		4	0	0	0	0	0	4
22	Dolores Montezuma		1 5	0 0	0 0	0 0	0 1	0	1 6
	Total	0	5 6	0	0	0	1	0	7
	State Total		921	251	271	215	42	485	1,234
									.,

Table 15: Court and Jury Trials for District Court Fiscal Year 2016

District	Court Location		Breach of Warranty			Confirm Arbitration Award	Conservation Easments	County Court or Municipal Appeal	Declaratory Judgment	Determination of Interests	Distraint Warrant	Employment Discrimination	Foreclosure Other Than Rule 120	Forcible Entry and Detainer	Foreign Judgment	Fraud
	Gilpin		0	0	0	0	0	1	1	0	58	0	2	0	3	0
1	Jefferson		1	0	6	2	0	56	28	6	5,345	1	_ 45	34	40	8
	Total	236	1	0	6	2	0	57	29	6	5 <i>,4</i> 03	1	47	34	43	8
	Totar	230	I	U	0	2	0	57	23	0	0,400	I	77	54	45	0
2	Denver	588	35	16	3	27	0	98	93	3	14,649	0	71	61	64	32
	Huerfano	0	0	1	0	0	0	2	2	0	45	0	1	2	0	0
3	Las Animas		0	0	0	0	0	3	5	2	128	0	7	1	6	1
3	Total	4	0	1	0	0	0	5	7	2	173	0	8	3	6	1
	i Olai	4	U	1	0	0	0	5	7	Z	115	0	0	3	0	I
	El Doco	281	2	17	2	2	0	70	20	F	E E 40	F	11	20	57	16
	El Paso		2	17	2	2	0	72	30 1	5	5,540	5	44	30	57	16
4	Teller	9	0	0	0	0	0	4	1	0	175	0	3	0	3	0
	Total	290	2	17	2	2	0	76	31	5	5,715	5	47	30	60	16
	Clear Creek		0	0	0	1	0	5	1	0	76	0	2	0	2	1
	Eagle	23	0	1	2	0	0	11	7	0	592	0	50	8	8	2
5	Lake	4	0	0	0	0	0	2	1	0	68	0	3	0	0	0
	Summit	18	0	0	0	0	0	2	5	1	252	1	29	5	4	2
	Total	48	0	1	2	1	0	20	14	1	988	1	84	13	14	5
	Archuleta	6	0	1	0	0	0	3	3	0	115	0	139	4	0	0
-	La Plata		0	0	0	1	0	7	7	0	459	0	11	2	9	1
6	San Juan		0	0	0	0	0	0	1	0	21	0	1	0	0	0
	Total	30	0	1	0	1	0	10	11	0	595	0	151	6	9	1
	Delta	7	0	0	0	0	0	5	4	0	225	0	3	2	3	0
	Gunnison	5	0	0	1	0	0	3	7	0	108	0	7	1	3	0
	Hinsdale		0	0	0	0	0	0	0	0	9	0	0	0	0	0
7	Montrose		0	0	0	0	0	7	4	0	284	0	0	2	3	1
	Ouray		0	0	0	0	0	1	0	1	44	0	0	0	1	0
	San Miguel		0	0	0	0	0	4	1	0	84	0	2	0	3	1
	Total	24	0	0	1	0	0	20	16	1	754	0	12	5	13	2
	Jackson	0	0	0	0	0	0	0	0	0	10	0	0	0	0	0
8	Larimer	121	0	0	3	2	0	25	17	2	2,385	1	26	8	32	7
Ŭ	Total	121	0	0	3	2	0	25	17	2	2,395	1	26	8	32	7
				0				7				0	7	0		0
	Garfield		0	2	4	0	0	1	4	0	638	0	1	3	4	0
9	Pitkin		0	0	0	0	0	2	10	0	207	0	8	7	14	0
	Rio Blanco		0	0	0	0	0	0	0	0	49	0	0	1	0	0
	Total	53	0	2	4	0	0	9	14	0	894	0	15	11	18	0
10	Pueblo	36	0	2	0	1	0	25	14	0	1,562	0	19	2	11	0
	Chaffee	11	1	1	0	0	0	1	2	0	125	0	0	0	2	0
	Custer	0	0	0	0	0	0	0	1	1	20	0	0	2	0	0
11	Fremont	Ũ	0 0	0 0	0 0	0	0	2	5	O	282	0 0	۵ ۵	_ 1	2 4	1
	Park	6	0	0	0	0	0	- 1	1	0 0	140	0	5	· ?	0	1
		-	1	1	0	0	0	і Л	4 12	1	567	0	9 9	۲ ۲	6	י ס
	Total		I	I	U	0	0	4	12	I	307	U	9	5	O	2

District	Court Location	Goods Sold and Delivered	Relief	Landlord- Tenant	Lien	Malpractice		Money	Motion to Approve Transfer of Structured Settlement	Name Change	Negligence	Note	Other	Out of State Subpoena	Personal Injury	Personal Injury - Motor Vehicle
	Gilpin	0	0	0	1	0	0	3	0	0	0	0	2	0	6	2
1	Jefferson	6	34	4	0	15	7	272	7	21	46	13	125	41	85	258
	Total	6	34	4	1	15	7	275	7	21	46	13	127	41	91	260
2	Denver	45	94	27	6	75	61	312	29	41	97	107	220	133	288	862
	Huerfano	0	2	0	0	0	0	3	1	0	0	1	7	0	0	0
3	Las Animas	0	0	0	0	0	0	7	0	0	1	0	7	0	4	5
	Total	0	2	0	0	0	0	10	1	0	1	1	14	0	4	5
	El Paso	18	15	1	0	12	9	447	48	6	53	11	151	38	127	448
4	Teller	1	2	0	0	1	2	13	0	1	1	2	4	1	5	5
	Total	19	17	1	0	13	11	460	48	7	54	13	155	39	132	453
	Clear Creek	0	1	0	0	0	0	2	0	2	0	0	4	0	2	4
	Eagle	1	6	0	2	0	3	35	0	3	12	2	14	5	19	5
5	Lake		1	0	0	0	0	8	0	0	1	0	6	0	0	0
	Summit	1	6	0	2	4	2	24	0	0	10	0	3	3	18	15
	Total	2	14	0	4	4	5	69	0	5	23	2	27	8	39	24
	Archuleta	0	2	0	0	0	0	2	1	0	0	0	7	2	1	6
6	La Plata	2	2	0	0	4	1	18	3	4	3	4	17	6	6	8
6	San Juan	0	0	0	0	0	0	0	0	0	0	0	6	0	0	0
	Total	2	4	0	0	4	1	20	4	4	3	4	30	0	7	14
	Delta		0	0	0	0	0	16	1	2	2	0	5	0	3	1
	Gunnison		1	0	2	0	1	21	0	0	0	0	6	0	1	4
_	Hinsdale		0	0	0	0	0	0	0	0	0	0	0	0	0	0
7	Montrose		1	0	0	3	2	23	2	2	2	2	6	3	6	12
	Ouray	0	2	0	0	1	1	2	0	0	0	0	3	1	0	2
	San Miguel <i>Total</i>	0 <i>0</i>	2 6	0 <i>0</i>	0 2	0 4	1 5	2 64	0 3	0 4	2 6	0 2	3 23	4 8	4 14	2 21
										2						
•	Jackson		0	0	0	0	0	0	0	0	0	0	1	0	0	0
8	Larimer		15	2	2	11	9	169	10	29	19	3	46	24	35	138
	Total	8	15	2	2	11	9	169	10	29	19	3	47	24	35	138
	Garfield	0	3	1	0	0	1	58	2	7	6	2	9	5	9	10
9	Pitkin		3	1	1	1	5	16	0	0	6	2	8	15	5	6
	Rio Blanco		0	0	0	0	0	9	0	0	0	0	1	0	0	1
	Total	1	6	2	1	1	6	83	2	7	12	4	18	20	14	17
10	Pueblo	3	27	0	0	5	1	109	6	11	16	4	16	9	23	104
	Chaffee		0	0	2	0	1	8	0	0	3	0	3	1	2	1
	Custer	0	2	0	0	0	0	5	0	2	0	0	3	1	0	1
11	Fremont	1	2	0	0	1	0	26	1	0	3	1	11	2	1	5
	Park	0	1	0	0	0	0	8	1	0	1	0	3	0	1	3
	Total	1	5	0	2	1	1	47	2	2	7	1	20	4	4	10

District	Court Location	Petition to Seal Criminal Record	Petition to Seal Criminal Conviction	Property Damage	Protection Order	Public Nuisance	Public Utilities	Replevin	Review - Other Local Government / Person		Rule 106 - Writs / Contempt	Rule 120 Deed of Trust	Services Rendered	Sexual Harassment
	Gilpin	13	1	1	0	0	0	2	0	3	0	14	0	0
1	Jefferson	302	23	7	1	3	0	26	14	33	4	457	1	0
	Total	315	24	8	1	3	0	28	14	36	4	471	1	0
2	Denver	609	96	7	12	92	0	40	53	41	49	518	82	2
	Huerfano	3	0	0	0	0	0	0	0	11	0	22	0	0
3	Las Animas	10	8	0	0	0	0	0	0	5	6	58	0	0
-	Total	13	8	0	0	0	0	0	0	16	6	80	0	0
	, ota,	10	0	U	U	U	Ũ	U	U	10	Ū	00	U	U
		440	20	F	0	67	0	27	F	20	0	4 005	2	0
	El Paso		29	5	0	67	0	37	5	28	8	1,335	3	0
4	Teller	14	2	0	0	1	0	0	0	5	0	64	0	0
	Total	456	31	5	0	68	0	37	5	33	8	1,399	3	0
	Clear Creek	5	1	0	0	0	0	0	0	2	1	11	0	0
	Eagle	53	2	1	0	0	0	3	3	10	0	73	0	0
5	Lake	5	1	0	0	0	0	0	0	9	0	15	0	0
-	Summit	33	1	0	0	0	0	0	3	5	1	28	0	0
	Total	96	5	1	0	0	0	3	6	26	2	127	0	0
	rotar	50	0	1	0	U	0	0	0	20	Z	121	0	0
	Archuleta	1	1	0	0	0	0	0	0	20	0	22	0	0
	La Plata		5	2	0	0	0	5	3	6	0	58	0	0
6					-		•			0	0		•	0
	San Juan		0	0	0	0	0	0	0	1	1	0	0	0
	Total	21	6	2	0	0	0	5	3	27	1	80	0	0
	Delta	13	2	0	0	0	0	4	0	5	1	94	0	0
	Gunnison	12	4	0	0	0	0	2	0	10	0	18	0	0
	Hinsdale		0	0	0	0	0	0	0	0	0	0	0	0
7	Montrose	12	1	0	1	0	0	1	0	9	6	83	0	0
1			1	-	1	-	•	4	0				0	0
	Ouray	0	0	0	0	0	0	2	0	2	0	8	0	0
	San Miguel		2	0	0	0	0	0	0	2	0	2	0	0
	Total	46	9	0	1	0	0	12	0	28	7	205	0	0
	Jackson	1	0	0	0	0	0	0	0	1	0	1	0	0
8	Larimer	197	28	2	0	24	0	10	3	10	2	238	0	1
	Total	198	28	2	0	24	0	10	3	11	2	239	0	1
	Garfield	19	4	0	0	0	0	4	5	4	4	76	0	0
	Pitkin		2	0	0	0	0	5	0	5	2	21	0	0 0
9													•	0
	Rio Blanco		0	0	0	0	0	0	0	2	0	26	0	0
	Total	43	6	0	0	0	0	9	5	11	6	123	0	0
10	Pueblo	77	3	0	0	0	1	13	1	24	10	500	0	0
	Chaffee	5	2	0	0	0	0	0	0	2	12	14	0	0
	Custer	4	0	0	0	0	0	0	0	0	0	14	0	0
11	Fremont	12	1	0	0 0	0	0	0	1	10	39	107	0	0
			1	•	4	•	Ū	U U					0	0
	Park		1	0	 	0	0	3	0	10	3	45	U	0
	Total	28	4	0	1	0	0	3	1	22	54	180	0	0

District	Court Location	Special District	Specific Performance	Unemployment Compensation	Wages	Workman's Compensation	Writ of Habeas Corpus	Wrongful Death	Wrongful Death – Motor Vehicle	Total
	Gilpin	0	0	0	0	0	0	0	1	114
1	Jefferson	0	3	0	4	2	9	8	1	7,640
	Total	0	3	0	4	2	9	8	2	7,754
2	Denver	2	3	0	19	82	22	20	12	19,898
	Huerfano	0	1	0	1	0	0	0	0	105
3	Las Animas	0	0	0	0	1	1	0	0	270
Ū	Total	0	1	0	1	1	1	0	0	375
	, otar	U	,	0	I	,	I	0	U	570
	El Paso	2	0	0	4	0	15	7	5	9,479
4	Teller	0	0	0	0	0	0	0	0	319
	Total	2	0	0	4	0	15	7	5	9,798
	Clear Creek	0	0	0	0	0	0	0	0	126
	Eagle	0	0	0	1	1	0	0	1	959
5	Lake	0	0	0	0	0	0	0	0	124
J	Summit	1	0	0	0	1	0	0	0	480
	Total	1	0	0	1	2	0	0	1	1,689
	TOLAT	1	U	0	I	2	U	0	1	1,009
	Archuleta	1	0	0	0	0	0	0	0	337
_	La Plata	1	0	0	0	0	0	0	0	699
6	San Juan	0	0	0	0	0	0	0	0	31
	Total	2	0	0	0	0	0	0	0	1,067
	, otar	2	0	0	Ū	Ū	Ū	Ū	Ũ	1,001
	Delta	0	0	0	0	0	0	0	0	398
	Gunnison	1	0	0	0	0	0	0	0	218
	Hinsdale	0	0	0	0	0	0	0	0	16
7	Montrose	0	0	0	0	0	2	1	0	485
	Ouray	0	0	0	0	0	0	0	0	74
	San Miguel	0	0	0	0	0	0	1	0	132
	Total	1	0	0	0	0	2	2	0	1,323
	Jackson	0	0	0	0	0	0	0	0	14
8	Larimer	11	0	0	2	1	0	3	0	3,681
	Total	11	0	0	2	1	0	3	0	3,695
	Garfield	0	1	0	1	0	0	0	0	918
•	Pitkin	0	0	0	1	0	0	2	0	410
9	Rio Blanco	0	0	0	0	0	0	0	0	94
	Total	0	1	0	2	0	0	2	0	1,422
10	Pueblo	0	0	1	0	1	0	8	3	2,648
	Chaffee	0	0	0	0	0	5	1	1	206
	Custer	0	0	0	0	0	2	0	0	58
11	Fremont	1	0	0	0	0	<u>-</u> 19	1	0	549
	Park	0	0	0	0	0	3	0	0	250
	Total	1	0	0	0	0	29	2	1	1,063
	I Uldi	I	U	U	U	U	23	۷	ı	1,003

Alamosa 3 0 0 0 0 3 0 0 140 0 Conejos 1 0 0 0 0 0 2 1 0 41 0 Conejos 1 0 0 0 0 0 0 2 1 0 41 0 Mineral 2 0 0 0 0 0 0 0 0 0 30 0 Mineral 2 0	1 0 2 0 1 0 4 0 0 1 0 1 0 1 3 28	1 0 0 0 1 0 18 1 0 0 0 0 0 19	2 0 0 1 3 0 2 5 1 2 0	0 0 0 1 0 1 0 0 0 0 0 0
12 Costilla Mineral Rio Grande 0 0 0 0 1 0 0 30 0 Rio Grande Saguache Total 1 0 0 0 0 0 0 0 0 5 0 Kit Carson Logan Morgan Phillips 6 0 0 0 0 0 0 1 1 0 33 0 13 0 0 0 0 0 0 0 1 1 0 33 0 Morgan Phillips 6 0 0 1 0 0 0 0 0 0 0 0 0 33 0 Norgan 6 1 0 0 0 0 0 0 32 0 21 0 13 0 0 0 0 0 0 0 0 0 32 0	C C	18 1 0 0 0 0	0 0 0 1 3 0 2 5 1 2 0	0 0 1 0 1 0 0 0 0 0 0
12 Mineral Rio Grande 2 0	C C	18 1 0 0 0 0	0 0 1 3 0 2 5 1 2 0	0 1 0 1 0 0 0 0 0 0 0
Rio Grande 1 0 0 0 0 0 2 0 67 0 Saguache 3 0 0 0 0 0 1 1 0 33 0 Total 10 0 0 0 0 0 0 1 1 0 33 0 Kit Carson 6 0 0 1 0 1 1 0 37 0 Logan 3 0 0 0 0 0 0 33 0 0 0 37 0 Morgan 6 1 0 10 0 0 33 2 0 125 0 Morgan 6 1 0 10 0 0 2 2 0 211 0 13 Phillips 0 0 0 0 0 0 0 0 32 0	C C	18 1 0 0 0 0	0 1 3 0 2 5 1 2 0	0 1 0 1 0 0 0 0 0 0
Saguache Total 3 0 0 0 0 0 1 1 0 33 0 Kit Carson Logan 6 0 0 1 0 0 7 4 0 316 0 Morgan Phillips 0 0 0 0 0 1 1 0 37 0 13 0 0 0 0 0 33 2 0 125 0	C C	18 1 0 0 0 0	0 1 3 0 2 5 1 2 0	0 1 0 0 0 0 0 0
Total 10 0 0 0 0 7 4 0 316 0 Kit Carson 6 0 0 1 0 0 1 0 37 0 Logan 3 0 0 0 0 33 2 0 125 0 Morgan 6 1 0 10 0 0 2 2 0 211 0 13 0 0 0 0 0 0 0 32 0	C C	18 1 0 0 0 0	3 0 2 5 1 2 0	1 0 0 0 0 0 0
Logan 3 0 0 0 0 3 2 0 125 0 Morgan 6 1 0 10 0 2 2 0 211 0 13 Phillips 0 0 0 0 0 0 0 0 32 0	C C	18 1 0 0 0 0	0 2 5 1 2 0	0 0 0 0 0
Morgan Phillips610100220211013Phillips0000000320	C C	18 1 0 0 0 19	2 5 1 2 0	0 0 0 0
Philips 0 0 0 0 0 0 0 0 32 0	C C	1 0 0 0 19	5 1 2 0	0 0 0
	C C	0 0 0 19	1 2 0	0 0 0
Sedgwick 0 0 0 0 0 0 1 0 16 0	C C	0 0 0 19	2 0	0
	C C	0 0 19	0	0
Washington 1 0 0 6 0 0 0 1 24 0	C C	0 19		U I
Yuma 2 0 0 0 0 0 1 0 54 0	C C	19	1	1
Total 18 1 0 17 0 0 8 5 1 499 0	28		11	1
Grand 7 0 0 0 0 0 1 3 0 101 0	20	1	0	0
Moffat 2 0 0 0 0 2 1 0 128 0	1	0	0	0
Routt 10 2 0 2 0 0 2 6 1 182 1	16	1	4	0
Total 19 2 0 2 0 0 5 10 1 411 1	45	2	4	0
Baca 1 0 0 0 0 0 0 0 0 15 0	0	0	0	0
Cheyenne 3 0 0 0 0 0 0 12 0	1	0	0	0
15 Kiowa 0 0 0 0 0 0 0 0 0 11 0	0	0	1	0
Prowers 2 0 0 0 0 0 0 78 0	0	0	0	0
Total 6 0 0 0 0 0 0 0 0 116 0	1	0	1	0
Bent 0 0 0 0 0 0 1 0 36 0	0	0	0	0
Crowley 0 0 0 0 0 0 32 0 16 Crowley 0 0 0 0 0 32 0	0	0	0	0
	2	0	0	0
Total 3 0 0 1 0 0 2 1 0 177 0	2	0	0	0
Adams 146 1 18 7 0 0 72 22 1 6,360 0	45	22	32	13
17 Broomfield 28 0 0 0 0 0 0 5 2 1 483 1	4	3	6	0
Total 174 1 18 7 0 0 77 24 2 6,843 1	49	25	38	13
Arapahoe 319 6 0 4 3 0 97 43 5 7,325 2	98	47	54	24
Douglas 128 0 0 7 1 0 23 19 3 2,491 0	31	13	30	8
18 Elbert 6 0 0 0 0 0 3 2 0 188 0	2	0	2	1
Lincoln 0 0 0 1 0 0 3 1 0 22 0		0	1	0
Total 453 6 0 12 4 0 126 65 8 10,026 2	131	60	87	33
19 Weld 100 3 1 32 0 0 45 19 3 2,708 1	29	4	22	7
20 Boulder 196 4 10 3 3 0 40 31 3 2,182 1	18	11	18	10
21 Mesa 50 0 0 0 0 0 22 8 0 1,416 0	8	2	13	2
Dolores 1 0 0 0 0 0 0 0 0 26 0	0	0	2	0
22 Montezuma 7 1 0 0 0 0 4 2 0 212 0	1	1	2	0
Total 8 1 0 0 0 0 4 2 0 238 0	1	1	4	0
State Total 2,489 57 70 95 43 0 685 427 39 58,627 14 Percent of State Total 3% 0.06% 0.08% 0.11% 0.05% 0.000% 1% 0.48% 0.04% 66% 0.016%	780 1%	303 0.34%	477 0.540%	141 0.16%

		Goods Sold and		Landlord-			Mechanics		Motion to Approve Transfer of Structured	Name				Out of State	Personal	Personal Injury - Motor
District	Court Location		Relief	Tenant	Lien	Malpractice	Lien	Money	Settlement	Change	Negligence	Note	Other	Subpoena	Injury	Vehicle
	Alamosa		5	0	0	0	0	5	1	0	3	1	24	0	1	8
	Conejos		1	0	0	0	0	3	0	1	0	0	1	0	0	0
	Costilla		0	0	0	0	0	1	0	2	0	0	25	0	0	1
12	Mineral	0	0	0	0	0	0	1	0	0	0	0	1	0	0	0
	Rio Grande		2	0	0	0	0	2	0	0	1	0	2	0	0	4
	Saguache		0	0	0	0	0	1	0	1	0	0	3	0	0	2
	Total	0	8	0	0	0	0	13	1	4	4	1	56	0	1	15
	Kit Carson	0	0	0	0	0	0	6	1	0	0	0	4	1	1	2
	Logan		2	0	0	0	0	7	0	5	2	0	12	2	2	3
	Morgan		0	0	0	1	0	, 11	0	2	<u>ک</u> ۸	0	15	1	0	6
	Phillips		1	0	0	0	0	2	0	2	1	0	2	0	1	1
13	Sedgwick		0	0	0	0	0	1	0	0	0	0	2	0	0	1
	Washington		0	0	0	0	0	4	0	0	0	0	4	0	1	1
	Yuma	0	1	0	0	0	0 0	11	0	0	1	0	3	0	1	0
	Total	1	4	0	0	1	0	42	1	° 7	8	0	42	4	6	14
	Grand		0	0	0	0	1	7	0	1	2	0	2	0	1	2
14	Moffat		0	0	0	0	0	1	0	0	0	0	1	0	0	3
••	Routt	0	4	0	0	0	0	14	0	0	3	1	10	0	6	1
	Total	0	4	0	0	0	1	22	0	1	5	1	13	0	7	6
	Baca	0	1	0	0	0	0	1	2	0	0	0	4	0	0	0
	Cheyenne		0	0	0 0	0	0 0	1	0	0	0	1	2	0	0 0	0
15	Kiowa	-	0	0	0	0	0	2	0	2	0	0	1	0	0	0
10	Prowers		0	0	0	0	0	3	2	0	0	0	4	0	0	4
	Total	1	1	0	0	0	0	7	_ 4	2	0	1	11	0	0	4
	D (0	0	0	2	0	4	2	0	0	0	0	0	0	4
	Bent		0	0	0	0	0	1	0	0	0	0	2	0	0	1
16	Crowley		0	0	0	1	0	3	0	0	1	0	4	0	0	0
	Otero	0 <i>0</i>	0 <i>0</i>	0 <i>0</i>	0	0	0	5 9	1	4	2 3	0 <i>0</i>	3 9	0	0	0
	Total	0	0	0	0	I	0	9	1	4	3	0	9	0	0	Ι
	Adams	16	20	0	0	8	11	268	21	23	29	11	62	9	72	234
17	Broomfield		2	0	0	0	6	39	3	0	1	1	6	5	12	34
	Total	19	22	0	0	8	17	307	24	23	30	12	68	14	84	268
	Arapahoe	15	30	8	1	18	32	404	23	42	63	12	188	51	129	391
	Douglas		30 15	3	4	13	13	189	23	42 21	23	6	33	22	45	122
18	Elbert		3	0	4	0	1	109	0	0	0	1	2	0	43 2	4
10	Lincoln		0	0	0	0	0	1	0	1	0	1	12	0	1	- -
	Total	30	48	11	5	31	46	613	25	64	86	20	235	73	177	518
19	Weld	5	9	0	0	4	12	131	14	31	23	4	72	9	39	91
20	Boulder	6	9	8	0	27	15	151	8	18	50	8	60	28	65	203
21	Mesa	1	6	1	1	6	2	130	7	31	5	6	33	13	17	45
	Dolores	0	0	0	0	0	0	4	0	0	0	0	2	0	1	0
22	Montezuma		0	1	0	1	0	12	0	2	0	0	8	0	2	3
	Total	0	0	1	0	1	0	16	0	2	0	0	10	0	3	3
	State Total	150	335	57	24	212	200	3,059	197	318	498	207	1,306	427	1,050	3,076
	Percent of State Total		0.38%	0.06%	0.03%	0.24%	0.23%	3%	0.22%	0.36%	0.56%	0.23%	1.48%	0.48%	1%	3%

District	Court Location	Petition to Seal Criminal Record	Petition to Seal Criminal Conviction	Property Damage	Protection Order	Public Nuisance	Public Utilities	Replevin	Review - Other Local Government / Person	Rule 105 Quiet Title	Rule 106 - Writs / Contempt	Rule 120 Deed of Trust	Services	Sexual Harassment
DISTINCT									reison					
	Alamosa	9	0	0	0	0	0	0	1	4	0	23	0	0
	Conejos		1	0	0	0	0	0	0	7	1	6	0	0
	Costilla	3	0	0	0	0	0	0	0	9	0	7	0	0
12	Mineral	0	0	0	0	0	0	0	0	1	0	1	0	0
	Rio Grande	8	0	0	0	0	0	1	0	6	0	24	0	0
	Saguache		0	0	0	0	0	0	0	8	0	12	0	0
	Total	20	1	0	0	0	0	1	1	35	1	73	0	0
	Kit Carson	2	0	1	0	0	0	1	0	2	1	19	0	0
	Logan		1	0	0	0	0	3	0	1	21	33	0	0
	Morgan	6	4	1	0	0	1	4	0	1	0	62	0	0
13	Phillips	1	0	0	0	0	0	0	0	0	0	5	0	0
	Sedgwick		0	0	0	0	0	0	0	1	0	6	0	0
	Washington		0	0	0	0	0	1	2	2	1	5	0	0
	Yuma	2	1	1	0	0	0	1	0	1	0	20	0	0
	Total	17	6	3	0	0	1	10	2	8	23	150	0	0
			-	-	•	-	•	•	-			~ ·	-	-
	Grand	10	0	0	0	0	0	0	2	11	1	21	0	0
14	Moffat		1	0	0	0	0	0	0	0	0	63	0	0
	Routt	38	0	0	0	0	0	2	1	5	0	29	0	0
	Total	48	1	0	0	0	0	2	3	16	1	113	0	0
	_	_	0	0	0	0	0	0	0	0	0	4	0	0
	Baca	5	0	0	0	0	0	0	0	0	0	4	0	0
45	Cheyenne		0	0	0	0	0	0	0	0	0	3	0	0
15	Kiowa	0	0	0	0	0	0	0	0	2	0	1	0	0
	Prowers	(1	0	0	0	0	0	1	5 7	0	18	0	0
	Total	14	1	0	0	0	0	0	1	/	0	26	0	0
	Bent	4	0	0	0	0	0	0	0	1	5	5	0	0
	Crowley		1	0	0	0	0	0	0	0	15	6	0	0
16	Otero	4	4	0	0	0	0	1	0	6	0	45	0	0
	Total	10	5	0	0	0	0	1	0	7	20	56	0	0
	Adams	137	17	4	0	19	0	41	8	31	8	606	0	1
17	Broomfield	45	4	0	0	1	0	6	0	6		28	0	0
	Total	182	21	4	0	20	0	47	8	37	8	634	0	1
				-	-	. .	r.				. –		-	
	Arapahoe		38	6	0	31	0	43	7	23	15	702	1	1
	Douglas	246	14	3	0	2	0	12	2	14	9	267	1	0
18	Elbert	13	0	0	0	1	0	3	0	2	1	36	0	U
	Lincoln	2	0	0	0	0	0	1	0	2	8	6	0	0
	Total	584	52	9	0	34	0	59	9	41	33	1,011	2	1
19	Weld	117	7	3	0	0	0	38	0	17	8	364	0	0
15			,	Ū	U	Ū	U	00	Ũ		U	007	U	U
20	Boulder	455	20	3	0	10	0	8	17	11	4	168	1	0
21	Mesa	94	8	0	2	0	0	15	1	7	1	477	1	0
	Dolores	0	0	0	0	0	0	0	0	1	0	6	0	0
22	Montezuma	11	0	0	0	0	0	2	1	6	0	36	0	0
LL	Total	11	0	0	0	0	0	2	1	7	0	30 42	0	0
	State Total	3,454	342	47	17	251	2	343	134	468	248	7,036	90	5
Pe	ercent of State Total	3,434 4%	0.39%	0.05%	0.02%	0.28%	0.00%	0.39%	0.15%	0.53%	0.28%	8%	90 0.10%	0.006%
, .		770	0.0070	0.0070	0.02/0	0.20/0	0.0070	0.0070	0.1070	0.0070	0.2070	0,0	0.1070	0.000/0

District	Court Location	Special District	Specific Performance	Unemployment Compensation	Wages	Workman's Compensation	Writ of Habeas Corpus	Wrongful Death	Wrongful Death – Motor Vehicle	Tota
	Alamosa	0	1	0	0	0	0	0	0	236
	Conejos	0	0	0	0	0	0	0	0	66
	Costilla	0	0	0	0	0	0	0	0	81
12	Mineral		0	0	0	0	0	0	0	11
	Rio Grande	2	0	0	0	0	0	0	0	124
	Saguache		0	0	0	0	0	0	0	66
	Total	2	1	0	0	0	0	0	0	584
	Kit Carson	0	0	0	0	0	0	1	0	88
	Logan	0	0	0	0	0	8	0	0	262
	Morgan	0	0	0	0	0	0	0	1	359
40	Phillips	0	0	0	0	0	0	0	0	47
13	Sedgwick	0	0	0	0	0	0	0	0	31
	Washington		0	0	0	0	2	0	0	55
	Yuma	0	0	0	0	0	0	0	0	103
	Total	0	0	0	0	0	10	1	1	945
	Grand	2	0	0	1	0	0	0	1	206
14	Moffat	0	0	0	0	0	0	0	0	203
14	Routt	0	0	0	0	0	0	0	0	341
	Total	2	0	0	1	0	0	0	1	750
	Baca		0	0	0	0	0	0	0	33
	Cheyenne	0	0	0	0	0	0	0	0	25
15	Kiowa	1	0	0	0	0	0	0	0	21
	Prowers	0	0	0	0	0	0	0	0	126
	Total	1	0	0	0	0	0	0	0	205
	Bent		0	0	0	0	3	0	0	60
16	Crowley	0	0	0	0	0	19	0	0	84
	Otero	0	0	0	0	0	0	0	0	192
	Total	1	0	0	0	0	22	0	0	336
	Adams	9	0	1	1	1	0	4	2	8,41
17	Broomfield		0	0	1	0	0	1	0	738
	Total	10	0	1	2	1	0	5	2	9,15
	Arapahoe		2	0	15	0	3	6	3	10,6
	Douglas	12	0	1	2	0	0	3	0	3,86
18	Elbert		0	0	0	0	0	0	0	294
	Lincoln	0	0	0	0	0	0	0	0	64
	Total	15	2	1	17	0	3	9	3	14,88
19	Weld	20	2	0	3	0	0	2	1	4,00
20	Boulder	2	1	0	6	0	1	3	0	3,89
21	Mesa	2	0	0	0	0	1	2	2	2,43
	Dolores	1	0	0	0	0	0	0	0	44
22	Montezuma	0	0	0	0	0	1	0	0	316
	Total	1	0	0	0	0	1	0	0	360
	State Total	76	14	3	62	90	116	74	34	88,27
Pe	ercent of State Total	0.09%	0.02%	0.003%	0.07%	0.10%	0.13%	0.08%	0.04%	100%

Table 17: District Court Domestic Relations Filings by Case Type Fiscal Year 2016

District	Court Location	Administrative Support Order IV-D	Allocation of	Civil Union Dissolution	Civil Union Invalidity	Civil Union Legal Separation	Dissolution of Marriage	Incoming Registration of Support	Invalidity of Marriage	Legal Separation	Other	Outgoing Registration of UIFSA	Registration of Foreign Decree	Total
	Gilpin		4	0	0	0	21	0	1	1	0	0	2	29
1	Jefferson	13 <i>13</i>	556 <i>560</i>	11	0	0	2,397	53 53	34 25	82 83	51	0	103 105	3,300 2,220
	Total	13	560	11	0	0	2,418	53	35	83	51	0	105	3,329
2	Denver	0	838	23	0	0	3,274	155	69	82	160	0	14	4,615
	Huerfano	0	20	0	0	0	31	0	1	2	0	0	0	54
3	Las Animas	0	37	1	0	0	92	5	2	2	0	0	8	147
	Total	0	57	1	0	0	123	5	3	4	0	0	8	201
	El Paso	4	802	13	0	1	4,208	254	78	181	72	0	85	5,698
4	Teller	0	20	0	0	0	86	1	1	6	2	0	3	119
	Total	4	822	13	0	1	4,294	255	79	187	74	0	88	5,817
	Clear Creek		8	0	0	0	52	0	0	3	0	0	1	64
	Eagle		36	1	0	0	149	3	4	3	0	0	4	200
5	Lake	0	15	0	0	0	33	1	0	0	1	0	3	53
	Summit	1	12	0	0	0	110	0	0	6	0	0	7	136
	Total	1	71	1	0	0	344	4	4	12	1	0	15	453
	Archuleta		13	0	0	0	59	2	1	7	0	0	1	84
6	La Plata		45	1	0	0	231	0	6	8	0	0	6	297
•	San Juan	0	2	0	0	0	2	0	0	0	0	0	0	4
	Total	1	60	1	0	0	292	2	/	15	0	0	7	385
	Delta	0	66	0	0	0	189	11	4	6	0	0	9	285
	Gunnison		9	0	0	0	58	0	1	1	1	0	1	76
_	Hinsdale		0	0	0	0 0	2	0	0 3	0	0	0	0 6	3
7	Montrose Ouray	2 0	63 1	2	0	0	214 14	22 0	3	10 1	2	0	6	324 16
	San Miguel		5	0	0	0	36	1	0	0	0	0	2	44
	Total	8	144	2	0	0	513	34	8	18	3	0	18	748
	Jackson	0	1	0	0	0	2	1	0	2	0	0	1	7
8	Larimer		352	3	0	0	1,405	2	25	45	4	0	32	1,868
	Total		353	3	0	0	1,407	3	25	47	4	0	33	1,875
	Garfield	0	67	0	0	0	301	24	1	7	0	0	3	403
0	Pitkin		10	1	0	0	92	1	0	2	0	0	3	109
9	Rio Blanco		7	0	0	0	31	1	0	1	0	0	0	40
	Total	0	84	1	0	0	424	26	1	10	0	0	6	552
10	Pueblo	0	347	10	0	0	764	7	14	13	0	0	64	1,219
	Chaffee		29	1	0	0	101	0	0	3	1	0	1	136
	Custer	2	2	0	0	0	11	0	0	0	0	0	1	16
11	Fremont		72	0	0	0	213	16	8	9	2	0	7	327
	Park	4	14	0	0	0	54	11	1	2	3	0	4	93
	Total	6	117	1	0	0	379	27	9	14	6	0	13	572

Table 17: District Court Domestic Relations Filings by Case Type Fiscal Year 2016

						1150	al leal 201							
District	Court Location	Support Order IV-D	Parental Rsp	Civil Union Dissolution	Civil Union Invalidity	Civil Union Legal Separation	Dissolution of Marriage	Incoming Registration of Support	Invalidity of Marriage	Legal Separation	Other	Outgoing Registration of UIFSA	Registration of Foreign Decree	Total
	Alamosa		51	1	0	0	129	8	0	4	0	0	4	197
	Conejos		26	0	0	0	25	0	1	0	0	0	3	55
12	Costilla Mineral	0	9	0	0	0	12 2	0	1	0	0	0	0	22
12	Rio Grande	°,	28	0	0	0	52	0	0	0	1	0	6	91
	Saguache		12	0	0	0	35	0	0	1	0	0	6	54
	Total	0	126	1	0	0	255	8	2	9	1	0	19	421
	Kit Carson	0	10	0	0	0	31	0	0	1	0	0	3	45
	Logan	1	54	0	0	0	85	0	1	2	0	0	2	145
	Morgan		52	2	0	0	140	12	1	2	0	0	3	212
13	Phillips		4	0	0	0	10	0	1	0	0	0	0	15
	Sedgwick		3	0	0	0	14	0	0	0	0	0	1	23
	Washington		9	0	0	0	19	0	0	0	0	0	2	30
	Yuma <i>Total</i>	0 6	4 136	0 2	0	0	40 339	0 12	0 3	6	0	0	12	46 516
	i otar	U	150	2	U	U	559	12	5	0	U	0	12	
	Grand	0	8	0	0	0	59	2	0	2	0	0	0	71
14	Moffat	0	35	0	0	0	82	0	0	3	2	0	2	124
	Routt	10	7	0	0	0	83	3	1	7	0	0	4	115
	Total	10	11	0	0	0	224	5	1	12	2	0	6	310
	Baca	0	8	0	0	0	23	0	0	0	0	0	0	31
	Cheyenne	0	1	0	0	0	5	0	0	1	0	0	0	7
15	Kiowa	0	1	0	0	0	2	0	0	0	0	0	0	3
	Prowers		26	1	0	0	43	3	0	2	0	0	1	76
	Total	0	36	1	0	0	73	3	0	3	0	0	1	117
	Bent	0	4	0	0	0	12	2	0	0	0	0	0	18
16	Crowley		10	1	0	0	24	2	0	1	0	0	1	39
10	Otero	0	69	1	0	0	97	1	3	3	0	0	7	181
	Total	0	83	2	0	0	133	5	3	4	0	0	8	238
	Adams	0	731	6	0	0	2,117	1	17	41	23	0	22	2,958
17	Broomfield	0	38	0	0	0	312	5	8	12	14	0	8	397
	Total	0	769	6	0	0	2,429	6	25	53	37	0	30	3,355
	Arapahoe	0	623	10	1	0	2,573	89	33	88	8	0	118	3,543
	Douglas		126	1	0	0	1,315	14	12	59	2	0	23	1,553
18	Elbert	0	10	0	0	0	96	4	3	5	0	0	4	122
	Lincoln	0	8	0	0	0	17	1	0	0	0	0	2	28
	Total	1	767	11	1	0	4,001	108	48	152	10	0	147	5,246
19	Weld	84	421	6	0	0	1,404	9	15	32	2	0	19	1,992
20	Boulder	3	195	5	0	1	1,143	29	8	46	0	0	30	1,460
21	Mesa	0	269	8	0	0	900	1	13	20	0	0	92	1,303
	Dolores	0	3	0	0	0	12	1	0	0	0	0	0	16
22	Montezuma	0	48	0	0	0	149	13	0	5	1	0	10	226
	Total	0	51	0	0	0	161	14	0	5	1	0	10	242
	State Total	137	6,317	109	1	2	25,294	771	372	827	352	0	745	34,966
Р	Percent of State Total	0.39%	18%	0.31%	0.00%	0.01%	72%	2%	1%	2%	1%	0.000%	2%	100%

				Bail	Bribery-		Child	Criminal	Cruelty to	Driving Under the					Fugitive from
District	Court Location	Arson	Assault	Violation		Burglary	Abuse	Mischief	Animals	Influence	Drugs	Escape	Forgery	Fraud	Justice
	Gilpin	0	10	0	0	4	0	5	1	6	76		6	7	9
1	Jefferson	9	300	34	30	219	15	54	3	105	1,090	176	111	12	120
	Total	9	310	34	30	223	15	59	4	111	1,166	176	117	19	129
2	Denver	10	417	12	36	510	18	88	5	88	2,220	278	77	42	62
	Huerfano	1	11	3	0	14	0	1	0	0	45	2	3	1	9
3	Las Animas	1	12	0	0	25	1	4	0	3	42	0	6	3	20
	Total	2	23	3	0	39	1	5	0	3	87	2	9	4	29
	El Paso	17	529	7	29	517	20	111	7	99	1,360	223	75	375	260
4	Teller	1	14	0	0	14	1	5	1	13	60	0	10	0	15
	Total	18	543	7	29	531	21	116	8	112	1,420	223	85	375	275
	Clear Creek	0	5	1	0	6	0	2	0	3	18	0	5	0	11
	Eagle	0	34	13	0	22	1	10	0	24	85	1	8	3	16
5	Lake	0	13	2	1	9	0	1	0	2	13	0	0	2	2
	Summit	0	35	14	4	10	1	5	1	16	33	0	12	2	14
	Total	0	87	30	5	47	2	18	1	45	149	1	25	7	43
	Archuleta	0	11	9	0	13	0	4	1	3	17	0	5	0	10
6	La Plata	2	64	21	1	41	1	13	2	14	105	11	4	3	67
U	San Juan	0	1	3	0	3	0	0	0	0	0	0	0	0	2
	Total	2	76	33	1	57	1	17	3	17	122	11	9	3	79
	Delta	0	8	5	0	24	1	2	0	8	26	2	2	3	6
	Gunnison	0	9	15	0	16	0	1	0	6	26	0	4	1	6
	Hinsdale	0	1	0	0	0	0	0	0	0	0	0	0	0	1
7	Montrose	2	14	9	0	27	1	11	1	13	130	3	7	5	18
,	Montrose-Nucla	0	2	0	0	2	0	0	0	2	0	0	2	0	0
	Ouray	0	4	1	0	1	0	0	0	2	2	0	0	0	3
	San Miguel	0	7	1	0	5	2	1	0	0	13	0	0	0	7
	Total	2	45	31	0	75	4	15	1	31	197	5	15	9	41
	Jackson	0	0	0	0	0	0	0	0	0	0	0	1	0	1
8	Larimer	9	159	49	0	155	11	34	0	80	710	58	43	12	89
	Total	9	159	49	0	155	11	34	0	80	710	58	44	12	90
	Garfield	2	49	5	0	52	2	8	0	22	132	3	20	4	36
	Pitkin	0	7	1	0	9	0	3	1	2	17	0	0	2	3
9	Rio Blanco	0	1	1	0	3	0	1	0	4	12	0	1	1	5
	Total	2	57	7	0	64	2	12	1	28	161	3	21	7	44
10	Pueblo	6	211	96	3	273	6	39	7	29	631	76	25	11	53
	Chaffee	0	11	1	1	9	0	11	0	1	56	4	4	3	13
	Custer	0	2	1	0	2	1	1	0	0	7	0	0	0	3
11	Fremont	1	63	2	1	41	8	6	1	8	272	0	3	2	21
	Park	0	2	1	0	4	1	2	0	4	17	0	1	0	8
	Total	1	78	5	2	56	10	20	1	13	352	4	8	5	45

			Habitual	Habitual						Obstruction of Public			
District	Court Location	Gambling	Criminal	Traffic	Homicide	Impersonation	Incest	Kidnapping	Menacing	Justice	Other	Perjury	Pornography
	Gilpin	5	0	1	0	5	0	0	5	1	6	0	0
1	Jefferson		0	15	38	80	0	28	122	19	242	1	0
	Total	5	0	16	38	85	0	28	127	20	248	1	0
2	Denver	0	0	13	83	29	0	60	210	25	129	0	0
	Huerfano	0	0	3	2	4	0	0	11	0	9	1	0
3	Las Animas	0	0	0	3	8	0	1	16	0	9	0	0
	Total	0	0	3	5	12	0	1	27	0	18	1	0
	El Paso	0	3	10	111	51	0	63	342	10	757	1	0
4	Teller	6	1	0	0	5	0	0	8	0	34	0	0
	Total	6	4	10	111	56	0	63	350	10	791	1	0
	Clear Creek	0	1	1	1	5	0	1	10	0	5	0	0
_	Eagle	0	0	0	6	26	0	1	14	1	19	0	0
5	Lake	0	0	1	2	3	0	1	4	0	5	0	0
	Summit	0	0	0 2	7	9 43	0	5	15	0	22 51	0	0
	Total	0	I	2	16	43	0	8	43	I	51	0	0
	Archuleta	0	0	1	2	2	0	0	13	1	12	0	0
6	La Plata	0	1	4	7	38	0	2	26	2	44	0	0
Ŭ	San Juan	0	0	0	0	0	0	0	0	0	0	0	0
	Total	0	1	5	9	40	0	2	39	3	56	0	0
	Delta	0	0	1	0	2	0	3	8	1	9	0	0
	Gunnison	0	0	0	0	4	0	3	7	1	5	0	0
	Hinsdale		0	0	0	0	0	0	1	0	0	0	0
7	Montrose	0	0	3	2	9	0	3	18	3	11	0	0
-	Montrose-Nucla	0	0	0	0	0	0	0	2	0	1	0	0
	Ouray	0	0	0	2	1	0	0	2	0	3	0	0
	San Miguel <i>Total</i>	0	0	0	0	0	0	0	6 44	0	7 36	0	0
	TOLAT	0	0	4	4	16	0	9	44	5	30	0	0
	Jackson	0	0	0	0	0	0	0	0	0	2	0	0
8	Larimer	0	0	11	9	134	0	28	90	2	176	0	0
	Total	0	0	11	9	134	0	28	90	2	178	0	0
	Garfield	0	0	7	1	25	1	2	24	2	37	0	0
0	Pitkin	0	0	0	0	1	0	0	3	0	8	0	0
9	Rio Blanco	0	0	0	0	0	0	0	6	0	4	0	0
	Total	0	0	7	1	26	1	2	33	2	49	0	0
10	Pueblo	0	4	5	34	133	1	22	135	13	116	0	0
	1 GEDIO	U	Ŧ	0	57	100	1		100	10	110	U	U
	Chaffee	0	0	0	0	2	0	0	15	0	14	0	0
	Custer	0	0	1	1	0	0	0	3	0	6	0	0
11	Fremont	0	0	1	5	5	0	7	38	0	55	0	0
	Park Totol		0	ן ס	2	3	0	1	5	0	7	0	0
	Total	0	0	3	8	10	0	8	61	0	82	0	0

				Abuse of	Public									
District	Court Location	Prostitution	Public Indecencv	Public Office	Peace and Order	Robbery	Sex Offenses	Tampering	Theft	Trespass	Vehicular Assault	Vehicular Homicide	Weapon	Total
	Gilpin		0	0	0	0	10	0	18	6	3	0	0	184
1	Jefferson		2	0	13	87	216	3	742	111	22	9	49	4,080
	Total	3	2	0	13	87	226	3	760	117	25	9	49	4,264
2	Denver	1	4	0	46	241	242	3	455	175	40	6	136	5,761
	Huerfano	0	0	0	1	5	6	1	8	9	1	1	2	154
3	Las Animas	0	0	0	0	5	3	0	28	29	0	0	9	228
	Total	0	0	0	1	10	9	1	36	38	1	1	11	382
	El Paso	4	0	0	5	149	258	13	710	269	28	7	118	6,538
4	Teller	0	0	0	0	0	9	0	35	9	1	0	6	248
	Total	4	0	0	5	149	267	13	745	278	29	7	124	6,786
	Clear Creek	0	0	0	0	0	8	2	11	1	0	0	5	102
	Eagle		0	1	5	2	16	1	29	21	2	1	5	367
5	Lake	0	0	0	0	0	3	0	4	4	0	0	0	72
	Summit	0	0	0	4	2	11	2	33	9	4	1	3	274
	Total	0	0	1	9	4	38	5	77	35	6	2	13	815
	Archuleta	0	0	0	0	0	3	0	10	8	0	0	0	125
c	La Plata	0	0	0	4	6	16	5	59	28	3	0	5	599
6	San Juan	0	0	0	0	0	0	0	1	1	0	0	0	11
	Total	0	0	0	4	6	19	5	70	37	3	0	5	735
	Delta	0	0	0	2	1	3	0	30	6	2	0	3	158
	Gunnison		0	0	12	0	2	1	16	9	0	0	1	145
	Hinsdale		0	0	0	0	3	0	0	0	0	0	0	6
7	Montrose		0	0	6	1	11	1	35	16	4	0	4	368
•	Montrose-Nucla	0	0	0	0	0	1	0	2	0	0	0	0	14
	Ouray	0	0	0	0	0	2	0	0	2	0	0	0	25
	San Miguel	0	0	0	0	0	2	0	5	2	0	0	1	59
	Total	0	0	0	20	2	24	2	88	35	6	0	9	775
	Jackson	0	0	0	0	0	0	0	1	0	0	0	0	5
8	Larimer	0	0	0	1	34	109	5	360	82	6	2	58	2,516
	Total	0	0	0	1	34	109	5	361	82	6	2	58	2,521
	Garfield		0	0	0	16	26	7	75	25	2	0	10	595
9	Pitkin	0	0	0	0	1	1	0	19	4	1	0	0	83
9	Rio Blanco	0	0	0	0	0	4	0	5	1	0	0	2	51
	Total	0	0	0	0	17	31	7	99	30	3	0	12	729
10	Pueblo	0	0	0	16	73	56	0	368	66	10	0	63	2,581
	Chaffee	0	0	0	4	2	8	0	24	8	1	0	3	195
	Custer	0	0	0	0	0	1	0	4	0	0	0	2	35
11	Fremont	0	0	0	3	7	14	6	32	26	0	2	6	636
	Park		0	0	0	0	1	4	2	1	0	0	2	69
	Total	0	0	0	7	9	24	10	62	35	1	2	13	935

				Bail	Bribery-		Child	Criminal	Cruelty to	Driving Under the					Fugitive from
District	Court Location	Arson	Assault	Violation	Tampering	Burglary	Abuse	Mischief	Animals	Influence	Drugs	Escape	Forgery	Fraud	Justice
	Alamosa	0	32	0	0	68	0	5	0	11	177	41	8	2	15
	Conejos	0	10	0	0	21	0	1	0	3	21	3	4	5	6
	Costilla	0	11	0	0	4	3	1	0	3	13	1	0	0	3
12	Mineral	1	1	0	0	0	0	0	0	0	0	0	0	0	0
	Rio Grande	2	22	0	0	19	0	1	0	1	64	2	6	2	7
	Saguache	1	7	0	0	10	0	0	0	0	5	0	3	0	2
	Total	4	83	0	0	122	3	8	0	18	280	47	21	9	33
	Kit Carson	1	8	9	1	10	1	3	0	1	14	0	0	0	17
	Logan	0	34	14	3	23	0	7	2	3	84	28	2	4	18
	Morgan	1	32	22	0	25	3	5	0	12	61	0	2	0	19
13	Phillips	0	2	2	0	2	0	0	0	1	4	0	0	0	1
	Sedgwick	0	4	0	0	3	0	0	0	1	14	0	0	0	1
	Washington	1	3	0	0	0	0	0	0	2	8	0	1	0	6
	Yuma	0	3	7	1	1	1	0	0	4	12	1	0	3	3
	Total	3	86	54	5	64	5	15	2	24	197	29	5	7	65
	Grand	0	9	3	2	7	1	1	0	5	7	0	2	0	10
14	Moffat	1	17	19	1	13	4	4	3	3	118	9	9	0	11
14	Routt	0	16	3	2	15	1	3	0	2	42	1	2	3	7
	Total	1	42	25	5	35	6	8	3	10	167	10	13	3	28
	Baca	0	3	0	0	7	0	0	0	0	10	0	2	1	7
	Cheyenne	0	2	0	0	0	0	0	0	1	0	0	0	0	1
15	Kiowa	0	1	0	0	0	0	0	0	0	1	0	0	1	1
	Prowers	0	18	2	0	28	0	0	0	9	90	1	3	3	11
	Total	0	24	2	0	35	0	0	0	10	101	1	5	5	20
			10	1											
	Bent	0	10	1	0	20	0	4	0	1	9	3	1	1	1
46	Crowley	0	18	0	0	0	0	0	0	0	45	13			4
16	Otero	2	12	2	0	28	0	3	1	4	93	8	6	4	7
	Total	2	40	3	0	48	0	7	1	5	147	24	7	5	12
	Adams	3	270	4	6	228	17	55	2	152	1,275	118	65	7	152
17	Broomfield	1	10	1	0	35	1	2	0	17	115	0	12	6	14
	Total	4	280	5	6	263	18	57	2	169	1,390	118	77	13	166
	Arapahoe	8	276	47	19	168	9	24	0	140	1,182	113	83	9	154
	Douglas	3	76	22	2	49	3	16	0	34	197	13	43	17	31
18	Elbert	0	5	7	0	9	0	2	0	10	33	0	0	0	0
	Lincoln	0	11	6	1	9	0		2	1	9	32	0	0	6
	Total	11	368	82	22	235	12	42	2	185	1,421	158	126	26	191
19	Weld	5	167	8	1	141	7	35	1	55	772	85	34	12	69
20	Boulder	10	243	46	49	210	7	28	2	58	455	48	36	24	76
21	Mesa	5	136	30	14	150	3	22	0	34	701	29	38	19	56
	Dolores	0	0	2	0	0	0	1	0	0	1	0	0	0	0
22	Montezuma	0	28	27	3	28	0	7	0	8	109	1	6	2	48
	Total	0	28	29	3	28	0	8	0	8	110	1	6	2	48
	State Total	106	3,503	591	211	3,361	152	653	44	1,133	12,956	1,387	803	619	1,654
F	Percent of State Total		8%	1%	0.46%	7%	0.33%	1%	0.10%	2.46%	28%	3%	2%	1%	4%

			Habitual	Habitual						Obstruction of Public	I		
District	Court Location	Gambling	Criminal	Traffic	Homicide	Impersonation	Incest	Kidnapping	Menacing	Justice	Other	Perjury	Pornography
	Alamosa	0	2	5	6	43	0	0	13	0	58	0	0
	Conejos	0	0	5	0	8	1	0	11	0	3	0	0
	Costilla	0	0	1	0	0	0	0	7	3	1	0	0
12	Mineral	0	0	0	0	0	0	0	1	0	0	0	0
	Rio Grande	0	0	1	0	10	0	0	8	0	6	0	0
	Saguache		0	1	3	4	1	0	1	0	3	0	0
	Total	0	2	13	9	65	2	0	41	3	71	0	0
	Kit Carson	0	0	1	2	2	0	0	4	0	3	0	0
	Logan	0	0	1	4	2	0	2	12	2	9	0	0
	Morgan	0	0	0	2	10	0	0	16	0	33	0	0
13	Phillips	0	0	0	0	0	0	0	5	0	2	0	0
	Sedgwick	0	0	0	0	0	0	0	5	0	1	0	0
	Washington	0	0	1	0	0	0	0	2	1	2	0	0
	Yuma	0	0	0	0	2	0	1	1	0	6	0	0
	Total	0	0	3	8	16	0	3	45	3	56	0	0
	Grand	0	0	1	0	0	0	3	6	0	3	1	0
14	Moffat	0	0	1	0	0	0	0	16	3	14	0	0
	Routt	0	0	0	2	1	0	1	10	0	14	0	0
	Total	0	0	2	2	1	0	4	32	3	31	1	0
	Baca	0	0	0	0	1	0	0	1	0	0	0	0
	Cheyenne	0	0	0	0	0	0	0	5	0	0	0	0
15	Kiowa	0	0	1	0	0	0	0	1	0	0	0	0
	Prowers	0	0	4	0	3	0	0	7	6	12	1	0
	Total	0	0	5	0	4	0	0	14	6	12	1	0
	Bent	0	0	0	1	4	0	1	3	0	5	0	0
16	Crowley	0	0	0	3	0	0	0	0	1	0	0	0
10	Otero	0	0	4	7	3	0	2	13	4	6	0	0
	Total	0	0	4	11	7	0	3	16	5	11	0	0
	Adams	0	0	21	50	69	0	43	197	18	263	1	0
17	Broomfield	0	0	0	3	12	0	2	8		22	0	0
	Total	0	0	21	53	81	0	45	205	18	285	1	0
	Arapahoe	0	2	9	51	41	0	23	146	20	242	0	0
	Douglas	0	0	2	2	19	0	13	54	2	54	1	0
18	Elbert	0	0	1	1	4	0	1	4	0	12	0	0
	Lincoln	0	0	0	1	0	0	1	4	2	0	0	0
	Total	0	2	12	55	64	0	38	208	24	308	1	0
19	Weld	0	0	28	25	17	0	27	132	0	406	1	0
20	Boulder	0	1	11	14	69	0	21	113	20	86	1	0
21	Mesa	0	0	3	8	129	0	13	88	10	82	0	0
	Dolores	0	0	0	0	0	0	1	0	0	0	0	0
22	Montezuma	0	0	1	3	10	0	0	24	0	9	0	0
	Total	0	0	1	3	10	0	1	24	0	9	0	0
	State Total	11	15	182	506	1,047	4	386	2,077	173	3,111	9	0
Pe	ercent of State Total	0.02%	0.03%	0%	1%	2%	0.01%	1%	5%	0.38%	7%	0.02%	0.00%

			Public	Abuse of Public	Public Peace and		Sex				Vehicular	Vehicular		
District	Court Location	Prostitution	Indecency	Office	Order	Robbery	Offenses	Tampering	Theft	Trespass	Assault	Homicide	Weapon	Total
	Alamosa	0	0	0	0	4	7	4	37	12	0	0	5	555
	Conejos	0	0	0	1	0	9	0	7	2	0	0	4	125
	Costilla	0	0	0	1	0	1	0	4	4	0	0	0	61
12	Mineral	0	0	0	0	0	0	0	1	0	0	0	0	4
	Rio Grande	0	0	0	10	8	3	4	25	7	0	0	2	210
	Saguache	0	0	0	0	1	1	0	12	2	0	1	1	59
	Total	0	0	0	12	13	21	8	86	27	0	1	12	1,014
	Kit Carson	0	0	0	0	0	4	0	11	5	2	0	2	101
	Logan	0	1	0	9	1	13	2	31	11	1	1	2	326
	Morgan	0	0	0	0	3	9	0	30	17	0	0	3	305
40	Phillips	0	0	0	0	0	5	0	2	3	0	0	0	29
13	Sedgwick	0	0	0	0	0	0	0	1	3	0	0	0	33
	Washington	0	0	0	0	0	0	0	3	1	0	0	0	31
	Yuma	0	0	0	0	0	8	2	8	0	0	0	2	66
	Total	0	1	0	9	4	39	4	86	40	3	1	9	891
	Grand	0	0	0	0	0	0	0	3	3	1	0	1	69
	Moffat	0	0	0	3	6	7	0	16	10	1	1	8	298
14	Routt	0	0	0	0	0	6	1	18	8	1	1	4	164
	Total	0	0	0	3	6	13	1	37	21	3	2	13	531
	Baca	0	0	0	0	0	2	0	1	0	0	0	1	36
	Cheyenne		0	0	0	0	0	0	0	0	0	0	1	10
15	Kiowa	0	0	0	0	0	0	0	1	0	0	0	0	7
	Prowers	0	0	0	3	1	4	0	22	15	0	0	2	245
	Total	0	0	0	3	1	6	0	24	15	0	0	4	298
	Bent	0	0	0	0	1	2	1	8	2	1	0	0	80
	Crowley	0	0	0	0	0	8	0	3	1	0	0	1	97
16	Otero	0	0	0	13	0	9	0	18	14	2	0	17	282
	Total	0	0	0	13	1	19	1	29	17	3	0	18	459
	Adams	2	0	0	46	112	145	12	600	130	28	1	74	4,166
17	Broomfield	1	0	0	0	3	8	2	84	12	1	0	5	377
	Total	3	0	0	46	115	153	14	684	142	29	1	79	4,543
	Arapahoe	4	0	0	13	96	130	1	359	75	14	4	94	3,556
	Douglas	2	0	0	6	21	33	1	215	34	12	2	6	985
18	Elbert		0	0	0	3	4	0	8	1	2	0	4	111
	Lincoln	0	0	0	2	U	3	1	9	1	0	0	5	106
	Total	6	0	0	21	120	170	3	591	111	28	6	109	4,758
19	Weld	0	0	0	0	34	67	7	288	94	8	1	43	2,570
20	Boulder	0	0	3	55	39	104	3	299	150	6	3	15	2,305
21	Mesa	0	0	0	28	11	61	15	155	80	8	1	23	1,952
	Dolores	0	0	0	0	2	4	0	0	1	0	0	1	13
22	Montezuma	0	0	0	8	4	12	1	29	8	2	1	7	386
	Total	0	0	0	8	6	16	1	29	9	2	1	8	399
	State Total	17	7	4	320	982	1,714	111	5,429	1,634	220	46	826	46,004
	Percent of State Total	0.04%	0.02%	0.01%	0.70%	2%	4%	0.24%	12%	4%	0.48%	0.10%	2%	100%

Table 19: DUI-Felony Filings by District Fiscal Year 2016

District	FY16
1	111
2	88
3	3
4	112
5	45
6	17
7	31
8	80
9	28
10	29
11	13
12	18
13	24
14	10
15	10
16	5
17	169
18	185
19	55
20	58
21	34
22	8
State Totals	1,133

			Confidential	Consent for	Dependency	D&N Expedited	Grandparent		Juvenile	Juvenile
District	Court Location		Intermediary	Marriage	& Neglect	Placement	Visitation	Expungement	Other	Relinquishment
	Gilpin		0	0	2	4	0	0	0	2
1	Jefferson		1	0	167	227	1	23	4	43
	Total	210	1	0	169	231	1	23	4	45
2	Denver Juvenile	226	11	1	179	264	0	0	29	4
	Huerfano	0	0	0	4	7	0	0	24	0
3	Las Animas	15	0	0	7	9	0	0	31	0
	Total	15	0	0	11	16	0	0	55	0
	El Paso	321	0	2	258	320	2	86	4	28
4	Teller	11	0	0	9	8	0	0	0	0
	Total	332	0	2	267	328	2	86	4	28
	Clear Creek		0	0	4	2	0	1	0	21
	Eagle		0	0	5	1	1	1	3	4
5	Lake		0	0	3	1	0	0	0	1
	Summit		0	0	1	0	0	0	1	0
	Total		0	0	13	4	1	2	4	26
	Archuleta		0	0	1	6	0	0	0	3
6	La Plata		0	0	9	7	0	0	3	5
Ŭ	San Juan		0	0	0	1	0	0	0	0
	Total	18	0	0	10	14	0	0	3	8
	Delta	16	0	0	14	13	0	13	2	9
	Gunnison		0	0 0	6	4	0	4	1	0
	Hinsdale		0	0	0	1	0	1	0	0
7	Montrose		0	0	12	24	0	24	2	11
-	Ouray		0	0	0	0	0	0	0	0
	San Miguel		0	0	1	1	0	1	0	0
	Total		0	0	33	43	0	43	5	20
	Jackson	0	0	0	0	0	0	0	0	0
8	Larimer		0	0	41	83	2	0	4	27
	Total		0	0	41	83	2	0	4	27
	Garfield	10	0	0	4	4	0	0	4	0
	Pitkin		0 0	0 0	1	1		0	1	0
9	Rio Blanco		0	0	4	3	0	0	0	0
	Total		0	0	6	3 11	0	0	1	0
	TOLAT	11	U	0	0	11	0	0	I	U
10	Pueblo	89	0	0	37	102	2	0	1	10
	Chaffee	10	0	0	12	11	0	0	0	0
	Custer		0	0	2	0	0	0	0	0
11	Fremont		0	0	32	33	0 0	2	0	6
	Park		0	0	6	0	0	0	0	1
	Total		0	0	52	44	0	2	0	7
	10101		-	-			č	-	-	

DistrictCourt LocationPaternityOrderPlacementSupportWarrantOrderTrueGilpin00000201Jefferson3414809749517) 11 79 1,547 79 1,558	Total* 6 788	Total 17
1 Jefferson 34 148 0 9 7 495 17	79 1,547 79 1,558	788	
	79 1,558		2,335
Total 34 148 0 9 0 497 17		794	2,352
	0.055		_,
2 Denver Juvenile 40 368 0 0 0 649 28	34 2,055	1,186	3,241
Huerfano 0 7 0 0 0 24 0	D 66	7	73
3 Las Animas 5 15 0 0 0 31 20	0 133	43	176
Total 5 22 0 0 0 55 20	0 199	50	249
El Paso 29 329 0 1 0 572 26	63 2,215	1,079	3,294
4 Teller 2 3 0 3 0 11 2	2 49	36	85
Total 31 332 0 4 0 583 26	65 2,264	1,115	3,379
Clear Creek 0 1 0 0 0 1 0		11	74
Eagle 2 9 0 0 14 0		49	98
5 Lake 0 6 0 0 0 6 2		13	35
Summit 0 0 1 0 0 5 0		25	36
Total 2 16 1 0 0 26 2	2 145	98	243
Archuleta 1 9 0 0 0 6 0) 27	10	37
La Plata 1 10 3 0 0 37 0) 92	39	131
6 San Juan 0 0 0 0 0 1 0) 2	0	2
Total 2 19 3 0 0 44 0) 121	49	170
Delta 10 4 0 1 0 12 1	1 95	24	119
Gunnison 0 3 0 0 0 1 0		23	47
Hinsdale 0 0 0 0 0 0 0		0	2
7 Montrose 2 9 6 0 0 70 0		47	229
Ouray 0 0 0 0 0 0		0	0
San Miguel 0 1 0 0 4 0		1	12
Total 12 17 6 1 0 87 1		95	409
Jackson 0 0 1 0 0 0	D 1	0	1
8 Larimer 17 95 4 1 0 263 10		795	1,471
Total 17 95 5 1 0 263 10		795	1,472
Garfield 0 3 1 0 0 0	0 17	116	133
Pitkin 5 6 0 0 12 10		12	57
9 Rio Blanco 2 2 0 2 0 2 0		4	16
Total 7 11 1 2 0 14 10		132	206
10 Pueblo 29 97 9 34 0 300 30	04 1,014	287	1,301
Chaffee 2 4 0 1 0 18 9	9 67	36	103
Custer 0 0 0 0 0 4 0		11	21
11 Fremont 12 17 0 6 0 93 14		94	353
Park 0 1 0 1 0 6 3		39	66
Total 14 22 0 8 0 121 23		180	543

District	Court Location	Adoption	Confidential Intermediary	Consent for Marriage	Dependency & Neglect	D&N Expedited Placement	Grandparent Visitation	Juvenile Expungement	Juvenile Other	Juvenile Relinquishment
	Alamosa	20	0	0	5	26	0	0	0	13
	Conejos	6	0	0	7	3	0	0	0	8
	Costilla	1	0	0	8	0	0	0	0	0
12	Mineral	0	0	0	1	0	0	0	0	0
	Rio Grande	8	0	0	12	5	0	0	0	7
	Saguache	3	0	0	1	4	0	0	0	0
	Total	38	0	0	34	38	0	0	0	28
	Kit Carson	0	0	0	1	4	0	0	0	0
	Logan	17	0	0	7	8	0	0	2	11
	Morgan	13	0	0	12	22	0	0	0	1
13	Phillips	4	0	0	1	3	0	0	0	0
	Sedgwick	2	0	0	0	0	0	0	0	0
	Washington	0	0	0	1	1	1	0	1	2
	Yuma	1	0	0	0	8	0	0	0	0
	Total	37	0	0	22	46	1	0	3	14
	Grand	4	0	0	1	1	0	0	1	0
	Moffat	9	0	0	4	7	0	0	0	1
14	Routt	5	0	1	1	3	0	0	0	0
	Total	18	0	1	6	11	0	0	1	1
	Baca	0	0	0	1	3	0	0	0	0
	Cheyenne	0	0	0	1	1	0	0	0	0
15	Kiowa	1	0	0	1	1	0	0	1	0
	Prowers	3	0	0	1	11	0	0	7	2
	Total	4	0	0	4	16	0	0	8	2
	Bent	5	0	0	3	4	1	0	0	0
	Crowley	1	0	0	2	4	0	0	1	0
16	Otero	21	0	0	12	16	0	0	0	2
	Total	27	0	0	17	24	1	0	1	2
	Adams	210	0	0	92	212	1	30	124	11
17	Broomfield	13	0	0	7	12	1	10	0	1
	Total	223	0	0	99	224	2	40	124	12
	Arapahoe	208	1	0	105	153	3	39	13	10
	Douglas	121	0	0	45	44	2	86	6	35
18	Elbert	7	0	0	8	5	0	0	0	1
	Lincoln	6	0	0	2	5	0	0	0	1
	Total	342	1	0	160	207	5	125	19	47
19	Weld	130	0	0	50	97	1	1	27	18
20	Boulder	58	0	0	11	57	2	0	01	26

ŀ	Percent of State Total	9%	0%	0%	5%	8%	0%	1%	2%	1%
	State Total	2,217	13	5	1,310	1,965	22	359	391	338
	Total	5	0	0	3	9	0	0	5	3
22	Montezuma	5	0	0	3	8	0	0	4	3
	Dolores	0	0	0	0	1	0	0	1	0
21	Mesa	145	0	1	53	96	2	37	2	10
20	Boulder	58	0	0	44	57	2	0	91	26

District	Court Location	Paternity	IV-D Paternity Order	Petition for Review of Need for Placement	Support	Warrant	IV-D Support Order	Truancy	Non-JD Juvenile Total	Juvenile Delinquency Total*	Tota
			40	0	0	0	05	0.4	100	0.5	10
	Alamosa		13	3	0	0	35	24	139	25	164
	Conejos		10	0	0	0	14	2	50	8	58
40	Costilla		1	0	0	0	0	0	10	6	16
12	Mineral Rio Grande		0 7	0	0	0	0	0 15	1 76	0 22	1
			2	0 0	1 0	0 0	21 9	6	76 25	22 14	98 39
	Saguache Total		2 33	3	1		9 79	6 47	25 301	75	39
	Total	0	33	3	I	0	79	47	301	75	370
	Kit Carson	0	2	0	0	0	11	1	19	18	37
	Logan		8	0	3	0	49	5	116	32	148
	Morgan		11	1	7	0	58	28	156	53	20
13	Phillips		2	0	0	0	3	0	13	8	21
	Sedgwick		0	0	0	0	0	0	3	3	6
	Washington		1	0	0	0	4	1	12	5	17
	Yuma		0	1	0	0	7	1	20	6	26
	Total	12	24	2	10	0	132	36	339	125	46
	Grand	0	3	0	0	0	0	0	10	5	15
	Moffat	5	6	3	0	0	12	10	57	38	95
14	Routt	2	2	2	2	0	2	0	20	20	40
	Total	7	11	5	2	0	14	10	87	63	15
	Baca	0	0	0	0	0	1	1	6	11	17
	Cheyenne		0	0	0	0	4	0	6	0	6
15	Kiowa		0	0	0	0	1	0	5	0	5
	Prowers		2	0	15	0	31	6	82	23	10
	Total		2	0	15	0	22	7	99	34	13
	Bent	1	2	0	1	0	9	0	26	3	29
	Crowley		2 1	0	1	0	4	3	20	1	22
16	Otero		6	0	23	0	25	18	143	10	15
	Total		9	0	25	0	38	21	190	14	20
	Adams	68	142	1	10	0	327	202	1,430	590	2,0
17	Broomfield		7	0	10	0	43	202 17	1,430	590 54	2,02
17	Total		149	1	11	0	43 370	219	1,546	644	2,1
		100		<i>.</i>		-				-	
	Arapahoe		124	0	62	0	489	148	1,464	795	2,2
10	Douglas		13	0	1	0	87	27	472	453	92
18	Elbert		2	0	0	0	6	0	30	25	55
	Lincoln		2	0	0	0	5	0	21	2	23
	Total	115	141	0	63	0	587	175	1,987	1,275	3,2
19	Weld	16	107	0	0	0	340	219	1,006	737	1,74
20	Boulder	Q	65	0	0	1	152	112	646	101	1 1

I	State Total Percent of State Total		1,756 7%	37 0%	204 1%	12 0%	4,580 19%	2,021 8%	15,720 65%	8,604 35%	24,324 100%
	Total		1	1	16	3	0	0	47	71	118
22	Montezuma		1	1	16	3	0	0	45	70	115
	Dolores	0	0	0	0	0	0	0	2	1	3
21	Mesa	15	67	0	2	8	207	43	688	294	982
20	Boulder	8	65	0	0	1	152	142	646	491	1,137

Gliphi Total 0 0 0 0 0 0 1 0 0 1 Jefferson Total 5 168 0 52 0 3 53 0 0 2 Denver Juvenite 1 181 0 150 4 0 58 1 0 3 Las Animas 0 13 0 1 0 0 1 0 0 1 0 0 4 Tetar 70a 13 0 1 0 0 1 0 0 4 0 0 4 Tetar 713 0 1 0 0 4 0 0 4 Tetar 182 0 87 10 0 64 0 0 6 2 0 4 0 70 0 20 3 0 0 6 Las Animas 0	District	Court Location	Arson	Assault	Bail Violation	Burglary	Bribery - Tampering	Child Abuse	Criminal Mischief	Cruelty to Animals	Delinquent Case Remand from District Court
1 Jefferson Total 5 168 0 52 0 3 53 0 0 2 Denver Juvenile 1 181 0 150 4 0 58 1 0 3 Huerfand Total 0 2 0 0 0 3 53 0 0 4 Huerfand Total 0 2 0 0 0 0 3 0 0 4 Huerfand Total 0 13 0 17 0 0 64 0 0 4 182 0 87 10 0 644 0 0 5 Lase Feigle 0 6 0											
Total 5 168 0 52 0 3 54 0 0 2 Denver Juvenile 1 181 0 150 4 0 58 1 0 3 Las Animas 0 13 0 1 0 0 1 0 0 1 0 0 1 0 0 1 0 0 1 0 0 1 0 0 1 0 0 1 0 0 1 0 0 1 0	1			168					53		
3 Huefano Las Animas Total 0 2 0 0 1 0 0 1 0 0 1 0 0 1 0 0 1 0 0 1 0 0 1 0 0 1 0 0 1 0 0 1 0 0 1 0 0 1 0 0 1 0 0 1 0 0 1 0 0 0 1 0 0 0 1 0 0 0 1 0 <th></th> <th>Total</th> <th>5</th> <th>168</th> <th>0</th> <th>52</th> <th>0</th> <th>3</th> <th>54</th> <th>0</th> <th>0</th>		Total	5	168	0	52	0	3	54	0	0
3 Huefano Las Animas Total 0 2 0 0 1 0 0 1 0 0 1 0 0 1 0 0 1 0 0 1 0 0 1 0 0 1 0 0 1 0 0 1 0 0 1 0 0 1 0 0 1 0 0 1 0 0 1 0 0 0 1 0 0 0 1 0 0 0 1 0 <th></th>											
3 Las Animas Total 0 13 0 1 0 0 1 0 0 4 El Paso Teller 4 182 0 87 10 0 64 0 0 4 Total 4 182 0 87 10 0 64 0 0 5 Clear Creek Eagle 0 2 0 4 0 0 0 0 4 0 0 5 Lake 0 1 0 <th>2</th> <th>Denver Juvenile</th> <th>1</th> <th>181</th> <th>0</th> <th>150</th> <th>4</th> <th>0</th> <th>58</th> <th>1</th> <th>0</th>	2	Denver Juvenile	1	181	0	150	4	0	58	1	0
3 Las Animas Total 0 13 0 1 0 0 1 0 0 4 El Paso Teller 4 182 0 87 10 0 64 0 0 4 Total 4 182 0 87 10 0 64 0 0 5 Clear Creek Eagle 0 2 0 4 0 0 0 0 4 0 0 5 Lake 0 1 0 <th></th>											
Total 0 15 0 1 0 0 4 0 0 4 El Paso Total 4 182 0 87 10 0 64 0 0 4 Total 0 2 0 0 0 0 64 0 0 4 Total 0 2 0 0 0 0 64 0 0 5 Clear Creek 0 2 0 4 0 <th></th>											
4 El Paso Teller Total 4 182 2 0 0 87 0 10 0 0 4 64 0 0 0 0 0 Clear Creek Eagle 0 2 0 4 0	3					-					
4 Teller Total 0 2 0 0 0 4 0 0 Clear Creek Eegle 0 2 0 4 0 0 0 668 0 0 5 Lake Uake 0 2 0 4 0		Iotai	0	15	0	1	0	0	4	0	0
4 Teller Total 0 2 0 0 0 4 0 0 Clear Creek Eegle 0 2 0 4 0 0 0 668 0 0 5 Lake Uake 0 2 0 4 0		FI Paso	Δ	182	٥	87	10	Ο	64	Ο	0
Total 4 184 0 87 10 0 68 0 0 Clear Creek Eagle Lake 0 2 0 4 0 0 0 0 0 0 0 0 Summit Total 0 8 0 3 0 3 0 3 0 0 Archuleta San Juan Total 0 1 0 0 0 0 0 0 0 0 0 0 Belta Gunnison 0 5 0 1 0	4										
Clear Creek Eagle Summit Total 0 2 0 4 0 <th< th=""><th>-</th><th></th><th></th><th></th><th></th><th></th><th></th><th></th><th></th><th></th><th></th></th<>	-										
Eagle Late 0 6 0 5 0 0 3 0 0 Summit Total 0 1 0 0 0 1 0 0 1 0 0 0 1 1 0 0 0 0 1 1 0					-	•••		-		-	-
5 Lare Normit Total 0 1 0 0 0 1 1 0 6 Archuleta La Plata San Juan Total 0 1 0 0 0 12 0 0 3 0 0 6 Archuleta La Plata San Juan Total 0 1 0 <th></th> <th>Clear Creek</th> <th>0</th> <th>2</th> <th>0</th> <th>4</th> <th>0</th> <th>0</th> <th>0</th> <th>0</th> <th>0</th>		Clear Creek	0	2	0	4	0	0	0	0	0
Summit Total 0 8 0 3 0 0 3 0 0 Archuleta San Juan 0 1 0		Eagle	0		0	5	0	0	3	0	0
Total 0 17 0 12 0 0 7 1 0 Archuleta La Plata 0 1 0 <th>5</th> <th>Lake</th> <th>0</th> <th>1</th> <th>0</th> <th>0</th> <th>0</th> <th>0</th> <th>1</th> <th>1</th> <th>0</th>	5	Lake	0	1	0	0	0	0	1	1	0
$ \begin{array}{c c c c c c c c c c c c c c c c c c c $							0	0		0	0
6 La Plata San Juan Total 2 10 0 3 0 0 3 0 <th></th> <th>Total</th> <th>0</th> <th>17</th> <th>0</th> <th>12</th> <th>0</th> <th>0</th> <th>7</th> <th>1</th> <th>0</th>		Total	0	17	0	12	0	0	7	1	0
6 La Plata San Juan Total 2 10 0 3 0 0 3 0 <th></th> <th></th> <th></th> <th></th> <th>_</th> <th>_</th> <th>_</th> <th></th> <th></th> <th>_</th> <th>_</th>					_	_	_			_	_
6 San Juan 0<											_
Total 2 11 0 3 0 0 3 0 0 Delta Gunnison 0 5 0 1 0	6						-				
Delta Gunison Hinsdale 0 5 0 1 0							-				•
Gunnison Hinsdale 0 0 0 1 0 0 1 0 0 1 0 0 7 Montrose 2 4 0 9 0 0 0 0 0 0 8 Ouray San Miguel 0		Totar	2	11	0	5	0	0	5	U	U
Gunnison Hinsdale 0 0 0 1 0 0 1 0 0 1 0 0 7 Montrose Ouray San Miguel 2 4 0 9 0 0 0 0 0 0 0 8 Ouray San Miguel 0		Delta	0	5	0	1	0	0	0	0	0
Hinsdale 0<						1			1		0
Ouray San Miguet Total 0						0			0		0
San Miguel Total 0	7	Montrose	2	4	0	9	0	0	5	0	0
Total 2 9 0 11 0 0 6 0 0 8 Jackson Larimer Total 0 </th <th></th> <th>Ouray</th> <th>0</th> <th>0</th> <th>0</th> <th>0</th> <th>0</th> <th>0</th> <th>0</th> <th>0</th> <th>0</th>		Ouray	0	0	0	0	0	0	0	0	0
B Jackson Larimer Total 0				•	-		Ũ	-	•		0
8 Larimer Total 4 72 0 34 0 2 45 3 0 9 Garfield Pitkin Rio Blanco Total 3 16 0 8 0 0 4 1 0 9 Pitkin Rio Blanco Total 3 16 0 8 0 0 4 1 0 10 Pueblo 1 58 0 19 0 0 29 1 4 11 Fremont Park 6 2 0 2 0 0 1 0 0 11 Park 6 2 0 2 0 0 1 0 0 11 19 0 3 0 0 1 0 0 1 0 0 11 19 0 2 0 0 1 0 0 0 11 19 0 2 0 0 </th <th></th> <th>Total</th> <th>2</th> <th>9</th> <th>0</th> <th>11</th> <th>0</th> <th>0</th> <th>6</th> <th>0</th> <th>0</th>		Total	2	9	0	11	0	0	6	0	0
8 Larimer Total 4 72 0 34 0 2 45 3 0 9 Garfield Pitkin Rio Blanco Total 3 16 0 8 0 0 4 1 0 9 Pitkin Rio Blanco Total 3 16 0 8 0 0 4 1 0 10 Pueblo 1 58 0 19 0 0 29 1 4 11 Fremont Park 6 2 0 2 0 0 1 0 0 11 Park 6 2 0 2 0 0 1 0 0 11 19 0 3 0 0 1 0 0 1 0 0 11 19 0 2 0 0 1 0 0 0 11 19 0 2 0 0 </th <th></th> <th>Jackson</th> <th>0</th> <th>0</th> <th>0</th> <th>0</th> <th>0</th> <th>0</th> <th>0</th> <th>0</th> <th>0</th>		Jackson	0	0	0	0	0	0	0	0	0
Total 4 72 0 34 0 2 45 3 0 g Garfield Pitkin Rio Blanco Total 3 16 0 8 0 0 4 1 0 9 Pitkin Rio Blanco Total 0 1 0 0 0 0 1 0 0 10 Pueblo Total 1 58 0 19 0 0 29 1 4 Chaffee Custer 0 4 0 7 0 0 1 0 0 11 Fremont Park 6 2 0 2 0 0 1 0 0 11 19 0 3 0 0 1 0 0 11 19 0 2 0 0 1 0 0 11 19 0 2 0 0 1 0 0	8										
9 Pitkin Rio Blanco Total 0 1 0 0 0 0 1 0							0				
9 Pitkin Rio Blanco Total 0 1 0 0 0 0 1 0		Garfield	3	16	0	8	0	0	4	1	0
9 Rio Blanco Total 0 1 0									1	-	
Total 3 18 0 8 0 0 55 1 0 10 Pueblo 1 58 0 19 0 0 29 1 4 Chaffee 0 4 0 7 0 0 1 0 0 11 Example 0 4 0 7 0 0 1 0 0 11 Fremont Park 1 19 0 3 0 0 12 3 0	9						-		0		
Chaffee 0 4 0 7 0 0 1 0 0 Custer 0 0 0 2 0 0 6 0 0 11 Fremont 1 19 0 3 0 0 12 3 0 Park 6 2 0 2 0 0 1 0 0				18	0	8	0	0	5	1	0
Chaffee 0 4 0 7 0 0 1 0 0 Custer 0 0 0 2 0 0 6 0 0 11 Fremont 1 19 0 3 0 0 12 3 0 Park 6 2 0 2 0 0 1 0 0											
Custer 0 0 2 0 6 0 0 11 Fremont 1 19 0 3 0 0 12 3 0 Park 6 2 0 2 0 0 12 3 0	10	Pueblo	1	58	0	19	0	0	29	1	4
Custer 0 0 2 0 6 0 0 11 Fremont 1 19 0 3 0 0 12 3 0 Park 6 2 0 2 0 0 12 3 0		Chaffoo	Ο	Л	Ω	7	0	Ο	1	Ω	0
I1 Fremont 1 19 0 3 0 0 12 3 0 Park 6 2 0 2 0 0 1 0 0									•		
Park 6 2 0 2 0 0 1 0 0	11						_				_
			-		-						
10(a) $1 23 0 14 0 0 20 3 0$		Total	7	25	0	14	0	0	20	3	0

		Driving									
District	Court Location	Under the Influence	Drugs	Escape	Forgery	Fraud	Gambling	Harassment	Homicide	Impersonation	Incest
	Gilpin	0	0	0	0	0	1	0	0	0	0
1	Jefferson	0	48	4	0	0	0	29	1	1	3
	Total	0	48	4	0	0	1	29	1	1	3
2	Denver Juvenile	0	68	10	0	0	0	14	13	1	0
	Huerfano	0	1	0	0	0	0	0	0	0	0
3	Las Animas	0	1	0	0	0	0	0	0	0	0
	Total	0	2	0	0	0	0	0	0	0	0
	El Paso	0	26	8	1	11	0	52	10	3	1
4	Teller	0	6	0	0	0	0	5	0	1	0
	Total	0	32	8	1	11	0	57	10	4	1
	Clear Creek	0	0	0	0	0	0	0	0	0	0
	Eagle		3	0	1	0	0	5	1	0	0
5	Lake	0	1	1	0	0	0	1	0	0	0
	Summit	0	1	0	0	1	0	2	0	0	0
	Total	1	5	0	1	1	0	8	1	0	0
	Archuleta	0	1	0	0	0	0	1	0	0	0
•	La Plata	0	0	0	0	0	0	2	0	1	0
6	San Juan	0	0	0	0	0	0	0	0	0	0
	Total	0	1	0	0	0	0	3	0	1	0
	Delta	0	1	2	0	1	0	1	0	0	0
	Gunnison	1	6	0	0	0	0	1	0	1	0
	Hinsdale		0	0	0	0	0	0	0	0	0
7	Montrose	0	3	0	0	0	0	3	0	0	0
	Ouray	0	0	0	0	0	0	0	0	0	0
	San Miguel	0	0	0	0	0	0	0	0	0	0
	Total	1	10	2	0	1	0	5	0	1	0
	Jackson	0	0	0	0	0	0	0	0	0	0
8	Larimer	6	136	2	0	0	0	62	0	11	1
	Total	6	136	2	0	0	0	62	0	11	1
	Garfield	1	9	0	1	0	0	9	0	0	0
•	Pitkin	0	0	0	0	0	0	2	0	0	0
9	Rio Blanco		1	0	0	0	0	0	0	0	0
	Total	1	10	0	1	0	0	11	0	0	0
10	Pueblo	1	18	1	0	0	0	9	1	2	0
	Chaffee	0	6	0	0	0	0	4	0	0	0
	Custer	0	0	0	0	0	0	0	0	0	0
11	Fremont		10	0	0	0	0	4	0	0	0
	Park		10	0	0	0	0	0	0	0	0
	Total		26	0	0	0	0	8	0	0	0
				-	-	-	-	-	-	-	-

						Possession of Alcohol		Public Peace and		
District	Court Location		Menacing	Other	Perjury	by Minor	Prostitution	Order	Robbery	Runaway
	Gilpin		0	0	0	0	0	0	0	0
1	Jefferson	1	30	97 07	0	1	0	2	10	0
	Total	1	30	97	0	I	0	2	10	0
2	Denver Juvenile	1	31	180	0	1	0	6	82	0
	Huerfano	0	0	0	0	0	0	0	0	0
3	Las Animas	0	4	8	0	0	0	2	0	0
	Total	0	4	8	0	0	0	2	0	0
	El Dece	e	15	140	0	0	4	20	40	0
4	El Paso Teller	6 0	45 3	142 3	0 0	2 0	1 0	29 0	13 1	0 0
4	Total	6	3 48	3 145	0	2	1	29	ı 14	0
	, ota,	Ũ	10	110	Ū	2	,	20	, ,	U
	Clear Creek	0	0	3	0	0	0	0	0	0
	Eagle	0	4	1	0	0	0	1	0	0
5	Lake	0	0	1	0	0	0	0	0	0
	Summit		1	1	0	0	0	0	0	0
	Total	0	5	6	0	0	0	1	0	0
	Archuleta	0	1	1	0	0	0	0	0	0
	La Plata		2	5	0	0	0	0	1	0
6	San Juan		0	0	0	0	0	0	0	0
	Total	0	3	6	0	0	0	0	1	0
	Delta		0	0	0	0	0	0	1	0
	Gunnison		0	2	0	4	0	2	0	0
7	Hinsdale		0	0	0	0	0	0	0	0
7	Montrose Ouray		4 0	4 0	0 0	0	0 0	0 0	0 0	0 0
	San Miguel		0	0	0	0	0	0	0	0
	Total		4	6	0	5	0	2	1	0
•	Jackson		0	0	0	0	0	0	0	0
8	Larimer <i>Total</i>		13 13	44 44	0 <i>0</i>	25 25	0 <i>0</i>	39 39	3 3	0 <i>0</i>
	Totar	1	15	44	0	20	0	39	5	U
	Garfield	1	7	10	0	4	0	0	1	1
•	Pitkin		0	0	0	0	0	0	0	0
9	Rio Blanco		0	0	0	0	0	0	0	0
	Total	1	7	10	0	4	0	0	1	1
10	Pueblo	0	14	26	0	1	0	22	3	0
	0h - 11	_	0	0	0	0	0	0	0	0
	Chaffee		2	2	0	0	0	2	0	0
11	Custer Fremont		0 2	0 12	0 0	0	0 0	0 0	0	1
	Park		2	5	0	2	0	0	0	0
	Total		4	19	0	3	0	2	1	1
	i otar		Ŧ	10	0	0	0	2	I	i

		Sex				Vehicular	Vehicular		
District	Court Location	Offenses	Tampering	Theft	Trespass	Assault	Homicide	Weapon	Total
	Gilpin	0	0	2	2	0	0	0	6
1	Jefferson	64	1	135	52	0	0	28	788
	Total	64	1	137	54	0	0	28	794
2	Denver Juvenile	47	1	193	65	1	2	75	1,186
	Huerfano	0	0	0	0	0	0	1	7
3	Las Animas	0	2	9	2	0	0	0	43
	Total	0	2	9	2	0	0	1	50
		~ ·	-				~	<u> </u>	
	El Paso		2	209	71	1	0	35	1,079
4	Teller	2	0	6	2	0	0	1	36
	Total	66	2	215	73	1	0	36	1,115
		4	0	0	4	0	0	0	
	Clear Creek	1	0	0	1	0	0	0	11
_	Eagle		0	8	5	0	0	1	49
5	Lake	1	0	3	1	1	0	0	13
	Summit		0	5 16	0 7	0	0	0	25 98
	Total	6	0	10	/	1	0	1	98
	Archuleta	0	0	1	4	0	0	0	10
	La Plata	0 5	0 0	1 5	4 0	0	0 0	0	39
6	San Juan	0	0	0	0	0 0	0	0	0
	Total	5	0	6	4	0	0	0	49
	TOLAT	5	0	0	4	0	0	0	49
	Delta	2	0	8	1	0	0	1	24
	Gunnison	0	0	2	0	1	0	1	23
	Hinsdale		0	0	0	0	0	0	0
7	Montrose		0	4	5	0	0	2	47
•	Ouray	0	0	0	0	0	0	0	0
	San Miguel		0	1	0	0	0	0	1
	Total	3	0	15	6	1	0	4	95
		-	-	-	-		-		
	Jackson	0	0	0	0	0	0	0	0
8	Larimer	20	9	181	70	0	0	12	795
	Total	20	9	181	70	0	0	12	795
	Garfield	7	2	8	19	0	0	4	116
•	Pitkin	1	0	4	3	0	0	0	12
9	Rio Blanco		0	0	1	0	0	1	4
	Total	8	2	12	23	0	0	5	132
10	Pueblo	15	0	36	14	0	0	12	287
	Chaffee		0	5	0	0	0	1	36
	Custer	0	0	2	0	0	0	0	11
11	Fremont		0	10	9	0	0	2	94
	Park	2	0	7	1	0	0	1	39
	Total	9	0	24	10	0	0	4	180

District	Court Location	Arson	Assault	Bail Violation	Burglary	Bribery - Tampering	Child Abuse	Criminal Mischief	Cruelty to Animals	Delinquent Case Remand from District Court
	Alamosa	0	4	0	2	0	0	1	0	0
	Conejos	0	1	0	1	0	0	3	0	0
	Costilla	0	2	0	1	0	0	0	0	0
12	Mineral	0	0	0	0	0	0	0	0	0
	Rio Grande	0	1	0	0	0	0	2	0	0
	Saguache <i>Total</i>	0 <i>0</i>	3 11	0 <i>0</i>	4 8	0 <i>0</i>	0 <i>0</i>	7	0 <i>0</i>	0 <i>0</i>
	10101	U		U	0	U	0	,	0	U
	Kit Carson	0	3	1	4	0	0	0	0	0
	Logan	0	4	0	1	0	0	1	0	0
	Morgan	1	8	1	10	0	0	2	0	0
13	Phillips	0	2	0	0	0	0	1	0	0
	Sedgwick Washington	0 0	0	0 0	0 0	0 0	0 0	0 1	0 0	0
	Yuma	0	1	0	0	0	0	0	0	0
	Total	1	19	2	15	0	0	5	0	0
	Grand	0	0	0	2	0	0	0	0	0
14	Moffat Routt	0	11	0	1 8	0	0	1	1	0
	Total	0 <i>0</i>	2 13	0 <i>0</i>	0 11	0 <i>0</i>	0 <i>0</i>	2	0 1	0 <i>0</i>
	10101	U	10	U	11	U	0	L	,	U
	Baca	0	1	0	5	0	0	1	0	0
	Cheyenne		0	0	0	0	0	0	0	0
15	Kiowa	0	0	0	0	0	0	0	0	0
	Prowers <i>Total</i>	0 <i>0</i>	4 5	0 <i>0</i>	2 7	0 <i>0</i>	0 <i>0</i>	4 5	0	0
	TOTAL	0	5	0	/	0	0	5	0	0
	Bent	0	0	0	1	0	0	1	0	0
16	Crowley	0	0	0	1	0	0	0	0	0
10	Otero	0	1	0	0	0	0	0	0	0
	Total	0	1	0	2	0	0	1	0	0
	Adams	2	71	0	60	0	4	19	1	0
17	Broomfield	0	2	0	5	0	4	1	0	0
	Total	2	73	0	65	0	4	20	1	0
						_	_		_	
	Arapahoe	6	173	6	47	0	0	28	0	0
18	Douglas Elbert	3 0	65 2	1 2	22 4	0 0	0 0	25 3	0 0	0 0
10	Lincoln	0	0	0	4	0	0	0	0	0
	Total	9	240	9	74	0	0	56	0	0
19	Weld	6	96	1	72	1	2	40	0	0
00	Deulder	2	60	2	07	4	0	26	0	0
20	Boulder	3	60	2	27	1	0	26	0	0
21	Mesa	3	47	2	37	0	0	19	0	0
		-	-		-	-	-	-	-	-
20	Dolores	0	0 12	0	0	0	0	0 5	0	0
22	Montezuma <i>Total</i>	2 2	12	0 <i>0</i>	9 9	0 <i>0</i>	0 <i>0</i>	5 5	0 <i>0</i>	0 <i>0</i>
	State Total	55	1,335	16	718	16	11	485	12	4
Perce	ent of State Total		16%	0.19%	8%	0.19%	0.13%	6%	0.14%	0.05%

		Driving Under the									
District	Court Location	Influence	Drugs	Escape	Forgery	Fraud	Gambling	Harassment	Homicide	Impersonation	Incest
	Alamosa	0	3	0	0	0	0	1	2	1	0
	Conejos		0	0	0	0	0	1	0	0	0
	Costilla		2	0	0	0	0	0	0	0	0
12	Mineral		0	0	0	0	0	0	0	0	0
	Rio Grande Saguache		4 0	0	0 0	0 0	0	3 0	0 0	0	0
	Total	1	9	0	0	0	0	5	2	1	0
	Kit Carson	0	0	0	0	0	0	0	1	0	0
	Logan		1	0	0	0	0	3	0	0	0
	Morgan		8	0	0	0	0	5	0	0	0
13	Phillips		0	0	0	0	0	1	0	0	0
15	Sedgwick		0	0	0	0	0	0	0	0	0
	Washington		1	0	0	0	0	0	0	0	0
	Yuma <i>Total</i>	0 <i>0</i>	0 10	0	0 <i>0</i>	0 <i>0</i>	0	0 9	0 1	0	0
	Grand	0	0	0	0	0	0	0	0	0	0
	Moffat		5	0	0	0	0	2	0	0	0
14	Routt		1	0	0	0	0	2	0 0	0	0
	Total	0	6	0	0	0	0	4	0	0	0
	Baca	0	1	0	0	0	0	0	0	0	0
	Cheyenne		0	0	0	0	0	0	0	0	0
15	Kiowa		0	0	0	0	0	0	0	0	0
	Prowers	0	2	0	0	0	0	1	0	0	0
	Total	0	3	0	0	0	0	1	0	0	0
	Bent	0	0	0	0	0	0	0	0	0	0
16	Crowley		0	0	0	0	0	0	0	0	0
10	Otero		1	0	0	0	0	1	0	1	1
	Total	0	1	0	0	0	0	1	0	1	1
	Adams	2	39	1	1	0	0	18	8	3	0
17	Broomfield		7	0	0	0	0	2	0	2	0
	Total	2	46	1	1	0	0	20	8	5	0
	Arapahoe	2	45	40	1	1	0	23	2	2	1
	Douglas		102	0	0	2	0	24	0	0	1
18	Elbert	1	0	0	0	0	0	3	0	0	1
	Lincoln <i>Total</i>	0 6	0 147	0 40	0 1	0 3	0 <i>0</i>	0 50	1 3	0 2	0.3
				40	,	0	U		0		0
19	Weld	0	27	1	2	0	0	37	4	2	1
20	Boulder	0	91	0	1	2	0	24	0	4	1
21	Mesa	1	29	3	0	0	0	9	1	7	0
									0		0
22	Dolores Montezuma	0 1	0 17	0 0	0 0	0	0	0 1	0 0	0 0	0
22	Total	1	17	0	0	1	0	1	0	0	0
	State Total	21	742	72	8	19	1	367	45	43	11
Perc	ent of State Total		9%	1%	0.09%	0.22%	0.01%	4%	0.52%	0%	0.13%

						Possession	l	Public		
District	Court Location	Kidnapping	Menacing	Other	Perjury	of Alcohol by Minor	Prostitution	Peace and Order	Robbery	Runaway
	Alamosa Conejos		1 0	0 1	0 0	0 0	0 0	0 0	0 0	0
	Costilla		0	0	0	1	0	0	0	0
12	Mineral	11	0	0	0	0	0	0	0	0
	Rio Grande		0	1	0	0	0	5	1	0
	Saguache		1	1	0	0	0	0	0	0
	Total	0	2	3	0	1	0	5	1	0
	Kit Carson	0	1	1	0	0	0	1	0	0
	Logan	11	4	6	0	0	0	0	1	1
	Morgan		0	2	0	0	0	0	3	0
13	Phillips		0	0	0	0	0	0	0	0
	Sedgwick Washington		0 0	0 0	0 0	0 0	0 0	0 0	0 0	0
	Washington Yuma		0	2	0	0	0	0	0	0
	Total		5 5	11	0	0	0	1	0 4	1
	Grand		1	2	0	0	0	0	0	0
14	Moffat	11	3	3	0	0	0	1	0	0
	Routt <i>Total</i>		0 4	0 5	0 <i>0</i>	0 0	0 <i>0</i>	0 1	0 <i>0</i>	0
	TOLAT	/	4	5	0	U	0	I	0	0
	Baca	0	1	1	0	0	0	0	0	0
	Cheyenne	0	0	0	0	0	0	0	0	0
15	Kiowa	11	0	0	0	0	0	0	0	0
	Prowers	11	1	2	0	0	0	0	0	0
	Total	0	2	3	0	0	0	0	0	0
	Bent	0	0	0	0	0	0	0	0	0
40	Crowley		0	0	0	0	0	0	0	0
16	Otero		2	0	0	0	0	1	0	0
	Total	0	2	0	0	0	0	1	0	0
	Adama	0	24	25	1	1	0	16	28	0
17	Adams Broomfield		24	35 5	1 0	0	0 0	16 0	20	0
	Total		27	40	1	1	0	16	28	0
	Arapahoe		25	125	0	3	0	4	24	0
40	Douglas		10	31	0	15	0 0	26	1	0
18	Elbert Lincoln		0 0	4 0	0 0	0 0	0	0 0	0 0	0 0
	Total		35	160	0	18	0	30	25	0
19	Weld	0	26	133	0	4	0	1	4	0
	Davidan		4.4	25	0	0	0	04	0	0
20	Boulder	1	14	35	0	2	0	21	2	0
21	Mesa	0	6	23	0	1	0	4	2	0
	moou	Ĩ	-	_0	÷		÷		-	-
	Dolores	11	0	1	0	0	0	0	0	0
22	Montezuma		1	2	0	0	0	4	0	0
	Total		1	3	0	0	0	4	0	0
Poro	State Total ent of State Total		287 3%	963 11%	1 0.01%	69 1%	1 0.01%	189 2%	182 2%	3 0.03%
Perc		0.19%	3%	1170	0.01%	170	0.01%	270	270	0.03%

		-							
		Sex				Vehicular	Vehicular		
District	Court Location	Offenses	Tampering	Theft	Trespass	Assault	Homicide	Weapon	Total
	Alamosa	1	1	6	1	0	0	1	25
	Conejos	0	0	1	0	0	0	0	8
	Costilla	0	0	0	0	0	0	0	6
12	Mineral	0	0	0	0	0	0	0	0
	Rio Grande	2	1	0	1	0	0	0	22
	Saguache	1	1	1	0	0	0	1	14
	Total	4	3	8	2	0	0	2	75
	Kit Carson	0	0	2	3	0	0	1	18
	Logan	1	0	4	2	2	0	1	32
	Morgan	2	0	10	1	0	0	0	53
13	Phillips	1	0	2	1	0	0	0	8
13	Sedgwick	1	0	2	0	0	0	0	3
	Washington	1	0	1	0	0	0	0	5
	Yuma	3	0	0	0	0	0	0	6
	Total	9	0	21	7	2	0	2	125
	Grand	0	0	0	0	0	0	0	5
14	Moffat	2	0	0	6	0	0	1	38
14	Routt	2	0	2	2	0	0	0	20
	Total	4	0	2	8	0	0	1	63
	Baca	0	0	1	0	0	0	0	11
	Cheyenne	0	0	0	0	0	0	0	0
15	Kiowa	0	0	0	0	0	0	0	0
	Prowers	0	0	3	4	0	0	0	23
	Total	0	0	4	4	0	0	0	34
	Bent	1	0	0	0	0	0	0	3
16	Crowley	0	0	0	0	0	0	0	1
10	Otero	2	0	0	0	0	0	0	10
	Total	3	0	0	0	0	0	0	14
	Adams	47	2	107	73	2	0	25	590
17	Broomfield	4	5	10	7	0	0	1	54
	Total	51	7	117	80	2	0	26	644
	Arapahoe	25	2	128	45	0	0	33	795
	Douglas	18	1	72	22	0	0	9	453
18	Elbert	2	0	0	2	0	0	1	25
	Lincoln	0	0	0	0	0	0	0	2
	Total	45	3	200	69	0	0	43	1,275
19	Weld	41	0	176	50	0	0	10	737
20	Boulder	33	1	99	35	0	1	5	491
21	Mesa	16	3	38	36	0	0	7	294
	Dolores	0	0	0	0	0	0	0	1
22	Montezuma	1	0	6	5	0	0	3	70
	Total	1	0	6	5	0	0	3	71
D	State Total	450 5%	34	1,515	624 7%	8	3	277	8,604
Perc	ent of State Total	5%	0.40%	18%	7%	0.09%	0.03%	3%	100%

Table 22:District Court Mental Health Filings by Case TypeFiscal Year 2016

District	Court Location		Developmentally Disabled	Evaluation	Involuntary Medication Procedure	Long Term Certification	Long Term Change of Venue	Other	Short Term	72 Hour Hold	Total
	Gilpin		0	0	0	0	0	0	4	8	12
1	Jefferson		8	8	0	7	10	0	647	69	755
-	Total		8	8	0	7	10	0	651	77	767
		-	-	-	-			-			
2	Denver Probate	26	10	7	0	34	6	0	1,316	0	1,399
	Huerfano	0	0	0	0	0	0	0	4	1	5
3	Las Animas		0	0	0	0	0	0	7	0	7
Ū	Total		0	0	0	0	0	0	11	0	12
	El Paso	5	7	0	0	0	0	0	305	999	1,316
4	Teller								2	999 14	1,310
4	Total		0 7	0 <i>0</i>	0 <i>0</i>	0 <i>0</i>	0 <i>0</i>	0 <i>0</i>	2 307	14 1,013	1,332
				-					307		
	Clear Creek		0	0	0	0	0	0		6	6
	Eagle		0	0	0	0	1	0	5	11	17
5	Lake		0	0	0	0	0	0	9	0	9
	Summit		0	0	0	0	0	0	1	12	13
	Total	0	0	0	0	0	1	0	15	29	45
	Archuleta	0	0	0	0	0	0	0	4	7	11
6	La Plata	0	1	0	0	0	1	0	29	53	84
U	San Juan	0	0	0	0	0	0	0	0	0	0
	Total	0	1	0	0	0	1	0	33	60	95
	Delta	0	0	1	0	0	0	0	7	1	9
	Gunnison		0	0	0	0	0	0	0	2	2
	Hinsdale	-	0	0	0	0	0	0	0	1	1
7	Montrose		0	0	0	1	0	0	14	0	15
-	Ouray	0	0	0	0	0	0	0	0	0	0
	San Miguel		0	0	0	0	0	0	4	0	4
	Total		0	1	0	1	0	0	25	4	31
	Jackson	1	0	0	0	0	0	0	0	0	1
8	Larimer		1	0	0	0	0	4	395	0	400
	Total	1	1	0	0	0	0	4	395	0	401
	Garfield	0	2	0	0	0	0	0	27	0	29
	Pitkin	0	0	0	0	0	0	0	2	5	7
9	Rio Blanco		0	0	0	0	0	0	0	0	0
	Total		2	0	0	0	0	0	29	5	36
10	Pueblo	13	9	2	110	4	1	0	199	7	345
	Chaffee	0	1	0	0	0	0	0	2	7	10
	Custer		0	0	0	0	0	0	2	0	2
11	Fremont		1	0	0	0	0	0	52	0	53
	Park	0	0	0	0	0	0	0	1	14	15
	Total		2	0	0	0	0	0	57	21	80

Table 22:District Court Mental Health Filings by Case TypeFiscal Year 2016

District	Court Location		Developmentally Disabled	Evaluation	Involuntary Medication Procedure	Long Term Certification	Long Term Change of Venue	Other	Short Term	72 Hour Hold	Total
	Alamosa	0	0	0	1	0	0	1	7	23	32
	Conejos		0	0	0	0	0	0	0	6	6
	Costilla		0	0	0	0	0	0	0	1	1
12	Mineral		0	0	0	0	0	0	0	2	2
	Rio Grande		0	0	0	0	0	0	5	10	15
	Saguache	0	0	0	0	0	0	0	1	5	6
	Total		0	0	1	0	0	1	13	47	62
	Kit Carson	0	0	0	0	0	0	0	1	5	6
	Logan		2	0	0	0	0	0	8	20	31
	Morgan		0	0	0	0	0	0	7	21	32
	Phillips		0	0	0	0	Õ	Ő	1	3	4
13	Sedgwick		0	0	0	0	0 0	0	1	1	2
	Washington		0	0	0 0	0	Õ	Ő	2	0	2
	Yuma		0	0	0	0	0	0	1	3	4
	Total		2	0	0	0	0	0	21	53	81
	Grand	0	0	0	0	0	0	0	3	0	3
	Moffat		0	0	0	0	0	0	4	1	5
14	Routt		0	0	0 0	0	Õ	0 0	0	7	7
	Total		0	0	0	0	0	0	7	8	15
	Baca	0	0	0	0	0	0	0	0	4	4
	Cheyenne		0	0	0	0	0	0	0	1	1
15	Kiowa		0	0	0	0	0	0	0	1	1
	Prowers		1	0	0	0	0	1	2	11	15
	Total		1	0	0	0	0	1	2	17	21
	Bent	0	0	0	0	0	0	0	6	0	6
	Crowley		0	0	0	0	0	0	1	0	1
16	Otero		0	0	0 0	0	Õ	0 0	8	0	8
	Total		0	0	0	0	0	0	15	o O	15
	Adams	5	8	0	0	6	0	0	492	0	511
17	Broomfield		1	0	0	0	0	0	70	0	71
	Total		9	0	0	6	0	0	562	0	582
	Arapahoe	4	13	7	0	10	0	0	777	0	811
	Douglas		3	0	2	1	0	0	205	1	214
18	Elbert		0	0	0	0	0	0	1	16	17
.0	Lincoln		0	0	0	0	0	0	0	4	4
	Total		16	7	2	11	0	0	983	21	1,046
19	Weld	4	3	0	0	1	0	0	256	0	264
	Dentil	0	0		0	10	0	0			

20	Boulder	0	3	4	0	10	0	0	586	2	605
21	Mesa	2	6	3	0	1	0	2	426	0	440
	Dolores	0	0	0	0	0	0	0	0	0	0
22	Montezuma	0	1	2	0	0	0	0	1	11	15
	Total	0	1	2	0	0	0	0	8	11	15
	State Total	73	81	34	113	75	19	8	5,917	1,375	7,689
Per	cent State Total	1%	1%	0%	1%	1%	0.25%	0.10%	77%	18%	100%

				_			
		Ancillary	Conservatorship/	Conservator/ Guardian-	Conservatorship/	Conservatorship/	Determination
District	Court Location		Adult	Adult	Minor	Guardian-Minor	of Heirship
	Gilpin		0	0	0	0	2
1	Jefferson		25	76	30	5	3
	Total	16	25	76	30	5	5
						_	_
2	Denver Probate	15	33	69	31	2	9
	l lu anfan a	4.4	4	0	0	0	0
2	Huerfano Las Animas		1 0	0	2	0 0	2 0
3	Las Animas Total	13	0	1	0 2	0	2
	rotar	10	Ĩ	1	2	U	2
	El Paso	19	24	56	63	7	2
4	Teller	8	1	4	1	0	0
	Total	27	25	60	64	7	2
	Clear Creek		0	0	0	0	2
	Eagle	48	1	1	3	0	1
5	Lake	1	0	0	1	0	0
	Summit		1	2	1	0	2
	Total	77	2	3	5	0	5
	Archuleta	28	0	1	4	0	1
	La Plata	20 40	0 3	5	4 2	0	8
6	San Juan		0	0	0	0	0
	Total	70	3	6	6	0	9
			Ū	C	Ū	Ū	Ū
	Delta	2	2	4	0	1	3
	Gunnison	12	0	0	0	0	0
	Hinsdale		0	1	0	0	0
7	Montrose		1	3	0	2	0
	Ouray		0	0	0	0	0
	San Miguel		0	0	0	0	1
	Total	24	3	8	0	3	4
	Jackson	0	0	0	0	0	1
8	Larimer		6	33	24	2	0
U	Total	18	6	33	24	2	1
		10	Ū		_ /	-	
	Garfield	5	3	1	3	0	0
•	Pitkin		0	1	0	0	1
9	Rio Blanco	5	0	1	1	0	1
	Total	20	3	3	4	0	2
10	Pueblo	22	13	25	14	0	5
	01.44	4	4	4	0	0	2
	Chaffee		4	4	0	0	2
11	Custer Fremont		0	0	1	0	0 5
	Premont		0	0	і О	0	1
	Total	40	5	5	2	0	8
	, etal		č	U U	-	č	č
		I					

		Freed					
		Foreign Protective	Guardianship/	Guardianship/	Intestate	Intestate	
District	Court Location	Proceeding	Adult	Minor	Formal	Informal	Other
	Gilpin		0	1	0	11	0
1	Jefferson		75	115	34	288	8
	Total	0	75	116	34	299	8
2	Denver Probate	2	156	67	89	293	14
	Huerfano	0	0	0	2	5	0
3	Las Animas	0	0 4	0	2 3	5 15	0 0
3	Total	0	4	1	5	20	0
	rotar	U	7	1	0	20	0
	El Paso	0	112	124	40	241	6
4	Teller	0	7	3	2	14	0
	Total	0	119	127	42	255	6
	Clear Creek		0	1	0	9	0
	Eagle		1	6	3	25	0
5	Lake	0	1	0	2	4	0
	Summit		1	1	0	8	0
	Total	0	3	8	5	46	0
	Archuleta	0	3	1	2	10	0
	La Plata	0	14	8	2	32	1
6	San Juan	0	0	0	0	1	0
	Total	0	17	9	4	43	1
	5.4		0	0		00	0
	Delta Gunnison	1	9 2	3 2	4	26	0
	Hinsdale		2 0	2 0	1 0	10 0	1 0
7	Montrose		9	7	7	25	0
•	Ouray		0	0	0	4	0
	San Miguel		0	0	0	4	0
	Total	1	20	12	12	69	1
		-	-	-		-	-
0	Jackson		0	0	1	2	0
8	Larimer <i>Total</i>	0 <i>0</i>	42 42	39 39	11 <i>12</i>	103 <i>105</i>	2 2
	TOLAT	U	72	39	12	100	2
	Garfield	0	4	12	3	25	1
0	Pitkin	0	0	0	1	12	1
9	Rio Blanco	0	1	0	1	5	1
	Total	0	5	12	5	42	3
10	Pueblo	0	51	45	28	122	0
	Chaffee	0	2	4	1	11	0
	Custer		0	5	0	7	1
11	Fremont		12	10	7	22	1
	Park		2	6	1	23	0
	Total	0	16	25	9	63	2
		l					

		Public		O'm min t	Special	Special
District	Court Location	Administrator Statement	Registration of Foreign Order	Single* Transaction	Administrator Formal	Administrator Informal
	Gilpin		0	2	0	0
1	Jefferson		1	49	5	3
	Total	0	1	51	5	3
2	Denver Probate	45	4	80	12	1
		<u> </u>	0	0	2	0
2	Huerfano		0	0	0	0
3	Las Animas <i>Total</i>	0 <i>0</i>	0 <i>0</i>	4 4	0 <i>0</i>	0 0
	rotar	U	0	4	0	0
	El Paso	0	1	53	4	0
4	Teller	0	0	3	0	1
	Total	0	1	56	4	1
	Clear Creek		0	0	0	0
_	Eagle	_	0	3	0	0
5	Lake	0	0	0	0	1
	Summit <i>Total</i>	0 0	0 <i>0</i>	0 3	0 <i>0</i>	0
	TOLAT	0	0	3	0	7
	Archuleta	0	0	1	0	0
	La Plata		0	6	0	0
6	San Juan		0	0	0	0
	Total	0	0	7	0	0
	Delta		2	2	1	0
	Gunnison		0	0	0	0
7	Hinsdale Montrose		0	0	0	0
7	Ouray		0 0	8 0	0 0	0 0
	San Miguel		0	0	0	0
	Total	0	2	10	1	0
	Jackson		0	0	0	0
8	Larimer		1	11	2	1
	Total	0	1	11	2	1
	Confield	0	0	1	0	0
	Garfield Pitkin		0	2	0 0	0 0
9	Rio Blanco		0	1	0	0
	Total	0	1	4	0	0
10	Pueblo	4	1	14	2	0
		_	_	_	_	_
	Chaffee		0	0	0	0
4.4	Custer		0	0	0	0
11	Fremont Park	0 0	1 0	2 0	0 0	0
	Total	0	1	2	0	1
	, otar	Ŭ	,	2	U U	,
		I				

		Testate	Testate		Trust	Uniform Veterans Guardianship	Will	
District	Court Location	Formal	Informal	Trust	Registrations	Act	Transfer	Total
	Gilpin		13	0	3	0	0	35
1	Jefferson		822	34 24	216	0	1	1,881
	Total	78	835	34	219	0	1	1,916
2	Denver Probate	114	715	92	358	0	23	2,224
	Huerfano	0	16	0	0	0	0	39
3	Las Animas	3	19	2	1	0	0	55
	Total	3	35	2	1	0	0	94
	El Paso		646	24	180	0	2	1,667
4	Teller	4	23	0	3	0	0	74
	Total	67	669	24	183	0	2	1,741
	Clear Creek	0	19	1	3	0	0	42
	Eagle		19 30	0	16	0	0	42 139
5	Lake	0	10	0	1	0	0	21
·	Summit		14	0	5	0	0	58
	Total	3	73	1	25	0	0	260
	Archuleta	2	18	0	6	0	0	77
6	La Plata		71	3	28	0	0	232
Ū	San Juan		0	0	0	0	0	3
	Total	11	89	3	34	0	0	312
	Dalta	10	40	0	F	0	0	100
	Delta Gunnison		43 12	0	5 2	0	0	120 42
	Hinsdale		12 3	0	0	0	0	42 5
7	Montrose		75	1	13	0	0	159
•	Ouray		7	0	4	0	0	15
	San Miguel		4	0	5	0	0	21
	Total	18	144	1	29	0	0	362
						_		_
	Jackson		3	1	0	0	0	8
8	Larimer		414	22	87	0	2 2	850
	Total	30	417	23	87	0	2	858
	Garfield	6	63	0	7	0	0	134
	Pitkin		27	0	15	0	0	72
9	Rio Blanco		12	0	5	0	0	35
	Total	8	102	0	27	0	0	241
10	Pueblo	23	240	9	15	0	0	633
	Chaffee		43	2	7	0	0	87
	Custer		7	0	0	0	0	25
11	Fremont		62	1	5	0	0	144
	Park		30	0	2	0	0	91 247
	Total	9	142	3	14	0	0	347
		I						

				Concernational			
		Ancillary	Conservatorship/	Conservator/ Guardian-	Conservatorship/	Conservatorship/	Determination
District	Court Location		Adult	Adult	Minor	Guardian-Minor	of Heirship
	Alamosa	3	4	0	3	0	0
	Conejos		1	0	0	0	0
	Costilla		0	0	0	0	1
12	Mineral		1	0	0	0	0
	Rio Grande		1	0	2	0	0
	Saguache		2	0	1	0	0
	Total	56	9	0	6	0	1
	Kit Carson	3	0	2	0	0	1
	Logan		2	2	1	0	9
	Morgan		0	3	3	0	4
	Phillips		0	0	0	0	3
13	Sedgwick		0	2	0	0	0
	Washington		0	0	0	0	10
	Yuma		3	1	0	0	1
	Total	23	5	10	4	0	28
	Grand	6	0	0	2	0	0
	Moffat		0	0	۲ ۲	0	
14			0	•	1	0	2
	Routt <i>Total</i>	10 29	0 <i>0</i>	2 2	4	1	3
	-	10	2	0	2	0	-
	Baca		0	0	0	0	5
	Cheyenne		0	0	0	0	2
15	Kiowa		0	0	0	0	0
	Prowers		1	0	1	0	1
	Total	32	1	0	1	0	8
	Bent	1	1	0	0	0	5
	Crowley		0	0	0	0	0
16	Otero		1	4	3	0	1
	Total	3	2	4	3	0	6
	Adams	9	7	56	48	0	3
17	Broomfield		2	5	7	3	0
	Total	9	9	61	55	3	3
	Arapahoe	18	22	56	62	8	6
	Douglas		6	20	30	1	4
18	Elbert		0	1	8	0	4 0
10	Lincoln		0	0	0	0	3
	Total	32	28	77	100	9	13
19	Weld	59	8	17	35	4	65
20	Boulder	20	14	32	32	1	1
21	Mesa		11	32	12	0	3
	Dolores	1	1	3	1	0	1
22	Montezuma		ו ס	3 4	I		ו ס
22	Montezuma Total	10	3 4	4 7	1	2 2	3 4
Derre	State Total		210	531 2%	435 2%	39 0 34%	187 1%
Perc	ent of State Total	4%	1%	3%	3%	0.24%	1%

District Court Location Proceeding Adult Minor Formal Informal Alamosa Conejos 0 11 9 6 10 Conejos 0 3 2 1 4 Costilla 0 3 0 13 11 12 Mineral 0 1 0 1 1 Rio Grande 0 3 8 5 10 Saguache 0 3 1 4 12 Kit Carson 0 1 4 20 30 48 Logan 0 4 2 9 4 Logan 0 4 2 16 5 Morgan 1 3 5 2 15 Phillips 0 0 1 1 4 Vashington 0 1 0 3 4 Vuma 1 11 17 12	Other 1 0 1 0 1 0 2 0 1 1 1 1 1 1 1 1 1 1 1 1
Conejos Costilla 0 3 2 1 4 12 Mineral Mineral Rio Grande 0 3 0 13 11 12 Mineral Mineral Rio Grande 0 1 0 1 1 14 Mineral 0 1 0 1 1 14 Norgan 0 3 1 4 12 15 Norgan 0 1 4 2 9 13 Norgan 1 3 5 2 16 13 Norgan 1 3 5 2 15 14 1 3 5 1 3 3 13 Sedgwick 0 1 1 4 4 14 1 1 1 4 4 4 4 1 4 4 1 1 1 1 1 1 1 1 1 1 1	0 0 1 0 2
Costilla 0 3 0 13 11 12 Mineral 0 1 0 1 1 Rio Grande 0 3 8 5 10 Saguache 0 3 1 4 12 Total 0 24 20 30 48 Kit Carson 0 1 4 2 9 Logan 0 4 2 2 16 Morgan 1 3 5 2 15 Phillips 0 0 1 1 4 Sedgwick 0 1 1 4 4 Morgan 1 3 5 2 15 Morgan 0 1 1 1 4 Washington 0 1 0 3 4	0 1 0 2
12 Mineral Rio Grande 0 1 0 1 1 Rio Grande 0 3 8 5 10 Saguache 0 3 1 4 12 Total 0 24 20 30 48 Kit Carson 0 1 4 2 9 Kit Carson 0 1 4 2 9 Kit Carson 0 1 4 2 9 Morgan 1 3 5 2 16 Morgan 1 3 5 2 15 Phillips 0 0 1 1 4 Washington 0 1 0 3 4 Yuma 0 1 0 1 9	1 0 0 2
Rio Grande Saguache Total 0 3 8 5 10 Saguache Total 0 3 1 4 12 Kit Carson 0 24 20 30 48 Kit Carson 0 1 4 2 9 Logan 0 4 2 2 16 Morgan 1 3 5 2 15 Phillips 0 0 5 1 3 Sedgwick 0 1 1 4 4 Washington 0 1 0 3 4	0 2
Saguache Total 0 3 1 4 12 Total 0 24 20 30 48 Kit Carson 0 1 4 2 9 Logan 0 4 2 2 16 Morgan 1 3 5 2 15 Phillips 0 0 5 1 3 Sedgwick 0 1 1 4 Washington 0 1 0 3 4 Yuma 0 1 0 1 9	0 2
Total 0 24 20 30 48 Kit Carson 0 1 4 2 9 Logan 0 4 2 2 16 Morgan 1 3 5 2 15 13 Phillips 0 0 5 1 3 Kit Carson 0 1 1 4 2 9 13 Morgan 1 3 5 2 15 Washington 0 1 1 4 4 Vuma 0 1 0 3 4	2
Kit Carson 0 1 4 2 9 Logan 0 4 2 2 16 Morgan 1 3 5 2 15 Morgan 0 0 0 5 1 3 Phillips 0 0 1 1 4 Sedgwick 0 1 0 3 4 Washington 0 1 0 3 4 Yuma 0 1 0 1 9	
Logan 0 4 2 2 16 Morgan 1 3 5 2 15 Phillips 0 0 5 1 3 Sedgwick 0 1 1 4 Washington 0 1 0 3 4 Yuma 0 1 0 1 9	0 1
Logan 0 4 2 2 16 Morgan 1 3 5 2 15 Phillips 0 0 5 1 3 Sedgwick 0 1 1 4 Washington 0 1 0 3 4 Yuma 0 1 0 1 9	1
Morgan 1 3 5 2 15 Phillips 0 0 5 1 3 Sedgwick 0 1 1 4 Washington 0 1 0 3 4 Yuma 0 1 0 1 9	1
Phillips 0 0 5 1 3 Sedgwick 0 1 1 4 Washington 0 1 0 3 4 Yuma 0 1 0 1 9	
13 Sedgwick 0 1 1 4 Washington 0 1 0 3 4 Yuma 0 1 0 1 9	0
Washington 0 1 0 3 4 Yuma 0 1 0 1 9	0
Yuma 0 1 0 1 9	-
	0
1 11 17 12 60	0
	2
Grand 0 3 4 0 7	0
Moffat 0 0 4 1 10	0
14 Routt 0 1 1 0 15	1
Total 0 4 9 1 32	1
10tai 0 4 9 1 32	I
Baca 0 1 5 0 8	0
Cheyenne 0 0 2 0 4	0
15 Kiowa 0 0 0 3	0
Prowers 0 1 16 1 6	0
Total 0 2 23 1 21	0
	0
Bent 0 4 1 0 4	0
Crowley 0 1 9 1 4	0
16 Otero 0 4 11 5 25	0
Total 0 9 21 6 33	0
	Ũ
Adams 0 48 50 28 211	2
17 Broomfield 0 10 4 2 30	0
Total 0 58 54 30 241	2
Arapahoe 3 87 105 41 274	3
Douglas 0 29 25 9 59	1
18 Elbert 0 2 8 1 10	0
Lincoln 0 0 6	0
Total 3 118 138 51 349	4
19 Weld 1 27 74 16 157	2
20 Boulder 0 36 26 15 101	1
20 Boulder 0 36 26 15 101	I
21 Mesa 1 39 38 24 72	4
Dolores 0 0 3 0 3	
22 Montezuma 0 2 13 1 18	0
Total 0 2 16 1 21	0
State Total 9 838 897 432 2,492	
Percent of State Total 0.06% 5% 6% 3% 15%	0

District	Court Location	Public Administrator Statement	Registration of Foreign Order	Single* Transaction	Special Administrator Formal	Special Administrator Informal
	Alamosa	0	0	1	2	0
	Conejos		0	0	0	0
	Costilla		0	0	0	0
12	Mineral			0	0	-
12	Rio Grande		0	0	0	0
			0	0	0	0
	Saguache		0	0	0	0
	Total	0	0	I	2	0
	Kit Carson	0	1	1	0	0
	Logan	0	0	0	0	0
	Morgan		0	0	0	0
	Phillips		0	0	0	0
13	Sedgwick		0	0	0	0
	Washington		0	0	0	0
	Yuma	0	0	0	0	0
	Total	0	1	1	0	0
	Grand	0	0	0	0	0
	Moffat		0	0	0	0
14	Routt		0	1	0	0
	Total	0	0	1	0	0
	Baca	0	0	0	0	0
	Cheyenne		0	0	0	0
15	Kiowa		0	0	0	0
10	Prowers	0	0	1	0	0
	Total	÷	0	1	0	0
	Bent	0	0	0	0	0
40	Crowley	0	0	0	0	0
16	Otero	0	0	2	0	0
	Total	0	0	2	0	0
	Adams	39	1	46	6	0
17	Broomfield	0	0	1	0	0
	Total	39	1	47	6	0
	Arapahoe	4	0	53	2	3
	Douglas		1	11	0	0
18	Elbert	2	0	1	1	0
	Lincoln		0	1	0	0
	Total	7	1	66	3	3
		2	2	0.5	0	0
19	Weld	0	0	25	<i>0</i> 0	3 0
20	Boulder	2	1	18	8	1
21	Mesa	4	0	15	0	1
	Dolores	0	0	0	0	0
22	Montezuma		0	0	1	0
	Total	0	0	0	1	0
	State Total	101	16	419	46	16
Perc	ent of State Total		0.10%	3%	0.28%	0.10%

		Testate	Testate		Trust	Uniform Veterans Guardianship	Will	
District	Court Location		Informal	Trust	Registrations	Act	Transfer	Total
	Alamosa		16	2	3	0	0	75
	Conejos Costilla		9 10	0	2	0	0 0	32 77
12	Mineral		2	0 0	1 0	0 0	0	9
	Rio Grande		19	0	2	0	0	61
	Saguache		7	0	0	0	0	48
	Total	30	63	2	8	0	0	302
	Kit Carson	3	23	0	1	0	0	51
	Logan		28	3	14	0	0	97
	Morgan		47	2	10	0	0	103
13	Phillips		13	0	3	0	0	32
15	Sedgwick		6	0	1	0	0	16
	Washington		15	0	3	0	0	46
	Yuma <i>Total</i>	5 23	23 155	1 6	8 40	0 <i>0</i>	0 <i>0</i>	54 399
	, ota,	20	100	0	-10	U	0	000
	Grand		19	1	3	0	0	45
14	Moffat		14	0	3	0	0	49
	Routt	0 1	30 63	1 2	16 22	0 0	1 1	82 176
	Total	1	03	2	22	0	1	170
	Baca		10	0	0	0	0	42
	Cheyenne		4	0	1	0	0	18
15	Kiowa	1	6	1	0	0	0	21
	Prowers Total		28 48	1	4	0 0	0	69 150
	Total	5	48	2	5	0	0	150
	Bent		10	0	3	0	0	29
16	Crowley		6	0	0	0	0	23
	Otero	3	39	0	0	0	0	100
	Total	5	55	0	3	0	0	152
	Adams	29	319	6	70	0	1	979
17	Broomfield		55	0	19	0	0	141
	Total	32	374	6	89	0	1	1,120
	Arapahoe	69	656	20	278	0	8	1,778
	Douglas		214	11	112	0	0	563
18	Elbert		23		15	0	0	86
	Lincoln		12			0	0	26
	Total	102	905	31	405	0	8	2,453
19	Weld	46	346	13	57	0	0	955
20	Boulder	45	392	65	143	0	1	955
21	Mesa	29	191	12	44	0	0	536
	Dolores	0	5	0	0	0	0	18
22	Montezuma		35	1	10	0	0	105
	Total	2	40	1	10	0	0	123
	State Total	684	6,093	332	1,818	0	39	16,309
Perc	ent of State Total	4%	37%	2%	11%	0.00%	0.24%	100%

SECTION IV: COUNTY COURT

County Court Judges

First Judicial District

Gilpin: David C. Taylor Jefferson: Bradley A. Burback Verna L. Carpenter Susan L. Fisch Tammy K. Green Karolyn Moore Mark M. Randall Ryan Stuart Thomas E. Vance Jean Woodford

Denver County Court

John M. Marcucci, Presiding Judge Johnny C. Barajas Dianne Briscoe Doris E. Burd Brian T. Campbell Robert B. Crew, Jr. Adam Espinoza Beth Faragher Olympia Fay Clarisse M. Gonzales-Magnall Kerry S. Hada Alfred C. Harrell Gary Jackson Kerri Lombardi Nicole Rodarte Andre L. Rudolph Theresa Spahn

Third Judicial District

Huerfano: Gary R. Stork Las Animas: Bruce Billings

Fourth Judicial District

El Paso: Christopher E. Acker Laura Findorff Karla J. Hansen Larry D. Martin Douglas J. Miles Ann M. Rotolo Stephen J. Sletta Jonathan L. Walker Regina Walter Daniel S. Wilson Teller: Theresa Kilgore

Fifth Judicial District

Clear Creek: Rachel Olguin-Fresquez Eagle: Katharine T. Sullivan Lake: Johnathan Shamis Summit: Edward J. Casias

Sixth Judicial District

Archuleta: Sam H. Cassidy La Plata: Martha T. Minot San Juan: Anthony D. Edwards

Seventh Judicial District

Delta: Sandra K. Miller Gunnison: Ben F. Eden Hinsdale: Alvin K. Lutz Montrose: Bennett A. Morris Julie J. Huffman Donald Cory Jackson San Miguel: Susanne Ross Scott T. Erickson

Eighth Judicial District

Jackson: Cindy L. Wilson Larimer: Mary Joan Berenato Kraig S. Ecton Joshua B. Lehman Thomas L. Lynch Peter E. Schoon, Jr.

Ninth Judicial District

Garfield: Paul Metzger Jonathan B. Pototsky Pitkin: Erin Fernandez-Ely Rio Blanco: Laurie A. Noble

Tenth Judicial District

Pueblo: Steve Fieldman Valerie Haynes David Lobato

Eleventh Judicial District

Chaffee: William P. Alderton Custer: Amanda Hunter Fremont: Norman C. Cooling Park: Brian L. Green

Twelfth Judicial District

Alamosa: Daniel Walzl Conejos: Susan Broyles Costilla: Kimberly Wood Mineral: Ruth M. Acheson Rio Grande: Barbara A. Zollars Saguache: Amanda K. Pearson

Thirteenth Judicial District

Kit Carson: Michael Grinnan Logan: Ray Ann Brammer Morgan: Michael K. Schingle Phillips: Kimbra Killin Sedgwick: Tera Neugebauer Washington: Carl S. McGuire Yuma: Sara Marie Wagers-Johnson

Fourteenth Judicial District

Grand: Nicholas Catanzarite Ben W. McClelland Moffat: Sandra Gardner Routt: James H. Garrecht

Fifteenth Judicial District

Baca: Debra M. Gunkel Cheyenne: Gerald Keefe Kiowa: Gary W. Davis Prowers: Lane Porter Larry E. Stutler

Sixteenth Judicial District

Bent: Samuel S. Vigil Crowley: Suzanne A. Grant Otero: Douglas R. Manley

Seventeenth Judicial District

Adams: Brian N. Bowen Michael A. Cox Cindy HoangHa Thi Dang Robert S. Doyle Bryon L. Howell Leroy D. Kirby Sabino E. Romano Jeffrey L. Romeo Dianna Roybal Broomfield: Amy Bockman

Eighteenth Judicial District

Arapahoe: Addison L. Adams Alex R. Bencze Christine M. Chauche Kelly LaFave Dana E. Murray Michael Roche Anne M. Ollada Cheryl Rowles-Stokes Robert C. Tobias Darren L. Vahle Douglas: Lawrence R. Bowling Monica J. Gomez Susanna Meissner-Cutler Elbert: Palmer L. Boyette Lincoln: Truston Lee Fisher

Nineteenth Judicial District

Weld: John J. Briggs Michele L. Meyer Dana J. Nichols Charles S. Unfug

Twentieth Judicial District

Boulder: David A. Archuleta Noel E. Blum Elizabeth Brodsky Karolyn Moore John F. Stavely

Twenty-First Judicial District Mesa: Craig P. Henderson

Gretchen Larson Bruce R. Raaum

Twenty-Second Judicial District Dolores: E. Dale Boyd Montezuma: JenniLynn E. Lawrence

*This list consists of Judges that served during Fiscal Year 2016.

County Court

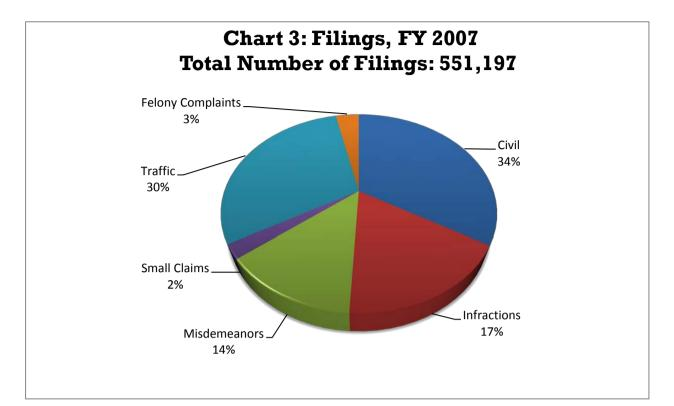
Colorado's county courts serve the citizens of each of the state's 64 counties. Every county has a county court served by one or more judges. County judges handle cases involving serious public safety issues such as misdemeanor cases, felony advisements, setting bonds, and preliminary hearings. County judges also issue search warrants and protection orders in cases involving domestic violence, preside over traffic cases, civil actions involving more than \$15,000, and conduct jury trials. Appeals from the county court may be made to the district court.

Small claims courts are divisions of county court. Individuals are allowed to argue their own cases and have speedy decisions on civil matters involving no more than \$7,500. Court sessions are held during the day or evening to accommodate the public. There are no jury trials in small claims courts, and magistrates sometimes hear these cases rather than a judge. No plaintiff may file more than two claims per month or eighteen claims per year in small claims court.

In Fiscal Year 2016, there were 412,688 case filings at the county court level. Colorado's county courts were able to terminate 409,263 cases during that same 12month period. Compared to Fiscal Year 2015, county court filings in Fiscal Year 2016 have decreased by 3.45 percent to the current level of filings. The greatest area of decrease was in Traffic filings, which decreased by 6.94 percent.

Specific information regarding each county court is available at <u>http://www.courts.state.co.us/Courts/County/Choose.cfm</u>.

Chart 3 and Chart 4: County Court Case Filings -- Proportion of Cases by Type Ten Year Comparison



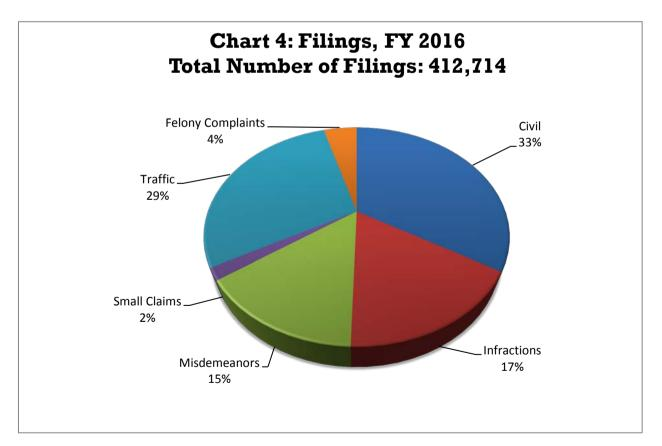


Table 24:

County Court Filings, Terminations and Percent Change Fiscal Year 2015 and Fiscal Year 2016 (Numbers do not include Denver County Court)

Filings Compared to Previous Year												
Case Class	FY15	FY16	Change									
Civil	144,868	138,631	-4.31%									
Infractions	70,375	69,782	-0.84%									
Misdemeanors	62,131	60,682	-0.67%									
Small Claims	7,404	7,309	-1.28%									
Traffic	124,922	118,215	-5.37%									
Felony Complaints	16,247	18,095	11.37%									
Total	425,947	412,714	-3.11%									

	Terminations Compared to Previous Year							
Case Class	FY15	FY16	Change					
Civil	144,018	137,744	-4.36%					
Infractions	71,664	70,107	-2.17%					
Misdemeanors	59,852	59,799	-0.09%					
Small Claims	7,245	7,266	0.29%					
Traffic	114,989	116,252	-6.94%					
Felony Complaints	16,173	18,095	11.88%					
Total with Felony								
Complaints	414,015	409,263	-1.15%					
Total without								
Felony Complaints	397,768	391,168	-1.66%					

Table 25: County Court Caseload Fiscal Year 2007 to Fiscal Year 2016 (Numbers do not include Denver County Court)

	FY07	FY08	FY09	FY10	FY11	FY12	FY13	FY14	FY15*	FY16
CIVIL										
New Cases Filed	184,994	198,229	202,958	206,954	200,250	193,282	174,466	158,525	144,868	138,631
Cases Terminated	181,463	193,836	200,895	205,545	199,308	192,635	174,554	132,170	144,018	137,744
INFRACTIONS										
New Cases Filed	95,421	96,483	100,804	95,557	84,610	75,464	67,581	69,515	70,375	69,782
Cases Terminated	95,218	96,681	99,055	95,786	87,072	76,228	68,033	67,854	71,664	70,107
MISDEMEANORS										
New Cases Filed	74,094	74,136	73,605	69,695	67,137	70,068	62,740	60,585	62,131	60,682
Cases Terminated	73,451	78,886	74,147	69,232	68,187	67,482	65,310	57,193	59,780	59,799
SMALL CLAIMS										
New Cases Filed	12,880	12,600	12,266	11,097	9,629	9,117	8,171	7,589	7,404	7,309
Cases Terminated	12,933	12,778	12,337	11,010	9,707	9,244	8,357	6,710	7,245	7,266
TRAFFIC										
New Cases Filed	165,298	162,729	155,235	141,493	126,788	121,112	115,465	117,389	124,922	118,215
Cases Terminated	162,482	174,678	160,307	146,373	135,046	124,842	115,706	114,112	114,989	116,252
FELONY COMPLAINTS (a)	18,510	18,393	17,235	16,795	16,851	15,328	17,832	16,794	16,247	18,095
TOTAL										
New Cases Filed	551,197	562,570	562,103	541,591	505,265	484,371	446,255	430,397	425,947	412,714
Cases Terminated (b)	525,547	556,859	546,741	527,946	499,320	470,431	431,960	378,039	397,768	391,168

(a) Felony complaints represent the number of criminal cases, docketed as (CR), that begin in county court. The processing of felony cases varies between locations. The counties processing CR cases hear advisements. Some counties do preliminary hearings in county court before moving the case to district court for completion of the felony process. The case can also be reduced to a misdemeanor and remain in county court. The cases retain the same docket number in either county or district court.

(b) Does not include felony complaints.

*FY15 Civil New Cases Filed number updated to correct an incorrect total. Error showed 138,943. Corrected to reflect 144,868.

Table 26:

County Court Filings, Terminations and Percent Change Fiscal Year 2015 and Fiscal Year 2016

		Filings			Terminations ^(a)	
			Percent			Percent
District	FY15	FY16	Change	FY15	FY16	Change
1	47,792	47,781	-0.02%	44,788	43,355	-3.20%
2	167,009	137,031	-17.95%	n/a	n/a	n/a
3	3,822	4,122	7.85%	3,514	3,946	12.29%
4	63,969	60,954	-4.71%	62,501	61,959	-0.87%
5	11,540	12,696	10.02%	10,696	11,262	5.29%
6	5,992	6,673	11.37%	5,266	6,020	14.32%
7	9,423	10,473	11.14%	8,360	9,663	15.59%
8	24,454	23,156	-5.31%	24,437	23,113	-5.42%
9	8,098	7,817	-3.47%	7,666	7,536	-1.70%
10	15,907	15,494	-2.60%	15,847	14,953	-5.64%
11	6,871	7,454	8.48%	6,812	7,125	4.59%
12	7,481	7,569	1.18%	6,676	6,462	-3.21%
13	8,117	8,375	3.18%	7,468	8,267	10.70%
14	5,796	5,434	-6.25%	4,824	5,044	4.56%
15	3,901	3,783	-3.02%	3,663	3,668	0.14%
16	3,649	3,604	-1.23%	3,623	3,808	5.11%
17	65,196	54,316	-16.69%	54,295	50,947	-6.17%
18	76,156	75,252	-1.19%	71,650	69,904	-2.44%
19	23,502	23,028	-2.02%	22,438	22,326	-0.50%
20	17,353	16,950	-2.32%	15,904	15,138	-4.82%
21	14,399	14,647	1.72%	14,509	14,070	-3.03%
22	3,061	3,136	2.45%	2,831	2,602	-8.09%
State Total Without						
Denver County Court	426,479	412,714	-3.23%	397,768	391,168	-1.66%
State Total	593,488	549,745	-7.37%	n/a	n/a	n/a

(a) Does not include felony complaints.

Table 27: **County Court Filings and Terminations** Fiscal Year 2016

			vil	Fol	2014	Micdon	noonor	Infrac	tions	Small	Claime	Tra	ffic	To	tal
District			Term.	Feld Filings	•	Misden Filings			Term.			Filings	Term.	Filings	Term. ^(c)
District	Court Location				Term.			Filings		Filings					
4	Gilpin	127	130	180	180	743	726	199	202	7 787	8 751	467	490	1,723	1,556
1	Jefferson		16,517	3,815	3,815	6,142	6,181	6,779 6,079	6,492		751 750	12,211	11,858	46,058	41,799
	Total	16,451	16,647	3,995	3,995	6,885	6,907	6,978	6,694	794	759	12,678	12,348	47,781	43,355
2	Denver ^(a)	24,792	n/a ^(b)	5,488	n/a ^(b)	17,611	n/a ^(b)	n/a ^(c)	n/a ^(b)	1,333	n/a ^(b)	87,807	n/a ^(b)	137,031	n/a ^(b)
	Huerfano	126	115	13	13	174	170	553	574	14	13	425	346	1,305	1,218
3	Las Animas	417	451	21	21	527	481	1,005	1,081	37	30	810	685	2,817	2,728
	Total	543	566	34	34	701	651	1,558	1,655	51	43	1,235	1,031	4,122	3,946
	El Paso	23,427	23,083	210	210	7,829	8,164	10,325	10,636	1,085	1,112	15,965	16,939	58,841	59,934
4	Teller		371	13	13	461	445	461	425	26	28	780	756	2,113	2,025
-	Total	23,799	23,454	223	223	8,290	8,609	10,786	425 11,061	1,111	1,140	16,745	17,695	60,954	61,959
	rotar	20,733	20,404	220	220	0,230	0,003	10,700	11,001	1,111	1,140	10,140	17,030	00,304	01,555
	Clear Creek	153	151	91	91	311	263	743	720	14	15	1,115	901	2,427	2,050
	Eagle	593	621	335	335	684	633	1,155	1,102	135	130	1,855	1,708	4,757	4,194
-	Eagle-Basalt	44	43	0	0	60	53	125	125	30	25	103	99	362	345
5	Lake	210	213	61	61	275	276	306	307	12	10	414	381	1,278	1,187
	Summit	374	382	227	227	535	535	1,100	1,038	48	70	1,588	1,461	3,872	3,486
	Total	1,374	1,410	714	714	1,865	1,760	3,429	3,292	239	250	5,075	4,550	12,696	11,262
	Archuleta	213	218	84	84	231	184	386	386	49	54	386	377	1,349	1,219
6	La Plata	,	1,068	214	214	836	827	923	859	95	97	2,117	1,886	5,244	4,737
•	San Juan		13	0	0	24	10	11	9	1	1	35	31	80	64
	Total	1,281	1,299	298	298	1,091	1,021	1,320	1,254	145	152	2,538	2,294	6,673	6,020
	Delta	725	768	157	157	394	389	1,029	997	43	46	866	800	3,214	3,000
	Gunnison	219	236	139	139	372	386	438	435	24	29	449	458	1,641	1,544
	Hinsdale	7	9	3	3	16	21	22	23	12	15	18	23	78	91
7	Montrose	991	996	338	338	716	708	854	895	70	69	999	959	3,968	3,627
7	Montrose-Nucla	32	30	15	15	44	23	21	21	2	2	36	32	150	108
	Ouray	51	55	25	25	97	104	332	322	16	16	241	232	762	729
	San Miguel	118	109	46	46	161	136	124	133	18	19	193	167	660	564
	Total	2,143	2,203	723	723	1,800	1,767	2,820	2,826	185	196	2,802	2,671	10,473	9,663
	Jackson	10	9	0	0	28	23	36	35	9	9	46	42	129	118
	Larimer	5,270	5,325	78	78	3,645	3,584	2,985	3,076	479	474	3,983	3,971	16,440	16,430
8	Larimer-Loveland	-	2,118	0	0	1,853	1,766	0	0	0	0	2,667	2,681	6,587	6,565
	Total		7,452	78	78	5,526	5,373	3,021	3,111	488	483	6,696	6,694	23,156	23,113
	Garfield	566	573	75	75	514	573	545	570	102	96	1,197	1,203	2,999	3,015
	Garfield-Rifle		687	60	60	640	642	545 528	570 528	44	90 45	998	859	2,999	2,761
	Pitkin	187	179	10	10	250	224	231	222	44 59	43 59	367	350	1,104	1,034
9	Rio Blanco-Meeker		69	2	2	230 45	53	161	161	8	10	174	165	450	458
	Rio Blanco-Rangely	37	35	0	0	43 80	76	48	45	4	4	104	103	273	268
	Total		1,543	147	147	1,529	1,568	1,513	1,526	217	214	2,840	2,685	7,817	7,536
	10141	1,071	1,040	147	147	1,023	1,000	1,010	1,020	217	214	2,040	2,000	7,017	7,000
10	Pueblo	6,405	6,377	102	102	2,853	2,657	2,265	2,291	231	225	3,638	3,403	15,494	14,953
	Chaffee	268	283	15	15	604	582	428	435	29	31	305	313	1,649	1,644
	Custer	71	70	2	2	103	93	114	118	13	12	114	115	417	408
11	Fremont	1,103	1,094	20	20	940	845	596	601	77	73	935	849	3,671	3,462
	Park	247	241	5	5	342	324	563	552	19	20	541	474	1,717	1,611
	Total	1,689	1,688	42	42	1,989	1,844	1,701	1,706	138	136	1,895	1,751	7,454	7,125

(a) Termination numbers are not available.(b) Denver County Traffic and Infraction cases are combined.(c) Termination totals do not include Felony Complaints.

Table 27: **County Court Filings and Terminations** Fiscal Year 2016

			ivil	Fel	ony	Misder	neanor	Infrac	ctions	Small	Claims	Tra	ffic	То	otal
District	Court Location	Filings	Term.	Filings	Term.	Filings	Term.	Filings	Term.	Filings	Term.	Filings	Term.	Filings	Term. ^(c)
	Alamosa	549	543	462	462	434	378	643	669	31	31	881	729	3,000	2,350
	Conejos	167	155	96	96	181	147	207	228	10	8	243	212	904	750
	Costilla	61	66	46	46	126	112	406	417	13	14	313	290	965	899
12	Mineral	8	8	5	5	10	8	265	279	0	0	127	128	415	423
	Rio Grande	262	265	184	184	238	249	232	242	15	15	536	537	1,467	1,308
	Saguache	122	121	53	53	83	72	344	348	19	18	197	173	818	732
	Total	1,169	1,158	846	846	1,072	966	2,097	2,183	88	86	2,297	2,069	7,569	6,462
		,	,			2			,						
	Kit Carson	121	117	13	13	145	117	238	247	14	14	283	230	814	725
	Logan	11	548	22	22	372	342	743	744	30	26	577	614	2,240	2,274
	Morgan	11	794	18	18	533	552	766	797	64	62	1,129	1,033	3,245	3,238
	Phillips	11	68	3	3	78	74	33	34	20	19	84	81	289	276
13	Sedgwick	11	65	0	0	60	49	184	194	10	8	118	102	440	418
	Washington	11	87	1	1	80	83	288	285	16	14	236	228	700	697
	Yuma	11	182	6	6	92	93	106	103	34	27	244	234	647	639
	Total	1,735	1,861	63	63	1,360	1,310	2,358	2,404	188	170	2,671	2,522	8,375	8,267
		.,	.,			.,	, •	_,	., . . ,			_,•••	·,	-,	-,
	Grand	219	212	73	73	263	295	399	409	40	36	544	601	1,538	1,553
	Moffat	11	232	290	290	410	405	389	374	38	41	391	390	1,732	1,442
14	Routt	11	247	172	172	475	486	547	532	50	46	694	738	2,164	2,049
	Total	659	691	535	535	1,148	1,186	1,335	1,315	128	123	1,629	1,729	5,434	5,044
	10101			500	000	.,. 10	.,	.,000	.,010	.20	0	.,020	.,0	0,101	•,• · · ·
	Baca	44	53	0	0	58	55	159	164	7	6	101	96	369	374
	Cheyenne	11	24	3	3	23	22	280	288	4	4	110	81	443	419
15	Kiowa	11	22	0	0	14	14	418	445	0	0	106	91	554	572
15	Prowers	11	301	8	8	414	396	709	739	33	34	975	833	2,417	2,303
	Total	361	400	11	11	509	487	1,566	1,636	44	44	1,292	1,101	3,783	3,668
	i otar	507	700		11	003	407	1,000	1,000	77		1,232	1,101	3,703	3,000
	Bent	109	118	13	13	156	139	291	276	8	8	157	168	734	709
	Crowley		100	6	6	53	61	193	196	17	17	96	110	463	484
16	Otero	11	683	24	24	488	531	670	696	44	44	507	661	2,407	2,615
	Total	881	901	43	43	697	731	1,154	1,168	69	69	760	939	3,604	3,808
	i otar	007	301	40	43	037	751	1,104	1,100	03	03	700	303	3,004	5,000
	Adams	20,498	20,728	3,658	3,658	5,398	5,404	6,082	6,191	644	633	14,320	14,625	50,600	47,581
17	Broomfield		1,453	333	333	488	456	342	350	66	68	1,059	1,039	3,716	3,366
17	Total	21,926	22,181	3,991	3,991	5,886		6,424	6,541	710	701	15,379	15,664	54,316	50,947
	i otar	21,320	22,101	0,001	0,001	0,000	0,000	0,727	0,041	110	701	10,019	10,004	54,570	50,547
	Arapahoe-Centennial	1,088	1,036	2,846	2,846	4,180	4,502	6,091	6,141	600	771	14,129	14,149	28,934	26,599
	Arapahoe-Littleton		22,877	2,040	2,040	4,100	4,302	0,091	0,141	481	295	0	69	23,320	23,255
		11	4,147	791	791	2,635	2,489	4,358	4,189	341	293 297	5,740	5,441	19,047	16,563
18	Douglas		290	88	88	2,035	2,489 190	4,358		44	44	529	482		
	Elbert	11	290 107	00 106	00 106	82	85	412	1,443 417	44 9	44 10	529 626	402 419	2,615	2,449 1,038
	Lincoln	1				02 7,104				9 1,475				1,336	
	Total	29,488	28,457	3,831	3,831	7,104	7,280	12,330	12,190	1,473	1,417	21,024	20,560	75,252	69,904
40	Wald	0.004	7.050	00	00	2 664	0 464	0 700	0.050	264	202	7.040	7674	22.020	22.226
19	Weld	8,324	7,952	89	89	3,661	3,464	2,780	2,853	361	383	7,813	7,674	23,028	22,326
	Devild	1.040	4 000	4 000	1 000	0.040	0.040	4 000	4 000	045	055	0.000	2 205	40.070	44.040
	Boulder		4,068	1,906	1,906	2,246	2,219	1,233	1,289	345	355	3,332	3,385	13,072	11,316
20	Boulder-Longmont	1,531	1,480	0	0	830	858	309	349	0	0	1,208	1,135	3,878	3,822
	Total	5,541	5,548	1,906	1,906	3,076	3,077	1,542	1,638	345	355	4,540	4,520	16,950	15,138
		F 400	5 440	50	50	0.040	0.070	0.050	0.000		004	0.070	0.400		44.070
21	Mesa	5,403	5,416	52	52	3,019	2,679	2,259	2,223	244	264	3,670	3,488	14,647	14,070
	_ ·	~-	07	4.0	10	~~	00			_	-		10		100
	Dolores	11	27	12	12	29	30	77	83	7	7	51	49	203	196
22	Montezuma	11	513	360	360	592	572	469	457	51	49	947	815	2,933	2,406
	Total	541	540	372	372	621	602	546	540	58	56	998	864	3,136	2,602
State	Total Without Denver														
	County Court	138,631	137,744	18,095	18,095	60,682	59,799	69,782	70,107	7,309	7,266	118,215	116,252	412,714	391,168
State	e Total With Denver		(2)		(2)		(2)	(2)	<i>(b</i>)		(2)		<i>(</i> b)		(2)
	County Court	163,423	n/a ^(a)	23,583	n/a ^(a)	78,293	n/a ^(a)	n/a ^(a)	n/a ^(b)	8,642	n/a ^(a)	206,022	n/a ^(b)	549,745	n/a ^(a)

(a) Termination numbers are not available.(b) Denver County Traffic and Infraction cases are combined.(c) Termination totals do not include Felony Complaints.

Table 28:Court and Jury Trials for County CourtFiscal Year 2016

		Ci	vil	Misde	meanor	Small Claims	Tra	ffic	Infractions	Tot	al*
		Court	-	Court	Jury		Court	-	Final	Court	Jury
District	Court Location	Trials	Trials	Trials	Trials	Court Trials	Trials	Trials	Hearings	Trials	Trials
	Gilpin		0	3	6	6	0	0	6	10	6
1	Jefferson	54	1	11	98	214	11	77	161	290	176
	Total	55	1	14	104	220	11	77	167	300	182
	Liverfere	1	0	0	0	2	0	0	10		0
2	Huerfano Las Animas		0 0	0 0	0 1	3 13	0 0	0 2	13 16	4 17	0
3	Las Animas Total	4 5	0	0	1	16	0	2	29	21	3 3
	rotar	0	0	U	,	10	0	2	23	21	5
	El Paso	142	1	12	72	137	2	40	903	293	113
4	Teller	3	0	4	3	20	0	3	24	27	6
	Total	145	1	16	75	157	2	43	927	320	119
	Clear Creek	0	0	1	1	5	1	2	27	7	3
	Eagle		0	1	2	42	6	2	61	56	4
5	EagleBasalt		0	1	1	7	0	0	0	15	1
, in the second s	Lake	0	0	1	1	3	0	1	12	4	2
	Summit	4	0	1	3	12	3	7	47	20	10
	Total	18	0	5	8	69	10	12	147	102	20
	Archuleta	2	0	0	1	24	1	0	60	27	1
	La Plata		1	0	5	11	1	5	80 84	27	11
6	San Juan		0	0	0	0	0	0	0	1	0
	Total	16	1	0	6	35	2	5	144	53	12
	, otar	10		U	U	00	-	U			
	Delta	2	0	1	8	16	2	3	41	21	11
	Gunnison	1	0	1	6	8	2	2	73	12	8
	Hinsdale	0	0	0	0	3	0	0	2	3	0
7	Montrose	3	0	2	2	53	2	1	103	60	3
'	Montrose-Nucla		0	0	1	2	0	0	1	2	1
	Ouray		0	1	0	5	0	1	24	7	1
	San Miguel		0	0	2	8	0	2	15	8	4
	Total	7	0	5	19	95	6	9	259	113	28
	laakson	0	0	0	0	4	0	0	0		0
	Jackson Larimer		0	2	0 24	4 160	0	16	123	4 192	40
8	Larimer-Loveland		0	2	8	0	1	9	0	4	17
	Total	31	0	4	32	164	1	25	123	200	57
			-					_ 2			
	Garfield	6	0	0	1	28	1	3	23	35	4
	Garfield-Rifle	11	0	0	3	18	1	5	53	30	8
9	Pitkin		0	0	2	43	0	2	17	45	4
3	Rio Blanco-Meeker		0	0	0	2	0	0	4	2	0
	Rio Blanco-Rangely		0	0	0	2	0	0	1	2	0
	Total	19	0	0	6	93	2	10	98	114	16
40	Duti		~	~	<u> </u>	74	_	~	500	4	70
10	Pueblo	99	0	6	64	71	1	9	563	177	73
	Chaffee	0	0	2	3	Л	2	0	21	8	2
	Custer		0	2	3 0	4 8	2	3	21	о 9	3 3
11	Fremont		1	4	8	11	2	4	20 50	49	13
	Park		0	0	1	8	0	2	18	10	3
	Total	35	1	6	12	31	4	9	109	76	22
		1	-	-		- ·	- I	-			

*Does not include Infractions Final Hearings.

Table 28:Court and Jury Trials for County CourtFiscal Year 2016

			vil		meanor	Small Claims		ffic	Infractions		
District	Court Location	Court Trials	-	Court Trials	Jury Trials	Court Trials	Court Trials	-	Final Hearings	Court Trials	Jury Trials
DISTINCT	Alamosa		0	2	1	6	1	3	15	11	4
	Conejos		0	0	2	4	3	0	15	9	2
	Costilla		0	1	2	3	3	1	14	7	3
12	Mineral		0	0	0	0	0	0	9	0	0
	Rio Grande		0	1	1	9	0	1	8 7	12	2
	Saguache <i>Total</i>		0 0	0 4	1 7	4 26	0 7	0 5	7 68	5 44	1 12
	, ota,	,	U	-7	,	20	,	U	00		
	Kit Carson	1	0	0	4	7	0	4	1	8	8
	Logan		0	0	13	16	1	4	10	20	17
	Morgan		0	1	2	22	0	1	13	32	3
13	Phillips Sedgwick		0 0	1 0	6	13 2	0	0 0	1 0	14	6 0
	Washington		0	0	0 1	1	0	2	13	3 1	3
	Yuma		0	0	2	2	0	2	2	2	4
	Total	13	0	2	28	63	2	13	40	80	41
		-	~	_	-		_	_			
	Grand Moffat		0 0	0 0	3	12 20	0	2 3	13 3	14 21	5 7
14	Routt		0	0	4 2	20 26	0 0	3 4	3 20	30	6
	Total		0	0	9	58	0	9	36	65	18
	Baca		0	0	0	1	0	0	2	1	0
45	Cheyenne		0	0	0	3	0	0	7	4	0
15	Kiowa Prowers	0 11	0 0	0 0	0 0	0 9	0 0	1 1	16 6	0 20	1 1
	Total		0	0	0	13	0	2	31	25	2
			-	_					_	-	
	Bent		0	0	3	6	0	1	15	14	4
16	Crowley		0	1	1	12	0	1	3	13	2
	Otero <i>Total</i>		0 0	1 2	4 8	28 46	0 <i>0</i>	4 6	12 30	36 63	8 14
	10141	10	U	2	0	40	U	U	00	00	14
	Adams		2	12	139	174	11	102	322	346	243
17	Broomfield		0	0	17	19	0	8	4	19	25
	Total	149	2	12	156	193	11	110	326	365	268
	Arapahoe	0	0	4	67	96	6	104	447	106	171
	Arapahoe-Littleton		1	0	0	30	0	0	0	68	1
18	Douglas		2	5	20	60	3	35	254	98	57
10	Elbert		1	1	0	7	0	4	130	11	5
	Lincoln		0	0	0	3	3	5	6	6	5
	Total	71	4	10	87	196	12	148	837	289	239
19	Weld	20	1	0	97	47	1	49	103	68	147
20	Boulder		0	2	30	103	4	24	24	129	54
	Boulder-Longmont		0	2	12 12	0	0	8	17	7	20 74
	Total	25	0	4	42	103	4	32	41	136	74
21	Mesa	32	1	5	38	44	2	23	190	83	62
	Dolores		0	0	0	5	0	0	1	6	0
22	Montezuma <i>Total</i>		0 0	1 1	12 12	23 28	0 <i>0</i>	9 9	27 28	38 44	21 21
	i otal	15	U		12	20	U	3	20	-+-+	21
	State Total	796	12	96	811	1,768	78	607	4,296	2,738	1,430
										-	

*Does not include Infractions Final Hearings.

Table 29: DUI/DWAI Filings by District Fiscal Year 2007 to Fiscal Year 2016

District	FY07	FY08	FY09	FY10	FY11	FY12	FY13	FY14	FY15	FY16
1	2,835	2,539	2,659	2,218	2,152	1,902	1,982	2,054	2,068	1,997
Denver County ^(a)	3,130	3,491	4,283	3,249	3,064	2,932	2,692	2,371	2,597	2,612
3	201	178	207	242	219	147	164	155	137	137
4	3,748	4,177	4,129	3,530	3,067	2,871	2,757	2,572	2,768	2,390
5	1,238	1,082	1,016	936	910	927	869	874	889	963
6	562	476	536	504	475	477	473	458	472	585
7	734	724	749	697	572	532	522	504	509	557
8	2,086	2,387	2,173	2,008	1,656	1,623	1,811	1,778	1,539	1,464
9	941	832	907	672	654	687	584	604	494	653
10	942	945	965	887	828	671	629	634	542	559
10	445	471	393	377	328	319	344	340	357	344
12	414	446	463	391	550	420	336	320	300	269
12	466	448	453	415	325	376	388	378	361	298
14	606	597	540	531	469	403	360	399	372	405
15	178	132	157	127	136	151	128	101	107	146
16	173	188	199	178	195	137	128	168	177	89
17	3,538	3,123	3,347	3,252	3,121	3,164	3,021	3,029	2,718	2,487
18	3,874	3,960	3,792	3,930	3,547	3,605	4,053	4,016	3,866	3,298
10	1,914	1,791	1,663	1,533	1,334	1,139	1,118	1,205	1,178	1,067
20	1,960	1,838	1,614	1,587	1,364	1,341	1,518	1,250	1,204	1,117
21	864	851	994	987	866	651	587	775	751	638
21	203	282	233	188	178	212	168	139	138	143
State Totals Without Denver County Court	27,922	27,467	27,189	25,190	22,946	21,755	21,940	21,753	20,947	19,606
State Totals	31,052	31,442	31,472	31,055	30,958	31,472	24,632	24,124	23,544	22,218

(a) Filings do not include DUI charges filed with Misdemeanor or Criminal Case classes

Table 30: County Court Civil Filings by Case Type Fiscal Year 2016

		Forcible Entry and	Foreign		Name		Protection	Protection Order Domestic		
District	Court Location		-	Money		Other	Order	Abuse	Replevin	Total
	Gilpin		0	78	4	2	9	9	0	127
1	Jefferson	,	16	11,090	208	119	846	474	40	16,324
	Total	3,556	16	11,168	212	121	855	483	40	16,451
	Huerfano	28	1	74	1	2	15	4	1	126
3	Las Animas		1 0	235	6	2	115	4 14	2	417
5	Total	73	1	200 309	7	2	130	18	2 3	543
		, 0		000		-	100	10	Ū	• • •
	El Paso	7,532	17	12,556	262	19	516	2,469	56	23,427
4	Teller	61	0	218	12	0	28	51	2	372
	Total	7,593	17	12,774	274	19	544	2,520	58	23,799
	Clear Creek		0	71	0	4	33	0	0	153
	Eagle		4	384	14	1	74	0	2	593
5	Eagle-Basalt Lake		0	9	5	0	14	1	0	44
	Summit	64 78	0 1	128 226	5 10	1 2	9 48	2 9	1 0	210 374
	Total	316	5	220 818	34	2 8	40 178	9 12	3	374 1,374
	i otar	570	0	010	54	0	170	12	5	1,574
	Archuleta	28	1	101	2	12	46	22	1	213
•	La Plata	137	4	675	16	1	171	52	3	1,059
6	San Juan	1	0	2	0	0	6	0	0	9
	Total	166	5	778	18	13	223	74	4	1,281
	Delta	106	1	483	6	4	79	45	1	725
	Gunnison		1	145	8	3	32	9	1	219
	Hinsdale		0	3	1	0	0	0	0	7
7	Montrose Montrose-Nucla		0	629 17	15 1	1 2	55 4	77	2	991 32
	Ouray	4 6	0 0	29	1 0	2	4 10	4 4	0 0	52 51
	San Miguel		0	66	3	0	10	4 15	0	118
	Total	368	2	1,372	34	12	197	154	4	2,143
			_	.,	•					_,
	Jackson	1	0	8	0	0	1	0	0	10
8	Larimer	1,020	5	3,661	132	9	283	147	13	5,270
0	Larimer-Loveland		3	1,636	20	2	46	82	6	2,067
	Total	1,293	8	5,305	152	11	330	229	19	7,347
	0	00	~	101		~	70	-	4	500
	Garfield Carfield Bifle		2	401 522	14	8	72	5	1	566 721
	Garfield-Rifle Pitkin	131 30	0 2	522 97	4 9	2 2	23 41	36 6	3 0	721 187
9	Rio Blanco-Meeker		2	97 55	9 0	2	41	0	0	60
	Rio Blanco-Rangely		0	25	0	3	0	3	0	37
	Total	233	4	1,100	27	16	136	51	4	1,571
				,						
10	Pueblo	1,289	0	4,244	50	30	346	427	19	6,405
	Chaffee		0	194	5	2	18	10	2	268
	Custer	15	0	35	2	0	15	4	0	71
11	Fremont		2	669	11	6 4	143	60	5	1,103
	Park Total	40	0	156	6 24	4	27	13 87	1	247
	Total	299	2	1,054	24	12	203	87	8	1,689

			1 190							
District	Court Location	Forcible Entry and Detainer	Foreign Judgment	Money	Name Change	Other	Protection Order	Protection Order Domestic Abuse	Replevin	Total
	Alamosa	83	0	337	9	0	87	28	5	549
	Conejos		0	123	0	0	24	8	1	167
	Costilla		0	25	0	1	21	9	1	61
12	Mineral		0	5	0	0	2	0	1	8
	Rio Grande		1	163	7	6	37	3	0	262
	Saguache		0	61	0	1	33	10	1	122
	Total	159	1	714	16	8	204	58	9	1,169
	Kit Carson	9	0	100	2	1	8	1	0	121
	Logan		0	355	3	0	31	4	2	496
	Morgan		0	555	13	2	47	7	4	735
	Phillips		1	54	0	0	7	4	2	71
13	Sedgwick		0	58	1	1	3	1	0	68
	Washington		0	61	5	0	3	3	0	79
	Yuma		1	134	2	1	12	1	1	165
	Total		2	1,317	26	5	111	21	9	1,735
	Grand	52	0	127	0	1	34	5	0	219
	Moffat	56	1	126	2	2	19	7	1	214
14	Routt	29	1	149	6	0	40	1	0	226
	Total	137	2	402	8	3	93	13	1	659
	Baca	3	0	27	0 1	0	8	6	0	44
15	Cheyenne Kiowa		0 0	16 13		0 0	5 3	0	0	23 16
15	Prowers			150	0		3 74	13	0	278
	Total		0 0	206	5 6	4 4	90	20	1 1	361
	Bent	10	1	67	0	0	31	0	0	109
40	Crowley	14	1	48	3	1	10	20	1	98
16	Otero	93	0	425	2	3	63	85	3	674
	Total	117	2	540	5	4	104	105	4	881
	Adams	6,301	15	12,521	215	130	528	736	52	20,498
17	Broomfield	537	1	751	38	5	51	43	2	1,428
	Total	6,838	16	13,272	253	135	579	779	54	21,926
	Arapahoe-Centennial	1	0	0	1	7	687	392	0	1,088
	Arapahoe-Littleton		16	12,688	304	34	298	116	60	22,839
40	Douglas		9	3,591	110	39	149	126	3	5,182
18	Elbert		0	198	7	1	29	13	2	278
	Lincoln		2	56	2	2	15	14	0	101
	Total	10,517	27	16,533	424	83	1,178	661	65	29,488
19	Weld	1,600	5	5,641	100	44	417	476	41	8,324

Table 30: County Court Civil Filings by Case Type Fiscal Year 2016

	Boulder	899	6	2,567	107	32	225	171	3	4,010
00										
20	Boulder-Longmont	149	0	1,103	34	18	120	97	10	1,531
	Total	1,048	6	3,670	141	50	345	268	13	5,541
21	Mesa	1,032	2	3,477	65	9	255	534	29	5,403
	Dolores	6	1	9	0	0	11	0	0	27
22	Montezuma	51	0	282	2	5	95	76	3	514
	Total	57	1	291	2	5	106	76	3	541
	State Total	36,969	124	84,985	1,878	594	6,624	7,066	391	138,631
	Percent of State Total	27%	0.09%	61%	1%	0.43%	5%	5%	0.28%	100%

									Cruelty	
District	Court Location	Alcohol	Animal Violation	Arson	Assault	Bail Violation	Child Abuse	Criminal Mischief	to	Curfew Violation
	Gilpin		23	0	16	0	11	6	1	0
1	Jefferson <i>Total</i>	271 279	194 217	4 4	213 229	3 3	266 277	94 1 <i>00</i>	12 13	128 128
	Huerfano	6	0	0	9	0	0	1	2	0
3	Las Animas	6	1	0	21	0	13	21	0	0
	Total	12	1	0	30	0	13	22	2	0
	El Paso	170	88	18	483	1	307	210	169	11
4	Teller	11	22	2	23	0	7	12	0	0
	Total	181	110	20	506	1	314	222	169	11
	Clear Creek		12	1	8	0	5	9	1	0
	Eagle	49	20	1	56	4	15	16	2	0
5	Eagle-Basalt Lake	0 16	3 39	0 0	1 13	0 2	1 1	2 14	0 0	0 0
	Summit	30	8	0	30	25	6	17	0	0
	Total	116	82	2	108	31	28	58	3	0
	Archuleta	12	33	0	9	19	6	4	1	0
6	La Plata	23	44	0	75	32	22	26	2	0
Ŭ	San Juan	1	2	0	2	0	0	3	0	0
	Total	36	79	0	86	51	28	33	3	0
	Delta	23	7	1	17	2	9	12	0	0
	Gunnison	28	19	1	22 1	16	8	6	1	0
	Hinsdale Montrose		0 52	0 0	35	0 7	0 20	0 16	0 2	0 0
7	Montrose-Nucla		0	0	3	0	0	2	0	0
	Ouray		8	0	6	0	2	2	0	0
	San Miguel		6	0	12	3	5	9	0	0
	Total	62	92	2	96	28	44	47	3	0
	Jackson		0	0	4	0	2	0	0	0
8	Larimer Larimer-Loveland	194 100	116 66	2	220 85	15 8	35 26	101 46	1	0 0
	Total	295	182	0 2	85 309	° 23	20 63	40 147	0 1	0
	Garfield Garfield-Rifle		26 80	0 0	31 25	0	4 11	23 11	1	0 0
	Pitkin	50	80 7	1	23 43	0 1	3	4	0	0
9	Rio Blanco-Meeker		, 1	0	4	0	2	1	0	0
	Rio Blanco-Rangely	13	1	0	0	0	3	1	0	0
	Total	163	115	1	103	1	23	40	2	0
10	Pueblo	50	164	0	149	2	52	41	7	13
	Chaffee	34	13	0	15	1	3	22	0	0
	Custer	4	9	1	7	1	4	3	0	0
11	Fremont		39	0	72	6	20	22	15	0
	Park Total	13 79	43 104	1	9	12 20	5 32	3 50	0 15	0 <i>0</i>
	Total	78	104	2	103	20	32	30	15	U

		Domestic			Fare				Habitual	
District	Court Location	Violence	Drugs	Escape	Evasion	Forgery	Fraud	Gambling	Traffic	Harassment
_	Gilpin		25	0	0	10	51	223	33	22
1	Jefferson		406	47	0	5	5	0	444	102
	Total	1,528	431	47	0	15	56	223	477	124
	Huerfano	52	16	0	0	0	5	0	9	5
3	Las Animas	69	9	1	0	1	1	3	10	16
	Total	121	25	1	0	1	6	3	19	21
	El Paso	2,456	513	29	0	4	34	1	234	289
4	Teller		27	29	0	4 0	34 4	62	234	209
-	Total		540	29	0	4	38	63	236	310
	Clear Creek		17	0	0	0	0	0	10	12
	Eagle		61 1	0	0	0	0	0	21	43 5
5	Eagle-Basalt Lake		1 25	0 0	0 0	0 0	0 0	0 0	0 1	5 15
	Summit		23	0	0	0	0	0	0	30
	Total		127	0	0	0	0	0	32	105
	• • • • .	10		•					_	
	Archuleta La Plata		3 27	0 0	0 0	0 1	0 2	0 1	7 4	11 41
6	San Juan		0	0	0	0	2	0	4	6
	Total		30	0	0	1	2	1	11	58
	Delta		31	1	0	0	3	0	27	16
	Gunnison Hinsdale		21 2	0 0	0 0	1 0	2 0	0 0	6 0	19 0
	Montrose		2 34	0	0	1	0	0	39	9
7	Montrose-Nucla		1	0	0	0	2	0	0	2
	Ouray		7	0	0	0	0	0	6	3
	San Miguel		11	0	0	0	0	0	1	17
	Total	344	107	1	0	2	7	0	79	66
	Jackson	3	0	0	0	0	0	0	0	2
0	Larimer		251	3	0	9	2	0	119	137
8	Larimer-Loveland		151	0	0	0	3	0	100	52
	Total	867	402	3	0	9	5	0	219	191
	Garfield	85	57	0	0	0	1	0	16	23
	Garfield-Rifle		26	0	0	0 0	1	0	13	22
9	Pitkin		0	0	0	0	0	0	0	32
	Rio Blanco-Meeker		0	0	0	0	0	0	0	3
	Rio Blanco-Rangely		14 97	0	0 0	0	0 2	0	0 29	3 83
	Total	214	91	0	U	0	2	0	29	03
10	Pueblo	844	52	4	0	2	0	0	86	45
	Chaffee	74	18	2	0	0	3	0	3	12
	Custer		0	0	0	0	0	0	0	3
11	Fremont	152	55	1	0	0	8	0	1	48
	Park		43	0	0	0	0	0	7	8
	Total	290	116	3	0	0	11	0	11	71
		I								

			Municipal Appeal (Court Not of				Protection Order	Public	Public Peace and
District	Court Location	Menacing	Record)	Other	Perjury	Prostitution	Violation	Indecency	Order
	Gilpin		0	101	0	0	80	2	0
1	Jefferson		0	476	0	19	565	11	91
	Total	15	0	577	0	19	645	13	91
	Huerfano	0	0	11	0	0	10	0	0
3	Las Animas		0 0	11 18	0 0	0 0	13 42	0 1	0 44
5	Total		0	29	0	0	55	1	44
			-		-	-			
	El Paso		0	456	2	21	121	34	250
4	Teller		0	48	0	0	25	2	0
	Total	30	0	504	2	21	146	36	250
			0	00	~	0		0	<u> </u>
	Clear Creek		0	30 43	0	0	44 50	0	3
	Eagle Eagle-Basalt		0 0	43 11	0 0	0 0	59 6	0 0	29 0
5	Lagie-Basan Lake		0	43	0	0	30	0	4
	Summit		0	37	0	0	59	1	20
	Total		0	164	0	0	198	1	56
	Archuleta		0	12	0	0	36	1	0
6	La Plata		0	91	0	0	98	1	18
-	San Juan		0	4	0	0	4	0	0
	Total	6	0	107	0	0	138	2	18
	Delta	2	0	26	0	0	59	0	2
	Gunnison		0	14	0	0	75	1	21
	Hinsdale		0	2	0	0	2	0	0
-	Montrose		0	37	0	0	132	1	8
7	Montrose-Nucla	0	1	5	0	0	4	0	0
	Ouray		0	7	0	0	5	0	0
	San Miguel		0	18	0	0	21	1	2
	Total	6	1	109	0	0	298	3	33
	Jackson	0	0	2	0	0	1	0	2
	Larimer		0	285	0	11	200	23	263
8	Larimer-Loveland		0	191	0	2	147	7	71
	Total	21	0	478	0	13	348	30	336
				_			_		_
	Garfield		0	15	0	0	76	6	15
	Garfield-Rifle		0	35	0	0	61	3	18
9	Pitkin Rio Blanco-Meeker		0 0	29 7	0 0	0 0	19 6	1	0 0
	Rio Blanco-Rangely		0	3	0	0	15	0	4
	Total		0	89	0	0	177	11	37
			-		-	-			
10	Pueblo	9	0	62	4	1	704	2	21
	Chaffee	1	0	206	0	0	40	3	40
	Custer		0	15	0	0	11	0	1
11	Fremont		0	101	0	1	121	10	13
	Park	2	0	20	0	0	12	0	2
	Total	11	0	342	0	1	184	13	56

					Under Age			
District	Court Location	Sex Offenses	Theft	Trespass	Alcohol Offense	Weapon	Wildlife	Total
1	Gilpin Jefferson <i>Total</i>		37 774 811	20 102 122	0 199 <i>19</i> 9	2 82 84	1 65 66	743 6,142 6,885
3	Huerfano Las Animas <i>Total</i>	2 2 4	9 154 <i>163</i>	10 20 <i>30</i>	4 19 23	2 7 9	18 43 61	174 527 701
4	El Paso Teller <i>Total</i>	71 3 74	1,234 44 1,278	235 10 <i>24</i> 5	190 8 <i>19</i> 8	136 7 143	39 10 <i>4</i> 9	7,829 461 <i>8,290</i>
5	Clear Creek Eagle Eagle-Basalt Lake Summit <i>Total</i>	4 0 1	4 25 0 8 40 77	9 21 1 5 35 71	13 52 12 2 27 106	6 8 0 7 4 25	55 6 2 4 11 78	311 684 60 275 535 <i>1,8</i> 65
6	Archuleta La Plata San Juan <i>Total</i>	1 2 0 3	8 49 0 57	1 37 0 38	2 19 0 21	2 16 0 18	14 12 0 26	231 836 24 1,091
7	Delta Gunnison Hinsdale Montrose Montrose-Nucla Ouray San Miguel <i>Total</i>	0 0 0	31 19 0 29 0 6 4 89	6 7 5 4 2 2 12 38	13 19 0 79 13 5 11 <i>140</i>	5 5 0 17 2 5 0 34	6 13 2 5 3 26 2 57	394 372 16 716 44 97 161 <i>1,800</i>
8	Jackson Larimer Larimer-Loveland <i>Total</i>		0 612 274 886	0 214 57 271	4 184 22 2 <i>10</i>	0 30 25 55	7 13 85 105	28 3,645 1,853 <i>5,52</i> 6
9	Garfield Garfield-Rifle Pitkin Rio Blanco-Meeker Rio Blanco-Rangely <i>Total</i>	2 3 0	22 14 18 0 2 56	18 5 16 1 1 <i>41</i>	43 40 17 0 0 100	6 6 3 3 18	1 45 2 6 0 54	514 640 250 45 80 1,529
10	Pueblo	21	215	32	116	24	131	2,853
11	Chaffee Custer Fremont Park <i>Total</i>	0 15	32 8 120 1 161	6 4 30 3 43	44 15 18 0 77	3 2 15 2 22	27 5 24 100 156	604 103 940 342 1,989

District	Court Location	Alcohol	Animal Violation	Arson	Assault	Bail Violation	Child Abuse	Criminal Mischief	Cruelty to Animals	Curfew Violation
	Alamosa	18	3	0	22	0	15	13	0	0
	Conejos		1	1	10	0	4	4	0	0
	Costilla	6	2	1	6	1	3	4	2	0
12	Mineral		0	0	0	0	0	1	0	0
	Rio Grande		0	0	10	0	5	3	0	0
	Saguache		7	0	4	0	0	4	1	0
	Total		13	2	52	1	27	29	3	0
	Kit Carson		4	0	6	4	7	3	1	0
	Logan		0	0	24	1	17	5	1	0
	Morgan		10	0	27	0	10 5	11 1	0	0
13	Phillips Sedgwick		1 2	0 0	5 5	0 0	5 4	1	0 0	0 0
	Washington		0	0	5	0	3	3	1	0
	Yuma		5	0	11	2	1	2	0	0
	Total	62	22	0	83	7	47	26	3	0
	Grand	9	11	0	20	3	7	10	0	0
14	Moffat	6	5	3	19	6	15	22	2	0
14	Routt		21	0	13	2	6	20	0	0
	Total	34	37	3	52	11	28	52	2	0
	Baca		0	0	4	0	0	0	1	0
	Cheyenne		0	0	0	0	0	0	0	0
15	Kiowa		0	0	1	0	2	0	0	0
	Prowers		9	0	8	1	7	13	0	0
	Total	31	9	0	13	1	9	13	1	0
	Bent		9	0	15	1	3	4	0	0
16	Crowley		0	0	10	0	1	0	0	0
	Otero <i>Total</i>		20 29	0	9 34	1 2	17 21	3 7	4	0 <i>0</i>
				0					4	
17	Adams Broomfield		106 0	2 0	161 25	0	259 6	73 9	3 0	5
17	Total		106	2	23 186	0 <i>0</i>	265	9 82	3	0 5
	Arapahoe	396	88	0	150	1	205	69	6	46
	Douglas		93	0	97	1	79	36	1	49
18	Elbert		14	2	8	1	3	0	0	0
	Lincoln		0	0	5	3	1	5	0	0
	Total		195	2	260	6	288	110	7	95
19	Weld		73	2	184	1	99	67	3	0
	Boulder		28	3	147	3	47	65	3	0
20	Boulder-Longmont		11	3	45	4	42	22	0	0
	Total	175	39	6	192	7	89	87	3	0
21	Mesa	251	300	1	156	4	68	83	5	0
	Dolores		2	0	6	0	0	1	0	0
22	Montezuma		18	0	39	27	9	13	1	0
	Total		20	0	45	27	9	14	1	0
	State Total		1,989	51	2,976	227	1,824	1,330	253	252
	ercent of State Total	5%	3%	0.08%	5%	0%	3%	2%	0%	0.42%

		-								
		Domostio			Fore					
District	Court Location	Domestic Violence	Drugs	Escane	Fare Evasion	Forgery	Fraud	Gambling	Habitual Traffic	Harassment
District										
	Alamosa Conejos	75 24	61 8	1 0	0 0	0 0	18 8	0 0	30 17	11 14
	Costilla	24 15	6	0	0	0	0	0	3	6
12	Mineral		2	0	0	0	0	0	0	0
12	Rio Grande	2 54	23	0	0	0	21	0	15	6
	Saguache	16	6	0	0	0	0	0	1	8
	Total	186	106	1	0	0	47	0	66	45
					Ū	C C		Ū		
	Kit Carson	28	16	0	0	0	0	0	0	5
	Logan	94	9	0	0	2	0	0	18	11
	Morgan	87	28	0	0	0	1	1	35	13
	Phillips	19	2	0	0	0	0	0	2	1
13	Sedgwick		3	0	0	0	0	0	0	5
	Washington	11	6	0	0	1	0	0	1	2
	Yuma	21	2	0	0	0	1	0	2	6
	Total	277	66	0	0	3	2	1	58	43
	Grand	37	13	0	0	0	1	0	5	10
14	Moffat	67	34	0	0	0	0	0	7	4
14	Routt	106	22	0	0	0	1	0	6	21
	Total	210	69	0	0	0	2	0	18	35
	Baca	16	3	0	0	0	1	0	6	1
	Cheyenne	7	6	0	0	0	1	0	0	1
15	Kiowa	4	0	0	0	0	1	0	1	0
	Prowers	92	28	0	0	0	4	0	15	23
	Total	119	37	0	0	0	7	0	22	25
	Bent	33	2	0	0	0	0	0	F	15
	Crowley	10	3 2	0 0	0 0	0 0	0 1	0 0	5 2	2
16	Otero	122	2 31	0	0	0	7	0	2 30	9
	Total	165	36	0	0	0	8	0	37	26
	, ota,	100	00	U	0	U	0	Ū	07	20
	Adams	1,216	434	2	0	2	0	0	624	84
17	Broomfield	139	14	0	0	0	0	0	39	11
	Total	1,355	448	2	0	2	0	0	663	95
	Arapahoe	565	198	15	0	6	8	0	420	70
	Douglas		114	1	0	0	2	0	69	63
18	Elbert	35	34	0	0	0	0	0	9	7
	Lincoln	20	4	1	0	0	0	0	8	4
	Total	1,136	350	17	0	6	10	0	506	144
					-			-		
19	Weld	961	256	58	0	1	4	0	436	68
	Boulder	412	70	10	0	2	Λ	0	48	99
20	Boulder-Longmont		70 28	19 3	0 0	3 0	4 0	0 0	48 27	99 42
20	Total	630	28 98	3 22	0	3	0 4	0	27 75	42 141
	TOLAT	030	30	22	U	3	4	0	75	141
21	Mesa	478	181	1	0	2	5	0	84	76
21	moou			,	Č	-	Ũ	č	0,	
	Dolores	2	0	0	0	0	0	0	0	2
22	Montezuma	125	47	1	0	0	9	0	16	_ 14
	Total	127	47	1	0	0	9	0	16	16
	State Total	13,079	3,621	190	0	51	225	291	3,180	1,788
Pe	rcent of State Total	22%	6%	0.31%	0.00%	0.08%	0%	<i>0.48%</i>	5%	3%

			I ISUA	IICU	1 2010				
District	Court Location	Menacing	Municipal Appeal (Court Not of Record)	Other	Periury	Prostitution	Protection Order Violation	Public Indecency	Public Peace and Order
District			-					-	
	Alamosa		0	47	0	0	65	0	0
	Conejos		0	5	0	0	24	1	17
	Costilla		0	18	0	0	16	0	14
12	Mineral		0	2	0	0	0	0	0
	Rio Grande		1	9	0	0	28	0	19
	Saguache		0	2	0	0	9	0	2
	Total	6	1	83	0	0	142	1	52
	Kit Carson	0	0	8	0	0	21	0	1
	Logan	0	0	20	0	0	82	5	2
	Morgan		1	109	0	0	87	1	5
	Phillips		0	5	0	0	14	0	7
13	Sedgwick		0	8	0	0	6	0	0
	Washington		0	10	0	0	12	2	0
	Yuma		0	8	0	0	8	1	0
	Total		1	168	0	0	230	9	15
			,	100	U	U	200	0	10
	Grand		0	11	0	0	36	1	14
14	Moffat		0	23	0	0	66	0	14
.4	Routt		0	20	0	0	46	1	2
	Total	3	0	54	0	0	148	2	30
	Baca	0	0	5	0	0	4	0	0
	Cheyenne	0	0	0	0	0	2	0	3
15	Kiowa		0	0	0	0	0	0	0
	Prowers		0	8	0	0	31	0	48
	Total		0	13	0	0	37	0	51
	Bent	1	0	10	0	0	25	2	0
	Crowley		0	6	0	0	10	1	1
16	Otero		0	23	0	0	82	0	14
	Total		0	39	0	0	117	3	15
	Adams	16	0	473	0	30	713	59	155
17	Broomfield		0	36	0	0	77	0	3
17	Total		0	509	0	30	790	59	158
	Arapahoe	5	0	305	0	10	760	23	46
	Douglas		0	262	0	5	350	7	53
18	Elbert		0	202	0	0	47	0	0
10	Lincoln		0	4	0	2	10	1	2
	Total		0	- 594	0	17	1,167	31	101
19	Weld	7	0	220	0	6	436	4	1
	Boulder		0	67	0	0	192	3	185
20	Boulder-Longmont		0	74	0	0	122	2	40
	Total	20	0	141	0	0	314	5	225
21	Mesa	13	0	229	0	4	400	12	80
	Dolores	0	0	0	0	0	1	0	6
22	Montezuma		0	22	0	0	120	1	18
	Total		0	22	0	0	121	1	24
	State Total	214	3	4,533	6	112	6,795	239	1,694
F	Percent of State Total		0.005%	7%	0.01%	0.18%	11%	0.39%	3%

					Under			
					Age			
District	Court Location	Sex Offenses	Theft	Trespass	Alcohol Offense	Weapon	Wildlife	Total
District	Alamosa		33	1	9	7	0	434
	Conejos	1	20	1	6	2	11	181
40	Costilla		1	0	0	6	13	126
12	Mineral Rio Grande		1 20	0 2	1 7	0 2	0 8	10 238
	Saguache	0	4	4	0	3	9	83
	Total	6	79	8	23	20	41	1,072
	Kit Carson	1	9	4	9	4	1	145
	Logan		17	14	22	3	7	372
	Morgan Phillips		8 3	14 2	16 4	4 3	33 0	533 78
13	Sedgwick		5	2	4	3 1	0	60
	Washington	0	2	4	1	2	8	80
	Yuma		5	3	2	3	4	92
	Total	18	49	41	54	20	53	1,360
	Grand		16	10	7	8	31	263
14	Moffat Routt		43 20	7 10	46 89	12 7	8 40	410 475
	Total		20 79	27	142	27	40 79	1,148
	Baca	0	0	0	6	0	5	58
	Cheyenne		0	0 1	0	0	0	23
15	Kiowa		0	0	4	0	1	14
	Prowers		66	20	12	1	5	414
	Total	0	66	21	22	1	11	509
	Bent		11	3	0	1	12	156
16	Crowley		2 21	0 14	1 41	0	4	53 488
	Otero <i>Total</i>		21 34	14	41 42	6 7	5 21	400 697
				101			0	
17	Adams Broomfield		236 84	131 4	55 1	62 3	6 0	5,398 488
.,	Total		320	135	56	65	6	5,886
	Arapahoe	40	230	127	263	49	79	4,180
	Douglas		230 289	29	283	49 29	79 114	2,635
18	Elbert	0	6	6	3	4	2	207
	Lincoln		7	1	2	2	0 105	82
	Total	53	532	163	552	84	195	7,104
19	Weld	23	312	87	87	44	32	3,661
	Boulder	35	446	66	73	23	43	2,246
20	Boulder-Longmont	13	48	17	28	7	1	830
	Total	48	494	83	101	30	44	3,076
21	Mesa	15	283	57	137	44	50	3,019
	Dolores	0	4	0	0	0	4	29
22	Montezuma		46	9	7	6	11	592
	Total	0	50	9	7	6	15	621
	State Total	537	6,091	1,579	2,413	780	1,330	60,682
Per	rcent of State Total	1%	10%	3%	4%	1%	2%	100%

Table 32:County Court Small Claims Filings by Case TypeFiscal Year 2016

		Breach of		Landlord			
District	Court Location	Contract			Money	Other	Total
	Gilpin	0	0	0	7	0	7
1	Jefferson		3	136	586	4	787
	Total	58	3	136	593	4	794
	Huerfano	0	0	0	14	0	14
3	Las Animas		0	0	37	0	37
	Total	0	0	0	51	0	51
	El Paso	6	0	20	1,057	2	1,085
4	Teller	1	0	7	17	1	26
-	Total	7	0	27	1,074	3	1,111
	, ota,	,	U	21	1,014	0	1,111
	Clear Creek	0	0	0	13	1	14
	Eagle	0	0	1	134	0	135
F	Eagle-Basalt		0	0	29	1	30
5	Lake	0	0	0	12	0	12
	Summit	0	0	0	47	1	48
	Total	0	0	1	235	3	239
	Analysiata		0	0	47	0	10
	Archuleta		0	0	47	2	49
6	La Plata		0	2	93 1	0	95 1
	San Juan <i>Total</i>	0	0 <i>0</i>	0 2	ı 141	0 2	145
	TOLAT	0	U	2	141	2	145
	Delta	0	0	1	42	0	43
	Gunnison		0	4	19	0	24
	Hinsdale		0	0	12	0	12
-	Montrose		1	7	61	0	70
7	Montrose-Nucla	0	0	0	2	0	2
	Ouray	0	4	0	12	0	16
	San Miguel	0	0	5	13	0	18
	Total	2	5	17	161	0	185
	lashaan	0	0	0	0	0	
	Jackson		0	0	9	0	9
8	Larimer	71	1	80	290	37	479
	Larimer-Loveland <i>Total</i>	0 71	0 1	0 80	0 299	0 37	0 488
	Totar		1	00	233	57	400
	Garfield	14	0	28	42	18	102
	Garfield-Rifle		1	4	38	0	44
•	Pitkin	0	0	11	48	0	59
9	Rio Blanco-Meeker	0	0	0	8	0	8
	Rio Blanco-Rangley	0	1	0	3	0	4
	Total	15	2	43	139	18	217
	D . 1 1						
10	Pueblo	0	0	21	209	1	231
	Chaffee	0	0	0	29	0	29
	Custer	0	0	0	13	0	13
11	Fremont	0	0	6	71	0	77
	Park	5	0	5	9	0	19
	Total	5	0	11	122	0	138

Table 32:County Court Small Claims Filings by Case TypeFiscal Year 2016

		Breach of		Landlord			
District	Court Location				Money	Other	Total
	Alamosa		0	0	31	0	31
	Conejos		0	0	10	0	10
	Costilla		0	0	13	0	13
12	Mineral	0	0	0	0	0	0
	Rio Grande		0	0	15	0	15
	Saguache		0	0	19	0	19
	Total	0	0	0	88	0	88
	Kit Carson	0	0	0	14	0	14
	Logan		0	0	30	0	30
	Morgan		0	0	64	0	64
13	Phillips		0	4	15	0	20
	Sedgwick Washington		0 0	0 0	10 16	0 0	10 16
	Yuma		0	0	34	0	34
	Total	1	0	4	183	0	188
	Orecal	~	0	0	07	0	40
	Grand Moffat		0 0	3 1	37 37	0 0	40 38
14	Routt		0	0	50	0	50
	Total	0	0	4	50 124	0	128
			Ū	,	121	Ū	120
	Baca		0	2	5	0	7
	Cheyenne		0	0	4	0	4
15	Kiowa		0	0	0	0	0
	Prowers		0	2	31	0	33
	Total	0	0	4	40	0	44
	Bent	0	0	1	7	0	8
16	Crowley	0	0	0	17	0	17
10	Otero		0	0	44	0	44
	Total	0	0	1	68	0	69
	Adams	12	1	31	597	3	644
17	Broomfield		0	0	66	0	66
	Total	12	1	31	663	3	710
	Arapahoe	51	1	67	415	66	600
	Arapahoe-Littleton		4	43	363	11	481
18	Douglas	41	5	47	245	3	341
10	Elbert	0	1	3	39	1	44
	Lincoln		0	0	9	0	9
	Total	152	11	160	1,071	81	1,475
19	Weld	0	0	0	360	1	361
	Boulder		0	80	209	12	345
20	Boulder-Longmont		0	0	0	0	0
	Total	44	0	80	209	12	345
21	Mesa	1	0	2	241	0	244
	Dolores	0	0	3	4	0	7
22	Montezuma	0	0	0	51	0	51
	Total	0	0	3	55	0	58
	State Total	368	23	627	6,126	165	7,309
	Percent of State Total		0.31%	9%	84%	2%	100%

Table 33: County Court Traffic Filings by Case Type Fiscal Year 2016

District	Court Location	Driving Under Suspension, Revocation or Denial	Driving Under the Influence	Driving While Ability Impaired	Motor Vehicle	Municipal Appeal (Court Not of Record)	Total
	Gilpin		100	5	227	0	467
1	Jefferson		1,834	58	5,896	0	12,211
•	Total		1,934	63	6,123	0	12,678
	, ota,	1,000	1,001	00	0,120	Ũ	.2,070
	Huerfano	115	55	3	252	0	425
3	Las Animas		76	3	539	0	810
-	Total		131	6	791	0	1,235
	El Paso	4,815	2,146	74	8,928	2	15,965
4	Teller		154	16	392	0	780
	Total	5,033	2,300	90	9,320	2	16,745
	Clear Creek	167	89	6	853	0	1,115
	Eagle	455	379	18	1,003	0	1,855
5	Eagle-Basalt	32	32	1	38	0	103
3	Lake		55	0	254	0	414
	Summit		367	16	850	0	1,588
	Total	1,114	922	41	2,998	0	5,075
	Archuleta	115	78	1	192	0	386
6	La Plata	581	479	23	1,033	1	2,117
O	San Juan	0	4	0	0	31	35
	Total	696	561	24	1,225	32	2,538
	Delta		136	6	426	1	866
	Gunnison		135	11	241	0	449
	Hinsdale		3	0	15	0	18
7	Montrose		141	10	508	0	999
•	Montrose-Nucla		6	0	20	0	36
	Ouray		32	1	142	0	241
	San Miguel		75	1	82	0	193
	Total	810	528	29	1,434	1	2,802
	Jackson	12	4	0	30	0	46
8	Larimer		887	23	1,964	0	3,983
Ū	Larimer-Loveland		524	26	1,177	0	2,667
	Total	2,061	1,415	49	3,171	0	6,696
	Garfield	262	294	18	623	0	1,197
	Garfield-Rifle		171	4	536	0	998
	Pitkin		127	0	148	0	367
9	Rio Blanco-Meeker		19	0	125	0	174
	Rio Blanco-Rangely		17	3	63	0	104
	Total		628	25	1,495	0	2,840
10	Pueblo	1,412	550	9	1,667	0	3,638
	Chaffee	0	72	8	225	0	305
	Custer		16	o 1	74	0	305 114
11	Fremont		171	5	471	0	935
	Park		71	5 0	287	0	935 541
	Total		330	0 14	1,057	0	1,895
	- Otar	,04	000	ידי	1,007	v	1,000

Table 33:
County Court Traffic Filings by Case Type
Fiscal Year 2016

Fiscal Year 2016							
District	Court Location	Driving Under Suspension, Revocation or Denial	Driving Under the Influence	Driving While Ability Impaired	Motor Vehicle	Municipal Appeal (Court Not of Record)	
	Alamosa	343	139	5	394	0	881
	Conejos	99	33	0	111	0	243
	Costilla	84	18	3	208	0	313
12	Mineral	26	2	0	99	0	127
	Rio Grande	243	55	1	237	0	536
	Saguache	55	10	3	129	0	197
	Total	850	257	12	1,178	0	2,297
	Kit Carson	63	31	3	186	0	283
	Logan	173	66	2	336	0	577
	Morgan	351	108	4	666	0	1,129
10	Phillips	25	8	1	50	0	84
13	Sedgwick	20	8	1	89	0	118
	Washington	73	25	2	136	0	236
	Yuma	78	38	1	127	0	244
	Total	783	284	14	1,590	0	2,671
	Grand		162	3	266	0	544
14	Moffat		82	2	202	0	391
14	Routt		151	5	428	0	694
	Total	328	395	10	896	0	1,629
	_						
	Baca		8	1	90	0	101
	Cheyenne		20	0	81	0	110
15	Kiowa		2	1	83	0	106
	Prowers		101	13	700	0	975
	Total	192	131	15	954	0	1,292
	Dent	45	10	4	404	0	457
	Bent		10	1	131	0	157
16	Crowley		10	2	41	0	96 507
	Otero <i>Total</i>		62 82	4 7	231 <i>403</i>	0 <i>0</i>	507 <i>760</i>
	i Olai	200	02	/	403	U	700
	Adams	4,831	2,292	20	7,177	0	14,320
17	Broomfield		173	2	378	0	1,059
	Total		2,465	22	7,555	0	15,379
		_,	_, - • •	==	.,	-	-,
	Arapahoe	4,813	2,480	40	6,796	0	14,129
	Douglas		676	24	3,358	0	5,740
18	Elbert		55	0	322	0	529
	Lincoln	73	20	3	530	0	626
	Total	6,720	3,231	67	11,006	0	21,024
19	Weld	2,869	1,021	46	3,877	0	7,813
	Boulder		769	41	1,713	0	3,332
20	Boulder-Longmont		298	9	542	0	1,208
	Total	1,168	1,067	50	2,255	0	4,540
21	Mesa	1,319	625	13	1,712	1	3,670
					• -	-	
	Dolores		11	0	26	0	51
22	Montezuma		128	4	579	0	947
	Total	250	139	4	605	0	998
	Otata Tat I	27.004	40.000	640	64.040	20	110.015
Do	State Total		18,996 16%	610 1%	61,312 52%	36 0.03%	118,215 100%
Pe	rcent of State Total	32%	16%	1%	52%	0.03%	100%

SECTION V: WATER COURT

Water Court Judges

Division One

Greeley

James Hartmann, Jr.

Larry C. Schwartz

Pattie P. Swift

Division Two

Division Three

Alamosa

Pueblo

Montrose

J. Steven Patrick

Division Five

Division Four

Glenwood Springs

James B. Boyd

Division Six

Steamboat Springs

Michael A. O'Hara, III

Division Seven

Durango

Gregory G. Lyman

Water Court

The Water Right Determination and Administration Act of 1969 created seven water divisions based upon the drainage patterns of major rivers in Colorado: the South Platte, Arkansas, Rio Grande, Gunnison, Colorado, White and San Juan rivers. A division engineer appointed by the state engineer; a water judge appointed by the Colorado Supreme Court; a water referee appointed by the water judge; and a water clerk assigned by the district court staff each water division.

Water judges are district judges who have jurisdiction in the determination of water rights, the use and administration of water, and all other water matters within the jurisdiction of the water division. There are no jury trials in water courts, and all appeals are filed directly with the Colorado Supreme Court.

All water courts operate under a standard case definition approved by the Colorado Supreme Court in 1981. This made possible the establishment of water court filing standards, which have been reported annually by water divisions since July 1, 1981.

Specific information regarding each of the seven water divisions is available at <u>http://www.courts.state.co.us/Courts/Water/Index.cfm</u>.

Table 34: Water Court Filings, Claims, and Percent Change Fiscal Year 2015 and Fiscal Year 2016

Division	County		FY2015	EV2016	Percent Change
DIVISION	County		F12013	F12010	Fercent change
		Filings	220	235	7%
One	Weld County, Greeley	Claims	1,215	1,430	
			, -	,	
		Filings	83	109	31%
Two	Pueblo County, Pueblo	Claims	365	439	20%
		Filings	53	39	-26%
Three	Alamosa County, Alamosa	Claims	122	99	-19%
		Filings	162	192	19%
Four	Montrose County, Montrose	Claims	337	435	29%
		Filings	168	128	-24%
Five	Garfield County, Glenwood Springs	Claims	773	522	-32%
	Routt County, Steamboat Springs	Filings	83	88	6%
Six		Claims	220	216	-2%
		Filings	78	53	-32%
Seven	La Plata County, Durango	Claims	160	91	-43%
	S				
		847	844	-0.35%	
		Claims	3,192	3,232	1%

SECTION VI: OFFICE OF DISPUTE RESOLUTION

The Office of Dispute Resolution

The Office of Dispute Resolution (ODR) was created by the Colorado Dispute Resolution Act in 1983. The ODR's mission is to establish or make available dispute resolution programs and related services throughout the state, as designated by the Chief Justice of Colorado's Supreme Court. The courts were encouraged to expand use of the Dispute Resolution Act by HJR 97-1020.

ODR assists the court in designing, implementing, and administering dispute resolution programs, including multi-door courthouse programs which provide case screening to assist in matching cases to an appropriate dispute resolution process. ODR provides services, including mediation, parenting coordination/decision making, parenting plan facilitation, family group conferencing, and settlement conferences. ODR also manages the federal Access & Visitation Grant for the State of Colorado providing support and funding for dispute resolution programs targeting never-married parents with the goal of increasing parenting time.

In addition to providing services, ODR helps establish Colorado's dispute resolution policies; provides information to the public; collaborates with other individuals and organizations, including government agencies, state and local bar associations, community mediation centers, schools, private and public dispute resolution programs, and others to increase access to dispute resolution services; consults with state and local governments regarding the design, implementation, and administration of dispute resolution programs; and provides dispute resolution education and training.

ODR neutrals first began mediating cases in fiscal year 1985, with 54 domestic relations cases. In fiscal year 2016, an estimated 8,125 cases were reported from Colorado's 22 judicial districts. These cases included domestic relations, civil, criminal, juvenile, dependency and neglect, child support enforcement, county court, small claims, and probate. Mediation services constituted approximately 98 percent of ODR's services in fiscal year 2016. The remaining two percent of ODR's caseload included limited ADR services in select districts including Early Neutral Assessment, Parenting Coordination/Decision-Making and Parenting Plan Facilitation.

ODR receives a General Fund appropriation for administrative and program costs. Parties generally pay the mediator or neutral directly for services. ODR continues to provide reduced-fee services for qualifying indigent parties based on its General Fund appropriation and continued receipt of the Federal Access and Visitation Program grant funds. General information regarding the Office of Dispute Resolution is available at <u>www.coloradoODR.org</u>

Table 35: ADR Services by Case Type and Disposition Percentage FY2016

Case Type	Cases completely or partially resolved	Cases not resolved ¹	Cases served left with proposal ²	Cases inappropriate for ADR	Cases ongoing	ADR referred, session	Total # of cases reported
Domestic - Initial Filings	2,334	838	207	45	111	249	3,784
Percentage	61.7%	22.1%	5.5%	1.2%	2.9%	6.6%	3,704
Domestic - Modifications	1,158	848	128	14	49	69	2,266
Percentage	51.1%	37.4%	5.6%	0.6%	2.2%	3.0%	2,200
Dependency & Neglect	260	50	28	2	20	30	390
Percentage	66.7%	12.8%	7.2%	0.5%	5.1%	7.7%	
Child Support Enforcement	115	17	9	0	3	30	174
Percentage	66.1%	9.8%	5.2%	0.0%	1.7%	17.2%	
Juvenile	74	23	4	1	4	10	116
Percentage	63.8%	19.8%	3.4%	0.9%	3.4%	8.6%	
District Civil	65	66	27	1	4	6	169
Percentage	38.5%	39.1%	16.0%	0.6%	2.4%	3.6%	
County Civil	256	144	50	2	24	87	563
Percentage	45.5%	25.6%	8.9%	0.4%	4.3%	15.5%	
Criminal	4	0	0	0	0	0	4
Percentage	100.0%	0.0%	0.0%	0.0%	0.0%	0.0%	
Probate	12	7	3	0	0	0	22
Percentage	54.5%	31.8%	13.6%	0.0%	0.0%	0.0%	
Collections	4	2	0	0	0	1	7
Percentage	57.1%	28.6%	0.0%	0.0%	0.0%	14.3%	
Small Claims	332	157	6	3	7	55	560
Percentage	59.3%	28.0%	1.1%	0.5%	1.3%	9.8%	
Restraining Orders	4	2	0	0	0	0	6
Percentage	66.7%	33.3%	0.0%	0.0%	0.0%	0.0%	
НОА	2	3	0	0	0	0	5
Percentage	40.0%	60.0%	0.0%	0.0%	0.0%	0.0%	
Other	30	21	1	2	3	2	59
Percentage	50.8%	35.6%	1.7%	3.4%	5.1%	3.4%	
Total Cases Reported	4,650	2,178	463	70	225	539	8,125
Percentage	57.2%	26.8%	5.7%	0.9%	2.8%	6.6%	

¹ No agreement was reached or award entered at time of service. The parties may or may not have settled subsequent to ADR service; this information is not available.

² Parties left with proposed agreement. Information is not available as to whether this agreement was finalized.

³ ADR session was not held for a variety of reasons, including settlement prior to ADR service, refusal by one party, decision to use another provider, and other.

Table 36:ADR Services Provided by District and Case TypeFY2016

District	Relations -	Rolations -	Child Support Enforcement		luvenile		County Civil	Collections	Probate	Small Claims	Criminal	Protection Orders	НОА	Other	Total Cases Served
1	343	270	1	0	11	22	10	0	1	1	0	0	0	1	660
2	240	132	4	170	16	20	8	1	7	0	1	0	0	0	599
3	19	5	0	0	0	2	1	0	0	0	0	0	0	0	27
4	697	489	0	205	30	17	177	0	5	3	2	3	0	7	1635
5	23	23	0	0	0	0	0	1	0	0	0	0	0	0	47
6	1	4	0	0	0	5	0	0	0	7	0	0	0	0	17
7	36	8	0	0	0	2	13	0	0	0	0	0	0	0	59
8	173	113	0	0	4	8	5	0	0	0	0	0	0	0	303
9	43	16	0	1	0	1	1	0	0	0	0	0	0	0	62
10	391	90	1	1	0	8	3	0	3	0	1	0	0	0	498
11	109	32	3	0	0	1	2	0	0	0	0	0	0	0	147
12	3	4	0	0	0	1	1	0	0	1	0	0	0	0	10
13	50	21	0	0	0	1	0	0	0	0	0	0	0	0	72
14	27	20	3	1	1	0	0	0	0	0	0	0	0	0	52
15	5	1	0	0	0	0	0	0	1	0	0	0	0	0	7
16		4	0	0	0	0	0	0	0	0	0	0	0	0	26
17	300	363	31	7	32	2	1	0	0	0	0	0	0	0	736
18	690	439	127	1	9	52	323	3	5	546	0	2	5	3	2205
19	202	77	2	0	6	5	5	1	0	0	0	0	0	0	298
20	92	70	2	4	7	20	12	1	0	2	0	0	0	0	210
21	304	83	0	0	0	2	0	0	0	0	0	1	0	48	438
22	14	2	0	0	0	0	1	0	0	0	0	0	0	0	17
State Total	3784	2266	174	390	116	169	563	7	22	560	4	6	5	59	8125

Table 37:Mediation Services Provided by District and Case TypeFY2016

Judicial District	Relations -	Relations -	Child Support	D&N (EPP & Non- EPP)	luvenile	District Civil	County Civil	Collections	Probate	Small Claims	Criminal	Protection Orders	НОА	Other	Total Cases Served
1	319	270	1	0	11	22	10	0	1	1	0	0	0	1	636
2	219	125	4	170	14	20	8	1	7	0	1	0	0	0	569
3	19	5	0	0	0	2	1	0	0	0	0	0	0	0	27
4	697	489	0	205	30	17	175	0	5	3	2	3	0	7	1633
5	23	23	0	0	0	0	0	1	0	0	0	0	0	0	
6	1	4	0	0	0	5	0	0	0	7	0	0	0	0	
7	36	8	0	0	0	2	13	0	0	0	0	0	0	0	59
8	173	113	0	0	4	8	5	0	0	0	0	0	0	0	303
9	43	16	0	1	0	1	1	0	0	0	0	0	0	0	62
10	391	90	1	1	0	8	3	0	3	0	1	0	0	0	498
11	109	32	3	0	0	1	2	0	0	0	0	0	0	0	147
12	3	4	0	0	0	1	1	0	0	1	0	0	0	0	10
13	50	21	0	0	0	1	0	0	0	0	0	0	0	0	72
14	27	20	3	1	1	0	0	0	0	0	0	0	0	0	52
15	5	1	0	0	0	0	0	0	1	0	0	0	0	0	7
16	22	4	0	0	0	0	0	0	0	0	0	0	0	0	26
17	259	360	31	7	32	2	1	0	0	0	0	0	0	0	692
18	689	439	127	1	9	52	323	3	5	546	0	2	5	3	2204
19	202	77	2	0	6	5	5	1	0	0	0	0	0	0	298
20	91	66	2	4	7	20	12	1	0	2	0	0	0	0	205
21	304	83	0	0	0	2	0	0	0	0	0	1	0	48	438
22	14	2	0	0	0	0	1	0	0	0	0	0	0	0	17
State Total	3696	2252	174	390	114	169	561	7	22	560	4	6	5	59	8019

SECTION VII: FINANCIAL INFORMATION

Financial Information

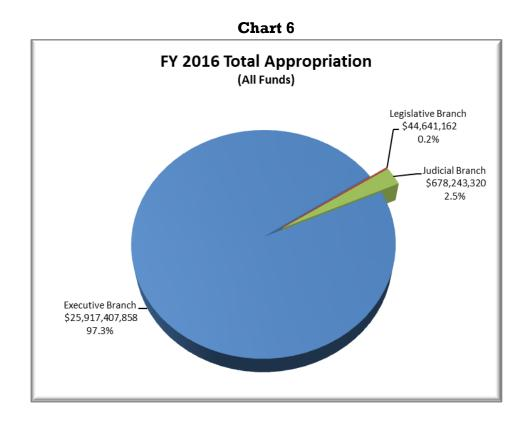
In Fiscal Year 2016, the Judicial Branch (Courts and Probation) had a budget of \$529.8 million (\$334.8 million in General Fund, \$156.5 million in cash, \$34.1 million in reappropriated funds, and \$4.4 million in federal funds) and 3,761.5 full-time equivalent staff. The increase over FY 2015 reflects \$6.3 million in statewide common policy adjustments; \$14.4 million in salary survey and merit adjustments; \$5.0 million for new staff, including judges and their support staff, language interpreters, self-represented litigant coordinators, family court facilitators, appellate court staff, regional trainers, HR analyst, and problem-solving court staff; \$3.2 million for special bill and decision item annualizations; and \$9.4 for cash fund support.

In Fiscal Year 2016, personnel costs of \$265.5 million comprised the largest portion of the budget. Benefits accounted for \$48.3 million, operating costs \$20.0 million, victims' compensation and assistance programs \$29.8 million, and \$22.8 million was appropriated for mandated/interpreter costs for court appointed counsel, jury, interpreter, and court costs. The remaining amounts were appropriated in various areas including federal funds and grants, offender services and treatment, training, courthouse furnishings, leased space, and other miscellaneous items.

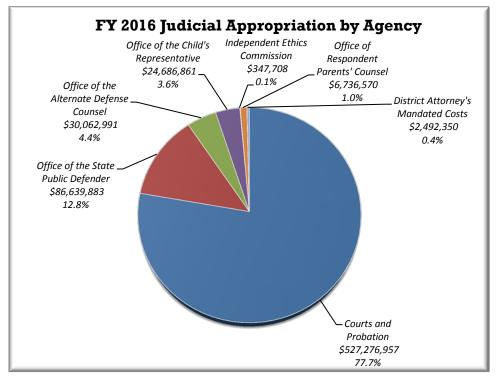
Personal Services (non-Judge)	\$ 211,133,681	40.0%
Personal Services (Judge)	\$ 54,389,924	10.3%
Benefits	\$ 48,285,540	9.2%
Operating	\$ 20,040,941	3.8%
Mandated Costs/Interpreter Costs	\$ 22,769,025	4.3%
Victims Comp/Assistance	\$ 29,775,000	5.6%
Offender Treatment and Services Funding	\$ 49,686,237	9.4%
Federal Funds & Other Grants	\$ 8,500,000	1.6%
Other	\$ 82,696,609	15.7%
	\$ 527,276,957	100%

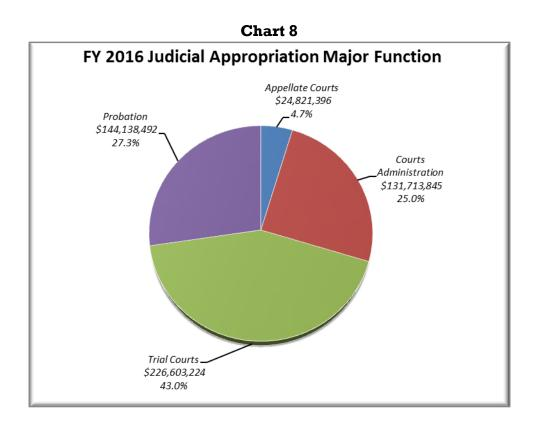
FY 2016 Courts and Probation Budget Appropriation

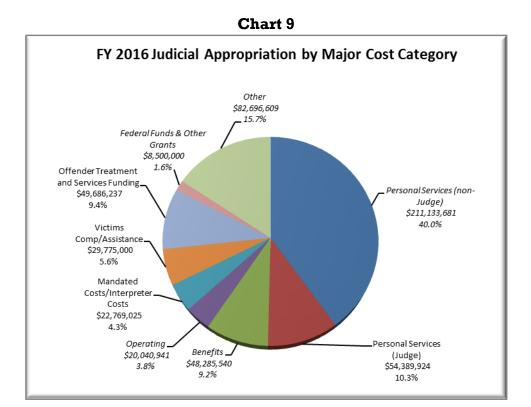
The Judicial Branch's FY 2016 appropriation (including the Courts and Probation, Office of the State Public Defender, Office of the Alternate Defense Counsel, Office of the Child's Representative, Office of Respondent Parents' Counsel, Independent Ethics Commission and District Attorney Mandated Costs) represented 2.5% of the State of Colorado's total appropriated budget. The Courts and Probation's FY 2016 appropriation represented 2.0% of the State's total appropriated budget.











COLORADO JUDICIAL DEPARTMENT Collections / Revenue

In Fiscal Year 2015-16, the state courts throughout Colorado brought in \$203.6 million. Over fifty different statutory funds and purposes are supported by these revenues including the General Fund, Highway Users Trust Fund, Judicial Stabilization Fund, Correctional Treatment Cash Fund, Offender Services Fund, and many others. Of the total, approximately 27%, or \$55.6 million, went to crime victim related programs, \$31.9 million of which were recoveries of restitution. An additional \$324,667 in interest was collected to further compensate victims.

Collection efforts are concentrated in Collections Investigator offices in the local courts and probation departments. Under this statewide program, the Judicial Branch has implemented a variety of proactive strategies and procedures. Examples include: investigating offenders' assets and earnings; establishing payment plans based on case financial circumstances, issuing garnishments and attachments; locating offenders who are attempting to avoid their obligations; intercepting state income tax refunds, lottery winnings, unclaimed property, and gambling winnings; suspending driver's licenses; and referring accounts to private collection agencies. In addition to the efforts of Collections Investigators, other system personnel also play key roles in the collection process including judges, clerks, probation officers, court administrators, district attorneys, and other criminal justice agencies.

Helping make victims whole through the recovery of restitution continues to be a major area of emphasis for the Colorado courts. Included in this annual report are tables that show, by judicial district, restitution collections over the last three years, as well as total amounts assessed in restitution and funds paid to-date toward those obligations for sentences during Fiscal Years 2012 through 2016 (5 years).

Table 38

COLORADO JUDICIAL DEPARTMENT Collections / Revenue

CATEGORY

FY16

GENERAL FUND	
Civil Action Tax and General Fund Civil Fees	\$ 303,152
Miscellaneous Criminal Costs, Forfeitures, and Related	\$ 2,475,700
Miscellaneous Fees/Revenue	\$ 233,954
Public Defender Fees	\$ 453,472
Seized Asset Forfeitures: 1% Statutory Share	\$ 4,002
Victims Assistance (General Fund Portion)	\$ 142,349
Subtotal	\$ 3,612,629
Percentage of Total	1.8%

HIGHWAY USERS TRUST FUND

D.U.I. Fines (HUTF Portion)	\$ 2,144,438
Highway Construction Workers Safety Fund	\$ 78,211
Traffic Fines & Forfeits	\$ 9,274,856
Wildlife Crossing Zones Safety Account	\$ 2,633
Subtotal	\$ 11,500,138
Percentage of Total	5.6%

VICTIM RESTITUTION AND PROGRAM FUNDS

Percentage of Total	27.3%
Subtotal	\$ 55,575,299
Victim Compensation Costs* (for Local Victims Compensation Programs)	\$ 8,365,658
Victim Assistance Surcharges* (for Local and State Victims Assistance Grant Programs)	\$ 14,875,733
Victim Address Confidentiality Surcharges (for Department of Personnel & Admin)	\$ 140,610
Interest on Restitution (Reimbursements to Victims of Crime for Losses Incurred)	\$ 324,667
Restitution (Reimbursements to Victims of Crime for Losses Incurred)	\$ 31,868,631

OTHER SPECIAL PURPOSES AND FUNDS

TAL ALL CATEGORIES	\$	203,628,772
ercentage of Total		65.3
ubtotal	\$	132,940,70
Useful Public Service Fees Collected (Judicial Operated Programs only)	\$	184,78
Underfunded Facilities Fund Interest	\$	6,48
Traumatic Brain Injury Surcharges (for Dept. of Human Services)	\$	886,259
Time Payment, Late Fees, Collection Costs (Judicial Collection Enhancement Fund)	\$	5,776,994
Tax - Vital Statistics (for Dept. of Public Health and Environment)	\$	77,11
Supreme Court Law Library Fund	\$	485,76
Supreme Court Committee Fund (Combined: Attorney Reg., CLE, Law Examiner Bd.)	\$	11,347,32
Sex Offender Surcharge Fund (for Various Criminal Justice Agencies)	\$	566,20
Rural Alcohol and Substance Abuse Fund (for Dept. of Human Services)	\$	113,63
Restorative Justice Surcharge	\$	935,43
Probation Supervision Fees (Judicial Offender Services Fund)	\$	15,914,25
Persistent Drunk Driver Surcharge (for Dept. of Transportation, Revenue, Human Services)	\$	1,965,12
Office of Dispute Resolution Fund	\$	2,93
Offender ID Fund (for Dept. of Public Safety and Judicial Dept.)	\$	1,035,45
Municipalities & Counties Share of Fees & Fines Collected, DMV's share of OJW	\$	9,280,23
Misc. Cost Recoveries (Various Trial Court and Probation costs recovered, incl. court share of OJW)	\$	2,977,83
Law Enforcement Assistance Fund (for Dept. of Health and Environment, Transportation Safety, Human Services)	\$	1,581,8
Juvenile Offender Fund (Youthful Offender Surcharge)	\$	1.33
Justice Center Fund	э \$	16,699,08
Judicial Stabilization Fund	э \$	31,582,8
Judicial Information Technology Fund	\$	14,273,13 528,59
Interstate Compact Probation Transfer Cash Fund Judicial Information Technology Fund	\$ \$	164,0
Illegal Alien - Bond Forfeitures (for Dept. of Corrections and County Jails)	\$	6,4
Fines - Wildlife Cash Fund	\$	47,2
Fines - Parks and Outdoor Recreation Fund	\$	22,5
Felony and Misdemeanor Fines (Judicial Fines Collection Cash Fund)	\$	1,150,5
Family Violence Justice Fund	\$	158,6
Family Friendly Courts Surcharge	\$	274,7
Domestic Abuse Program Fund (for Dept. of Human Services)	\$	171,5
Displaced Homemaker Fee (for Dept. of Labor and Employment)	\$	107,2
Discovery Sharing Surcharges (for Colorado District Attorneys Council)	\$	68,4
Disabled Parking Education and Enforcement Fund (for Dept. of Revenue)	\$	11,0
Crimes Against At-Risk Persons Surcharge (for Dept. of Human Services)	\$	17,6
Court Security Fund	\$	2,200,4
Correctional Treatment Cash Fund (for Various Criminal Justice Agencies)	\$	4,606,8
Commercial Vehicle Enterprise Tax Fund (for Dept. of Revenue - Share of Excess Vehicle Wgt Penalties)	\$	103,4
Colorado Children's Trust Fund (for Dept. of Public Health and Environment)	\$	366.2
Collaborative Management Incentive Fund (for Dept. of Human Services; divorce fees; formerty "Family Stabilization")	Š	2,818,0
Child Abuse Investigation Surcharge (for Div. of Criminal Justice)	\$	253,0
Alcohol Evaluation/Supervision Fees	\$	4,127,3

* Victim Assistance and Victim Comp. totals exclude Federal grant funds and restitution received in these funds.

Chart 5

					udicial Ition Co								
District	County		F	Y16			F	Y15	;		F	Y14	
1 -	Gilpin (Central City)	\$	117,142	\$	3,151,605	\$	82,546	\$	2,329,351	\$	65,715	\$	2,532,83
	Jefferson (Golden) Denver (District)	\$ \$	3,034,463 5,056,163	-		Ş	2,246,805 4,249,895	-		\$ \$	2,467,118 3,756,517	-	
2	Denver (Juvenile)	\$	138,926	\$	5,195,088	\$	112,134	\$	4,362,030	\$	114,437	\$	3,870,95
3	Huerfano (Walsenburg)	\$	13,967	\$	73,129	\$	11,027	\$	82,015	\$	36,373	\$	90,52
3	Las Animas (Trinidad)	\$	59,162	*		\$	70,988	*	,	\$	54,148		
4	El Paso (Colo. Springs) Teller (Cripple Creek)	\$ \$	4,015,961 138,281	\$	4,154,242	\$ \$	3,889,352 104,056	\$	3,993,407	\$ \$	3,310,245 77,825	\$	3,388,07
	Clear Creek (Georgetown)	\$	40,286			\$	39,279			\$	38,667		
	Eagle	\$	451,313			\$	251,922			\$	298,327		
5	Eagle (Basalt) Lake (Leadville)	\$ \$	10,135 64,100	\$	912,652	\$ \$	22,964 74,285	\$	539,429	\$ \$	12,503 67,352	\$	584,78
-	Summit (Breckenridge)	\$	346,817			ş Ş	150,978			ې \$	167,936		
	Archuleta (Pagosa Springs)	\$	64,107			\$	101,763			\$	128,384		
6	La Plata (Durango)	\$	430,268	\$	499,054	\$	393,976	\$	498,227	\$	329,683	\$	461,68
	San Juan (Silverton)	\$	4,679			\$	2,488			\$	3,619		
-	Delta Gunnison	\$ \$	74,202			\$ \$	92,353 77,862			\$ \$	90,934 95,188		
F	Hinsdale (Lake City)	\$	6,989			\$	139			\$	1,487		
7	Montrose	\$	194,447	\$	447,312	\$	137,217	\$	349,749	\$	179,169	\$	397,36
⊢	Montrose (Nucla)	\$ \$	10,236	•		\$ \$	1,825 12.208			\$ \$	6,432 9,268		
-	Ouray San Miguel (Telluride)	\$	15,274 43,316	ł		\$ \$	28,144			\$ \$	9,268		
	Jackson (Walden)	\$	15,241			\$	9,114			\$	2,551		
8	Larimer (Ft. Collins)	\$	2,139,590	\$	2,241,074	\$	2,464,631	\$	2,553,228	\$	1,561,197	\$	1,667,23
	Larimer (Loveland)	\$	86,243			\$	79,483			\$	103,488		
-	Garfield (Glenwood Springs) Garfield (Rifle)	\$ \$	171,668 9,133			\$ \$	164,298 20,996			\$ \$	235,279 14,872		
9	Pitkin (Aspen)	\$	290,759	\$	507,634	\$	84,704	\$	299,801	\$	62,514	\$	353,73
	Rio Blanco (Meeker)	\$	28,324			\$	20,735			\$	34,425		
-	Rio Blanco (Rangely)	\$	7,749			\$	9,067			\$	6,644		
10	Pueblo	\$	731,201	\$	731,201	\$	581,028	\$	581,028	\$	578,147	\$	578,14
-	Chaffee (Salida) Custer (Westcliffe)	\$ \$	113,239 16,688			\$	127,442 16,440			\$ \$	146,265 22,651		
11 -	Fremont (Canon City)	\$	252,783	\$	501,438	\$ \$	269,337	\$	499,434	\$ \$	195,939	\$	457,06
-	Park (Fairplay)	\$	118,728			\$	86,216			\$	92,209		
_	Alamosa	\$	144,907			\$	106,430			\$	134,640		
_	Conejos Costilla (San Luis)	\$ \$	34,481 20,396			\$ ¢	22,042 9,812			\$ \$	36,795 37,179		
12 -	Mineral (Creede)	ې \$	43,524	\$	344,548	ې \$	1,032	\$	246,419	ې \$	837	\$	321,41
	Rio Grande (Del Norte)	\$	80,285	l		\$	70,286			\$	73,705		
	Saguache	\$	20,955			\$	36,818			\$	38,256		
_	Kit Carson (Burlington) Logan (Sterling)	\$ \$	52,609 116,283			\$ \$	34,730 87,577			\$ \$	27,679 66,536		
-	Morgan (Ft. Morgan)	\$	238,065			\$	205,133			\$	169,936		
13	Phillips (Holyoke)	\$	4,912	\$	479,490	\$	14,935	\$	392,294	\$	40,777	\$	398,65
L	Sedgwick (Julesburg)	\$	9,014			\$	3,972			\$	10,555		
-	Washington (Akron) Yuma (Wray)	\$ \$	19,689 38,919			\$ \$	17,493 28,454			\$ \$	16,031 67,136		
	Grand (Hot Sulphur Springs)	\$	167,508			\$ \$	81,873			\$	107,230		
14	Moffat (Craig)	\$	81,534	\$	374,248	\$	171,917	\$	372,254	\$	112,589	\$	334,71
[Routt (Steamboat)	\$	125,206			\$	118,464			\$	114,894		
⊢	Baca (Springfield) Cheyenne (Cheyenne Wells)	\$ \$	16,325 13,446			\$ \$	169,507 11,166			\$ \$	37,203 13,787		
15 -	Kiowa (Eads)	\$	13,446	\$	114,596	\$ \$	4,694	\$	233,587	\$ \$	4,541	\$	121,79
	Prowers (Lamar)	\$	83,119			\$	48,220			\$	66,263		
10	Bent (Las Animas)	\$	14,134		40.000	\$	9,860		447.047	\$	14,826		
16	Crowley (Ordway) Otero (La Junta)	\$ \$	13,465 96,623	\$	124,222	\$ \$	7,487	\$	117,896	\$ \$	8,241 97,633	\$	120,70
4-	Adams (Brighton)	\$	2,639,979		2 004 075	\$ \$	2,428,027		2 (22 22	ې \$	2,137,993		2 422 5
17 -	Broomfield County	\$	244,680	\$	2,884,659	\$	271,874	\$	2,699,901	\$	284,404	\$	2,422,39
	Arapahoe	\$	3,293,795			\$	2,884,982			\$	3,446,946		
18	Douglas (Castle Rock) Elbert (Kiowa)	\$ \$	1,495,292 107,412	\$	4,924,229	\$ \$	1,265,528 85,527	\$	4,248,965	\$ \$	1,258,647 111,886	\$	4,850,16
⊢	Lincoln (Hugo)	\$	27,730	ł		\$ \$	12,928			\$ \$	32,684		
19	Weld (Greeley)	\$	1,341,868	\$	1,341,868	\$	1,278,815	\$	1,278,815	\$	1,382,012	\$	1,382,01
	Boulder	\$	1,542,444	-		\$	1,728,528			\$	1,325,202	-	
20	Boulder (Longmont)	\$	118,709	\$	1,661,153	\$	96,253	\$	1,824,781	\$	77,204	\$	1,402,40
21	Mesa (Grand Junction)	\$	1,063,051	\$	1,063,051	\$	923,554	\$	923,554	\$	994,488	\$	994,48
22	Dolores (Dove Creek)	\$	7,749	\$	142,136	\$	3,386	\$	100,869	\$	6,717	\$	147,46
	Montezuma (Cortez)	\$	134,387	*	1.2,100	\$	97,482	Ť		\$	140,744	*	,40
Total						1				1			

Note: Excludes Interest

Chart B Restitution by Year of Sentence

Colorado Judicial Department SHOWING EACH YEAR'S ASSESSED TOTAL AND AMOUNTS PAID AS OF SEPTEMBER 9, 2016 (non-joint & several, and excludes interest)

		FY2011-12 Sen						tences			FY2012-13 Sente						nces		
District	Assessed Group	Cases with Restitution Orders	Cases Paid in Full	% Paid in Full	Rest	titution Assessed	s	Paid as of ept. 9, 2016	% Paid as of Sept. 9, 2016	Cases with Restitution Orders	Cases Paid in Full	% Paid in Full	Rest	itution Assessed		Paid as of ept. 9, 2016	% Paid as of Sept. 9, 2016		
	a. \$1,000 or less	490	319	65.1%	Ś	187,549	Ś	129,941	69.3%	568	375	66.0%	Ś	220,814	Ś	149,911	67.9%		
	b. \$1,001 - \$5,000	295	150	50.8%	\$	673,497	\$	386,041	57.3%	292	133	45.5%	\$	698,156	\$	336,744	48.2%		
	c. \$5,001 - \$25,000	136	39	28.7%	\$	1,423,333	\$	559,450	39.3%	108	25	23.1%	\$	1,104,454	\$	368,115	33.3%		
1	d. \$25,001 - \$100,000	24	5	20.8%	\$	1,130,655	\$	271,900	24.0%	23	1	4.3%	\$	1,008,108	\$	84,730	8.4%		
	e. \$100,001 - \$1,000,000	11	0		\$	4,044,702	\$	126,176	3.1%	8	1	12.5%	\$	2,391,759	\$	408,680	17.1%		
	f. Over \$1,000,000 1st District Total	1 957	0 513	53.6%	\$ \$	1,673,890 9,133,625	\$ \$	6,313 1,479,821	0.4% 16.2%	999	535	53.6%	\$	5,423,292	\$	1,348,179	24.9%		
															_				
	a. \$1,000 or less	227	103	45.4%	\$	84,994	\$	42,811	50.4%	294	120	40.8%	\$	127,999	\$	57,648 321,575	45.0%		
	b. \$1,001 - \$5,000 c. \$5,001 - \$25,000	255 148	93 49	36.5% 33.1%	\$ \$	621,223 1,529,873	\$ \$	265,960 651,212	42.8%	282 132	106 29	37.6%	\$ \$	692,941 1,444,729	\$ \$	492,459	46.4% 34.1%		
2	d. \$25,001 - \$100,000	39	9	23.1%	\$	1,877,865	\$	575,232	30.6%	39	7	17.9%	ŝ	1,751,191	\$	517,953	29.6%		
(Den. Distr.)	e. \$100,001 - \$1,000,000	13	1	7.7%	\$	5,448,139	\$	451,436	8.3%	14	1	7.1%	\$	3,613,258	\$	420,115	11.6%		
	f. Over \$1,000,000	2	0		\$	5,352,342	\$	16,899	0.3%	3	1	33.3%	\$	6,228,996	\$	1,245,085	20.0%		
ļ	2nd District Total (Adult)	684	255	37.3%	\$	14,914,436	\$	2,003,549	13.4%	764	264	34.6%	\$	13,859,114	\$	3,054,834	22.0%		
	a. \$1,000 or less	58	25	43.1%	\$	24,179	\$	8,642	35.7%	62	21	33.9%	\$	25,377	\$	9,927	39.1%		
	b. \$1,001 - \$5,000	32	4	12.5%	\$ \$	70,109	\$	16,795 8,319	24.0%	27 8	3	11.1%	\$	59,744	\$ \$	5,967 1,436	10.0%		
2	c. \$5,001 - \$25,000 d. \$25,001 - \$100,000	8	1	12.5%	Ş	61,292	\$	8,319	13.6%	8	U		\$	73,321	Ş	1,436	2.0%		
(Den. Juv.)	e. \$100,001 - \$1,000,000																		
	f. Over \$1,000,000																		
L	2nd District total (Juvenile)	98	30	30.6%	\$	155,580	\$	33,757	21.7%	97	24	24.7%	\$	158,442	\$	17,329	10.9%		
	a. \$1,000 or less	39	22	56.4%	\$	18,564	\$	9,472	51.0%	63	32	50.8%	\$	21,219	\$	10,834	51.1%		
1	b. \$1,001 - \$5,000	22	10	45.5%	\$	48,947	\$	26,694	54.5%	15	5	33.3%	\$	27,040	\$	13,683	50.6%		
3	c. \$5,001 - \$25,000	4	0		\$	31,678	\$	6,353	20.1%	3	0		\$	23,387	\$	2,291	9.8%		
5	d. \$25,001 - \$100,000 e. \$100,001 - \$1,000,000						-			1			-		├				
	f. Over \$1,000,000						L						L		L				
	3rd District Total	65	32	49.2%	\$	99,189	\$	42,520	42.9%	81	37	45.7%	\$	71,646	\$	26,807	37.4%		
	a. \$1,000 or less	979	560	57.2%	\$	353,880	\$	214,710	60.7%	943	495	52.5%	\$	323,998	\$	178,370	55.1%		
	b. \$1,001 - \$5,000	532	199	37.4%	\$	1,265,665	\$	549,782	43.4%	503	185	36.8%	\$	1,163,088	\$	488,669	42.0%		
4	c. \$5,001 - \$25,000	209	40	19.1%	\$	2,121,511	\$	600,279	28.3%	239	37	15.5%	\$	2,477,181	\$	584,227	23.6%		
4	d. \$25,001 - \$100,000 e. \$100,001 - \$1,000,000	54 21	6	11.1%	\$ \$	2,479,576 5,493,721	\$ \$	403,443 47,226	16.3% 0.9%	40 21	0		\$ \$	1,414,584 5,138,421	\$ \$	115,836 61,497	8.2% 1.2%		
	f. Over \$1,000,000		0		Ŷ	5,155,721	Ŷ	17,220	0.570		5		Ŷ	5,150,121	Ŷ	01,107	1.270		
	4th District Total	1,795	805	44.8%	\$	11,714,353	\$	1,815,439	15.5%	1,746	717	41.1%	\$	10,517,272	\$	1,428,600	13.6%		
	a. \$1,000 or less	126	98	77.8%	\$	43,141	\$	32,624	75.6%	118	87	73.7%	\$	43,794	\$	32,996	75.3%		
	b. \$1,001 - \$5,000	54	34	63.0%	\$	122,464	\$	95,605	78.1%	72	39	54.2%	\$	176,589	\$	115,527	65.4%		
5	c. \$5,001 - \$25,000	22	8	36.4%	\$	200,931	\$	109,524	54.5%	23	11	47.8%	\$ \$	222,672	\$	120,134	54.0%		
5	d. \$25,001 - \$100,000 e. \$100,001 - \$1,000,000	14 2	7	50.0%	\$ \$	818,456 590,296	\$ \$	444,619 31,426	54.3% 5.3%	1	0		\$ \$	329,420 250,000	\$ \$	22,656 48,728	6.9% 19.5%		
	f. Over \$1,000,000				Ŧ	,	Ŧ	01, 110		_	-		Ŧ		т				
	5th District Total	218	147	67.4%	\$	1,775,288	\$	713,799	40.2%	221	137	62.0%	\$	1,022,475	\$	340,041	33.3%		
	a. \$1,000 or less	108	83	76.9%	\$	42,093	\$	31,356	74.5%	94	72	76.6%	\$	35,484	\$	26,228	73.9%		
	b. \$1,001 - \$5,000	50	33	66.0%	\$	103,745	\$	71,411	68.8%	41	27	65.9%	\$	99,986	\$	71,053	71.1%		
6	c. \$5,001 - \$25,000 d. \$25,001 - \$100,000	18 3	9	50.0%	\$ \$	190,650 130,045	\$ \$	131,058 20,624	68.7% 15.9%	23 4	8	34.8% 25.0%	\$ \$	208,542 209,939	\$ \$	85,834 48,825	41.2% 23.3%		
0	e. \$100,001 - \$1,000,000	3	0		\$	410,478	\$	156,898	38.2%			25.070	Ŷ	205,555	Ŷ	40,025	23.370		
	f. Over \$1,000,000																		
	6th District Total	182	125	68.7%	\$	877,011	\$	411,346	46.9%	162	108	66.7%	\$	553,951	\$	231,938	41.9%		
	a. \$1,000 or less	125	82	65.6%	\$	41,864	\$	26,387	63.0%	125	74	59.2%	\$	44,498	\$	27,311	61.4%		
	b. \$1,001 - \$5,000	59	34	57.6%	\$	135,483	\$	79,300	58.5%	44	22	50.0%	\$	97,653	\$	55,203	56.5%		
7	c. \$5,001 - \$25,000 d. \$25,001 - \$100,000	18	10 0	55.6%	\$ \$	193,835 88,996	\$ \$	144,330 2,027	74.5% 2.3%	21 5	6	28.6%	\$ \$	233,099 283,642	\$ \$	60,932 44,025	26.1% 15.5%		
,	e. \$100,001 - \$1,000,000	2	0		\$	336,160	\$	29,011	8.6%	1	0		\$	393,110	\$	7,066	1.8%		
	f. Over \$1,000,000																		
	7th District Total	206	126	61.2%	\$	796,338	\$	281,054	35.3%	196	102	52.0%	\$	1,052,003	\$	194,537	18.5%		
	a. \$1,000 or less	472	332	70.3%	\$	160,308		114,679	71.5%	405	262	64.7%	\$	147,530	\$	100,179	67.9%		
	b. \$1,001 - \$5,000 c. \$5,001 - \$25,000	177 74	92 22	52.0% 29.7%	\$ \$	415,541 712,083		228,223 250,896	54.9% 35.2%	183 71	96 20	52.5% 28.2%	\$ \$	428,360 739,021	\$ \$	260,993 270,747	60.9% 36.6%		
8	d. \$25,001 - \$100,000	15	1	6.7%	ې \$	826,488		79,741	9.6%	13	4	30.8%	\$ \$	602,894	ې \$	236,981	39.3%		
Ĭ	e. \$100,001 - \$1,000,000	5	0		\$	2,152,370	\$	145,145	6.7%	13	0		\$	179,102		115,995	64.8%		
1	f. Over \$1,000,000	1	0		\$	3,755,332		-		2	0		\$	6,276,718		-			
<u> </u>				60.1%	\$	8,022,122	\$	818,684	10.2%	675	382	56.6%	\$	8,373,625	\$	984,896	11.8%		
1	8th District Total	744	447				_								\$	20,684	76.8%		
	8th District Total a. \$1,000 or less	744 61	42	68.9%	\$	26,145		17,123	65.5%	73	57	78.1%	\$	26,940					
	8th District Total a. \$1,000 or less b. \$1,001 - \$5,000	744 61 44	42 23	68.9% 52.3%	\$	94,605	\$	61,219	64.7%	45	24	53.3%	\$	99,495	\$	53,774	54.0%		
9	8th District Total a. \$1,000 or less b. \$1,001 - \$5,000 c. \$5,001 - \$25,000	744 61 44 26	42 23 6	68.9%	\$ \$		\$ \$	61,219 56,598	64.7% 22.2%	45 22	24 7		\$ \$	99,495 199,808	\$ \$	53,774 90,300	54.0% 45.2%		
9	Bth District Total a. \$1,000 or less b. \$1,001 - \$5,000 c. \$5,001 - \$25,000 d. \$25,001 - \$100,000 e. \$100,001 - \$1,000,000	744 61 44	42 23	68.9% 52.3%	\$	94,605 254,910	\$ \$ \$	61,219	64.7%	45	24	53.3%	\$	99,495 199,808 221,735 363,782	\$ \$ \$	53,774	54.0%		
9	Bth District Total a. \$1,000 or less b. \$1,001 - \$5,000 c. \$5,001 - \$25,000 d. \$25,001 - \$100,000 e. \$100,000 - \$1,000,000 f. Over \$1,000,000	744 61 44 26 3 1	42 23 6 0 0	68.9% 52.3% 23.1%	\$ \$ \$	94,605 254,910 146,608 136,991	\$ \$ \$	61,219 56,598 10,804 3,389	64.7% 22.2% 7.4% 2.5%	45 22 4 2 1	24 7 0 0	53.3% 31.8%	\$ \$ \$ \$	99,495 199,808 221,735 363,782 1,576,976	\$ \$ \$ \$	53,774 90,300 2,366 11,001 142	54.0% 45.2% 1.1% 3.0% 0.0%		
9	Bth District Total a. \$1,000 or less b. \$1,001 - \$5,000 c. \$5,000 - \$25,000 d. \$25,001 - \$100,000 e. \$100,001 - \$1,000,000 f. Over \$1,000,000 9th District Total	744 61 44 26 3 1 1 135	42 23 6 0 0 71	68.9% 52.3%	\$ \$ \$	94,605 254,910 146,608 136,991 659,258	\$ \$ \$ \$	61,219 56,598 10,804 3,389 149,133	64.7% 22.2% 7.4%	45 22 4 2 1 147	24 7 0 0 0 88	53.3% 31.8% 59.9%	\$ \$ \$	99,495 199,808 221,735 363,782 1,576,976 2,488,734	\$ \$ \$	53,774 90,300 2,366 11,001	54.0% 45.2% 1.1% 3.0%		
9	Bth District Total a. \$1,000 or less b. \$1,001 - \$5,000 c. \$5,001 - \$25,000 d. \$25,001 - \$100,000 e. \$100,001 - \$1,000,000 f. Over \$1,000,000 9th District Total a. \$1,000 or less	744 61 44 26 3 1 1 135 193	42 23 6 0 0 71 106	68.9% 52.3% 23.1% 52.6% 54.9%	\$ \$ \$ \$ \$	94,605 254,910 146,608 136,991 659,258 655,599	\$ \$ \$ \$ \$	61,219 56,598 10,804 3,389 149,133 41,384	64.7% 22.2% 7.4% 2.5% 22.6% 63.1%	45 22 4 2 1 147 230	24 7 0 0 0 88 121	53.3% 31.8% 59.9% 52.6%	\$ \$ \$ \$ \$	99,495 199,808 221,735 363,782 1,576,976 2,488,734 80,539	\$ \$ \$ \$ \$ \$	53,774 90,300 2,366 11,001 142 178,267 45,146	54.0% 45.2% 1.1% 3.0% 0.0% 7.2% 56.1%		
9	Bth District Total a. \$1,000 or less b. \$1,001 - \$5,000 c. \$5,001 - \$50,000 d. \$25,001 - \$10,000 e. \$100,001 - \$1,000,000 f. Over \$1,000,000 ght District Total a. \$1,000 or less b. \$1,001 - \$5,000	744 61 44 26 3 1 1 135 193 93	42 23 6 0 71 106 36	68.9% 52.3% 23.1% 52.6% 54.9% 38.7%	\$ \$ \$ \$ \$ \$	94,605 254,910 146,608 136,991 659,258 65,599 239,334	\$ \$ \$ \$ \$ \$	61,219 56,598 10,804 3,389 149,133 41,384 113,150	64.7% 22.2% 7.4% 2.5% 22.6% 63.1% 47.3%	45 22 4 2 1 147 230 115	24 7 0 0 88 121 40	53.3% 31.8% 59.9% 52.6% 34.8%	\$ \$ \$ \$ \$ \$ \$ \$ \$ \$ \$ \$ \$ \$ \$ \$ \$ \$ \$	99,495 199,808 221,735 363,782 1,576,976 2,488,734 80,539 280,309	\$ \$ \$ \$ \$ \$ \$ \$ \$ \$ \$ \$ \$ \$	53,774 90,300 2,366 11,001 142 178,267 45,146 101,896	54.0% 45.2% 1.1% 3.0% 0.0% 7.2% 56.1% 36.4%		
9	Bth District Total a. \$1,000 or less b. \$1,001 - \$5,000 c. \$5,001 - \$25,000 d. \$25,001 - \$100,000 e. \$100,001 - \$1,000,000 f. Over \$1,000,000 9th District Total a. \$1,000 or less	744 61 44 26 3 1 1 135 193	42 23 6 0 0 71 106	68.9% 52.3% 23.1% 52.6% 54.9%	\$ \$ \$ \$ \$	94,605 254,910 146,608 136,991 659,258 655,599	\$ \$ \$ \$ \$ \$ \$ \$	61,219 56,598 10,804 3,389 149,133 41,384	64.7% 22.2% 7.4% 2.5% 22.6% 63.1%	45 22 4 2 1 147 230	24 7 0 0 0 88 121	53.3% 31.8% 59.9% 52.6%	\$ \$ \$ \$ \$	99,495 199,808 221,735 363,782 1,576,976 2,488,734 80,539	\$ \$ \$ \$ \$ \$ \$ \$ \$ \$ \$ \$ \$ \$ \$ \$ \$ \$ \$	53,774 90,300 2,366 11,001 142 178,267 45,146	54.0% 45.2% 1.1% 3.0% 0.0% 7.2% 56.1%		
	Bth District Total a. \$1,000 or less b. \$1,001 - \$5,000 c. \$5,001 - \$50,000 c. \$25,001 - \$10,000 e. \$10,001 - \$1,000,000 f. Over \$1,000,000 ght District Total a. \$1,000 or less b. \$1,001 - \$5,000 c. \$5,001 - \$25,000 d. \$2,000 or less b. \$1,001 - \$5,000 c. \$5,001 - \$25,000 d. \$25,001 - \$100,000 e. \$100,001 - \$1,000,000	744 61 44 26 3 1 1 135 193 93 37 3 3 3 3	42 23 6 0 0 71 71 106 36 8 0 0	68.9% 52.3% 23.1% 52.6% 54.9% 38.7%	\$ \$ \$ \$ \$ \$ \$ \$ \$ \$ \$ \$ \$ \$ \$ \$ \$ \$ \$	94,605 254,910 146,608 136,991 659,258 65,599 239,334 440,311 156,236 682,288	\$ \$ \$ \$ \$ \$ \$ \$ \$	61,219 56,598 10,804 3,389 149,133 41,384 113,150 139,763 31,697 48,532	64.7% 22.2% 7.4% 2.5% 22.6% 63.1% 47.3% 31.7% 20.3% 7.1%	45 22 4 2 1 147 230 115 45	24 7 0 0 88 121 40 4	53.3% 31.8% 59.9% 52.6% 34.8%	\$ \$ \$ \$ \$ \$ \$ \$ \$ \$ \$ \$ \$ \$ \$ \$ \$ \$ \$	99,495 199,808 221,735 363,782 1,576,976 2,488,734 80,539 280,309 482,156	\$ \$ \$ \$ \$ \$ \$ \$ \$ \$ \$ \$ \$ \$ \$ \$ \$ \$ \$	53,774 90,300 2,366 11,001 142 178,267 45,146 101,896 78,711	54.0% 45.2% 1.1% 3.0% 0.0% 7.2% 56.1% 36.4% 16.3%		
	Bith District Total a. \$1,000 or less b. \$1,001 - \$5,000 c. \$5,001 - \$25,000 c. \$5,001 - \$25,000 c. \$25,001 - \$100,000 c. \$25,001 - \$100,000 c. \$000,000 9th District Total a. \$1,000 or less b. \$1,000 - \$55,000 c. \$5,001 - \$55,000 c. \$5,001 - \$25,000 c. \$5,001 - \$25,000 c. \$5,000 - \$25,000 c. \$100,000 c. \$100,001 - \$1,000,000 c. \$100,001 - \$1,000,000	744 61 44 26 3 1 1 135 193 93 93 37 3 3 3 1	42 23 6 0 0 71 106 36 8 0 0 0	68.9% 52.3% 23.1% 52.6% 54.9% 38.7% 21.6%	\$ \$ \$ \$ \$ \$ \$ \$ \$ \$ \$ \$ \$ \$ \$ \$ \$ \$ \$	94,605 254,910 146,608 136,991 659,258 65,599 239,334 440,311 156,236 682,288 1,262,496	\$ \$ \$ \$ \$ \$ \$ \$ \$ \$ \$ \$ \$ \$ \$ \$ \$ \$ \$	61,219 56,598 10,804 3,389 149,133 41,384 113,150 139,763 31,697 48,532 12,875	64.7% 22.2% 7.4% 2.5% 22.6% 63.1% 47.3% 31.7% 20.3% 7.1% 1.0%	45 22 4 1 147 230 115 45 4 4	24 7 0 0 88 121 40 4 0	53.3% 31.8% 59.9% 52.6% 34.8% 8.9%	\$ \$ \$ \$ \$ \$ \$ \$ \$ \$ \$ \$ \$ \$ \$ \$ \$ \$	99,495 199,808 221,735 363,782 1,576,976 2,488,734 80,539 280,309 482,156 131,224	\$ \$ \$ \$ \$ \$ \$ \$ \$ \$ \$ \$ \$ \$ \$ \$ \$ \$ \$	53,774 90,300 2,366 11,001 142 178,267 45,146 101,896 78,711 10,099	54.0% 45.2% 1.1% 3.0% 0.0% 7.2% 56.1% 36.4% 16.3% 7.7%		
	Bith District Total a. \$1,000 or less b. \$1,001 - \$5,000 c. \$5,001 - \$25,000 c. \$5,001 - \$25,000 c. \$5,001 - \$100,000 c. \$100,001 - \$1,000,000 9th District Total a. \$1,000 or less b. \$1,000 - \$5,000 c. \$5,001 - \$5,000 c. \$5,001 - \$25,000 c. \$5,001 - \$25,000 c. \$5,001 - \$25,000 c. \$100,001 - \$100,000 f. Over \$1,000,000 100th District Total	744 61 44 26 3 1 135 193 93 37 3 3 3 3 1 330	42 23 6 0 0 71 106 36 8 0 0 0 0 0 150	68.9% 52.3% 23.1% 52.6% 54.9% 38.7% 21.6% 45.5%	\$ \$ \$ \$ \$ \$ \$ \$ \$ \$ \$ \$ \$ \$ \$ \$ \$ \$ \$	94,605 254,910 146,608 136,991 659,258 65,599 239,334 440,311 156,236 682,288 1,262,496 2,846,263	\$ \$ \$ \$ \$ \$ \$ \$ \$ \$ \$ \$ \$ \$ \$ \$ \$ \$ \$	61,219 56,598 10,804 3,389 149,133 41,384 113,150 139,763 31,697 48,532 12,875 387,402	64.7% 22.2% 7.4% 2.5% 63.1% 47.3% 31.7% 20.3% 7.1% 1.0% 13.6%	45 22 4 2 1 147 230 115 45 4 45 4 394	24 7 0 0 88 121 40 4 0 165	53.3% 31.8% 59.9% 52.6% 34.8% 8.9% 41.9%	\$ \$ \$ \$ \$ \$ \$ \$ \$ \$ \$ \$ \$ \$ \$ \$ \$ \$ \$	99,495 199,808 221,735 363,782 1,576,976 2,488,734 80,539 280,309 482,156 131,224 974,228	\$ \$ \$ \$ \$ \$ \$ \$ \$ \$ \$ \$ \$ \$ \$ \$ \$ \$ \$	53,774 90,300 2,366 11,001 142 178,267 45,146 101,896 78,711 10,099 235,852	54.0% 45.2% 1.1% 3.0% 0.0% 7.2% 56.1% 36.4% 16.3% 7.7% 24.2%		
	Bth District Total a. \$1,000 or less b. \$1,001 - \$5,000 c. \$5,001 - \$25,000 d. \$25,001 - \$100,000 e. \$100,001 - \$1,000,000 f. Over \$1,000,000 9th District Total a. \$1,001 - \$5,000 c. \$5,001 - \$25,000 d. \$25,001 - \$100,000 f. Over \$1,000,000 g. \$1,001 - \$5,000 c. \$5,001 - \$100,000 e. \$1,000,001 - \$1,000,000 f. Over \$1,000,000 10th District Total a. \$1,000 or less	744 61 44 26 3 3 1 1 33 3 3 7 3 3 3 1 330 215	42 23 6 0 71 106 36 8 0 0 0 0 150 159	68.9% 52.3% 23.1% 52.6% 54.9% 38.7% 21.6% 45.5% 74.0%	\$ \$ \$ \$ \$ \$ \$ \$ \$ \$ \$ \$ \$ \$ \$ \$ \$ \$ \$	94,605 254,910 146,608 136,991 659,258 65,599 239,334 440,311 156,236 682,288 1,262,496 2,846,263 58,253	\$ \$ \$ \$ \$ \$ \$ \$ \$ \$ \$ \$ \$ \$ \$ \$ \$ \$ \$	61,219 56,598 10,804 3,389 149,133 41,384 113,150 139,763 31,697 48,532 12,875 387,402 41,411	64.7% 22.2% 7.4% 2.5% 63.1% 47.3% 31.7% 20.3% 7.1% 1.0% 13.6% 71.1%	45 22 4 1 147 230 115 45 4 5 4 5 4 5 200	24 7 0 0 88 121 40 4 0 165 140	53.3% 31.8% 59.9% 52.6% 34.8% 8.9% 41.9% 70.0%	\$ \$ \$ \$ \$ \$ \$ \$ \$ \$ \$ \$ \$ \$ \$ \$ \$ \$ \$	99,495 199,808 221,735 363,782 1,576,976 2,488,734 80,539 280,309 482,156 131,224 974,228 55,539	\$ \$ \$ \$ \$ \$ \$ \$ \$ \$ \$ \$ \$ \$ \$ \$ \$ \$ \$	53,774 90,300 2,366 11,001 142 178,267 45,146 101,896 78,711 10,099 235,852 40,301	54.0% 45.2% 1.1% 3.0% 0.0% 7.2% 56.1% 36.4% 16.3% 7.7% 24.2% 72.6%		
	Bth District Total a. \$1,000 or less b. \$1,001 - \$5,000 c. \$5,001 - \$25,000 d. \$25,001 - \$100,000 e. \$100,001 - \$1,000,000 f. Over \$1,000,000 9th District Total a. \$1,000 or less b. \$1,001 - \$5,000 c. \$5,001 - \$25,000 c. \$5,001 - \$25,000 c. \$25,001 - \$25,000 d. \$25,001 - \$25,000 c. \$25,001 - \$25,000 d. \$25,001 - \$25,000 d. \$25,001 - \$25,000 c. \$5,000,000 IOth District Total a. \$1,000,000 b. \$1,001 - \$1,000,000 b. \$1,001 - \$1,000,000 b. \$1,001 - \$1,000,000 b. \$1,001 - \$5,000	744 61 44 26 3 1 1 33 93 37 33 3 3 3 3 3 3 3 3 3 3 3 3 3 3	42 23 6 0 0 71 106 36 8 0 0 0 0 150 159 38	68.9% 52.3% 23.1% 52.6% 54.9% 38.7% 21.6% 45.5% 74.0% 50.7%	\$ \$ \$ \$ \$ \$ \$ \$ \$ \$ \$ \$ \$ \$ \$ \$ \$ \$ \$	94,605 254,910 146,608 65,9258 65,599 239,334 440,311 156,236 682,288 1,262,496 2,846,263 58,253 179,386	\$ \$ \$ \$ \$ \$ \$ \$ \$ \$ \$ \$ \$ \$ \$ \$ \$ \$ \$	61,219 56,598 10,804 3,389 149,133 41,384 113,150 139,763 31,697 48,532 12,875 387,402 41,411 103,962	64.7% 22.2% 7.4% 2.5% 22.6% 63.1% 47.3% 31.7% 20.3% 7.1% 1.0% 13.6% 71.1% 58.0%	45 22 4 1 147 230 115 45 4 4 394 200 57	24 7 0 0 88 121 40 4 0 165 140 21	53.3% 31.8% 59.9% 52.6% 34.8% 8.9% 41.9% 70.0% 36.8%	\$ \$ \$ \$ \$ \$ \$ \$ \$ \$ \$ \$ \$ \$ \$ \$ \$ \$ \$	99,495 199,808 221,735 363,782 1,576,976 2,488,734 80,539 280,309 482,156 131,224 974,228 55,539 131,799	\$ \$ \$ \$ \$ \$ \$ \$ \$ \$ \$ \$ \$ \$ \$ \$ \$ \$ \$	53,774 90,300 2,366 11,001 142 178,267 45,146 101,896 78,711 10,099 235,852 40,301 59,977	54.0% 45.2% 1.1% 3.0% 0.0% 7.2% 56.1% 36.4% 16.3% 7.7% 24.2% 72.6% 45.5%		
	Bth District Total a. \$1,000 or less b. \$1,001 - \$5,000 c. \$5,001 - \$25,000 d. \$25,001 - \$100,000 e. \$100,001 - \$1,000,000 f. Over \$1,000,000 9th District Total a. \$1,001 - \$5,000 c. \$5,001 - \$25,000 d. \$25,001 - \$100,000 f. Over \$1,000,000 g. \$1,001 - \$5,000 c. \$5,001 - \$100,000 e. \$1,000,001 - \$1,000,000 f. Over \$1,000,000 10th District Total a. \$1,000 or less	744 61 44 26 3 3 1 1 33 3 7 3 3 3 1 330 215	42 23 6 0 71 106 36 8 0 0 0 0 150 159	68.9% 52.3% 23.1% 52.6% 54.9% 38.7% 21.6% 45.5% 74.0%	\$ \$ \$ \$ \$ \$ \$ \$ \$ \$ \$ \$ \$ \$ \$ \$ \$ \$ \$	94,605 254,910 146,608 136,991 659,258 65,599 239,334 440,311 156,236 682,288 1,262,496 2,846,263 58,253	\$ \$ \$ \$ \$ \$ \$ \$ \$ \$ \$ \$ \$ \$ \$ \$ \$ \$ \$	61,219 56,598 10,804 3,389 149,133 41,384 113,150 139,763 31,697 48,532 12,875 387,402 41,411	64.7% 22.2% 7.4% 2.5% 63.1% 47.3% 31.7% 20.3% 7.1% 1.0% 13.6% 71.1%	45 22 4 1 147 230 115 45 4 5 4 5 4 5 200	24 7 0 0 88 121 40 4 0 165 140	53.3% 31.8% 59.9% 52.6% 34.8% 8.9% 41.9% 70.0%	\$ \$ \$ \$ \$ \$ \$ \$ \$ \$ \$ \$ \$ \$ \$ \$ \$ \$ \$	99,495 199,808 221,735 363,782 1,576,976 2,488,734 80,539 280,309 482,156 131,224 974,228 55,539	\$ \$ \$ \$ \$ \$ \$ \$ \$ \$ \$ \$ \$ \$ \$ \$ \$ \$ \$	53,774 90,300 2,366 11,001 142 178,267 45,146 101,896 78,711 10,099 235,852 40,301	54.0% 45.2% 1.1% 3.0% 0.0% 7.2% 56.1% 36.4% 16.3% 7.7% 24.2% 72.6%		
10	Bth District Total a. \$1,000 or less b. \$1,001 - \$5,000 c. \$5,001 - \$25,000 d. \$25,001 - \$100,000 e. \$100,001 - \$1,000,000 f. Over \$1,000,000 9th District Total a. \$1,000 or less b. \$1,001 - \$5,000 c. \$5,001 - \$25,000 d. \$25,001 - \$100,000 e. \$100,001 - \$1,000,000 f. Over \$1,000,000 10th District Total a. \$1,000 or less b. \$1,001 - \$1,000,000 c. \$5,001 - \$1,000,000 10th District Total a. \$1,000 or less b. \$1,001 - \$5,000 c. \$5,001 - \$25,000 d. \$25,001 - \$25,000 c. \$25,001 - \$100,000 c. \$25,001 - \$100,000	744 61 44 26 3 1 1 3 3 3 3 3 3 3 3 3 3 3 3 3 3 3 3	42 23 6 0 0 71 106 36 8 8 0 0 0 0 150 159 38 8	68.9% 52.3% 23.1% 52.6% 54.9% 38.7% 21.6% 45.5% 45.5% 40.0%	\$ \$ \$ \$ \$ \$ \$ \$ \$ \$ \$ \$ \$ \$ \$ \$ \$ \$ \$	94,605 254,910 146,608 136,991 659,258 65,599 239,334 440,311 156,236 682,288 1,262,496 2,846,263 58,253 179,386 155,573	\$ \$ \$ \$ \$ \$ \$ \$ \$ \$ \$ \$ \$ \$ \$ \$ \$ \$ \$	61,219 56,598 10,804 3,389 149,133 41,384 113,150 139,763 31,697 48,532 12,875 387,402 41,411 103,962 83,642	64.7% 22.2% 7.4% 2.5% 22.6% 63.1% 47.3% 31.7% 20.3% 7.1% 1.0% 13.6% 71.1% 58.0% 53.8%	45 22 4 2 1 1 147 230 115 45 4 394 200 57 21	24 7 0 0 0 88 121 40 4 0 0 165 140 21 7	53.3% 31.8% 59.9% 52.6% 34.8% 8.9% 41.9% 70.0% 36.8%	\$ \$ \$ \$ \$ \$ \$ \$ \$ \$ \$ \$ \$ \$ \$ \$ \$ \$ \$	99,495 199,808 221,735 363,782 1,576,976 2,488,734 80,539 280,309 482,156 131,224 974,228 55,539 131,799 221,912	\$ \$ \$ \$ \$ \$ \$ \$ \$ \$ \$ \$ \$ \$ \$ \$ \$ \$ \$	53,774 90,300 2,366 11,001 142 178,267 45,146 101,896 78,711 10,896 78,711 235,852 235,852 235,852 40,301 59,977 96,413	54.0% 45.2% 1.1% 3.0% 0.0% 7.2% 56.1% 36.4% 16.3% 7.7% 24.2% 72.6% 45.5% 43.4%		
10	Bth District Total a. \$1,000 or less b. \$1,001 - \$5,000 c. \$5,001 - \$25,000 d. \$25,001 - \$100,000 e. \$100,001 - \$1,000,000 f. Over \$1,000,000 9th District Total a. \$1,000 or less b. \$1,001 - \$5,000 c. \$5,001 - \$25,000 d. \$25,001 - \$100,000 f. Over \$1,000,000 f. Over \$1,000,000 loth District Total a. \$1,000 or less b. \$1,000,000 loth District Total a. \$1,000 or less b. \$1,000,000 loth District Total a. \$1,000 or less b. \$1,001 - \$5,000 c. \$5,001 - \$5,000 c. \$5,001 - \$5,000 c. \$5,001 - \$5,000 c. \$5,000 - \$25,000 c. \$25,001 - \$25,000 c. \$25,001 - \$25,000 c. \$25,001 - \$25,000	744 61 44 266 3 1 135 193 93 37 3 1 330 215 75 20 6	42 23 6 0 0 71 106 36 8 0 0 0 150 159 38 8 8 8 2	68.9% 52.3% 23.1% 52.6% 54.9% 38.7% 21.6% 45.5% 45.5% 40.0%	\$ \$ \$ \$ \$ \$ \$ \$ \$ \$ \$ \$ \$ \$ \$ \$ \$ \$ \$	94,605 254,910 146,608 136,991 659,258 65,599 239,334 440,311 156,236 682,288 1,262,496 2,846,263 58,253 179,386 155,573 223,445	\$ \$ \$ \$ \$ \$ \$ \$ \$ \$ \$ \$ \$ \$ \$ \$ \$ \$ \$	61,219 56,598 10,804 3,389 149,133 41,345 113,150 139,763 31,697 48,552 387,402 41,411 103,962 83,642 83,642 101,546	64.7% 22.2% 7.4% 2.5% 22.6% 63.1% 47.3% 31.7% 20.3% 7.1% 1.0% 13.6% 71.1% 58.0% 53.8% 45.4%	45 22 4 2 1 1 147 230 115 45 4 394 200 57 21	24 7 0 0 0 88 121 40 4 0 0 165 140 21 7	53.3% 31.8% 59.9% 52.6% 34.8% 8.9% 41.9% 70.0% 36.8%	\$ \$ \$ \$ \$ \$ \$ \$ \$ \$ \$ \$ \$ \$ \$ \$ \$ \$ \$	99,495 199,808 221,735 363,782 1,576,976 2,488,734 80,539 280,309 482,156 131,224 974,228 55,539 131,799 221,912	\$ \$ \$ \$ \$ \$ \$ \$ \$ \$ \$ \$ \$ \$ \$ \$ \$ \$ \$	53,774 90,300 2,366 11,001 142 178,267 45,146 101,896 78,711 10,896 78,711 235,852 235,852 235,852 40,301 59,977 96,413	54.0% 45.2% 1.1% 3.0% 0.0% 7.2% 56.1% 36.4% 16.3% 7.7% 24.2% 72.6% 45.5% 43.4%		

Colorado Judicial Department SHOWING EACH YEAR'S ASSESSED TOTAL AND AMOUNTS PAID AS OF SEPTEMBER 9, 2016 (non-joint & several, and excludes interest)

Object Action Action Action Action Action Action Action Action Action Action Action Action Act					FY201	1-12 Sen	iter	nces				FY201	2-13 Se	nte	nces	
120 5000 500 10 8000 10 1000<	District	Assessed Group	Restitution		% Paid in Full	Restitution Asse	essed			Restitution			Restitution As	sessed		% Paid as of Sept. 9, 2016
12.1 15.00.1 20.1 20.1 20.10 1 <th1< th=""> 1</th1<>		a. \$1,000 or less	104	65	62.5%	\$ 36	,706	\$ 22,482	61.2%	105	69	65.7%	\$ 4	0,711	\$ 25,162	61.8%
122 [Sold]. (Sold) 14. Sold Field 15. Sold]. (Sold) 14. Sold Field 15. Sol								1					Ŧ			
Change Control Control <thcontrol< th=""> <thcontrol< th=""> <thco< td=""><td>10</td><td></td><td>25</td><td>9</td><td>36.0%</td><td>\$ 226</td><td>,757</td><td>\$ 113,566</td><td>50.1%</td><td></td><td></td><td>8.3%</td><td></td><td></td><td></td><td></td></thco<></thcontrol<></thcontrol<>	10		25	9	36.0%	\$ 226	,757	\$ 113,566	50.1%			8.3%				
Direct i allow Direct	12															6.1%
100000000 10000000 10000000 10000000 10000000 100000000 100000000 10000000000000 1000000000000000000000000000000000000											-		·	•/•	Ŧ	
EXAMP - CAUM Int Int Int Summer is a strain of the		12th District Total	166	92	55.4%	\$ 344	,959	\$ 183,958	53.3%	180	92	51.1%	\$ 48	8,665	\$ 108,879	22.3%
13.02 15.02 13.02 1 19.02 1 19.02 1 19.02 1 19.02 1 19.02 1 19.02 1 19.02 19.0		a. \$1,000 or less	57	31	54.4%	\$ 20	,407	\$ 11,274	55.2%	63	46	73.0%	\$ 2	4,079	\$ 15,793	65.6%
13 5.85.00.1 1.000 1 0 5.0000 5.00																
Control transmit Control transmit <thcontrol th="" transmit<=""> <thcontrol t<="" td="" transmit<=""><td>13</td><td></td><td></td><td></td><td>33.3%</td><td></td><td></td><td>+ 00/110</td><td></td><td></td><td></td><td>27.3%</td><td></td><td></td><td></td><td></td></thcontrol></thcontrol>	13				33.3%			+ 00/110				27.3%				
Bin Reset Nut 130 64 51.00 121.00 61.00 71 72.00 5 61.00 <th61.00< th=""> <th61.0< td=""><td>10</td><td></td><td></td><td>-</td><td></td><td>· · · ·</td><td>,</td><td>+ 0/010</td><td>0.075</td><td></td><td></td><td></td><td></td><td></td><td></td><td></td></th61.0<></th61.00<>	10			-		· · · ·	,	+ 0/010	0.075							
S1000 via S00 S1 00 via S00 S100																
5100: 5000: <th< td=""><td></td><td></td><td></td><td></td><td></td><td></td><td></td><td></td><td></td><td></td><td></td><td></td><td></td><td></td><td></td><td></td></th<>																
52:00.192:00 12 2 2007.5 5 10:00.2 5 20:00 7 8 10 10.7 5 10:00.0																
144 5.250.0 5.85.00 5																
Internetive	14									2	0			5,900	\$ 22,511	26.2%
International 134 136 73 313,729 513,7										1	0		\$ 13	0,000	\$ 4,424	3.4%
51:000 rss. 302 32 81:300 rss. 51:300 rss			154	116	75.3%	\$ 247	,799	\$ 135,232	54.6%	162	99	61.1%	\$ 52	0,524	\$ 151,917	29.2%
51:00:1:50:00 20 11 50:00 5 20:20 6.5% 13 10 00 5 20:20 6.5% 13 10 00 5 20:20 6.5% 13 10 00 5 00:20 5 00:20 1																
5.508.3 5.008.3 2 0 5.778.4 5.778.4 5.478.6 5.478.7 5.478.6 5.478.7 5.478.6 5.478.7 <td></td>																
≤ 300.000 1 1 1 1000000000000000000000000000000000000	4 -	c. \$5,001 - \$25,000	2			\$ 37	,802	\$ 287		4			\$ 4	7,846	\$ 40,975	
IDent Station IDent Station IDENT Statistics	15									2	1	50.0%	Ş 5	5,705	\$	52.1%
4.1000 e ten. 64. 33 5.100 k fs. 17.10 k			1	1	100.076	<i>y</i> 152	,215	<i>Ş</i> 152,215	100.070							
51,001 52,000 70 11 44.85 5 7,764.6 5 34,868 44.95.8 13 6 4 21,118 5 51,178 5 1,1270 1,270 <th< td=""><td></td><td></td><td>126</td><td>95</td><td>75.4%</td><td>\$ 341</td><td>,792</td><td>\$ 283,431</td><td>82.9%</td><td>103</td><td>78</td><td>75.7%</td><td>\$ 15</td><td>1,374</td><td>\$ 104,381</td><td>69.0%</td></th<>			126	95	75.4%	\$ 341	,792	\$ 283,431	82.9%	103	78	75.7%	\$ 15	1,374	\$ 104,381	69.0%
6 5 0 2 2 2 2 2 7 6 3 2 3 13 14 6 4 8 9 7 5 4 4 5 2 2 0 8 9 15		a. \$1,000 or less	64	33	51.6%	\$ 17	,126	\$ 8,385	49.0%	57	28		\$ 1	7,325	\$ 10,289	59.4%
16 ± 35,001 ± 10,000 ± ± 10,001 ± ± 0,001 ± ± 0,000 ± ± 10,000 ± ± 10,000 ± ± 10,000 ± ± 10,000 ± ± 10,000 ± ± 10,000 ± ± 10,000 ± ± 10,000 ± ± 10,000 ± ± 10,000 ± ± 10,000 ± ± 10,000 ± ± 10,000 ± ± 10,000 ± ± 10,000 ± ± 10,000 ± ± 10,000 ± ± 10,000 ± 10,000 ± ± 10,000 ± ± 10,000 ± ± 10,0000 ± 10,0000																
a siloanis-siloanon i	16				22.2%							46.2%		1		
ieto Beneti Stead job 46 45.35 j 33.511 j 7.2031 7.205 55. 33.384 j 37.318 j	10		7	0		ý 105	,001	<i>Ş 5,75</i> 2	5.470							
54.000 r/ss: 986 412 702% 5 233.46 5 233.46 5 233.46 5 233.46 5 233.46 5 233.46 5 233.46 5 233.46 5 233.56 5 233.56 5 233.56 5 233.56 5 233.56 100 26 240.56 233.56 101 111 15 101.17 240.35 138.18 11 11 15 101.12 138.18 110 111 111 15 101.12 138.18 101.12 138.18 101.12 138.18 101.12 138.18 997.88 138.18 997.88 1398.13 997.88 1398.13 997.88 1398.13 997.88 1397.46 997.88 1397.46 997.88 1397.46 997.88 1397.46 997.88 1397.46 997.88 1397.46 997.88 1397.46 1397.46 1397.46 1397.46 1397.46 1397.46 1397.46 1397.46 1397.46 1397.46 1																
b. 51,001 55,000 311 171 55,001 5 79,894 5 45,468 6,166 292 154 46,88 5 27,235 5 395,755 52,99 177 55,000 115 2 113,95 6 44,640 5 126,400 113,95 144 3 124,85 5 99,754 5 146,107 144 3 124,85 5 99,754 5 146,107 144 3 124,85 5 99,754 5 146,107 143 124,85 5 146,107 147,145 146,10 113,116 146,116		16th District Total	106	48	45.3%	\$ 335	,511		21.5%	91	38	41.8%				27.4%
17 5.5001 5.5000 115 33 28.7% 5 1.298,565 5 497,686 35.2% 106 26 24.5% 5 1014,621 5 1014,721 5 1014,721 5 1014,721 5 1014,721 5 1014,721 5 1014,721 5 1014,721 5 1014,721 5 1014,721 5 1014,721 5 1014,721 1014,721 1014,721 1014,721 1014,721 1014,721 1014,721 1014,721 1014,721 1014,721 1014,721 1014,721 1014,721 1014,72						Ŧ ====										
17 6 523:001 - 5100,000 15 2 133 3 21,4% 5 597,7% 5 14 3 21,4% 5 597,7% 5 140,177 249% 1 111% 5 100,000 10																
Lover \$1,000.000 Low 4 0 \$ 5,124.662 4 7,691 0.078 Iter behind total 103 618 53.84,708 5 2,240.03 5 124.466 70.38 53.84.588	17															
Prin basini Total 1.033 618 93.84 3.344,708 5 1.242,877 1.242,878 1.242,878 1.324,278 1.324,278 1.324,278 1.324,278 1.324,278 1.324,278 1.324,278 1.324,278 1.324,278 1.324,278 1.324,278 1.324,278 1.324,278 1.324,278 1.324,278 1.324,378 1.324,378 1.324,378 1.324,378 1.324,378 1.324,378 1.324,378 1.324,378 1.324,378 1.324,378 1.324,378 1.324,378 1.324,378 1.324,378 1.324,378 1.324,378 1.324,378 1.333,338 1.324,378 1.324,378 1.333,338 1.324,378 1.324,378 1.324,378 1.324,378 1.334,338 1.324,378 1.334,338 1.324,378 1.334,338 1.324,378 1.334,338 1.324,378 1.334,338 1.324,378 1.334,338 1.324,378 1.334,378 1.323,378 1.324,378 1.334,348 1.324,378 1.334,348 1.324,378 1.334,378 1.332,378 1.334,378 1.332,378 1.332,378 1.332,378 1.332,378 1.332,378 <td></td> <td></td> <td>6</td> <td>0</td> <td></td> <td>\$ 880</td> <td>,763</td> <td>\$ 31,557</td> <td>3.6%</td> <td></td> <td></td> <td>11.1%</td> <td></td> <td></td> <td></td> <td></td>			6	0		\$ 880	,763	\$ 31,557	3.6%			11.1%				
a 51.000 or less 702 489 60.7% 5 248.021 5 174.466 70.3% 721 467 64.8% 5 200.21 5 167.107 64.8% 5 200.21 5 167.107 64.8% 5 302.2 184 453.8 5 304.828 5 313.8% 304.2 184 453.8 5 304.828 5 313.8% 313.8% 304.2 185.8 304.828 133.8% 314.8% <td></td> <td></td> <td>1 022</td> <td>619</td> <td>E0 9%</td> <td>¢ 2 9/1</td> <td>709</td> <td>¢ 1 7/7 997</td> <td>22 /%</td> <td></td> <td></td> <td>E1 9%</td> <td>,</td> <td></td> <td></td> <td></td>			1 022	619	E0 9%	¢ 2 9/1	709	¢ 1 7/7 997	22 /%			E1 9%	,			
18 5:001 - 5:000 361 388 5:21% 5:3% 392 194 49.5% 5 999.6% 5:35:560 5:35:560 5:35:560 5:35:560 5:35:560 5:35:560 5:35:560 5:35:560 5:35:560 5:35:560 5:35:560 5:35:560 5:35:560 7:37:5 3:21:407 7:7% 16 1 5:35:560 7:37:5 3:21:407 7:7% 16 1 5:35:560 2:4:44 0:8:35:568 2:4:47 0:6:35:560 3:4:4:408 8:30 3:35:568 3:32:32:30 0:6:35:550 3:32:32:30 0:6:35:550 3:32:32:30 3:32:32:30 3:32:32:30 3:32:32:30 3:32:33:33:33 4:36:37 3:32:33:33 4:36:37 3:32:33:33 4:36:37 3:32:33:33 4:36:37 3:32:33:33 4:36:35:30 3:32:33:33:33 4:36:37 3:32:32:30 3:32:33:33:33 4:36:37 3:32:32:30 4:36:33 4:35:33:33:33:33 4:36:33 4:35:33:33:33:33:33:33:33:33:33:33:33:33:																
18 C_SS_001 179 82 45.8% 5 1.68,2742 5 92,107 51.7% 174 52 29.9% 5 1.924,399 5 7.43,523 38.0% 1.0 1.0 6.7% 5 4.174,577 5 321,407 7.7% 16 1 6.5% 5 4.124,577 5 2.1447 7.7% 16 1 6.5% 5 4.124,577 5 2.144 7.7% 16 1 6.5% 5 4.124,577 5 2.144 7.7% 16 1 6.5% 5 4.2174 6.7% 5 2.1274 6.7% 5 2.224,371 5 4.2174 6.7% 5 2.2174 6.77 1 3.6% 5 5.2217 6.143 1.339.00 5 5.2217 6.144 6.9% 5 5.7572 5 3.2200 4.26 1 3.30 5 3.274.87 5 3.274.87 5 3.277.85 5 3.290 <td< td=""><td></td><td></td><td></td><td></td><td></td><td></td><td></td><td></td><td></td><td></td><td></td><td></td><td></td><td></td><td></td><td></td></td<>																
E \$100,001 15 1 6.7% S 4.174,577 S 321,407 7.7% 16 1 6.3% 5 4.428,371 S 4.44,08 8.353,281 S 1.386 F 7.07% 2.455 1.47 60.0% S 9.10.05 5.021 5.230,320 1.440,08 8.35 1.417,44 4.50 5 0 1.44,08 8.36 1.440,000 1.17 5.41,470,000 5 1.44,08 8.30 1.428 5.4 4.41,34 2.246,35 1.440,08 8.30 1.440,000 1.21 1.36 4.41,34 2.236,35 1.440,000 1.21 1.38 4.41,34 2.241,34 4.21,34 4.21,34																
Lowr \$1,000,000 1 0 \$1,135,058 \$ - 2 0 \$4,262,271 5 4,242,271 5 4,242,271 5 4,242,271 5 4,242,271 5 6 1,248 721 55.66 5 1,282,071 5 6 2,243,271 5 6 2,243,271 5 6 2,243,271 5 6 2,243,271 5 6 2,243,271 5 6,241,271 5 6 2,243,271 5 6 2,243,271 5 6 2,263,271 5 2,243,271 5 6 2,213,271 5 6 2,213,271 5 6 2,213,271 5 6 2,213,271 5 6 2,213,271 5 6 2,217,213 5 6 2,217,18 5 0 7 1,230,487 5 6 2,217,18 5 0 3,230,487 5 6,233,21 5 1,230,487 7 6,133,314 5 1,230,487 1,200,48 <	18															
IBB District Total J.288 766 9.90,273 § 2.23,273 5 2.23,273 2.40% J.46 721 53,605 § 3.23,63,53 2.72,43 3.23,558 § 2.23,63,533 271,233 5 61,074 70.7% 245 147 60,0% § 5,6222 61,44% 6,55,001 51,000 69 21 30,4% 5 750,073 6 7,74 14 60,0% 5 721,44 5 721,44 5 750,44 5 721,44 5 721,44 750,44 750,44 5 721,44 750,44					6.7%				7.7%			6.3%	· · · · ·			
a 51,000 or less 264 169 64,0% 5 87,277 5 61,244 70.7% 245 147 60,0% 5 91,600 5 56,222 61,4% 19 51,001<-55,000					59.5%				24.0%			53.6%			· · · · · ·	
b 5,1,001 55,000 137 81 51,08 \$ 37,281 \$ 128 53 41.4% \$ 233,695 \$ 137,748 46.9% 19 d 52,001 320,000 9 1 11.1% \$ 433,657 \$ 69,247 15.8% 12 1 8.3% \$ 441,233 \$ 81,343 18.5% 0 0 \$ 1,400,000 1 0 \$ 1,400,000 \$ 1,28% 443 225 44.6% \$ 2,39,497 \$ 1,2808 1.0% 19th District Total 500 272 54.4% \$ 3,08,286 \$ 665,133 21,97 8.33,36 67 16 23,9% 5 7,000 7,5% 9,99 \$ 7,700 7,77 12,4% 3,04,531 \$ 10,37,46 5,333 67 10 13,1% 4,34,431 \$ 22,27,78 8,22,27,78 8,22,27,700 7,700 <th< td=""><td></td><td>a. \$1,000 or less</td><td>264</td><td>169</td><td>64.0%</td><td>\$ 87</td><td>.277</td><td>\$ 61.744</td><td>70.7%</td><td>245</td><td>147</td><td>60.0%</td><td>\$ 9</td><td>1.609</td><td>\$ 56.227</td><td>61.4%</td></th<>		a. \$1,000 or less	264	169	64.0%	\$ 87	.277	\$ 61.744	70.7%	245	147	60.0%	\$ 9	1.609	\$ 56.227	61.4%
19 d. 52x,0015100,000 9 1 11.11% S 438,657 S 6.92,471 15.8% 12 1 8.3% S 441,233 S 81,534 18.5% 19th District Total 500 1 0 S 14,000,000 S 12,008 1.4% F - <td></td> <td></td> <td></td> <td></td> <td></td> <td>\$ 357</td> <td></td> <td></td> <td>54.1%</td> <td></td> <td></td> <td></td> <td>\$ 29</td> <td>3,695</td> <td>\$ 137,748</td> <td>46.9%</td>						\$ 357			54.1%				\$ 29	3,695	\$ 137,748	46.9%
e 5100.001 1 0 5 1,400.000 5 1,400.000 5 1,400.000 5 1,400.000 5 1,400.000 5 1,400.000 5 1,200.47 5 1,2,008 1,000.07 1 0 5 1,400.000 5 1,400.000 5 1,400.000 5 1,230.47 5 0,000.75 5 0,000.75 1,2,008 5 0,000.75 1,2,008 5 0,000.75 1,2,008 5 0,000.75 1,2,008 5 0,000.75 1,333.83 6,22,07.55 33.383 6,7,000 6 4,49.% 5 3,40.00 6 7,700.83 5 2,22,07.5 33.383 6,7 16 2,23.9% 5 7,76.833 5 2,22.59.94 10.11% 5 2,22.59.94 10.11% 5 2,22.59.94 10.11% 5 2,22.59.95 10.22.99.95 10.22.47.55 10.22.48.7 10.35 10.35 10.35 10.35 10.35 10.35 10.35 10.35 10.35	10							+ 011/000								
I. Over 51,000,000 1 0 S 1,400,000 S 21,905 46.83 225 48.6% S 2,935,11 S 000,7395 200 1,500 3200 1,300 95 5,28% S 384,354 S 222,774 58.0% 147 66 44.9% S 340,453 S 170,396 500,00 50,00 11 10.0% 67,763 32,227 33.3% 67 16 23.9% 57,853,3 26,228,759 57,723 12,49% 200 5,5001 5,1001 5,000,000 5 1 20.0% 5 100,007 5 3,228,794 10.1% 5 34,201 5 65,773 71.3% 5 5,216,975 3,221,974 10.0% 5 34,201 5 5,001 5,001 5,000 100	19		g	1	11.1%	\$ 438	,657	\$ 69,247	15.8%			8.3%				
20 a. \$1,000 or less 373 226 63.3% \$ 135,594 \$ 83,393 61.5% 300 179 59.7% \$ 99,199 \$ 67,400 67.9% 20 b. \$1,001.55,000 180 95 52.8% \$ 89,762 \$ 222,774 \$8.0% 147 66 44.9% \$ 340,435 \$ 170,396 \$50,092 37.7% c. \$5,001.525,000 61 14 23.0% \$ 67,862 \$ 229,075 33.3% 67 16 23.9% \$ 77,683 \$ 209,922 37.7% c. \$5,001.525,000 5 1 20.0% \$ 1,807,420 \$ 209,055 16.0% 7 0 1 \$ 21,287,59 222,597.93 3.225 0.3% c. \$00,000 5 1 20.0% \$ 1,807,420 \$ 209,055 16.0% 7 0 1 \$ 228,795 \$ 228,796 122,87 \$ 1,205,607 3.325 0.3% 2000 or less 234 424 7,245 \$ 1,002,602 29,77 \$ 83.428,608 47,118 \$ 343,2			1	0		\$ 1,400	,000,	\$ 19,085	1.4%					·		
b 5.1001 180 95 5.28% 5 384.354 5 222,774 58.0% 147 66 44.9% 5 340,453 5 710,396 500,002 c 55,001 525,000 61 14 23.0% 5 687,862 5 229,075 33.3% 67 16 23.9% 5 716,853 5 209,222 37.7% d.525,001 5100,000 5 1 20.0% 5 10.0% 7 0 \$ 2,28,793 \$ 225,994 10.1% Cover \$1,000,000 0 - - - 1 0 \$ 1,085,667 \$ 3,23,203 5 3,48,904 \$ 1,007,609 29.9% 531 262 49.3% \$ 4,863,133 \$ 784,600 16.43 201 55,000 149 79 53.00% \$ 34.043 \$ 10.06,65 5 32.93 16.1.0% 138 65		19th District Total	500	272	54.4%	\$ 3,038	,286	\$ 665,193	21.9%	463	225	48.6%	\$ 2,93	4,511	\$ 607,810	20.7%
20 6:55,00:-525,000 61 14 23,0% 5 67 16 23,9% 5 716,833 5 269,922 37,7% d:52,001:51,000,000 5 1 20,0% 5 1,007,420 5 200,333 47,7% 9 1 11.1% 5 384,201 5 225,994 10.1% r. Ourb birtic Total 68 349 55.6% \$ 3,439,043 \$ 1,007,609 29,9% 531 427,075 \$ 3,225 0,3% 210 birtic Total 68 49 55.6% \$ 3,439,043 \$ 1,007,609 29,9% 531 42,834 \$ 24,863,133 784,600 16.1% 138 65 47,1% \$ 344,853 228,442 35.5% 52 9 17,3% 384,514 \$ 191,484 55.7% 132,725 13,736 344,163 16.0% 138 65 47,1% 344,544 \$ 191,484 55.737 13,3%																
20 d.525.001 - \$100,000 9 3 33.3% \$ 423,814 \$ 202,313 47.7% 9 1 11.1% \$ 384,201 \$ 47.752 12.4% e. \$100,001 - \$1,000,000 5 1 20.0% \$ 1,807,401 \$ 290,055 16.0% 7 0 \$ 2,236,759 \$ 225,934 10.1% c/w ef \$1,000,000 - 1 0 - \$ 2,236,759 \$ 225,034 10.1% 20th District Total 628 349 55.6% \$ 3,439,043 \$ 1,027,609 29.9% 531 262 49.3% \$ 4,863,133 \$ 784,600 16.1% 210 55,000 149 79 53.0% \$ 341,803 \$ 208,590 61.0% 138 65 47.1% \$ 343,244 \$ 131,444 52.713 5 152,731 5 152,731 5 152,731 5 152,731 5 152,733 5 223,738 5 223,738 5 223,738 5 223,738 5 233,738 5 152,732 5 344,445 5 13,444 5 53,773 5 112,200,01 5 112,720,01 5 112,724 1.0% <td></td>																
f.Over \$1,000,000	20															12.4%
20th District Total 628 349 55.6% \$ 3,439,043 \$ 1,027,609 29.9% 531 262 49.3% \$ 4,863,133 \$ 784,690 16.1% 201 5,1000 or less 294 224 76.2% \$ 103,408 \$ 80,469 77.8% 283 192 67.8% \$ 92,017 \$ 65,573 71.3% 5,510.01 - 55,000 149 79 53.0% \$ 341,803 \$ 208,590 61.0% 138 65 47.1% \$ 343,544 \$ 191,484 55.7% \$ 525,017 \$ 525,017 \$ 5100,173 \$ 515,737 \$ 113,737 \$ 525,173 \$ 113,737 \$ 525,173 \$ 113,737 \$ 525,173 \$ 113,737 \$ 515,737 \$ 113,737 \$ 512,737 \$ 114,1% 7 0 \$ 283,388 \$ 47,163 16.6% c, \$100,000 3 0 \$ 1,200,149 \$ 26,191 2.2% 1 0 \$ 1,272,000 \$ 1,724 1.0% c, \$100,000 3 3 0 \$ 2,559,257 \$ 581,655 22.7% 481 266 <td></td> <td></td> <td>5</td> <td>1</td> <td>20.0%</td> <td>\$ 1,807</td> <td>,420</td> <td>\$ 290,055</td> <td>16.0%</td> <td></td> <td></td> <td><u> </u></td> <td></td> <td></td> <td></td> <td>10.1%</td>			5	1	20.0%	\$ 1,807	,420	\$ 290,055	16.0%			<u> </u>				10.1%
21 294 224 76.2% 5 103,408 5 80,469 77.8% 283 192 67.8% 5 92,017 5 65,573 71.3% 21 5,1,001 - \$5,000 149 79 53.0% 5 341,803 5 208,590 61.0% 138 65 47.1% \$ 343,544 \$ 191,484 55.7% c. 55,000 58 14 24.1% \$ 644,278 \$ 228,442 35.5% 52 9 17.3% \$ 585,173 \$ 152,733 25.1% 10.1% \$ 228,442 35.5% 52 9 17.3% \$ 582,173 \$ 152,733 25.1% 1.6% 10.6% \$ 228,422 35.5% 52 9 17.3% \$ 283,163 5.2,173 5 16.6% \$ 283,160 \$ 172,000 \$ 1,724 1.0% 21st District Total 510 317 62.2% 5 <t< td=""><td></td><td></td><td>628</td><td>349</td><td>55.6%</td><td>\$ 3.439</td><td>,043</td><td>\$ 1.027.609</td><td>29.9%</td><td></td><td></td><td>49.3%</td><td></td><td></td><td></td><td></td></t<>			628	349	55.6%	\$ 3.439	,043	\$ 1.027.609	29.9%			49.3%				
1 1																
21 c. \$5,001 - \$25,000 58 14 24.1% \$644,278 \$228,442 35.5% 52 9 17.3% \$585,173 \$152,733 26.1% a. \$25,001 - \$100,000 6 0 \$269,620 \$37,663 14.1% 7 0 \$283,368 \$47,163 16.6% e. \$100,001 - \$1,000,000 3 0 \$1,200,149 \$26,191 2.2% 1 0 \$172,000 \$1,724 1.0% c. \$100,0000 -																
e \$100,001 - \$1,000,000 3 0 \$1,200,149 \$26,191 2.2% 1 0 \$172,000 \$1,724 1.0% I.over \$1,000,000 3 0 \$1,200,149 \$26,191 2.2% 1 0 \$172,000 \$1,724 1.0% Z1st District Total 510 317 62.2% \$2,559,257 \$581,655 22.7% 481 266 55.3% \$1,476,102 \$458,677 31.1% b \$1,000 or less 54 400 74.1% \$20,865 \$16,895 81.0% 29 17 58.6% \$13,981 \$8,052 57.6% b \$1,001 - \$5,000 19 9 47.4% \$52,305 \$30,325 \$30,325 100.0% 4 0 \$26,667 \$1,350 5.1% c \$51,001 - \$5,000 3 3 100.0% \$30,325 \$30,325 \$00,00% 4 0 \$26,667 \$1,350 5.1% c \$51,000.000 1 0 \$127,229		c. \$5,001 - \$25,000	58	14		\$ 644	,278	\$ 228,442	35.5%	52	9		\$ 58	5,173	\$ 152,733	26.1%
f. Over \$1,000,000 Image: constraint of the state of the	21															
21st District Total 510 317 62.2% \$ 2,559,257 \$ 581,655 22.7% 481 266 55.3% \$ 1,476,102 \$ 458,677 31.1% 220 \$ \$1,000 or less 54 40 74.1% \$ 20,865 \$ 16,895 81.0% 29 17 58.6% \$ 13,981 \$ 8,052 57.6% \$ 0.51,001 - \$5,000 19 9 47.4% \$ 52,305 \$ 32,002 61.2% 14 5 35.7% \$ 41,265 \$ 17,006 41.2% \$.55,001 - \$25,000 3 3 100.0% \$ 30,325 \$ 30,325 100.0% 4 0 \$ 26,667 \$ 1,350 5.1% \$.500,001 - \$1,000,000 - - - 2 1 50.0% \$ 73,605 \$ 45,562 61.9% \$.000,01 - \$1,000,000 1 0 \$ 127,29 \$ 13,377 10.5% - - - - - - - - - - - - - - - - <td></td> <td></td> <td>3</td> <td>U</td> <td></td> <td>ې 1,200</td> <td>,149</td> <td>ə 26,191</td> <td>2.2%</td> <td>1</td> <td>U</td> <td></td> <td>ə 17</td> <td>2,000</td> <td>ə 1,/24</td> <td>1.0%</td>			3	U		ې 1,200	,149	ə 26,191	2.2%	1	U		ə 17	2,000	ə 1,/24	1.0%
0 51,001 - \$5,000 19 9 47.4% \$ 52,305 \$ 32,002 61.2% 14 5 35.7% \$ 41,265 \$ 17,006 41.2% 222 5,51,001 - \$25,000 3 3 100.0% \$ 30,325 \$ 30,325 \$ 30,325 \$ 00.0% 4 0 \$ 26,667 \$ 1,355 5.100,000 4 0 \$ 26,667 \$ 4,355,552 6.1% 4 5 100,000 1 0 \$ 127,229 \$ 13,377 10.5% -			510	317	62.2%	\$ 2,559	,257	\$ 581,655	22.7%	481	266	55.3%	\$ 1,47	6,102	\$ 458,677	31.1%
0 51,001 - \$5,000 19 9 47.4% \$ 52,305 \$ 32,002 61.2% 14 5 35.7% \$ 41,265 \$ 17,006 41.2% 222 5,51,001 - \$25,000 3 3 100.0% \$ 30,325 \$ 30,325 \$ 30,325 \$ 00.0% 4 0 \$ 26,667 \$ 1,355 5.100,000 4 0 \$ 26,667 \$ 4,355,552 6.1% 4 5 100,000 1 0 \$ 127,229 \$ 13,377 10.5% -		a. \$1,000 or less	54	40	74.1%	\$ 20	,865	\$ 16,895	81.0%	29	17	58.6%	\$ 1	3,981	\$ 8,052	57.6%
22 d. 525,001 - \$100,000 1 0 \$ 127,29 \$ 13,377 10.5% 2 1 50.0% \$ 73,605 \$ 45,562 61.9% i. 00001 \$1,000,000 1 0 \$ 127,29 \$ 13,377 10.5% -		b. \$1,001 - \$5,000	19	9	47.4%	\$ 52	,305	\$ 32,002	61.2%	14	5		\$ 4	1,265	\$ 17,006	41.2%
e 5100,001 - \$1,000,000 1 0 \$ 127,229 \$ 13,377 10.5% C Image: Constraint of the state	22		3	3	100.0%	ş 30	,325	\$ 30,325	100.0%			50.0%				
22nd District Total 77 52 67.5% \$ 230,724 \$ 92,599 40.1% 49 23 46.9% \$ 155,518 \$ 71,970 46.3% 0 a. \$1,000 or less 5,801 3,805 65.6% \$ 2,059,730 \$ 1,382,549 67.1% 5,732 3,491 60.9% \$ 2,082,928 \$ 1,301,965 62.5% b. 51,001 - 55,000 3,030 1,456 48.1% \$ 7,086,233 \$ 3,829,201 54.0% 2,994 1,317 44.0% \$ 7,065,604 \$ 3,599,4773 33.3% c. \$5,001 - \$25,000 1,269 387 30.5% \$ 11,384,985 \$ 2,209,066 2.97 23.8% \$ 3,599,4773 33.3% c. \$5,001 - \$25,000 238 43 18.1% \$ 11,384,985 \$ 2,309,066 2.47% 239 27 11.3% \$ 1,067,552 2.067,582 20.5% c. \$100,001 - \$1,000,000 94 </td <td>~~</td> <td>e. \$100,001 - \$1,000,000</td> <td>1</td> <td>0</td> <td></td> <td>\$ 127</td> <td>,229</td> <td>\$ 13,377</td> <td>10.5%</td> <td>Ĺ</td> <td>-</td> <td>55.070</td> <td>· /</td> <td></td> <td></td> <td>01.370</td>	~~	e. \$100,001 - \$1,000,000	1	0		\$ 127	,229	\$ 13,377	10.5%	Ĺ	-	55.070	· /			01.370
a. \$1,000 or less 5,801 3,805 65.6% \$2,059,730 \$1,382,549 67.1% 5,732 3,491 60.9% \$2,082,928 \$1,301,965 62.5% b. \$1,000 or less 3,030 1,456 48.1% \$7,086,233 \$3,829,201 54.0% 2,994 1,317 44.0% \$7,065,604 \$3,509,815 49.7% c. 55,001 525,000 1,269 387 30.5% \$13,255,938 \$5,239,289 39.5% 1,250 297 23.8% \$13,088,553 \$4,354,773 33.3% d. 525,001 5100,000 23.8 43 18.1% \$11,384,985 52,209,066 24.7% 239 27 11.3% \$10,072,552 \$2,067,582 20.5% e. \$10,001 - \$1,000,000 94 4 4.3% \$28,209,988 \$1,919,112 6.8% 91 4 4.4% \$23,283,394 \$1,961,548 8.4% f. Over \$1,000,000 7 0 \$14,599,119 \$55,172 13 1 \$24,																
D 51,001 55,000 3,030 1,456 48.1% \$ 7,086,233 \$ 3,829,201 54.0% 2,994 1,317 44.0% \$ 7,065,604 \$ 3,599,815 49.7% C 55,001 525,000 12,269 387 30.5% \$ 13,255,938 \$ 5,239,289 39.5% 1,250 297 23.8% \$ 13,088,553 \$ 4,354,773 33.3% 0 52,500.00 23.8 43 18.1% \$ 13,484,85 \$ 20,407,652 20.5% \$ 13,255,938 \$ 1,919,112 6.8% 91 4 4.4% \$ 2,328,3394 \$ 1,961,548 8.4% f. Over \$1,000,000 7 0 \$ 14,599,119 \$ 55,172 13 1 \$ 2,4555,589 \$ 1,320,274																
C 55,001 \$25,000 1,269 387 30.5% \$13,255,938 \$5,239,289 39.5% 1,250 297 23.8% \$13,088,553 \$4,354,773 33.3% d. \$25,001 \$100,000 238 43 18.1% \$11,384,985 \$2,809,066 24.7% 239 27 11.3% \$10,072,552 \$2,067,582 20.5% e. \$100,001 \$1,000,000 94 4 4.3% \$2,82,09,898 \$1,919,112 6.8% 91 4 4.4% \$2,28,33,394 \$1,961,548 8.4% f. Over \$1,000,000 7 0 \$14,599,119 \$55,172 13 1 \$24,555,589 \$1,320,274																
d. \$25,001 - \$100,000 238 43 18.1% \$ 11,384,985 \$ 2,809,066 24.7% 239 27 11.3% \$ 10,072,552 \$ 2,067,582 20.5% e. \$100,001 - \$1,000,000 94 4 4.3% \$ 28,209,898 \$ 1,919,112 6.8% 91 4 4.4% \$ 23,283,394 \$ 1,961,548 8.4% f. Over \$1,000,000 7 0 \$ 14,599,119 \$ 55,172 13 1 \$ 24,555,589 \$ 1,320,274 Statewide Total 10,439 5,695 54.6% \$ 76,595,904 \$ 15,234,389 19.9% 10,319 5,137 49.8% \$ 80,148,620 \$ 14,515,957 18.1%	de															
Property e. \$100,001 - \$1,000,000 94 4 4.3% \$ 28,209,898 \$ 1,919,112 6.8% 91 4 4.4% \$ 23,283,394 \$ 1,961,548 8.4% f. Over \$1,000,000 7 0 \$ 14,599,119 \$ 55,172 13 1 \$ 24,555,589 \$ 1,320,274 Statewide Total 10,439 5,695 54.6% \$ 76,595,904 \$ 15,234,389 19.9% 10,319 5,137 49.8% \$ 80,148,620 \$ 14,515,957 18.1%	Ň	d. \$25,001 - \$100,000	238	43	18.1%	\$ 11,384	,985	\$ 2,809,066	24.7%	239	27	11.3%	\$ 10,07	2,552	\$ 2,067,582	20.5%
By Transmitted Problem Interpretation Interpretation <thinterpretation< th=""> Interpretation <thi< td=""><td>te</td><td></td><td></td><td></td><td>4.3%</td><td></td><td></td><td></td><td>6.8%</td><td></td><td></td><td>4.4%</td><td></td><td></td><td></td><td>8.4%</td></thi<></thinterpretation<>	te				4.3%				6.8%			4.4%				8.4%
Statewide Total 10,439 5,695 54.6% \$ 76,595,904 \$ 15,234,389 19.9% 10,319 5,137 49.8% \$ 80,148,620 \$ 14,515,957 18.1%	Sta	1. Over \$1,000,000													1	
	5,	Statewide Total	10,439	5,695	54.6%	\$ 76,595,	904	\$ 15,234,389	19.9%	10,319	5,137	49.8%	\$ 80,148	8,620	\$ 14,515,957	18.1%

Colorado Judicial Depart

SHOWING EACH YEAR'S ASSESSED TOTAL AND AMOUNTS PAID AS OF SEPTEMBER 9, 2016 (non-joint & several, and excludes interest)

		FY2013-14 Sentences							FY2014-15 Sentences						
District	Assessed Group	Cases with Restitution Orders	Cases Paid in Full	% Paid in Full	Restitution Assessed	Paid as of Sept. 9, 2016	% Paid as of Sept. 9, 2016	Cases with Restitution Orders	Cases Paid in Full	% Paid in Full	Restitution Assessed	Paid as of Sept. 9, 2016	% Paid as of Sept. 9, 2016		
	a. \$1,000 or less	534	321	60.1%	\$ 203,826	\$ 128,056	62.8%	465	262	56.3%	\$ 194,104	\$ 118,018	60.8%		
	b. \$1,000 of less	307	137	44.6%	\$ 733,021		51.4%	281	83	29.5%	\$ 626,596	\$ 215,145	34.3%		
	c. \$5,001 - \$25,000	112	20	17.9%	\$ 1,199,005		25.5%	141	17	12.1%	\$ 1,520,928	\$ 233,048	15.3%		
1	d. \$25,001 - \$100,000	22	4	18.2%	\$ 1,101,791	\$ 211,341	19.2%	23	1	4.3%	\$ 1,078,874	\$ 82,359	7.6%		
	e. \$100,001 - \$1,000,000 f. Over \$1,000,000	12	0		\$ 3,974,535	\$ 126,794	3.2%	9	0		\$ 2,570,097	\$ 9,972	0.4%		
	1st District Total	987	482	48.8%	\$ 7,212,178	\$ 1,148,641	15.9%	919	363	39.5%	\$ 5,990,600	\$ 658,542	11.0%		
-	a. \$1,000 or less	264	86	32.6%	\$ 109,255	\$ 42,189	38.6%	246	70	28.5%	\$ 102,319	\$ 30,835	30.1%		
	b. \$1,001 - \$5,000	231	63	27.3%	\$ 564,509		32.2%	254	48	18.9%	\$ 623,891	\$ 167,295	26.8%		
2	c. \$5,001 - \$25,000	141	31	22.0%	\$ 1,546,455		35.5%	151	21	13.9%	\$ 1,642,478	\$ 394,840	24.0%		
(Den. Distr.)	d. \$25,001 - \$100,000	36	4	11.1%	\$ 1,697,834		21.9%	43	3	7.0%	\$ 1,844,402 \$ 5.163.382	\$ 208,781	11.3%		
(Den. Distr.)	e. \$100,001 - \$1,000,000 f. Over \$1,000,000	23	1	4.3%	\$ 6,084,374 \$ 4,014,024		10.1% 0.1%	16	1	6.3%	\$ 5,163,382	\$ 397,219	7.7%		
	2nd District Total (Adult)	696	185	26.6%	\$ 14,016,451	\$ 1,762,884	12.6%	710	143	20.1%	\$ 9,376,472	\$ 1,198,970	12.8%		
	a. \$1,000 or less	48	14	29.2%	\$ 20,262	\$ 6,406	31.6%	34	10	29.4%	\$ 15,828	\$ 3.919	24.8%		
	b. \$1,001 - \$5,000	25	5	20.0%	\$ 55,965		26.1%	32	4	12.5%	\$ 61,875	\$ 11,481	18.6%		
2	c. \$5,001 - \$25,000	12	0		\$ 113,782	\$ 6,325	5.6%	7	0		\$ 52,779	\$ 674	1.3%		
(Den. Juv.)	d. \$25,001 - \$100,000 e. \$100,001 - \$1,000,000							2	0		\$ 65,304	\$ 212	0.3%		
. ,	f. Over \$1,000,000					1									
	2nd District total (Juvenile)	85	19	22.4%	\$ 190,010	\$ 27,360	14.4%	75	14	18.7%	\$ 195,787	\$ 16,286	8.3%		
	a. \$1,000 or less	47	20	42.6%	\$ 17,076	\$ 6,814	39.9%	71	31	43.7%	\$ 19,227	\$ 8,512	44.3%		
	b. \$1,001 - \$5,000	14	5	35.7%	\$ 38,216	\$ 19,750	51.7%	10	1	10.0%	\$ 24,029	\$ 3,846	16.0%		
3	c. \$5,001 - \$25,000	3	1	33.3%	\$ 32,831		22.5%	3	0		\$ 38,799	\$ 19,164 \$ 2,102	49.4% 7.4%		
5	d. \$25,001 - \$100,000 e. \$100,001 - \$1,000,000	1	0		\$ 50,000 \$ 177,265		6.2%	1	0		\$ 28,296 \$ 166,000	\$ 2,102 \$ 100	7.4%		
	f. Over \$1,000,000		-		+	Ŧ		_	-		+	7			
	3rd District Total	66	26	39.4%	\$ 315,388	\$ 37,041	11.7%	86	32	37.2%	\$ 276,351	\$ 33,725	12.2%		
	a. \$1,000 or less	966	457	47.3%	\$ 341,556	\$ 167,965	49.2%	1,170	454	38.8%	\$ 401,493	\$ 169,629	42.2%		
	b. \$1,001 - \$5,000	544	139	25.6%	\$ 1,286,588		33.5%	554	128	23.1%	\$ 1,296,106	\$ 354,218	27.3%		
4	c. \$5,001 - \$25,000	252	30	11.9%	\$ 2,711,268		17.5% 4.1%	245 50	19 3	7.8%	\$ 2,580,440 \$ 2,068,678	\$ 274,340 \$ 117,460	10.6%		
4	d. \$25,001 - \$100,000 e. \$100,001 - \$1,000,000	63 16	0		\$ 2,791,430 \$ 3,199,688		4.1%	21	3	6.0%	\$ 2,068,678 \$ 4,905,351	\$ 117,460 \$ 155,749	5.7% 3.2%		
	f. Over \$1,000,000				,,										
	4th District Total	1,841	626	34.0%	\$ 10,330,528	\$ 1,410,545	13.7%	2,040	604	29.6%	\$ 11,252,068	\$ 1,071,395	9.5%		
	a. \$1,000 or less	90	60	66.7%	\$ 36,487	\$ 27,111	74.3%	87	65	74.7%	\$ 32,963	\$ 26,980	81.8%		
	b. \$1,001 - \$5,000	53	30	56.6%	\$ 114,257		70.2%	63	32	50.8%	\$ 147,655	\$ 76,618	51.9%		
5	c. \$5,001 - \$25,000 d. \$25,001 - \$100,000	24	5	20.8%	\$ 253,204 \$ 391,203		32.8% 11.2%	20	5	25.0% 100.0%	\$ 194,852 \$ 35,552	\$ 78,611 \$ 35,552	40.3% 100.0%		
5	e. \$100,001 - \$1,000,000	2	0		\$ 248,155		10.7%	2	0	100.070	\$ 528,314	\$ 1,733	0.3%		
	f. Over \$1,000,000														
	5th District Total	178	95	53.4%	\$ 1,043,307	\$ 260,830	25.0%	173	103	59.5%	\$ 939,336	\$ 219,493	23.4%		
	a. \$1,000 or less	70	54	77.1%	\$ 29,184		79.1%	97	71	73.2%	\$ 41,900	\$ 30,652	73.2%		
	b. \$1,001 - \$5,000	34	15	44.1%	\$ 81,220		43.4%	51	29	56.9%	\$ 112,418	\$ 81,198	72.2%		
6	c. \$5,001 - \$25,000 d. \$25,001 - \$100,000	15 4	2	13.3%	\$ 116,113 \$ 139,770		32.1% 5.4%	16 4	5	31.3%	\$ 183,282 \$ 152,296	\$ 56,901 \$ 35,853	31.0% 23.5%		
Ŭ	e. \$100,001 - \$1,000,000		0		¢ 135,770	¢ 1,515	5.170	1	0		\$ 173,403	\$ 1,410	0.8%		
	f. Over \$1,000,000														
	6th District Total	123	71	57.7%	\$ 366,286	\$ 103,112	28.2%	169	105	62.1%	\$ 663,298	\$ 206,014	31.1%		
	a. \$1,000 or less	112	61	54.5%	\$ 40,461		56.0%	106	51	48.1%	\$ 43,422	\$ 23,527	54.2%		
	b. \$1,001 - \$5,000	59 13	26 2	44.1% 15.4%	\$ 127,224 \$ 158,657		42.7% 22.8%	46 21	15 5	32.6% 23.8%	\$ 116,593 \$ 180,342	\$ 45,475 \$ 57,924	39.0% 32.1%		
7	c. \$5,001 - \$25,000 d. \$25,001 - \$100,000	13	0	15.4%	\$ 158,057		22.070	21	0	23.6%	\$ 69,460	\$ 8,909	12.8%		
	e. \$100,001 - \$1,000,000	1	0		\$ 663,459		1.2%	2	0		\$ 243,910	\$ 11,881	4.9%		
	f. Over \$1,000,000														
	7th District Total	186	89	47.8%	\$ 1,036,929		11.7%	177	71	40.1%	\$ 653,727		22.6%		
	a. \$1,000 or less	379	243	64.1%	\$ 128,407		69.7%	401	204	50.9%	\$ 131,117	\$ 73,402	56.0%		
	b. \$1,001 - \$5,000 c. \$5,001 - \$25,000	186 63	92 17	49.5% 27.0%	\$ 447,170 \$ 594,194		56.2% 34.8%	174 81	48 16	27.6% 19.8%	\$ 415,638 \$ 842,776	\$ 160,219 \$ 246,433	38.5% 29.2%		
8	d. \$25,001 - \$100,000	13	3	23.1%	\$ 542,438		31.9%	11	10	9.1%	\$ 542,837		13.0%		
	e. \$100,001 - \$1,000,000	4	0		\$ 731,914		3.0%	3	1	33.3%	\$ 930,392	\$ 646,911	69.5%		
	f. Over \$1,000,000 8th District Total	2 647	0 355	54.9%	\$ 9,193,684 \$ 11,637,807		0.0% 6.4%	670	270	40.3%	\$ 2,862,760	\$ 1,197,407	41.8%		
	a. \$1,000 or less b. \$1,001 - \$5,000	91 54	69 27	75.8% 50.0%	\$ 29,673 \$ 127,597		73.3% 53.9%	76 44	49 13	64.5% 29.5%	\$ 26,208 \$ 100,851	\$ 18,422 \$ 29,067	70.3% 28.8%		
	c. \$5,001 - \$25,000	19	3	15.8%	\$ 220,055		18.8%	17	6	35.3%	\$ 207,257	\$ 29,067 \$ 71,903	34.7%		
9	d. \$25,001 - \$100,000	1	0		\$ 55,724	\$ 79	0.1%	4	1	25.0%	\$ 218,203	\$ 41,364	19.0%		
	e. \$100,001 - \$1,000,000	4	0		\$ 541,948	\$ 4,328	0.8%	2	0		\$ 696,950	\$ 57,279	8.2%		
	f. Over \$1,000,000 9th District Total	169	99	58.6%	\$ 974,997	\$ 136,246	14.0%	143	69	48.3%	\$ 1,249,469	\$ 218,035	17.5%		
-	a. \$1,000 or less	225	85	37.8%	\$ 80,727		41.2%	310	101	32.6%	\$ 103,189	\$ 39,611	38.4%		
	a. \$1,000 or less b. \$1,001 - \$5,000	127	36	28.3%	\$ 308,130		41.2% 32.9%	125	27	21.6%	\$ 103,189		38.4%		
	c. \$5,001 - \$25,000	50	8	16.0%	\$ 519,889	\$ 133,008	25.6%	35	4	11.4%	\$ 359,095	\$ 51,628	14.4%		
10	d. \$25,001 - \$100,000	5	0		\$ 309,529		2.2%	8	0		\$ 337,879	\$ 8,638	2.6%		
	e. \$100,001 - \$1,000,000 f. Over \$1,000,000	1	0		\$ 265,119	\$ -		1	0		\$ 111,809	ې -			
	10th District Total	408	129	31.6%	\$ 1,483,395	\$ 274,704	18.5%	479	132	27.6%	\$ 1,199,017	\$ 188,295	15.7%		
	a. \$1,000 or less	188	128	68.1%	\$ 59,979		68.8%	178	104	58.4%	\$ 51,897	\$ 30,915	59.6%		
	b. \$1,000 or less	188	21	31.8%	\$ 151,809		45.2%	53	22	58.4% 41.5%	\$ 130,491	\$ 30,915 \$ 70,270	59.6%		
	c. \$5,001 - \$25,000	15	4	26.7%	\$ 157,914	\$ 58,600	37.1%	20	4	20.0%	\$ 200,078	\$ 58,168	29.1%		
11	d. \$25,001 - \$100,000	5	0		\$ 247,869	\$ 57,666	23.3%	5	0		\$ 249,929	\$ 561	0.2%		
	e. \$100,001 - \$1,000,000 f. Over \$1,000,000							1	0		\$ 530,116	\$ 58,491	11.0%		
	11th District Total	274	153	55.8%	\$ 617,570	\$ 226,205	36.6%	257	130	50.6%	\$ 1,162,511	\$ 218,404	18.8%		

Colorado Judicial Depart SHOWING EACH YEAR'S ASSESSED TOTAL AND MOUNTS PAID AS OF SEPTEMBER 9, 2016 (non-joint & several, and excludes interest)

				FY201	3-14 Se	enter	nces				FY201	4-15 Sente	nces	
District	Assessed Group	Cases with Restitution Orders	Cases Paid in Full	% Paid in Full	Restitution A	ssessed	Paid as of Sept. 9, 2016	% Paid as of Sept. 9, 2016	Cases with Restitution Orders	Cases Paid in Full	% Paid in Full	Restitution Assessed	Paid as of Sept. 9, 2016	% Paid as of Sept. 9, 2016
	a. \$1,000 or less	94	62	66.0%	Ś	29,842	\$ 19,253	64.5%	102	54	52.9%	\$ 32,163	\$ 16,571	51.5%
	b. \$1,001 - \$5,000	42	13	31.0%		92,332	\$ 37,989	41.1%	58	19	32.8%	\$ 134,027		
12	c. \$5,001 - \$25,000 d. \$25,001 - \$100,000	17	4	23.5%		71,191 02,669	\$ 51,610 \$ 1,696	30.1% 1.7%	17 1	4	23.5%	\$ 174,376 \$ 25,045		55.7%
12	e. \$100,001 - \$1,000,000	1	0			12,826	\$ 1,696	1.7%	2	0		\$ 25,045		15.7%
	f. Over \$1,000,000					/	Ŧ			-		+,	÷ •••	
	12th District Total	156	79	50.6%	\$ 5	08,861	\$ 110,549	21.7%	180	77	42.8%	\$ 770,887	\$ 230,390	29.9%
	a. \$1,000 or less	100	67	67.0%		28,737	\$ 18,483	64.3%	85	50	58.8%	\$ 24,562		
	b. \$1,001 - \$5,000	44	23	52.3%		08,578	\$ 60,693	55.9%	40	14	35.0%	\$ 99,250		
13	c. \$5,001 - \$25,000 d. \$25,001 - \$100,000	24 4	8	33.3% 25.0%		60,219 51,015	\$ 112,870 \$ 38,103	43.4% 25.2%	24 2	5	20.8%	\$ 241,558 \$ 61,400		
10	e. \$100,001 - \$1,000,000	1	0			06,835	\$ 9,926	9.3%		-		+	·	
	f. Over \$1,000,000													
	13th District Total	173	99	57.2%		55,383	\$ 240,075	36.6%	151	69	45.7%	\$ 426,770		
	a. \$1,000 or less b. \$1,001 - \$5,000	100 33	70 18	70.0%		35,571 77,205	\$ 27,193 \$ 46,747	76.4% 60.5%	78 22	53 11	67.9% 50.0%	\$ 26,068 \$ 53,206		79.3% 54.5%
	c. \$5,001 - \$25,000	9	3	33.3%		72,909	\$ 27,476	37.7%	9	2	22.2%	\$ 74,299		27.5%
14	d. \$25,001 - \$100,000	2	0			53,918	\$ 15,096	9.8%	6	1	16.7%	\$ 225,468		
	e. \$100,001 - \$1,000,000 f. Over \$1,000,000	1	0		\$ 2	07,476	\$ 24,161	11.6%	2	0		\$ 468,601	\$ 57,998	12.4%
	14th District Total	145	91	62.8%	\$ 5	47,079	\$ 140,672	25.7%	117	67	57.3%	\$ 847,642	\$ 171,939	20.3%
	a. \$1,000 or less	65	34	52.3%		13,703	\$ 8,087	59.0%	65	29	44.6%	\$ 14,769		
	b. \$1,000 or less	19	54 11	57.9%		45,247	\$ 29,439	65.1%	14	29	14.3%	\$ 14,769		23.5%
4-	c. \$5,001 - \$25,000	2	1	50.0%		21,961	\$ 12,169	55.4%	6	1	16.7%	\$ 49,862	\$ 22,169	
15	d. \$25,001 - \$100,000 e. \$100,001 - \$1,000,000	 							2	0		\$ 100,372	\$ 14,962	14.9%
	f. Over \$1,000,000													
	15th District Total	86	46	53.5%	\$	80,911	\$ 49,695	61.4%	87	32	36.8%	\$ 202,378	\$ 54,057	26.7%
	a. \$1,000 or less	33	15	45.5%	\$	9,367	\$ 5,390	57.5%	50	15	30.0%	\$ 12,982		24.5%
	b. \$1,001 - \$5,000	17	3	17.6%		41,049	\$ 10,518	25.6%	19	1	5.3%	\$ 41,770		7.4%
16	c. \$5,001 - \$25,000 d. \$25,001 - \$100,000	2	0		\$	23,315	\$ -		3	0		\$ 36,096 \$ 120,643	1	12.8%
10	e. \$100,001 - \$1,000,000	1	0		\$ 1	97,418	\$ 3,350	1.7%	5	0		\$ 120,645	\$ 15,410	12.6%
	f. Over \$1,000,000													
	16th District Total	53	18	34.0%	\$ 2	71,148	\$ 19,259	7.1%	75	16	21.3%	\$ 211,492	\$ 21,670	10.2%
	a. \$1,000 or less	563	304	54.0%		45,302	\$ 143,080	58.3%	509	241	47.3%	\$ 206,599		50.8%
	b. \$1,001 - \$5,000 c. \$5,001 - \$25,000	320 108	136 23	42.5% 21.3%		15,587 00,963	\$ 371,841 \$ 341,776	52.0% 31.0%	313 126	93 17	29.7% 13.5%	\$ 696,478 \$ 1,347,296		36.3% 20.8%
17	d. \$25,001 - \$100,000	108	5	29.4%		03,256	\$ 230,745	28.7%	33	5	15.2%	\$ 1,385,127		
	e. \$100,001 - \$1,000,000	6	0		\$ 1,4	07,427	\$ 130,896	9.3%	5	0		\$ 1,050,823		3.7%
	f. Over \$1,000,000	1.014	460	46.20/	¢ 43	72 526	¢ 4 240 220	20.5%	1 987	0	26.494	\$ 1,247,311		
	17th District Total	1,014	468	46.2%		72,536	\$ 1,218,339	28.5%		356	36.1%	\$ 5,933,634		
	a. \$1,000 or less b. \$1,001 - \$5,000	702 369	442 158	63.0% 42.8%		55,620 65,346	\$ 166,433 \$ 429,845	65.1% 49.7%	677 431	355 121	52.4% 28.1%	\$ 255,778 \$ 995,352		
	c. \$5,001 - \$25,000	185	40	42.8%		11,477	\$ 429,845 \$ 613,690	49.7% 30.5%	163	29	28.1%	\$ 995,352 \$ 1,661,894		
18	d. \$25,001 - \$100,000	38	9	23.7%	\$ 1,7	14,484	\$ 610,751	35.6%	41	10	24.4%	\$ 1,782,070	\$ 524,197	29.4%
	e. \$100,001 - \$1,000,000	10	1	10.0%		92,030	\$ 665,036	21.5%	15	0		\$ 4,903,594		
	f. Over \$1,000,000 18th District Total	2 1,306	0 650	49.8%		86,553 25,511	\$ 57,199 \$ 2,542,954	1.2% 20.3%	2 1,329	515	38.8%	\$ 5,659,088 \$ 15,257,775		
	a. \$1,000 or less	264	147	55.7%	\$ 1	01,491	\$ 59,922	59.0%	281	118	42.0%	\$ 108,729	\$ 49,431	45.5%
	b. \$1,001 - \$5,000	141	43	30.5%	\$ 3	39,638	\$ 137,103	40.4%	149	40	26.8%	\$ 329,799	\$ 122,092	
19	c. \$5,001 - \$25,000	63	8	12.7%		07,066	\$ 197,236	27.9%	73	11	15.1%	\$ 766,391		26.6%
19	d. \$25,001 - \$100,000 e. \$100,001 - \$1,000,000	10 6	1	10.0% 16.7%		67,998 39,260	\$ 69,285 \$ 211,344	14.8% 9.0%	13 1	1 0	7.7%	\$ 538,990 \$ 124,347		
	f. Over \$1,000,000													
	19th District Total	484	200	41.3%	\$ 3,9	55,454	\$ 674,889	17.1%	517	170	32.9%	\$ 1,868,256	\$ 423,046	22.6%
	a. \$1,000 or less	300	182	60.7%		12,721	\$ 72,987	64.8%	283	136	48.1%	\$ 109,403		
	b. \$1,001 - \$5,000 c. \$5,001 - \$25,000	160 64	76	47.5% 26.6%		81,051 47,805	\$ 212,063 \$ 200,215	55.7% 30.9%	163 63	57 9	35.0% 14.3%	\$ 385,579 \$ 681,061		
20	d. \$25,001 - \$100,000	8	1	12.5%		20,632		16.5%	18	2	11.1%	\$ 1,011,682		
	e. \$100,001 - \$1,000,000	7	1	14.3%		50,144		14.1%	4	0		\$ 951,664	\$ 3,765	0.4%
	f. Over \$1,000,000 20th District Total	1 540	0 277	51.3%		69,866 82,219	\$ 1,173 \$ 814,160	0.1%	531	204	38.4%	\$ 3,139,390	\$ 550,800	17.5%
 Г		306	201	65.7%		01.425		69.2%	287	159	55.4%			
	a. \$1,000 or less b. \$1,001 - \$5,000	306 148	201 67	65.7% 45.3%		01,425 41,566	\$ 70,177 \$ 169,557	69.2% 49.6%	287 123	159 31	55.4% 25.2%	\$ 100,710 \$ 289,561		
	c. \$5,001 - \$25,000	46	10	21.7%		20,425	\$ 134,249	31.9%	42	3	7.1%	\$ 434,305		
21	d. \$25,001 - \$100,000	9	1	11.1%		62,402	\$ 43,978	12.1%	4	0		\$ 189,287		
	e. \$100,001 - \$1,000,000 f. Over \$1,000,000	1	0		\$ 1	71,422	\$ 1,274	0.7%	1	0		\$ 164,820	\$ 1,080	0.7%
	21st District Total	510	279	54.7%	\$ 1,3	97,241	\$ 419,235	30.0%	457	193	42.2%	\$ 1,178,682	\$ 248,311	21.1%
	a. \$1,000 or less	41	26	63.4%	\$	14,973	\$ 9,704	64.8%	57	25	43.9%	\$ 18,933	\$ 9,366	49.5%
	b. \$1,001 - \$5,000	20	11	55.0%	Ş	44,658	\$ 27,245	61.0%	31	6	19.4%	\$ 62,389	\$ 16,745	26.8%
22	c. \$5,001 - \$25,000 d. \$25,001 - \$100,000	5	2	40.0%		33,453 58,787	\$ 11,736 \$ 3,174	35.1% 5.4%	9	3	33.3%	\$ 104,209	\$ 32,916	31.6%
~~	d. \$25,001 - \$100,000 e. \$100,001 - \$1,000,000	2	0			58,787	\$ 3,174 \$ 4,066	0.4%	1	0		\$ 276,000	\$ 660	0.2%
	f. Over \$1,000,000													
	22nd District Total	69	39	56.5%	\$ 1,1	01,872	\$ 55,926	5.1%	98	34	34.7%	\$ 461,532	\$ 59,687	12.9%
	a. \$1,000 or less	5,582	3,148	56.4%		45,643	\$ 1,210,863	59.2%	5,715	2,707	47.4%	\$ 2,074,363		
Je	b. \$1,001 - \$5,000 c. \$5,001 - \$25,000	3,013 1,244	1,155 239	38.3% 19.2%		87,964 94,151		45.4% 27.8%	3,050 1,292	845 186	27.7%	\$ 7,067,977 \$ 13,574,453		
×ic	c. \$5,001 - \$25,000 d. \$25,001 - \$100,000	251	239	19.2%		94,151 09,879	\$ 3,643,155 \$ 2,057,299	17.9%	277	29	14.4%	\$ 13,574,453 \$ 12,131,793		
tev	e. \$100,001 - \$1,000,000	100	4	4.0%	\$ 26,4	21,295	\$ 2,345,416	8.9%	90	2	2.2%	\$ 24,364,848	\$ 1,642,761	6.7%
Statewide	f. Over \$1,000,000	6	0		\$ 19,7	64,128	\$ 65,318		3	0		\$ 6,906,399	\$ 34,859	
S	Statewide Total	10,196	4,575	44.9%	\$ 79,92	23,060	\$ 12,539,080	15.7%	10,427	3,769	36.1%	\$ 66,119,833	\$ 9,771,508	14.8%
L														

Colorado Judicial Depart SHOWING EACH YEAR'S ASSESSED TOTAL AND MOUNTS PAID AS OF SEPTEMBER 9, 2016 (non-joint & several, and excludes interest)

B B		joint & several, and excludes interest)			FY201	5-16 Sentei	nces				Five	e Year Tota	ls	
Singu Signe	District	Assessed Group	Restitution			Restitution Assessed			Restitution			Restitution Assessed		% Paid as of Sept. 9, 2016
Singu Signe		a. \$1.000 or less	551	166	30.1%	\$ 218.015	\$ 67.353	30.9%	2.608	1.443	55.3%	\$ 1.024.308	\$ 593,279	57.9%
1 5 5 5 5 5 5 6														
sindersind	1											1		
Der Holsson J. J. <thj.< th=""> J. J.</thj.<>	1				13.0%									
<tt> issues iss</tt>				-							2.270			
bitolic bicolog bitolic bi					22.4%						43.5%			
bitolic bicolog bitolic bi		a. \$1.000 or less	225	33	14.7%	\$ 93,777	\$ 15.037	16.0%	1.256	412	32.8%	\$ 518,344	\$ 188.521	36.4%
Part of the section of the s														
(sec. line) (sec. line) <th(sec. line)<="" th=""> <th(sec. line)<="" th=""></th(sec.></th(sec.>	2				2.5%							÷ ;;===;===		
Inversion International and the set of the set o				-	4.29/									
Books <th< td=""><td>(,</td><td></td><td></td><td></td><td>4.5%</td><td></td><td>\$ 241,738 \$ -</td><td>2.9%</td><td></td><td></td><td></td><td></td><td></td><td></td></th<>	(,				4.5%		\$ 241,738 \$ -	2.9%						
Signal Scale m 1 M 5 1000 1 M				59	8.9%		\$ 566,605	3.3%	3,519	906				
2 55:00 323.00 10 0 <th< td=""><td></td><td>a. \$1,000 or less</td><td>41</td><td>6</td><td>14.6%</td><td>\$ 18,685</td><td>\$ 2,880</td><td>15.4%</td><td>243</td><td>76</td><td>31.3%</td><td>\$ 104,331</td><td>\$ 31,774</td><td>30.5%</td></th<>		a. \$1,000 or less	41	6	14.6%	\$ 18,685	\$ 2,880	15.4%	243	76	31.3%	\$ 104,331	\$ 31,774	30.5%
1 1 0 1 0 1 1 1 0 1 1 0 1 1 0 1 1 0 1 1 0 0					4.1%									
<tt> issues iss</tt>	2			-							2.3%			
Description Description <thdescription< th=""> <thdescription< th=""></thdescription<></thdescription<>	(Den. Juv.)		2	0		\$ 58,706	Ş 100	0.2%	4	0		\$ 124,010	\$ 312	0.3%
Signal res. 44 55 9.4.000 7.2.00 13.1.8 2.4.000 7.2.00 <th7.2.00< th=""> 7.2.00 7.2.00<td></td><td></td><td></td><td></td><td></td><td></td><td></td><td></td><td></td><td></td><td></td><td></td><td></td><td></td></th7.2.00<>														
Sign: S			101	8	7.9%	\$ 271,257	\$ 14,278	5.3%	456	95	20.8%	\$ 971,075	\$ 109,011	11.2%
51:00. Sk200 11 <		a. \$1,000 or less	44	15	34.1%	\$ 8,690	\$ 2,873	33.1%	264	120	45.5%	\$ 84,776	\$ 38,504	45.4%
3 525.00.1 S100.000 10		b. \$1,001 - \$5,000				+ =0,=00								
- -	2		3	1	33.3%	\$ 36,713	\$ 10,022	27.3%			12.5%			
Low 51.00.000 Image in the second secon	5													
5.3000 even 5.300 5.90		f. Over \$1,000,000												
9 5:00:3:50:00 200 47 228 3 1:40:01 1:37. 2:40:8 8 2:38:88 5 1:38:28 5 1:37.8 2:40:87 1:37.8 2:40:87 1:37.8 2:40:87 1:37.8 1:40:87.8 1:40:88 1:37.8 1:40:87		3rd District Total	58	17	29.3%	\$ 73,592	\$ 17,757	24.1%	356	144	40.4%	\$ 836,166	\$ 157,850	18.9%
4 ES.00.1 23.4 7 2.98 5 2.01.00 4 4.05 1.02.05 1.33 1.12.N 5 1.02.05.05 1.02.05		a. \$1,000 or less	1,129	278	24.6%		\$ 97,068	26.5%	5,187	2,244	43.3%	\$ 1,787,349	\$ 827,742	46.3%
4 5 5 1 4 2 4 5 1 1 4 4 5 1 1 4 5 1 1 4 5 1 1 4 1 1 0 1 1 1 0 1														
e Sinoconi Si.co.con 9 0 5 2.248.44 5 4.0 0 5 2.278.45 5 4.43.00 2.8 e Sinocri Sico.con 1 0 5 1.273.85 5 5 1 0 5 1.273.85 5 1.273.85 5 1.273.85 5 1.273.85 5 1.273.85 5 1.273.85 5 1.273.85 5 1.273.85 5 1.233.01 1.266.87 1.273.85 5 1.224.26 1.18 1.26 2.279.85 1.253.00 1.2	Δ											//		
abb bases feat job job< job< <t< td=""><td>4</td><td></td><td></td><td></td><td>4.376</td><td></td><td></td><td></td><td></td><td></td><td>4.476</td><td></td><td></td><td></td></t<>	4				4.376						4.476			
8 5 5 3 5 3 5 3 5 3 5 3 5 3 5 3 5 3 5 3 5 3 5 3 5 3 5 3 5 3 5 3 5 3 5 3 3 1							\$ -						\$ -	
b 51,001 55,000 56 21 37.5% 5 124,300 5 52,38 5 65.87.6% 5 42.10% 5 42.20% 116 32 2266 12.10% 5 12.10% 5 12.10% 5 12.10% 5 12.10% 5 12.10% 5 12.10% 5 12.10% 5 12.10% 5 12.10% 5 12.10% 5 12.10% 5 12.10% 5 12.10% 12.10% 5 12.10% 12.10% 12.10% 12.11% 5 12.10% 12.11% </td <td></td> <td>4th District Total</td> <td>1,933</td> <td>334</td> <td>17.3%</td> <td>\$ 10,238,988</td> <td>\$ 523,137</td> <td>5.1%</td> <td>9,355</td> <td>3,086</td> <td>33.0%</td> <td>\$ 54,053,209</td> <td>\$ 6,249,117</td> <td>11.6%</td>		4th District Total	1,933	334	17.3%	\$ 10,238,988	\$ 523,137	5.1%	9,355	3,086	33.0%	\$ 54,053,209	\$ 6,249,117	11.6%
5 d. 55,001 - 520,000 72 3 111.1% 5 224,203 5 32,266 20,776 116 32 22.665 5 126,327 5 44,862 39,867 6 500,001 - 500,0000 1 1 100 0K 5 248,432 5 106,837 100 0K 8 11 12,5% 5 123,248 2 125,55 125,337 100 0K 5 106,837 100 0K 8 11 12,5% 5 123,38 125,56 125,56 125,57 15 125,56 125,56 135,56 126,57 126,56 126,53														
5 6 523,001 510,000 7 0 5 284,233 5 1.000 88 8 8 8 1 1.118 5 1.188 8 8 1 1.128 5 1.128 5 1.128 5 1.128 1.128 5 1.128 <th< td=""><td></td><td></td><td></td><td></td><td></td><td></td><td></td><td></td><td></td><td></td><td></td><td></td><td></td><td></td></th<>														
e c 1 1 1 100.00 5 106.877 106.877 106.877 106.87	5			-	11.1%									
Simo Daricet Total 186 75 40.3% 5 806.02 5 224.5% 97 55 57.5% 5 5.5%6.01 1 1.771.138 1.777.138	5				100.0%	7 20./200						1		
a 51.000 or less 87 35 40.2% 5 35.785 5 15.33 42.9% 456 315 69.1% 5 384.447 5 126.676 66.87K 6 5.000.355.000 23 4 17.4% 5 102.661 5 35.100 28.7% 5 365.664 5 124.403 5 29.9 1 4.5% 5 355.664 5 11.53 10.7% 20.7% 1 4.5% 5 355.664 5 11.59 11.59 11.59 11.59 11.75 11.55 22.746 2.2% 1 4.5% 5 31.01 5 11.59 11.59 11.59 11.59 11.59 11.59 11.59 11.59 15.523 41.1% 5 11.541 5 5.253 5 5.253 41.1% 5 11.541 5 5.255 5 5.255 5 5.255 5 5.255 5 5.255 5 5.2552 1.550														
b 5.1,001 5.500 5.4 1.2 2.2.% 5 1.2.660 5 1.550 9 2.00 1.16 5.0.4% 5 3.2.02.28 5 2.3.00.28 5 3.5.00 5 3.5.00 5 3.5.00 5 3.5.00 5 3.5.00 5 3.5.300 1.5.3.00 1.5.3.00 1.5.3.00 1.5.3.00 1.5.3.00 1.5.3.00 1.5.3.00 1.5.3.00 1.5.3.00 1.5.3.00 1.5.0.00 5 3.5.0.00 5 0.5.0.00 5 0.5.0.00 5 0.5.0.00 5 0.5.0.00 1.5.3.00 1.4.5.0.00 5 0.5.0.00 1.5		5th District Total	186	75	40.3%	\$ 806,012	\$ 236,972	29.4%		557	57.1%	\$ 5,586,419	\$ 1,771,135	31.7%
6 c.55.001 - 525.000 7 0 1 27.4% 5 9.15% 9 28 29.5% 5 885.646 5 315.359 1155.99 155.97 125.97														
6 c: 52:001-: 51:00:000 7 0 × 299:133 2: 248 7.9% 22 1 4: 5% 5 91:103 5 13:53,92 1: 5: 50 6h Obtrid Tetal 122 51 297:76 5 96:0906 5: 103:600 100.7% 808 400 5: 50% 5: 205,441 5: 105,508 30:862 100.7% 7 5: 1000 or less 103 47 45: 6% 5: 35: 103: 55: 0% 5: 205,441 5: 105:508 5: 205,441 5: 105:508 5: 205,441 5: 105:508 5: 205,441 5: 105:508 5: 205,501 5: 105:508 5: 205,528 5: 205,541 5: 115:513 5: 205 5: 205,541 5: 115:513 5: 205 5: 205,541 5: 115:513 5: 205 5: 205,541 5: 115:513 5: 205 5: 205,528 5: 205,528 5: 205,541 5: 115:531 5: 205 5: 205,528 5: 205,528 5: 205,528 5: 205,528 5: 205,528 5: 205,528 5: 205,528 5: 205,528 5: 205,528 5: 205,528 5: 205,528 5: 205,528 5: 20						+/***								
e. 500.000 1 0 \$ 315.246 5 100 0 \$ 991.16 \$ 138.427 17.6% eb Derict Total 172 51 297.% \$ 999.966 \$ 107.96 808 460 56.9% \$ 3.38.462 \$ 108.66.61 30.8% s 51,000 or less 103 47 45.6% \$ 35.126 \$ 3.37.248 25.3% 52.2% \$ 3.28.402.8 \$ 11.611 56.2% s 51,000 or less 103 47 45.5% \$ 3.12.481 53.16.38 27.17.57 43.5% c 50.00 5 0 5 10.0% 5 10.0% 5 10.0% 5 10.0% 5 10.0% 5 10.0% 5 10.0% 2 10.0% 2 10.0% 2 10.0% 2 10.0% 2 10.0% 2 10.0% 2 10.0% 2 10.0% <t< td=""><td>6</td><td></td><td></td><td></td><td>17.4%</td><td></td><td></td><td></td><td></td><td></td><td></td><td>1</td><td></td><td></td></t<>	6				17.4%							1		
bh bath/t total 172 51 23.00 5 03.00 10.00 <t< td=""><td>-</td><td></td><td>1</td><td>0</td><td></td><td></td><td></td><td></td><td>5</td><td>0</td><td></td><td></td><td></td><td></td></t<>	-		1	0					5	0				
a 51,000 or less 103 47 45.6% 5 35,166 5 15,533 44.1% 571 315 55.2% 5 205,441 5 115,411 56.2% b 51,001 55,000 58 11 19,0% 5 162,44 81.3% 90 24 26.7% 6 974,438 5 31.38 32.4% 15 0 5 175,411 56.2% 5 45.5% 5 624,268 5 277,575 45.5% 5 274,473 33.8% 5 31.88 32.4% 90 24 26.7% 5 74.388 5 31.88 32.4% 90 47 47.1% 5 427.588 5 37.747 33.8% 5 11.78 55.5% 5 71.751 5 33.99 45.5% 5 71.751 5 430.385 59.94 45.5% 5 71.751 5 343.336 10.00.00 5 1.65.5% 5 77.971						A 050.005		10 80				A	A	20 01/
b 5.1001-5.5000 5.8 11 10.0% 5 147.105 5 7.28 25.3% 266 10.8 40.6% 5 64.068 5 7.79.28 43.5% 4 55.001-52.000.000 5 0 5 20.001-5 10.001-5 0 24 26.7% 5 97.483 5 316.188 32.4% 5 50.001-52.000.000 1 0 1 312.042 5 12.09 1.0% 7 0 5 676.568 5 60.64.18 8.9% 10.001-51.000.000 1 0 5 130.342 5 75.385 10.9% 947 47.135 5 42.07.33 38 5 94.247.555 5 55.39% 5 55.500 5 5.500 13.8 367 99 147 45.375 43.03.85 5 59.9% 447 47.105 5 43.5% 5 59.43.5% 5 59.43.5% 5 59.43.5% 5 <td< td=""><td></td><td></td><td></td><td></td><td></td><td></td><td></td><td></td><td></td><td></td><td></td><td></td><td></td><td></td></td<>														
c c c c y s y< y< y y y y y y y<														
P d. 52:001-3100.000 S 107.00 [s S 107.00 [s S 107.00 [s S 107.00 [s S 0.0000 S 6.04cl 8.98 I/Destinizational 118 59 32.1% S 708.587 S 76.385 10.8% 949 447 47.1% S 42.427.585 S 82.1093 13.38 I/Destinizational 1184 59 32.1% S 706.857 3.08% 949 447 47.1% S 42.427.585 S 82.1033 13.38 S1.000 r/ss.000 198 239 14.6% S 455.631 5 84.87 19.0% 91.8 337 38.9% S 21.72.30 5 99.303 45.5% S1.0001 51.000.000 9 2 22.2% 5 42.99.87 5 10.65 2.04 1.03 11 7.7% 5 3.993.778 5 92.99.88 2.33.8% 1.0ver S1,000.00 - -<						/ / //						1 . ,		
f. Over 1, 1000,000 Image: hold start total Image: hold start	7			0	0.072	1								
th bisteric trotal 128 5 76,385 5 76,385 10.98 447 47.08 5 4,247,385 5 88,21,003 13.38 a 51,000 reles 428 137 32.0% 5 150,509 5 5,25,77 34.9% 2.085 1,178 55.5% 5 717,952 5 430,385 59.99,103 45.5% 55,001 - 52,0000 78 4 5.1% 5 757,295 5 25.27 13.4% 307 79 21.5% 5 3.66,237 5 0.60,228 22.3% 5 10.625 27.0% 61 11 18.0% 5 3.93,771 5 9.0 3.23% 5 23.94 5 3.93,771 5 3.93,971 5 2.06,02 2.06 3.93,971 5 3.93,971 5 3.93,971 5 3.93,971 5 3.93,971 5 3.92,973 5 4.06,02 4.06,02 4.06 5 3.93,971 5 3.93,9			1	0		\$ 130,342	\$ 1,259	1.0%	7	0		\$ 1,766,982	\$ 57,457	3.3%
a 5,100 riss 428 137 32.0% 5 150,590 5 22,577 34.9% 2.085 1,178 56.5% 5 717,952 5 430,385 59.9% 5,5,001 55,000 198 29 14.6% 5 455,531 5 36.7% 38.9% 5 2,172,40 5 998,103 45.5% 6,50,001 52,0000 78 4 5.1% 5 422,987 5 11.0% 31 1 7.7% 5 399,778 5 676,224 22.0% 6,500,001 51,00,000 - - - 13 1 7.7% 5 32,997,78 5 20,000 5 1,025 21,01 5 0 5 1,128 41.0% 37,1295 5 34,998 16,25 41.0% 5 32,042 10,0% 5 1,118 5 32,042 10,0% 5 1,012 41.0% 15 5 31,012 <t< td=""><td></td><td></td><td>194</td><td>50</td><td>22.1%</td><td>¢ 709 597</td><td>¢ 76.295</td><td>10.9%</td><td>040</td><td>447</td><td>47 1%</td><td>¢ 4 247 E9E</td><td>¢ 921.002</td><td>10.2%</td></t<>			194	50	22.1%	¢ 709 597	¢ 76.295	10.9%	040	447	47 1%	¢ 4 247 E9E	¢ 921.002	10.2%
B 51,001 : 55,000 198 29 14,6% 5 465,631 5 88,487 19.0% 918 337 38.9% 5 2,17,240 5 989,103 45.5% 6,55,001 : 525,000 78 4 5.1% 5 757,290 5 85,225 113.3 367 79 21.5% 5 3,645,373 1,000,00 23.3% 6,525,001 : 50,000,00 11 18.0% 5 2,944,553 5 676,224 23.3% Cover 51,000,000 1 1 7.7% 5 3,993,778 5 929,558 23.3% St,000 cover 50,000 71 1 7.73 172 24.1% 5 1,403,417 5 3,442 1,626 47.1% 5 2,699,730 5 4,087,889 12.5% 5 10 5 2,726,741 5 10 5.7 0,01 10 23.2697,731 5 4,087,889 12.5% 5 1,01<.55,000														
8 (± 55,001-525,000) 78 4 5.1% 5 772,299 5 82,25 11.3% 367 79 21.5% 5 3,645,373 5 1,060,068 29.1% 4 525,001-5100,000 9 2 22.2% 5 429,897 5 116,255 27.0% 61 11 18.0% 5 29,44,553 5 676,224 23.0% 1. Over 51,000,000 1 172 24.1% 5 13,03,417 5 342,543 19.0% 3/449 1,625 47.1% 5 32,699,700 4,087,889 14,258 5 5,000 74 28 37.8% 5 13,142 41.6% 375 245 65.3% 5 140,559 5 91,130 64.8% 5 5,000 71 1 5.9% 5 10.059 5 91,30 64.2% 26.0% 65.00 10 22.8% 5 579,766 237,042 40.9% 65,001														
8 6 52:000:510:000 9 2 22:2% \$ 429,897 \$ 116,255 27.0% 61 11 18.0% \$ 2,944,553 \$ 76,224 23.0% e: \$100,001:\$1,000,000 - - - 13 1 7.7% \$ 3,993,783 \$ 29,958 23.3% 8th District Total 713 172 24.1% \$ 1,803,417 \$ 342,543 19.0% 3.449 1,626 47.1% \$ 32,699,703 \$ 4,087,889 12.5% 9 8.51,000 r less 74 28 37.8% \$ 157,200 242,000 15.4% 27.5% 5 24,200 15.4% 57.756 \$ 2.37,924 40.87,889 9 6.51,001 · \$25,000 17 1 5.9% \$ 195,293 \$ 24,200 15.4% 101 23 22.8% \$ 10,077,963 \$ 280,442 26.0% 0.51,001 · \$25,000 17 1 5.9% \$ 192,257,333 \$ 2,648 1.5% 17 1 5.9% \$ 208,961 \$ 7.7664 3.5% 100,0														
f. Over \$1,000,000 r	8	d. \$25,001 - \$100,000	9	2	22.2%	\$ 429,897	\$ 116,255	27.0%						
Bth District Total 713 172 24.1% \$ 1,803,417 \$ 342,543 19.0% 3,449 1,626 47.1% \$ 32,699,730 \$ 4,087,889 12.5% a \$1,000 or less 74 28 37.8% \$ 31,594 \$ 13,142 41.6% 375 245 65.3% \$ 140,559 \$ 91,130 64.8% b \$5,001 - \$5,000 17 1 5.9% \$ 157,209 \$ 24,200 15.4% 253 93 36.8% \$ 579,756 \$ 237,042 40.9% c \$5,001 - \$5,0000 17 1 5.9% \$ 1077,963 \$ 228.0% \$ 1077,963 \$ 228.0% \$ 1077,963 \$ 20.042 26.0% c \$5,001 - \$1,000,000 1 0 \$ 317,033 \$ 57,260 7.0% \$ 6.3% 117 1 5.9% \$ 817,303 \$ 57,260 7.0% c \$\$100,000 1 0 \$ 21,576,976 \$ 142 0.0% \$ 1,576,976 \$ 142 0.0% t \$\$100,0000 100											7.7%			
9 3.51,000 or less 74 28 37.8% 5 31.594 5 13.142 41.6% 375 245 65.3% 5 140,555 \$ 91,130 64.8% b. 51,001 - \$5,000 66 6 9.1% \$ 157,209 \$ 24,200 15.4% 253 93 36.8% \$ 579,756 \$ 237,042 40.9% c. 55,001 - \$25,000 17 1 5.9% \$ 195,933 \$ 20,342 10.4% 101 23 22.8% \$ 1,077,963 \$ 280,442 26.0% 6, \$200,000 1 0 \$ 349,890 \$ 67 0.0% 10 0 \$ 2,089,561 \$ 76,064 3.6% 6, \$100,000 163 35 21.5% \$ 909,659 \$ 60,399 6.6% 757 362 47.8% \$ 421,977 \$ 142 0.0% 100 5 3.000 163			713	172	2 <mark>4.1%</mark>	\$ 1,803,417	\$ 342,543	19.0%			47.1%			
9 b,\$1,001-\$5,000 66 6 9.1% \$ 157,209 \$ 24,200 15.4% 253 93 36.8% \$ 579,756 \$ 237,042 40.9% 6.\$50,001-\$25,000 17 1 5.9% \$ 195,933 \$ 20,342 10.4% 101 23 22.8% \$ 1,077,953 \$ 28,042 26.0% 6.\$250,001-\$1,000,000 1 0 \$ 349,890 \$ 67 0.0% 10 0 \$ 2,089,561 \$ 76,064 3.6% f. over \$1,000,000 1 10 \$ \$ 349,890 \$ 67 0.0% 10 0 \$ 2,089,561 \$ 76,064 3.6% 9th birtict Total 163 35 21.5% \$ 909,659 \$ 60,399 6.6% 757 362 47.8% \$ 242,00% 11.8% b, \$1,001-\$5,000 100 8 8.0% \$ 247,333 \$ 41,083 16.6%														
9 c.\$5,001-\$25,000 17 1 5.9% \$ 195,933 \$ 20,342 10.4% 101 23 22.8% \$ 1,077,963 \$ 280,442 26.0% 4.525,001-\$100,000 5 0 \$ 175,033 \$ 2,648 1.5% 17 1 5.9% \$ 817,303 \$ 7.0% 6.5100,001-\$1,000,000 1 0 \$ 349,803 \$ 67 0.0% 10 0 \$ \$ 7.664 3.6% 7.0% 5.1001-55,000 163 35 21.5% \$ 909,659 \$ 60.39 6.6% 757 362 47.8% \$ 6,282,117 \$ 742,079 11.8% 9.1001-55,000 100 8 8.0% \$ 247,333 \$ 41,083 16.6% 550 147 26.3% \$ 442,671 \$ 446,010 32.7% 5,1001-52,000 400 4 10.0% \$ 241,337														
e \$100,001 \$1 0 \$349,890 \$6 67 0.0% 10 0 \$2,089,561 \$76,064 3.6% f. Over \$1,000,000 163 35 21.5% \$909,559 \$60,399 6.6% 757 362 47.8% \$62,22,177 \$12,00% 11.8% a. \$1,000 or less 254 60 23.6% \$91,922 \$2,215 27.4% 1,212 47.33 \$41,083 16.6% 560 147 26.3% \$1,021,525 \$446,010 32.7% b. \$1,001 - \$5,000 100 8 8.0% \$259,078 \$7,824 3.0% \$2,214,487 \$462,621 20.9% c. \$50,01 - \$25,000 40 4 10.0% \$259,708 \$7,824 3.0% 25 0 \$1,194,575 \$462,621 20.9% c. \$100,000 5 0 \$259,708 \$7,824 3.0% 25 0 \$1,260,494 \$48,523 3.9% f. Over \$1,000,000 2 0 \$201,278 1	~	c. \$5,001 - \$25,000	17	1		\$ 195,933	\$ 20,342	10.4%	101	23	22.8%	\$ 1,077,963	\$ 280,442	26.0%
f. Over \$1,000,000 Image: constraint of the strict Total Image: constraint of the strict Total <thimage: constraint="" of="" strict="" th="" the="" total<=""> Image: c</thimage:>	9										5.9%			
9th District Total 163 35 21.5% \$ 909,659 \$ 60,399 6.6% 757 362 47.8% \$ 6,282,117 \$ 742,079 11.8% a. \$1,000 or less 254 60 23.6% \$ 91,922 \$ 25,215 27.4% 1,212 473 39.0% \$ 421,977 \$ 184,641 43.8% b. \$1,001 · \$5,000 100 8 8.0% \$ 247,333 \$ 41,083 16.6% 500 147 26.3% \$ 1,362,152 \$ 446,001 32.7% c. \$5,001 · \$5,000 40 4 10.0% \$ 413,377 \$ 59,511 14.4% 207 28 13.5% \$ 426,621 20.9% \$ 5,201,20.9% \$ 5,201,200 \$ 1,194,575 \$ 65,204 5.5% c. \$5,001 · \$1,000,000 5 0 \$ 259,708 \$ 7,824 3.0% 25 0 \$ 1,260,494 \$ 43,232 3.9% c. Over \$1,000,000 0 5 201,278 \$ 133,632 11.0% 2,012 648 32.2% 7,716,181 \$ 1,2875 1.0%			1	U		ə 349,890	ə 67	0.0%						
a. \$1,000 or less 254 60 23.6% \$ 91,922 \$ 25,215 27.4% 1,212 473 39.0% \$ 421,977 \$ 184,641 43.8% b. \$1,001 - \$5,000 100 8 8.0% \$ 247,333 \$ 41,083 16.6% 560 147 26.3% \$ 1,362,152 \$ 446,010 32.7% c. \$5,001 - \$25,000 40 4 10.0% \$ 413,037 \$ 59,511 14.4% 207 28 13.5% \$ 2,214,87 \$ 462,621 20.9% c. \$5,001 - \$1,000,000 5 0 \$ 259,708 7,824 3.0% 25 0 \$ 1,194,575 \$ 6,5204 5.5% c. \$100,000 2 0 \$ 201,278 - 7 0 \$ 1,260,494 \$ 448,532 3.9% f. over \$1,000,000 - - - 7 0 \$ 1,260,494 \$ 12,875 1.0% b. \$1,001 - \$5,000 - - - 1 0 \$ 1,260,494 \$ 12,875 1.0% b. \$1,000 - iess			163	35	21.5%	\$ 909,659	\$ 60,399	6.6%			47.8%			
b 51,001 - \$5,000 100 8 8.0% \$ 247,333 \$ 41,083 16.6% 560 147 26.3% \$ 1,362,152 \$ 446,010 32.7% 100 40 4 10.0% \$ 413,037 \$ 59,511 14.4% 207 28 13.5% \$ 2,214,487 \$ 466,010 32.7% (\$ 255,001 - \$25,000 5 0 \$ 259,708 \$ 7,824 3.0% 25 0 \$ 1,194,575 \$ 65,204 5.5% e.\$100,000 2 0 \$ 259,708 \$ 7,824 3.0% 25 0 \$ 1,194,575 \$ 65,204 5.5% e.\$100,000 2 0 \$ 201,278 - 7 0 \$ 1,262,494 \$ 448,532 3.9% f.over \$1,000,000 - - - 1 0 \$ 1,262,494 \$ 12,875 1.0% b<5,100														
10 6. \$25,001 - \$100,000 5 0 \$259,708 \$7,824 3.0% 25 0 \$1,194,575 \$65,204 5.5% e. \$100,001 \$1,000,000 2 0 \$259,708 \$7,824 3.0% 25 0 \$1,194,575 \$65,204 5.5% e. \$100,001 5 0.0 \$1,200,900 7 0 \$1,260,494 \$3,283 3.9% 10th District Total 401 72 18.0% \$1,213,278 \$133,632 11.0% 2,012 648 32.2% \$7,716,181 \$1,219,894 15.8% 10th District Total 401 72 40.1% \$1,213,278 \$133,632 11.0% 2,012 648 32.2% \$7,716,181 \$1,219,894 15.8% 5,1001 - \$5,000 55 4 7.3% \$130,303 \$2,570 19.8% 306 106 34.6% \$723,816 \$318,045 34.6% 6,51001 - \$5,000 21 1 4.8% \$133,551 \$2,1,223 11.6% 97		b. \$1,001 - \$5,000				\$ 247,333	\$ 41,083				26.3%	\$ 1,362,152	\$ 446,010	
e. \$100,001 - \$1,000,000 2 0 \$ 201,278 \$ 7 0 \$ 1,260,494 \$ 48,532 3.9% f. Over \$1,000,000 1 0 \$ 1,260,494 \$ 48,532 3.9% 10th District Total 401 72 18.0% \$ 1,213,778 \$ 133,632 11.0% 2,012 648 32.2% \$ 7,716,81 \$ 1,262,496 \$ 1,28,498 15.8% a. \$1,000 or less 142 57 40.1% \$ 17,942 44.1% 923 588 63.7% \$ 266,63 17,18,48 \$ 15.8% b. \$1,001 - \$5,000 55 4 7.3% \$ 130,30 \$ 27,790 19.8% 306 106 34.6% \$ 773,816 \$ 328,660 45.4% b. \$1,001 - \$5,000 21 1 4.8% \$ 183,550 \$ 21,223 11.6% 97 24 24.7% \$ <th< td=""><td>10</td><td></td><td></td><td></td><td>10.0%</td><td></td><td></td><td></td><td></td><td></td><td>13.5%</td><td></td><td></td><td></td></th<>	10				10.0%						13.5%			
f. Over \$1,000,000 Image: constraint of the strict Total Image: constraint of total Image: constraint	10							3.0%						
10th District Total 401 72 18.0% \$ 1,213,278 \$ 133,632 11.0% 2,012 648 32.2% \$ 7,716,181 \$ 1,219,884 15.8% a. \$1,000 or less 142 57 40.1% \$ 40,694 \$ 17,942 44.1% 923 588 63.7% \$ 266,361 \$ 17,1848 64.5% b. \$1,001 - \$5,000 55 4 7.3% \$ 130,330 \$ 25,790 19.8% 306 106 34.6% \$ 723,816 \$ 328,660 45.4% c. \$5,001 - \$25,000 21 1 4.8% \$ 183,550 \$ 21,223 11.6% 97 24 24.7% \$ 919,026 \$ 318,045 34.6% c. \$50,001 - \$25,000 2 0 \$ 61,151 \$ 2,367 3.9% 23 2 8.7% \$ 1,010,196 \$ 190,714 18.9% e. \$100,001 - \$1,000,000 1 0 \$ 342,121 \$ 738 0.2% 4 0 \$ 1,404,640 \$ 64,302 46,302 e. \$100,001 - \$1,000,0000 1 0 <			4	U			- -							
b. \$1,001 - \$5,000 55 4 7.3% \$ 130,330 \$ 25,790 19.8% 306 106 34.6% \$ 723,816 \$ 328,660 45.4% c. \$5,001 - \$25,000 21 1 4.8% \$ 183,550 \$ 21,223 11.6% 97 24 24.7% \$ 919,026 \$ 318,045 34.6% d. \$25,001 - \$100,000 2 0 \$ 61,151 \$ 2,367 3.9% 23 2 8.7% \$ 190,016 \$ 190,714 18.9% \$ 510,000 - \$\$ \$ 342,121 \$ 738 0.2% 4 0 \$ \$ 140,464 \$ 64,302 4.6% f. Over \$1,000,000 1 0 \$ 342,121 738 0.2% 4 0 \$ 140,464 \$ 64,302 4.6%			401	72	18.0%	\$ 1,213,278	\$ 133,632	11.0%			32.2%			
b. \$1,001 - \$5,000 55 4 7.3% \$ 130,330 \$ 25,790 19.8% 306 106 34.6% \$ 723,816 \$ 328,660 45.4% c. \$5,001 - \$25,000 21 1 4.8% \$ 183,550 \$ 21,223 11.6% 97 24 24.7% \$ 919,026 \$ 318,045 34.6% d. \$25,001 - \$100,000 2 0 \$ 61,151 \$ 2,367 3.9% 23 2 8.7% \$ 190,016 \$ 190,714 18.9% \$ 510,000 - \$\$ \$ 342,121 \$ 738 0.2% 4 0 \$ \$ 140,464 \$ 64,302 4.6% f. Over \$1,000,000 1 0 \$ 342,121 738 0.2% 4 0 \$ 140,464 \$ 64,302 4.6%		a. \$1,000 or less	142	57	40.1%	\$ 40,694	\$ 17,942	44.1%	923	588	63.7%	\$ 266,361	\$ 171,848	64.5%
11 d.\$25,001-\$100,000 2 0 \$61,151 \$2,367 3.9% 23 2 8.7% \$1,010,196 \$190,714 18.9% e.\$100,001-\$1,000,000 1 0 \$342,121 \$738 0.2% 4 0 \$1,404,640 \$64,302 4.6% f. Over \$1,000,000 1 0 \$142,121 \$738 0.2% 4 0 \$1,404,640 \$64,302 4.6%		b. \$1,001 - \$5,000	55	4	7.3%	\$ 130,330	\$ 25,790	19.8%	306	106	34.6%	\$ 723,816	\$ 328,660	45.4%
e.\$100,001 - \$1,000,000 1 0 \$ 342,121 \$ 738 0.2% 4 0 \$ 1,404,640 \$ 64,302 4.6% f. Over \$1,000,000 0 0 0 0 0 0 0 0 0 0 0 0 0 0 0	11				4.8%									
f. Over \$1,000,000	11										8.7%			
			<u> </u>	5		- J42,121	- 130 	0.2/0	4	0		- 1,-04,040	- 04,302	7.070
			221	62	28.1%	\$ 757,847	\$ 68,061	9.0%	1,353	720	53.2%	\$ 4,324,039	\$ 1,073,569	24.8%

Colorado Judicial Depart SHOWING EACH YEAR'S ASSESSED TOTAL AND MOUNTS PAID AS OF SEPTEMBER 9, 2016 (non-joint & several, and excludes interest)

District Assessed Group Order Paid in Full Paid in Full Restitution Assessed Sept. 9, 2016 Sept. 9, 2016 Orders Paid in Full Restitution Assessed Sept. 9, 2016 1 a. \$1,000 or less 85 20 23.5% \$ 28,554 \$ 6,378 24.1% 490 270 55.1% \$ 167,976 \$ b. \$1,001 - \$5,000 38 5 13.2% \$ 84,770 \$ 1.61% 2234 77 32.9% \$ 579,060 \$ c. \$5,001 - \$25,000 12 0 \$ 126,623 \$ 6,167 4.9% 883 18 21.7% \$ 739,066 \$ e. \$100,001 - \$1,000,000 4 1 22.0% \$ 204,847 \$ 59,260 28.9% 10 1 10.0% \$ 432,213 \$ f. Over \$1,000,000 - - - - - - - 4 0 \$ 52,501 \$ 44,775 \$ 52,501 \$ 22,58,166 \$ 131 5,51,001 - 52,000	aid as of it. 9, 2016 211,065 287,845 67,010 63,472 719,739 68,158 244,084 322,547 52,505 58,817 746,111 109,371 200,213 203,012 81,554 85,584	% Paid as of sept. 9, 2016 53.8% 40.3% 36.4% 15.5% 9.9% 28.1% 52.6% 49.0% 32.2% 11.9% 10.7% 28.5% 74.4%
$13 \begin{array}{ c c c c c c c c c c c c c c c c c c c$	90,347 211,065 287,845 67,010 63,472 719,739 68,158 224,084 322,547 52,505 58,817 746,111 109,371 200,213 203,012 81,574	53.8% 40.3% 36.4% 15.5% 9.9% 28.1% 52.6% 49.0% 32.2% 11.9% 10.7% 28.5%
$13 \begin{array}{ c c c c c c c c c c c c c c c c c c c$	211,065 287,845 67,010 63,472 719,739 68,158 224,084 322,547 52,505 58,817 746,111 109,371 200,213 203,012 203,012 81,574	40.3% 36.4% 15.5% 9.9% 28.1% 52.6% 49.0% 32.2% 11.9% 10.7% 28.5%
$12 \left[12 \left[\begin{array}{cccccccccccccccccccccccccccccccccccc$	287,845 67,010 63,472 719,739 68,158 244,084 322,547 52,505 58,817 746,111 109,371 200,213 203,012 81,574	36.4% 15.5% 9.9% 28.1% 52.6% 49.0% 32.2% 11.9% 10.7% 28.5%
e. \$100,001 - \$1,000,000 image: standard sta	63,472 719,739 68,158 244,084 322,547 52,505 58,817 746,111 109,371 200,213 203,012 81,574	9.9% 28.1% 52.6% 49.0% 32.2% 11.9% 10.7% 28.5%
f. Over \$1,000,000 Image: constraint of the state of the	719,739 68,158 244,084 322,547 52,505 58,817 746,111 109,371 200,213 203,012 81,574	28.1% 52.6% 49.0% 32.2% 11.9% 10.7% 28.5%
12th District Total 139 26 18.7% \$ 444,794 \$ 85,962 19.3% 821 366 44.6% \$ 2,558,166 \$ a. \$1,000 or less 92 33 35.9% \$ 31,813 \$ 9,842 30.9% 397 227 57.2% \$ 129,598 \$ b. \$1,001 - \$5,000 39 6 15.4% \$ 91,414 \$ 17,468 19.1% 208 93 44.7% \$ 447,74 \$ c. \$5,001 - \$5,000 15 3 20.0% \$ 157,806 \$ 20,198 12.8% 92 25 27.2% \$ 1,002,207 \$ c. \$5,001 - \$5,000 1 0 \$ 146,615 - 4 0 \$ 548,244 \$ 13th District Total 150 42 28.0% \$ 527,791 \$ 51,694 9.8% 713 346 48.5% \$ 2,619,305 \$ 144 6 51,001 - \$5,000 26 7 26.408 \$ 10,787 40.8% 468 332 70.9% \$ 147,018 <td< td=""><td>68,158 244,084 322,547 52,505 58,817 746,111 109,371 200,213 203,012 81,574</td><td>52.6% 49.0% 32.2% 11.9% 10.7% 28.5%</td></td<>	68,158 244,084 322,547 52,505 58,817 746,111 109,371 200,213 203,012 81,574	52.6% 49.0% 32.2% 11.9% 10.7% 28.5%
b. \$1,001 - \$5,000 39 6 15.4% \$ 91,414 \$ 17,468 19.1% 208 93 44.7% \$ 497,77 \$ 13 c. \$5,001 - \$25,000 15 3 20.0% \$ 157,806 \$ 20,198 12.8% 92 25 27.2% \$ 1,002,207 \$ 13 d. \$25,001 - \$1,000,000 1 0 \$ 146,615 \$ - 4 0 \$ \$ 548,244 \$ 13th District Total 150 42 28.0% \$ 527,791 \$ 51,694 9.8% 713 346 48.5% \$ 2,619,305 \$ 144 6 51,000 / 000 -	244,084 322,547 52,505 58,817 746,111 109,371 200,213 203,012 81,574	49.0% 32.2% 11.9% 10.7% 28.5%
b. \$1,001 - \$5,000 39 6 15.4% \$ 91,414 \$ 17,468 19.1% 208 93 44.7% \$ 497,77 \$ 13 c. \$5,001 - \$25,000 15 3 20.0% \$ 157,806 \$ 20,198 12.8% 92 25 27.2% \$ 1,002,207 \$ 13 d. \$25,001 - \$1,000,000 1 0 \$ 146,615 \$ - 4 0 \$ \$ 548,244 \$ 13th District Total 150 42 28.0% \$ 527,791 \$ 51,694 9.8% 713 346 48.5% \$ 2,619,305 \$ 144 6 51,000 / 000 -	244,084 322,547 52,505 58,817 746,111 109,371 200,213 203,012 81,574	49.0% 32.2% 11.9% 10.7% 28.5%
$ \begin{array}{ c c c c c c c c c c c c c c c c c c c$	52,505 58,817 746,111 109,371 200,213 203,012 81,574	11.9% 10.7% 28.5%
e. \$100,001 - \$1,000,000 1 0 \$ 146,615 \$ - 4 0 \$ 548,244 \$ 1. 00 1. 00 \$ 146,615 \$ - 4 0 \$ 548,244 \$ 1. 00 1. 00 \$ 1. 00 \$ 1. 00 \$ 5. 1. 000 \$ \$ 5. 1. 000 \$ \$ 5. 1. 000 \$ \$ 2. 0. 00 \$ \$ 5. 1. 000 \$ \$ 2. 0. 000 \$ \$ 5. 1. 000 \$ \$ 1. 00 \$ \$ 5. 1. 000 \$ \$ 2. 0. 000 \$ \$ 5. 0. 000 \$ \$ 1. 00 \$ \$ 3. 0. 000 \$ \$ 3. 0. 000 \$ \$ 3. 0. 000 \$ \$ 5. 0. 0. 000 \$ \$ 5. 0. 0. 000 \$ \$ 5. 0. 0. 000 \$ \$ 5. 0. 0. 000 \$ \$ 5. 0. 0. 0. 000 \$ \$ 5. 0. 0. 0. 000 \$<	58,817 746,111 109,371 200,213 203,012 81,574	10.7% 28.5%
f. Over \$1,000,000 m	746,111 109,371 200,213 203,012 81,574	28.5%
14 a. \$1,000 or less 76 39 51.3% \$ 26,408 \$ 10,787 40.8% 468 332 70.9% \$ 147,018 \$ 14 b. \$1,001 - \$5,000 26 7 26.9% \$ 58,632 \$ 24,986 42.6% 152 75 49.3% \$ 356,502 \$ 14 e. \$5,001 - \$25,000 11 3 27.3% \$ 134,610 \$ 45,125 33.5% 57 14 24.6% \$ 607,812 \$ e. \$100,001 - \$1,000,000 2 0 \$ 551,114 \$ - 6 0 \$ 1,357,191 \$ f. Over \$1,000,000 2 0 \$ 551,114 - 6 0 \$ 1,357,191 \$ 14th District Total 116 49 42.2% \$ 80,822 \$ 80,993 10.0% 694 422 60.8% \$ 2,971,874 \$ a. \$1,000 or less 62 17 27.4% \$ 15,223 \$ 3,666 24.2% 376 227 60.4% \$ 80,684 \$ 11,526	109,371 200,213 203,012 81,574	
b \$\$1,001 - \$5,000 26 7 26.9% \$<58,632 \$<24,986 42.6% 152 75 49.3% \$<356,502 \$ 14 3 27.3% \$<134,610	200,213 203,012 81,574	74 4%
14 c. \$5,001 - \$25,000 11 3 27.3% \$ 134,610 \$ 45,125 33.5% 57 14 24.6% \$ 607,812 \$ 14 1 525,001 - \$25,000 1 0 \$ 38,065 \$ 96 0.3% 11 1 9.1% \$ 503,351 \$ 1 0.525,001 - \$1,000,000 2 0 \$ 551,114 \$ - 6 0 \$ 537,511 \$ 1 0.0000 - - - 6 0 \$ 1,357,191 \$ 1 116 49 42.2% \$ 80,993 10.0% 694 422 60.8% \$ 2,971,874 \$ 1 1 2 17 27.4% \$ 15,223 \$ 3,666 24.2% 376 227 60.4% \$ 80,664 \$ \$ 180,601 \$ 180,601 \$ 180,601 \$ <td>203,012 81,574</td> <td></td>	203,012 81,574	
$ \begin{array}{ c c c c c c c c c c c c c c c c c c c$	81,574	56.2% 33.4%
e. \$100,001 - \$1,000,000 2 0 \$ 551,114 \$ - 6 0 \$ 1,357,191 \$ f. Over \$1,000,000 -	86.583	16.2%
14th District Total 116 49 42.2% \$ 808,829 \$ 80,993 10.0% 694 422 60.8% \$ 2,971,874 \$ a. \$1,000 or less 62 17 27.4% \$ 15,223 \$ 3,686 24.2% 376 227 60.4% \$ 80,684 \$ b. \$1,001 - \$5,000 11 2 18.2% \$ 23,403 \$ 11,526 49.2% 79 35 44.3% \$ 180,061 \$ c. \$5,001 - \$25,000 3 0 \$ 30,899 \$ - 17 5 29.4% \$ 188,370 \$,	6.4%
a. \$1,000 or less 62 17 27.4% \$ 15,223 \$ 3,686 24.2% 376 227 60.4% \$ 80,684 \$ b. \$1,001 - \$5,000 11 2 18.2% \$ 23,403 \$ 11,526 49.2% 79 35 44.3% \$ 180,061 \$ c. \$5,001 - \$25,000 3 0 \$ 30,899 \$ - 17 5 29.4% \$ 188,370 \$	680,753	22.9%
b. \$1,001 - \$5,000 11 2 18.2% \$ 23,403 \$ 11,526 49.2% 79 35 44.3% \$ 180,061 \$ c. \$5,001 - \$25,000 3 0 \$ 30,899 \$ - 17 5 29.4% \$ 188,370 \$		
c.\$5,001-\$25,000 3 0 \$ 30,899 \$ - 17 5 29.4% \$ 188,370 \$	47,747 98,630	59.2% 54.8%
	75,600	40.1%
15 d. \$25,001 - \$100,000 5 2 40,0% \$ 204,653 \$	92,587	45.2%
e. \$100,001 - \$1,000,000 1 0 \$ 223,325 \$ 574 0.3% 2 1 50.0% \$ 415,538 \$ f. Over \$1,000,000	192,787	46.4%
1.5 th District Total 77 19 24.7% \$ 292,850 \$ 15,786 5.4% 479 270 56.4% \$ 1,069,305 \$	507,350	47.4%
a. \$1,000 or less 42 7 16.7% \$ 9,633 \$ 1,823 18.9% 246 98 39.8% \$ 66,433 \$	29,067	43.8%
b.\$1,001 - \$5,000 9 1 11.1% \$ 21,182 \$ 2,997 14.1% 93 22 23.7% \$ 226,654 \$	63,997	28.2%
c. \$5,001 - \$25,000 1 0 \$ 23,395 \$ - 28 8 28.6% \$ 247,848 \$ 16 d. \$25,001 - \$100,000 2 0 \$ 64,913 \$ 2,851 4.4% 10 0 \$ 382,345 \$	66,671 45,598	26.9% 11.9%
L 252,001 - \$100,000 2 0 5 64,913 5 2,851 4.478 10 0 5 382,349 5 5 65,001 1 0 5 242,768 \$ 1,049 0.45% 3 0 \$ 578,021 \$	45,598 4,488	0.8%
f. Over \$1,000,000	1	
16th District Total 55 8 14.5% \$ 361,892 \$ 8,719 2.4% 380 128 33.7% \$ 1,501,301 \$	209,822	14.0%
a. \$1,000 or less 513 140 27.3% \$ 214,870 \$ 66,340 30.9% 2,737 1,445 52.8% \$ 1,134,321 \$	635,409	56.0%
b. \$1,001 - \$5,000 337 24 7.1% \$ 798,878 \$ 114,520 14.3% 1,610 578 35.9% \$ 3,698,402 \$ c. \$5,001 - \$25,000 111 10 9.0% \$ 1,212,549 \$ 163,197 13.5% 566 109 19.3% \$ 6,000,996 \$	1,589,655 1,646,924	43.0% 27.4%
$\begin{array}{c ccccccccccccccccccccccccccccccccccc$	824,432	18.8%
e. \$100,001 - \$1,000,000 3 0 \$ 569,635 \$ 57,389 10.1% 29 1 3.4% \$ 5,809,868 \$	439,050	7.6%
f. Over \$1,000,000 5 0 \$ 6,371,973 \$ 17th District Total 986 174 17.6% \$ 3,710,742 \$ 457,870 12.3% 5,048 2,148 42.6% \$ 27,407,001 \$	79,199 5,214,668	1.2% 19.0%
a. \$1,000 or less 627 201 32.1% \$ 251,784 \$ 87,155 34.6% 3,429 1,954 \$ 7.0% \$ 1,281,726 \$ b. \$1,001 - \$5,000 376 57 15.2% \$ 896,356 \$ 188,840 21.1% 1,929 718 37.2% \$ 4,566,357 \$	731,384 1,981,879	57.1% 43.4%
c、\$5,001 - \$25,000 143 15 10.5% \$ 1,379,780 \$ 249,780 18.1% 844 218 25.8% \$ 8,840,292 \$	2,969,611	33.6%
18 d. \$25,001 - \$100,000 28 3 10.7% \$ 1,246,121 \$ 210,990 16.9% 178 35 19.7% \$ 7,922,986 \$	2,218,815	28.0%
e. \$100,001 - \$1,000,000 11 0 \$ 3,713,203 \$ 3,651 0.1% 67 3 4.5% \$ 20,518,156 \$ f. Over \$1,000,000 1 0 \$ 3,313,397 \$ - 8 0 \$ 18,976,667 \$	1,535,011 84,681	7.5% 0.4%
18th District Total 1,186 276 23.3% \$ 10,800,640 \$ 740,416 6.9% 6,455 2,928 45.4% \$ 62,106,184 \$	9,521,380	15.3%
a.\$1,000 or less 245 72 29.4% \$ 93,535 \$ 30,501 32.6% 1,299 653 50.3% \$ 482,640 \$	257,824	53.4%
b. \$1,001 - \$5,000 139 16 11.5% \$ 358,005 \$ 53,656 15.0% 714 233 32.6% \$ 1,678,417 \$	643,716	38.4%
c. \$5,001 - \$25,000 68 4 5.9% \$ 731,686 \$ 97,248 13.3% 346 68 19.7% \$ 3,747,703 \$ 19 d. \$25,001 - \$100,000 13 0 \$ 549,097 \$ 15,794 2.9% 57 4 7.0% \$ 2,435,975 \$	1,139,772 278,135	30.4% 11.4%
e. \$100,001 - \$1,000,000 12 1 8.3% \$ 3,784,094 \$	229,606	6.1%
f. 0ver \$1,00,000 1 0 \$ 1,400,000 \$	19,085	1.4%
19th District Total 465 92 19.8% \$ 1,732,323 \$ 197,199 11.4% 2,429 959 39.5% \$ 13,528,830 \$	2,568,137	19.0%
a. \$1,000 or less 309 111 35.9% \$ 112,558 \$ 40,674 36.1% 1,565 844 53.9% \$ 569,476 \$ b. \$1,001 - \$5,000 152 23 15.1% \$ 346,098 \$ 66,772 19.3% 802 317 39.5% \$ 1,837,535 \$	323,417 833,215	56.8% 45.3%
c.\$5,001-\$25,000 66 6 9.1% \$ 598,414 \$ 63,302 10.6% 321 62 19.3% \$ 3,331,995 \$	924,605	45.5%
20 d. \$25,001 - \$100,000 12 0 \$ 641,336 \$ 26,030 4.1% 56 7 12.5% \$ 2,781,666 \$	493,810	17.8%
e. \$100,001 - \$1,000,000 5 0 \$ 780,599 \$ 33,198 4.3% 28 2 7.1% \$ 7,726,586 \$ f. Over \$1,000,000 2 0 \$ 3,055,533 \$	827,791 4,398	10.7% 0.1%
20th District Total 544 140 25.7% \$ 2,479,006 \$ 229,976 9.3% 2,774 1,232 44.4% \$ 19,302,790 \$	3,407,235	17.7%
a. \$1,000 or less 265 82 30.9% \$ 96,936 \$ 35,849 37.0% 1,435 858 59.8% \$ 494,495 \$	310,099	62.7%
b.\$1,001 - \$5,000 104 15 14.4% \$ 211,767 \$ 42,152 19.9% 662 257 38.8% \$ 1,528,241 \$	709,196	46.4%
c. \$5,001 - \$25,000 45 2 4.4% \$ 448,557 \$ 50,413 11.2% 243 38 15.6% \$ 2,532,738 \$ 21 d. \$25,001 - \$100,000 7 2 28.6% \$ 350,202 \$ 84,983 24.3% 33 3 9.1% \$ 1,454,879 \$	639,062 232,650	25.2%
21 d. \$25,001 - \$100,000 7 2 28.6% \$ 350,202 \$ 84,983 24.3% 33 3 9.1% \$ 1,454,879 \$ e. \$100,001 - \$1,000,000 2 0 \$ 702,369 \$ - 8 0 \$ 2,410,761 \$	30,269	16.0% 1.3%
f. Over \$1,000,000		
21st District Total 423 101 23.9% \$ 1,809,830 \$ 213,397 11.8% 2,381 1,156 48.6% \$ 8,421,113 \$	1,921,275	22.8%
a. \$1,000 or less 46 15 32.6% \$ 15,836 \$ 5,287 33.4% 227 123 54.2% \$ 84,589 \$	49,305	58.3%
b. \$1,001 - \$5,000 30 5 16.7% \$ 69,274 \$ 13,445 19.4% 114 36 31.6% \$ 269,891 \$ c. \$5,001 - \$25,000 5 0 \$ 58,696 \$ 3,670 6.3% 26 8 30.8% \$ 253,349 \$	106,444 79,996	39.4% 31.6%
22 (525,001-525,000 5 0 5 5,6796 5 3,679 5 3,679 5 3,679 5 3,679 5 3,679 5 3,679 5 3,679 5 3,679 5 3,679 5 5 5 3,679 5 5 5 5 5 5 5 5 5 5 5 5 5 5 5 5 5 5 5	48,832	25.0%
e. \$100,001 - \$1,000,000 1 0 \$ 304,223 \$ - 5 0 \$ 1,657,452 \$	18,103	1.1%
f. Over \$1,000,000 22nd District Total 83 20 24.1% \$ 510,615 \$ 22,498 4.4% 376 168 44.7% \$ 2,460,260 \$	302,680	12.3%
	5,591,290	54.3%
	5,591,290	54.3% 40.3%
C. \$5,001 - \$25,000 1,224 80 6.4% \$ 12,801,931 \$ 1,388,500 10.8% 6,299 1,189 18.9% \$ 65,815,026 \$	17,521,825	26.6%
d. \$25,001 - \$100,000 228 13 5.7% \$ 10,117,785 \$ 1,052,183 10.4% 1,233 141 11.4% \$ 55,216,994 \$ e. \$100,001 - \$1,000,000 71 2 2.8% \$ 20,733,747 \$ 717,641 3.5% 446 16 3.6% \$ 123,013,183 \$	9,684,861	17.5%
OD 0.5.1001-55,000 2,943 37/2 12.6% 5.956,394 5.1,27,560 17.6% 15,030 5,145 34.2% 5 35,268,173 5 OP c.55,000 1,244 80 6.4% \$ 12,803,931 \$ 1,385,500 10.8% 6,299 1,189 18.9% \$ 65,815,026 \$ OP d. \$25,001 \$100,000 228 13 5.7% \$ 10,117,785 \$ 1,052,183 10.4% 1,233 141 11.4% \$ 55,216,994 \$ e. \$100,001 5,100,000 71 2 2.8% \$ 20,733,747 \$ 717,641 3.5% 446 16 3.6% \$ 123,013,183 \$ f. Over \$1,000,000 5 0 \$ 17,551,002 \$ 5 34 1 \$ 83,376,237 \$	8,586,478 1,475,627	7.0%
Statewide Total 10,026 2,116 21.1% \$ 70,192,002 \$ 5,029,224 7.2% 51,407 21,292 41.4% \$ 372,979,419 \$ 5		15.3%
Juncewide Iolai 10,020 2,110 21.1% 3 10,132,002 3 3,023,224 1.2% 31,407 21,232 41.4% 3 372,979,419 3	57,090,157	13.3%

SECTION VIII: COLORADO PROBATION

CHIEF PROBATION OFFICERS

FIRST

JUDICIAL DISTRICT Leslie Schaefer Jeff Carpenter, Deputy

SECOND ADULT JUDICIAL DISTRICT

Cary Heck Cheryl Frenette, Deputy

SECOND JUDICIAL DISTRICT JUVENILE Shawn Cohn

> THIRD JUDICIAL DISTRICT Martin Malouff

FOURTH JUDICIAL DISTRICT Ellen Walker Cindy Patton, Deputy

FIFTH JUDICIAL DISTRICT Laurel Lamont

<u>SIXTH</u> JUDICIAL DISTRICT Thomas Harms

<u>SEVENTH</u> JUDICIAL DISTRICT Rob Omer EIGHTH

JUDICIAL DISTRICT Chris Gastelle Greg Otte, Deputy

<u>NINTH</u> JUDICIAL DISTRICT William Sightler

<u>TENTH</u> JUDICIAL DISTRICT David Simental

ELEVENTH JUDICIAL DISTRICT Michael O'Rourke

TWELFTH JUDICIAL DISTRICT Bill Gurule

THIRTEENTH JUDICIAL DISTRICT John Draxler

FOURTEENTH JUDICIAL DISTRICT vacant

FIFTEENTH JUDICIAL DISTRICT Byron Hall

SIXTEENTH JUDICIAL DISTRICT Tobin Wright

SEVENTEENTH JUDICIAL DISTRICT

Jenifer Morgen Vacant, Deputy

EIGHTEENTH JUDICIAL DISTRICT

Doug Gray Shelly Sack, Deputy

NINETEENTH

JUDICIAL DISTRICT Jerry Green Mary Nagler, Deputy

JUDICIAL DISTRICT Greg Brown

TWENTY-FIRST JUDICIAL DISTRICT Linda Robinson

TWENTY-SECOND JUDICIAL DISTRICT Sonia Buffington

Updated as of 8/31/16

COLORADO PROBATION

Colorado Probation is Committed to:

- Public Safety
- Victim and Community Reparation through Offender Accountability
- Skill and Competency Development;
- Services to the Communities of Colorado.

The above Statement of Common Ground was developed to clearly identify the critical functions of justice that unify all probation departments in carrying out their mission. Probation's commitment to these practices requires the implementation of innovative approaches to offender assessment, supervision, victim involvement and services to the community. As new research becomes available and as best practices evolve it is necessary to adapt Probation's practices to better serve the community and increase public safety for the residents of Colorado.

This year's statistical report reflects our commitment to supervise probationers, protect the public, reduce the overall cost of the correctional system and serve victims of crime.

Probation Programs (Tables 39, 48 and 75)

The Colorado Judicial Department administers adult and juvenile probation in 22 judicial districts. This includes 23 probation departments with over 65 separate probation locations throughout the state. The Division of Probation Services develops and publishes standards for regular probation supervision and all intensive probation programs. Within the limits of statute and these state standards, each district is free to develop and structure programs that address the needs of the local court and the community. In all districts, probationers are assessed for risk and need factors. Based on these assessments, those placed on regular probation are put on minimum, medium or maximum supervision.

The number of adult probationers sentenced to state probation in FY 2016 was 38,536 and on June 30, 2016 there were 53,813 adult probationers on regular supervision. In FY 2016, 63 percent of adults completed regular state probation successfully. An additional 1,225 adult probationers were sentenced to an intensive program and 7,122 were assigned to private probation supervision.

In Fiscal Year 2016, 3,170 juveniles were sentenced to probation and on June 30, 2016 there were 3,745 juveniles on supervision. In FY 2016, 71 percent of juveniles completed regular state probation successfully. An additional 167 juveniles were sentenced to Juvenile Intensive Supervision Probation (JISP) in FY 2016.

Intensive Probation Programs

Intensive programs are created in statute or otherwise established to provide the courts and probation with community supervision options for higher-risk offenders. Three main goals drive intensive probation programs: to assess criminal risk and target offenders' service needs that relate to ongoing criminal activity; provide the highest level of supervision available; identify and make referrals for appropriate treatment and services to reduce criminal behavior. Probationers must meet certain criteria, based on assessed risk and need, before being placed in intensive probation programs. These programs offer risk/need assessments, offense specific treatment, electronic monitoring, and cognitive skills training. Due to the significant number of supervision requirements, and the level of risk, the number of offenders assigned to an intensive program caseload is capped at 18-30 offenders, depending on the program. These intensive programs include; Limit Setter Intensive Probation (LSIP); Juvenile Intensive Supervision (JISP); the Female Offender Program (FOP); and Sex Offender Intensive Supervision (SOISP) for Adults.

Limit Setter-Intensive Probation (LSIP) (Table 39, Table 82-85)

The Limit Setter Intensive Probation (LSIP) was created in FY 2015 as a community-based supervision program designed for higher risk probationers. This program was preceded by the Adult Intensive Supervision Probation (AISP) Program. AISP was implemented statewide in FY 1982, as a community sentencing

alternative to incarceration for selected high risk adult offenders with extensive criminal histories. The program remains a sentencing option in cases in which the offense date occurred before October 1, 2013. Pursuant to HB13-250, offenses committed after October 1, 2013, are subject to LSIP eligibility screening and placement by probation. Consequently, the AISP program will no longer be a sentencing option for probationers with offenses committed after October 1, 2013. The LSIP program targets specific criminogenic needs with intensive interventions and requires accountability, with the goal of long-term behavior change and enhanced public safety. LSIP may be used for a probationer who has been under the supervision of probation for a period of time and a reassessment indicates the probationer's risk of re-offense has increased and the probationer meets the acceptance criteria of the intensive program.

Juvenile Intensive Supervision Probation (Table 39, Table 94-97)

The Juvenile Intensive Supervision Probation (JISP) Program was implemented in FY 1991 as a community sentencing option for selected high risk juvenile offenders. As a result of its proven effectiveness the General Assembly approved expansion of the program sufficient to allow its existence in all 22 judicial districts. The program is designed to deliver intensive case management to include monitoring of school progress, referral for remedial educational assistance, home visits, electronic monitoring, drug testing, skill building and treatment services, as required. The number of juveniles assigned to a JISP officer is capped at 18. In FY 2016 there were 167 juveniles sentenced to JISP and on June 30, 2016 there were 166 juveniles on JISP. In FY 2016, 77 juveniles (41%) successfully completed the program who might otherwise have served sentences in the Division of Youth Corrections.

Female Offender Program (Table 39, Table 90-93)

The Female Offender Program (FOP) was initially a grant funded pilot project developed in FY 1991, to intervene in the lives of high risk, substance abusing female offenders. In FY 1995 the General Assembly, based on the results of the pilot program, provided state funding in only 10 judicial districts. The program is designed to deliver intensive gender based case management to include frequent contact, skill building, regular employment or vocational/educational efforts, drug testing, home visits, electronic monitoring and participation in treatment, as required. The program was terminated in FY 2004 as a result of required budget reductions. Prior to the program's termination there was a 0% recidivism rate, for one year following termination from probation, for those offenders that successfully completed the program in FY 2001 and FY 2002. In FY 2005 the program was again funded to previous levels. The number of women assigned to each FOP officer is capped at 30. In FY 2016 there were 258 female offenders sentenced to FOP and on June 30, 2016 there were 360 in the program. In FY 2016, 93 women (55%) successfully completed the program who might otherwise have served sentences in jail, community corrections, or the Department of Corrections.

Sex Offender Intensive Supervision Probation (Table 39, Table 86-89)

The Sex Offender Intensive Supervision Program (SOISP) is designed to provide the highest level of supervision to adult sex offenders who are placed on probation. Although initially created in statute in 1998 to address the risk posed by lifetime supervision cases, the Colorado Legislature made a significant change to the statute in 2001. Pursuant to HB01-1229, all felony sex offenders convicted on or after July 1, 2001, are statutorily mandated to be supervised by the SOISP program. Any adult convicted of a felony sex offense who is sentenced to probation is required to be supervised by the Sex Offender Intensive Supervision Program.

The goal of intensive supervision probation for sex offenders is to minimize the risk to the public to the greatest extent possible, by holding probationers accountable for their present and past anti-social and criminal behavior, encouraging pro-social skill building, and assisting the probationer's ability to repair the harm caused by their actions, when possible. SOISP includes a combination of high level surveillance and monitoring; evidenced-based and best practice supervision strategies, physiological monitoring, and collaboration with Community Supervision Teams. Some sex offenders cannot or will not respond to treatment and there is no expectation that all sex offenders can be successful in treatment. Depending on the probationer, elements of community supervision may include restricted activities, daily contact with the probationer, curfew checks, home visitation, employment visitation and monitoring, drug and alcohol screening, and/or sex offense specific treatment to include the use of polygraph testing. SOISP consists of three phases, each with specific criteria that must be met prior to a reduction in the level of supervision. Movement within all phases is behaviorally-

based and guided by specific criteria. The program design anticipated a two-year period of supervision in the SOISP program but due to additional requirements developed since program inception, the average length of time for completion has increased to approximately 4 years. There were originally 46 probation officers appropriated for the program. Caseload sizes were capped at 25 probationers, for a program capacity of 1,150.

In FY 2016 there were 371 probationers sentenced to SOISP and on June 30, 2016 there were 1,374 on SOISP. In FY 2016 the program successfully terminated 182 offenders (62%) from the SOISP program who might otherwise have served sentences in the Department of Corrections.

Other Probation Programs

Private Probation (Table 39, Table 56-68)

Chief Justice Directive 16-01 (formerly 04-03 and 96-05), defines the priority use of probation resources and the circumstances under which districts may contract with private probation. Part III of the directive states that districts may enter into agreements with public or private entities for the provision of probation services, including investigation services and the supervision of lower risk adult probationers. Although not every judicial district has access to or utilizes a private provider, Colorado Probation has contracted for private probation services since FY 1996, due in part to the inadequacy of staff resources to supervise all offenders sentenced to probation at the level required by standard. In FY 2016 there were 7,122 new offenders sent to private probation for supervision. Of these 4,361 were on supervision for a DUI/DWAI while 2,761 were sentenced for some other criminal offense. On June 30, 2016 there were 15,644 offenders being managed under private probation service contracts. Of these, 9,890 were on supervision for a DUI/DWAI while 5,754 were on supervision for some other criminal offense. In FY 2016 private probation successfully terminated 6,434 DUI/DWAI offenders (87%) and another 2,915 criminal offenders (83%). By utilizing private probation for lower risk offenders. State probation departments can concentrate their resources on the higher risk offenders.

DUI/DWAI Offenders (Table 39, Table 41, Table 102-110)

In FY 2007 the Alcohol and Drug Driving Safety (ADDS) Program was fully integrated within each probation department. This integration provides an enhanced ability to deliver supervision for Drinking/Drug/ Driving offending population. The ADDS program conducts alcohol/drug evaluations and makes treatment recommendations for offenders convicted of driving under the influence of, or impaired by, drugs or alcohol. In FY 2016 the program completed 18,758 DUI/DWAI Evaluations for Colorado's county courts, excluding Denver County. In FY 2016 there were 2,277 offenders sentenced to monitoring. On June 30, 2016 there were 3,810 DUI/DWAI offenders being monitored by State Probation. In FY 2016 state probation successfully terminated 1,872 (86%) DUI monitored offenders. Other DUI/DWAI offenders who were sentenced to regular probation supervision are included in the Adult Probation section but are not separately identified.

Victim Services (Table 99-101)

In FY 1993 Colorado's General Assembly enacted victims' rights legislation for victims of personal crime. In 1996, the Victims' Rights Act was amended to require Colorado Probation departments to provide victim services. Each of the state's 23 probation departments provides services to eligible victims, who request to be notified, when the offender is placed on probation. In addition to providing referrals and general assistance, in FY 2016 Probation Victim Services Officers sent letters to 16,920 victims of crime informing them of their right to receive notification; of these victims, eighteen percent (2,992) requested receipt of the statutorily required notification. In FY 2016, there were a total of 13,074 critical probation notification events that occurred.

Grand Totals - Probation Adult Regular, Private, Juvenile Regular, Intensive Programs, Monitoring and Investigations FY2015 and FY2016

	Investigations/DUI Evaluations		New Clients		Clos	ures	Active as of June 30 (Supervision/Monitoring		
	FY 2015 FY 201		FY 2015	FY 2016	FY 2015	FY 2016	FY 2015	FY 2016	
State Adult Regular	13,613	14,351	35,136	38,962	26,564	27,274	49,886	53,813	
Adult Intensive Supervision (AISP/LSIP) ¹			680	596	859	652	822	699	
Sex Offender Intensive Supervision (SOISP)			349	371	356	327	1,452	1,374	
Female Offender Program (FOP)			222	258	220	210	294	360	
Private Probation Non- DUI/DWAI			3,221	2,761	3,828	3,560	6,128	5,754	
Private Probation DUI/DWAI			5,775	4,361	7,655	7,418	11,359	9,890	
State Monitored DUI/DWAI	18,597	18,758	2,390	2,277	2,806	2,171	3,997	3,810	
Grand Total Adult Population	32,210	33,109	47,773	49,586	42,288	41,612	73,938	75,700	

	Investigations		New C	Clients	Clos	ures	Active as of June 30 (Supervision)		
	FY 2015	FY 2016	FY 2015	FY 2016	FY 2015	FY 2016	FY 2015	FY 2016	
State Juvenile	1,287	1,219	3,290	3,172	2,805	2,566	3,770	3,745	
Juvenile Intensive Supervision (JISP)			172	167	226	193	208	166	
Grand Total Juvenile Population	1,287	1,219	3,462	3,339	3,031	2,759	3,978	3,911	

	•	tions/DUI ations	New C	Clients	Clos	ures		of June 30 h/Monitoring)
	FY 2015	FY 2016	FY 2015	FY 2016	FY 2015	FY 2016	FY 2015	FY 2016
Grand Total Adult and Juvenile Population	33,497	34,328	51,235	52,925	45,319	44,371	77,916	79,611

¹Adult Intensive Supervision (AISP/LSIP): FY 2015/2016 Adult Intensive Supervision Probation contains both AISP and Limit Setter-Intensive Probation (LSIP) clients. On October 1, 2013, LSIP replaces AISP as a sentencing option. LSIP was created as a community based supervision program designed for higher risk probationers.

TABLE 39

FY 2016 Colorado Adult Probation State Regular and Non-DUI/DWAI Private Combined Successful/Unsuccessful Terminations

Note: Because adult state and private programs are reported separately, this summary table was created to identify termination rates for all non-DUI adult probationers. A similar table was not created for juveniles because all supervision is provided by state probation.

	SU	CCESSFUL TE	ERMINATIO	NS			UNSUC	CESSFUL	TERMINAT	IONS						
TYPE:		•														
ITPE:		Succes	stul			Revok	ed			Abscon	ded			Total Termi	nations	
	State	Private (Non- DUI/DWAI)	TOT	ſAL	Private (Non- State DUI/DWAI) TOTAL				State	Private (Non- DUI/DWAI)				Private (Non- State DUI/DWAI) TOT		TAL
DISTRICT	Number	Number	Number	%	Number	Number	Number	%	Number	Number	Number	%	Number	Number	Number	%
1	1,541	438	1,979	64%	744	70	814	26%	268	43	311	10%	2,553	551	3,104	100%
2	1,151	0	1,151	53%	450	0	450	21%	585	0	585	27%	2,186	0	2,186	100%
3	122	0	122	75%	21	0	21	13%	19	0	19	12%	162	0	162	100%
4	956	313	1,269	57%	496	24	520	24%	379	43	422	19%	1,831	380	2,211	100%
5	509	48	557	76%	76 0 76 10%				96	3	99	14%	681	51	732	100%
6	277	0	277	72%	62	0	62	16%	45	0	45	12%	384	0	384	100%
7	335	1	336	74%	57	0	57	12%	64	0	64	14%	456	1	457	100%
8	1,035	341	1,376	69%	245	35	280	14%	252	72	324	16%	1,532	448	1,980	100%
9	300	0	300	79%	43	0	43	11%	38	0	38	10%	381	0	381	100%
10	521	69	590	53%	295	3	298	27%	225	9	234	21%	1,041	81	1,122	100%
11	426	28	454	71%	115	0	115	18%	70	1	71	11%	611	29	640	100%
12	258	11	269	59%	119	1	120	26%	62	3	65	14%	439	15	454	100%
13	519	5	524	74%	99	0	99	14%	84	0	84	12%	702	5	707	100%
14	241	0	241	75%	46	0	46	14%	34	0	34	11%	321	0	321	100%
15	77	0	77	73%	15	0	15	14%	14	0	14	13%	106	0	106	100%
16	85	0	85	55%	48	0	48	31%	22	0	22	14%	155	0	155	100%
17	3,041	228	3,269	66%	942	25	967	20%	674	35	709	14%	4,657	288	4,945	100%
18	1,601	794	2,395	68%	674	47	721	20%	388	35	423	12%	2,663	876	3,539	100%
19	1,106	74	1,180	70%	327	7	334	20%	170	10	180	11%	1,603	91	1,694	100%
20	620	430	1,050	70%	195	61	256	17%	138	52	190	13%	953	543	1,496	100%
21	446	134	580	68%	156	19	175	20%	84	19	103	12%	686	172	858	100%
22	109	1	110	48%	61	0	61	26%	59	1	60	26%	229	2	231	100%
STATE	15,276	2,915	18,191	65%	5,286	292	5,578	20%	3,770	326	4,096	15%	24,332	3,533	27,865	100%

Key:

Successful Terminations: This number includes the state successful terminations and private (Non-DUI/DWAI) successful terminations.

Unsuccessful Terminations: This column includes those probationers who were revoked or absconded. A revocation is defined as a termination from probation supervision for a technical violation, new misdemeanor, or new felony. A revocation to Community Corrections is NOT included in this section. These offenders are not included on this table as they are still under the supervision and jurisdiction of probation. Absconded refers to probationers who become fugitives and are no longer compliant with probation supervision.

Total Terminations: This table includes: successful terminations, revocations and absconders from probation supervision. Additional types of probation closures are included in Table 48 and Table 62.

COLORADO PROBATION: REGULAR ADULT STATE PROBATION

FY 2016 Colorado State Adult Probation Investigations

TYPE:	Sex Off Investig		Pre-Sen Investig		DUI/D Evaluat		Updated Senter Investiga	nce	Intake Eva	aluations	Inters Investigat Colora	ions to	Adminis Investig (additiona	ations	TOT INVESTIG	
DISTRICT	Number	%	Number	%	Number	%	Number	%	Number	%	Number	%	Number	%	Number	%
1	179	5%	1,154	33%	1,872	53%	62	2%	0	0%	64	2%	218	6%	3,549	100%
2	150	6%	1,511	63%	147	6%	20	1%	269	11%	98	4%	187	8%	2,382	100%
3	0	0%	66	50%	63	48%	0	0%	0	0%	0	0%	2	2%	131	100%
4	157	4%	873	21%	2,581	63%	2	0%	0	0%	163	4%	329	8%	4,105	100%
5	20	2%	121	12%	800	79%	3	0%	17	2%	10	1%	41	4%	1,012	100%
6	8	1%	286	40%	356	49%	5	1%	0	0%	27	4%	38	5%	720	100%
7	13	1%	171	19%	482	53%	19	2%	79	9%	15	2%	131	14%	910	100%
8	93	3%	713	24%	1,662	56%	78	3%	0	0%	81	3%	352	12%	2,979	100%
9	13	2%	225	28%	472	59%	5	1%	20	2%	13	2%	53	7%	801	100%
10	30	4%	151	19%	496	62%	6	1%	6	1%	35	4%	71	9%	795	100%
11	12	2%	90	18%	325	64%	3	1%	12	2%	18	4%	46	9%	506	100%
12	6	1%	295	36%	229	28%	0	0%	223	28%	12	1%	45	6%	810	100%
13	21	3%	201	29%	338	48%	20	3%	1	0%	5	1%	117	17%	703	100%
14	8	1%	132	22%	354	60%	4	1%	10	2%	6	1%	76	13%	590	100%
15	1	1%	61	33%	116	63%	0	0%	0	0%	1	1%	5	3%	184	100%
16	6	2%	173	48%	104	29%	1	0%	14	4%	4	1%	62	17%	364	100%
17	113	3%	722	21%	2,461	71%	13	0%	0	0%	56	2%	119	3%	3,484	100%
18	151	4%	406	9%	3,573	83%	0	0%	0	0%	90	2%	75	2%	4,295	100%
19	89	4%	785	34%	1,148	50%	4	0%	0	0%	14	1%	259	11%	2,299	100%
20	45	6%	234	29%	406	50%	0	0%	0	0%	42	5%	89	11%	816	100%
21	42	3%	399	29%	633	46%	26	2%	0	0%	28	2%	236	17%	1,364	100%
22	11	4%	130	42%	140	45%	0	0%	5	2%	4	1%	20	6%	310	100%
STATE	1,168	4%	8,899	27%	18,758	57%	271	1%	656	2%	786	2%	2,571	8%	33,109	100%
enver County ²	0	0%	0	0%	2,302	100%	0	0%	0	0%	0	0%	0	0%	2,302	100%
STATE TOTAL (with Denver County)	1,168	3%	8,899	25%	21,060	59%	271	1%	656	2%	786	2%	2,571	7%	35,411	100%

¹DUI/DWAI Evaluations: In previous annual reports this data was reported in Table 94. As of FY 2008 this information is now included in this table.

²Denver County: Colorado Judicial contracts with the Denver County Court for alcohol evaluations. Denver County Court is not part of the State Court data system, therefore this data is reported by Denver County for inclusion in this table.

FY 2016 Colorado State Adult Probation New Clients by Offense Type

									Other (o			
									coded wi		TOTAL	NEW
TYPE:	Feld	ony	Misdem	eanor	Petty Of	fense	Traff	ic	law cla	ass) ¹	CLIE	NTS
DISTRICT	Number	%	Number	%	Number	%	Number	%	Number	%	Number	%
1	1,021	31%	2,206	67%	76	2%	5	0%	0	0%	3,308	100%
2	1,923	60%	1,283	40%	0	0%	0	0%	0	0%	3,206	100%
3	44	21%	158	75%	4	2%	5	2%	0	0%	211	100%
4	1,859	44%	2,357	56%	7	0%	7	0%	5	0%	4,235	100%
5	253	23%	800	73%	38	3%	7	1%	0	0%	1,098	100%
6	165	27%	438	72%	5	1%	4	1%	0	0%	612	100%
7	177	25%	526	74%	9	1%	2	0%	0	0%	714	100%
8	788	23%	2,528	73%	109	3%	34	1%	1	0%	3,460	100%
9	204	30%	435	65%	26	4%	3	0%	1	0%	669	100%
10	464	28%	1,185	71%	3	0%	19	1%	1	0%	1,672	100%
11	154	18%	664	79%	15	2%	9	1%	0	0%	842	100%
12	130	22%	446	74%	19	3%	4	1%	1	0%	600	100%
13	184	21%	674	77%	13	1%	8	1%	1	0%	880	100%
14	117	27%	316	72%	4	1%	3	1%	0	0%	440	100%
15	52	39%	79	59%	2	2%	0	0%	0	0%	133	100%
16	95	36%	166	62%	5	2%	0	0%	0	0%	266	100%
17	1,033	19%	4,401	80%	82	1%	16	0%	1	0%	5,533	100%
18	1,215	21%	4,454	77%	52	1%	21	0%	8	0%	5,750	100%
19	646	24%	1,952	74%	20	1%	27	1%	2	0%	2,647	100%
20	508	32%	1,044	66%	34	2%	4	0%	0	0%	1,590	100%
21	389	48%	415	51%	3	0%	2	0%	0	0%	809	100%
22	61	21%	223	78%	2	1%	1	0%	0	0%	287	100%
STATE	11,482	29%	26,750	69%	528	1%	181	0%	21	0%	38,962	100%

¹Other (offense coded without a law class): Programing enhancements completed in FY2016 have increased the ability to capture offense class types which significantly reduced the number of cases in the "other" category.

FY 2016 Colorado State Adult Probation New Clients by Court of Origin

TYPE:	District	Court	County	Court	Interstate Tr Color		TOTAL NEV	
DISTRICT	Number	%	Number	%	Number	%	Number	%
1	1,633	49%	1,620	49%	55	2%	3,308	100%
2	3,137	98%	12	0%	57	2%	3,206	100%
3	85	40%	122	58%	4	2%	211	100%
4	2,166	51%	1,944	46%	125	3%	4,235	100%
5	403	37%	681	62%	14	1%	1,098	100%
6	236	39%	346	57%	30	5%	612	100%
7	301	42%	395	55%	18	3%	714	100%
8	1,141	33%	2,278	66%	41	1%	3,460	100%
9	301	45%	358	54%	10	1%	669	100%
10	915	55%	729	44%	28	2%	1,672	100%
11	332	39%	491	58%	19	2%	842	100%
12	285	48%	298	50%	17	3%	600	100%
13	344	39%	526	60%	10	1%	880	100%
14	204	46%	231	53%	5	1%	440	100%
15	73	55%	56	42%	4	3%	133	100%
16	141	53%	120	45%	5	2%	266	100%
17	2,178	39%	3,286	59%	69	1%	5,533	100%
18	2,053	36%	3,649	63%	48	1%	5,750	100%
19	1,066	40%	1,522	57%	59	2%	2,647	100%
20	881	55%	660	42%	49	3%	1,590	100%
21	479	59%	301	37%	29	4%	809	100%
22	114	40%	163	57%	10	3%	287	100%
STATE	18,468	47%	19,788	51%	706	2%	38,962	100%

FY 2016 Colorado State Adult Probation New Clients by Supervision Type

TYPE:	Proba	ation	Proba Revoke Re-sent	d and	Inters Transfe Color	ers to	Cour Supervis Other Co Probation	ion from olorado	Direct Se Comm Correc	unity	Defer Judgme Sente	nt and	Diversion Supervis Proba	sed by	TOTAL CLIE	
DISTRICT	Number	%	Number	%	Number	%	Number	%	Number	%	Number	%	Number	%	Number	%
1	2,785	84%	103	3%	55	2%	203	6%	123	4%	34	1%	5	0%	3,308	100%
2	2,236	70%	237	7%	57	2%	163	5%	178	6%	335	10%	0	0%	3,206	100%
3	113	54%	4	2%	4	2%	41	19%	2	1%	47	22%	0	0%	211	100%
4	3,046	72%	68	2%	125	3%	278	7%	104	2%	614	14%	0	0%	4,235	100%
5	708	64%	16	1%	14	1%	122	11%	22	2%	217	20%	0	0%	1,099	100%
6	350	57%	12	2%	30	5%	49	8%	13	2%	158	26%	0	0%	612	100%
7	392	55%	8	1%	18	3%	134	19%	17	2%	145	20%	0	0%	714	100%
8	2,396	69%	85	2%	41	1%	203	6%	85	2%	650	19%	0	0%	3,460	100%
9	445	67%	2	0%	10	1%	108	16%	21	3%	83	12%	0	0%	669	100%
10	1,048	63%	24	1%	28	2%	165	10%	24	1%	382	23%	0	0%	1,671	100%
11	495	59%	20	2%	19	2%	79	9%	5	1%	224	27%	0	0%	842	100%
12	362	60%	11	2%	17	3%	61	10%	15	3%	134	22%	0	0%	600	100%
13	613	70%	19	2%	10	1%	87	10%	20	2%	131	15%	0	0%	880	100%
14	281	64%	2	0%	5	1%	66	15%	11	3%	75	17%	0	0%	440	100%
15	67	50%	0	0%	4	3%	20	15%	9	7%	33	25%	0	0%	133	100%
16	165	62%	1	0%	5	2%	57	21%	16	6%	22	8%	0	0%	266	100%
17	4,447	80%	149	3%	69	1%	489	9%	166	3%	213	4%	0	0%	5,533	100%
18	4,434	77%	80	1%	48	1%	311	5%	105	2%	772	13%	0	0%	5,750	100%
19	1,903	72%	24	1%	59	2%	347	13%	74	3%	240	9%	0	0%	2,647	100%
20	1,094	69%	37	2%	49	3%	124	8%	40	3%	246	15%	0	0%	1,590	100%
21	566	70%	11	1%	29	4%	94	12%	62	8%	47	6%	0	0%	809	100%
22	162	56%	7	2%	10	3%	34	12%	6	2%	67	23%	1	0%	287	100%
STATE	28,108	72%	920	2%	706	2%	3,235	8%	1,118	3%	4,869	12%	6	0%	38,962	100%

Note: Percentages may not total 100 percent because of rounding.

Key: Diversion to be Supervised by Probation : cases sentenced to probation that are supervised as part of a deferred prosecution agreement

Г

FY 2016 Colorado State Adult Probation New Clients by Gender

TYPE:	Fem	ale	Ма	le	Unkno	own	TOTAL NEV	
DISTRICT	Number	%	Number	%	Number	%	Number	%
1	914	28%	2,389	72%	5	0%	3,308	100%
2	771	24%	2,435	76%	0	0%	3,206	100%
3	65	31%	146	69%	0	0%	211	100%
4	1,130	27%	3,103	73%	2	0%	4,235	100%
5	233	21%	865	79%	1	0%	1,099	100%
6	158	26%	452	74%	2	0%	612	100%
7	170	24%	543	76%	1	0%	714	100%
8	920	27%	2,539	73%	1	0%	3,460	100%
9	151	23%	517	77%	1	0%	669	100%
10	477	29%	1,193	71%	1	0%	1,671	100%
11	222	26%	620	74%	0	0%	842	100%
12	167	28%	433	72%	0	0%	600	100%
13	233	26%	647	74%	0	0%	880	100%
14	106	24%	332	75%	2	0%	440	100%
15	35	26%	97	73%	1	1%	133	100%
16	91	34%	175	66%	0	0%	266	100%
17	1,364	25%	4,167	75%	2	0%	5,533	100%
18	1,579	27%	4,169	73%	2	0%	5,750	100%
19	702	27%	1,942	73%	3	0%	2,647	100%
20	441	28%	1,147	72%	2	0%	1,590	100%
21	240	30%	566	70%	3	0%	809	100%
22	77	27%	208	72%	2	1%	287	100%
STATE	10,246	26%	28,685	74%	31	0%	38,962	100%

FY 2016 Colorado State Adult Probation New Clients by Age

TYPE:	12-17 Y	ears*	18-20 Y	′ears	21-24 ነ	/ears	25-32	Years	33-39	Years	40 and	above	Unkno	own	TOTAL CLIE	
DISTRICT	Number	%	Number	%	Number	%	Number	%	Number	%	Number	%	Number	%	Number	%
1	13	0%	177	5%	450	14%	1,036	31%	644	19%	988	30%	0	0%	3,308	100%
2	1	0%	230	7%	545	17%	1,004	31%	594	19%	832	26%	0	0%	3,206	100%
3	0	0%	15	7%	41	19%	57	27%	36	17%	62	29%	0	0%	211	100%
4	1	0%	293	7%	643	15%	1,308	31%	843	20%	1,146	27%	1	0%	4,235	100%
5	10	1%	64	6%	168	15%	395	36%	176	16%	286	26%	0	0%	1,099	100%
6	0	0%	41	7%	92	15%	178	29%	119	19%	182	30%	0	0%	612	100%
7	0	0%	51	7%	105	15%	185	26%	132	18%	241	34%	0	0%	714	100%
8	8	0%	316	9%	661	19%	999	29%	589	17%	887	26%	0	0%	3,460	100%
9	2	0%	47	7%	98	15%	213	32%	141	21%	167	25%	1	0%	669	100%
10	1	0%	137	8%	293	18%	494	30%	315	19%	430	26%	1	0%	1,671	100%
11	4	0%	65	8%	127	15%	231	27%	141	17%	274	33%	0	0%	842	100%
12	3	1%	40	7%	101	17%	182	30%	110	18%	164	27%	0	0%	600	100%
13	3	0%	67	8%	149	17%	258	29%	152	17%	251	29%	0	0%	880	100%
14	2	0%	43	10%	67	15%	119	27%	72	16%	137	31%	0	0%	440	100%
15	2	2%	9	7%	20	15%	32	24%	30	23%	40	30%	0	0%	133	100%
16	0	0%	16	6%	33	12%	82	31%	62	23%	73	27%	0	0%	266	100%
17	19	0%	384	7%	888	16%	1,705	31%	1,050	19%	1,486	27%	1	0%	5,533	100%
18	27	0%	395	7%	920	16%	1,697	30%	1,083	19%	1,628	28%	0	0%	5,750	100%
19	6	0%	212	8%	426	16%	767	29%	492	19%	744	28%	0	0%	2,647	100%
20	3	0%	151	9%	299	19%	488	31%	255	16%	394	25%	0	0%	1,590	100%
21	0	0%	50	6%	127	16%	234	29%	143	18%	255	32%	0	0%	809	100%
22	0	0%	19	7%	37	13%	84	29%	60	21%	87	30%	0	0%	287	100%
STATE	105	0%	2,822	7%	6,290	16%	11,748	30%	7,239	19%	10,754	28%	4	0%	38,962	100%

*12-17 Years: DUI/DWAI and underage consumption convictions for probationers under the age of 18 are captured as "adult offenses".

FY 2016 Colorado State Adult Probation New Clients by Ethnic Group¹

TYPE:	Cauca	asian	African A	African American		Asian		Hispanic		Native American		er	TOTAL CLIE	
DISTRICT	Number	%	Number	%	Number	%	Number	%	Number	%	Number	%	Number	%
1	2,818	85%	185	6%	29	1%	225	7%	20	1%	31	1%	3,308	100%
2	2,146	67%	667	21%	37	1%	323	10%	21	1%	12	0%	3,206	100%
3	163	77%	3	1%	1	1%	43	20%	0	0%	1	1%	211	100%
4	2,977	70%	589	14%	43	1%	546	13%	25	1%	55	1%	4,235	100%
5	966	88%	28	3%	4	0%	90	8%	4	0%	7	1%	1,099	100%
6	452	74%	7	1%	1	0%	59	10%	78	13%	15	2%	612	100%
7	605	85%	11	2%	0	0%	83	12%	6	1%	9	1%	714	100%
8	3,084	89%	122	4%	12	0%	203	6%	8	0%	31	1%	3,460	100%
9	588	88%	6	1%	1	0%	67	10%	0	0%	7	1%	669	100%
10	818	49%	76	5%	4	0%	722	43%	27	2%	24	1%	1,671	100%
11	782	93%	7	1%	2	0%	38	5%	3	0%	10	1%	842	100%
12	376	63%	13	2%	1	0%	197	33%	8	1%	5	1%	600	100%
13	730	83%	26	3%	2	0%	107	12%	9	1%	6	1%	880	100%
14	390	89%	4	1%	0	0%	36	8%	4	1%	6	1%	440	100%
15	97	73%	1	1%	0	0%	34	26%	0	0%	1	1%	133	100%
16	180	68%	9	3%	0	0%	76	29%	0	0%	1	0%	266	100%
17	4,701	85%	386	7%	57	1%	344	6%	14	0%	31	1%	5,533	100%
18	3,829	67%	888	15%	123	2%	809	14%	32	1%	69	1%	5,750	100%
19	2,105	80%	79	3%	17	1%	414	16%	12	0%	20	1%	2,647	100%
20	1,398	88%	73	5%	17	1%	80	5%	5	0%	17	1%	1,590	100%
21	698	86%	25	3%	0	0%	75	9%	6	1%	5	1%	809	100%
22	161	56%	0	0%	0	0%	24	8%	95	33%	7	2%	287	100%
STATE	30,064	77%	3,205	8%	351	1%	4,595	12%	377	1%	370	1%	38,962	100%

¹ Ethnic Group: This information is entered by court staff from information provided in the summons, affidavit, arrest report or complaint filed with the court. Note: Percentages may not total 100 percent because of rounding.

FY 2016 Colorado State Adult Probation Successful/Unsuccessful Terminations

	SUCCESSFUL T	ERMINATIONS		UNSUCCESSFUL					
TYPE:	Successful		Revo	oked	Absco	nded	TOTAL TERMINATIONS		
DISTRICT	Number	%	Number	%	Number	%	Number	%	
1	1,541	60%	744	29%	268	10%	2,553	100%	
2	1,151	53%	450	21%	585	27%	2,186	100%	
3	122	75%	21	13%	19	12%	162	100%	
4	956	52%	496	27%	379	21%	1,831	100%	
5	509	75%	76	11%	96	14%	681	100%	
6	277	72%	62	16%	45	12%	384	100%	
7	335	73%	57	13%	64	14%	456	100%	
8	1,035	68%	245	16%	252	16%	1,532	100%	
9	300	79%	43	11%	38	10%	381	100%	
10	521	50%	295	28%	225	22%	1,041	100%	
11	426	70%	115	19%	70	11%	611	100%	
12	258	59%	119	27%	62	14%	439	100%	
13	519	74%	99	14%	84	12%	702	100%	
14	241	75%	46	14%	34	11%	321	100%	
15	77	73%	15	14%	14	13%	106	100%	
16	85	55%	48	31%	22	14%	155	100%	
17	3,041	65%	942	20%	674	14%	4,657	100%	
18	1,601	60%	674	25%	388	15%	2,663	100%	
19	1,106	69%	327	20%	170	11%	1,603	100%	
20	620	65%	195	20%	138	14%	953	100%	
21	446	65%	156	23%	84	12%	686	100%	
22	109	48%	61	27%	59	26%	229	100%	
STATE	15,276	63%	5,286	22%	3,770	15%	24,332	100%	

Key: Successful Terminations: This column is exclusively state successful terminations.

Unsuccessful Terminations: This column includes those probationers who were revoked or absconded. A revocation is defined as a termination from probation supervision for a technical violation, new misdemeanor, or new felony. A revocation to Community Corrections is NOT included in this section because these offenders are still under the supervision and jurisdiction of probation. Absconded refers to probationers who become fugitives and are no longer compliant with probation supervision.

Total Terminations: This table includes: successful terminations, revocations and absconders from probation supervision. Additional types of state adult probation closures are included in Table 49.

TYPE:	Succe	ssful	Revo	ked	Absco	nded	Comm Correc Disch	tions	Depo	rted	Dea	th	Adminis Clos		TOT CLOSI		Courtesy	Transfers ¹
DISTRICT	Number	%	Number	%	Number	%	Number	%	Number	%	Number	%	Number	%	Number	%	Number	DISTRICT
1	1,541	51%	744	25%	268	9%	329	11%	10	0%	37	1%	91	3%	3,020	100%	250	1
2	1,151	43%	450	17%	585	22%	335	12%	41	2%	22	1%	97	4%	2,681	100%	227	2
3	122	73%	21	13%	19	11%	3	2%	1	1%	1	1%	1	1%	168	100%	39	3
4	956	44%	496	23%	379	18%	255	12%	6	0%	30	1%	43	2%	2,165	100%	272	4
5	509	70%	76	11%	96	13%	29	4%	8	1%	4	1%	0	0%	722	100%	101	5
6	277	69%	62	15%	45	11%	12	3%	0	0%	1	0%	6	1%	403	100%	39	6
7	335	69%	57	12%	64	13%	11	2%	1	0%	12	2%	3	1%	483	100%	99	7
8	1,035	61%	245	14%	252	15%	127	8%	1	0%	26	2%	6	0%	1,692	100%	182	8
9	300	72%	43	10%	38	9%	28	7%	4	1%	3	1%	1	0%	417	100%	81	9
10	521	46%	295	26%	225	20%	72	6%	4	0%	17	1%	3	0%	1,137	100%	151	10
11	426	67%	115	18%	70	11%	5	1%	0	0%	16	3%	8	1%	640	100%	63	11
12	258	52%	119	24%	62	12%	49	10%	0	0%	4	1%	7	1%	499	100%	50	12
13	519	68%	99	13%	84	11%	43	6%	0	0%	6	1%	9	1%	760	100%	78	13
14	241	71%	46	14%	34	10%	10	3%	0	0%	5	1%	2	1%	338	100%	62	14
15	77	57%	15	11%	14	10%	28	21%	0	0%	0	0%	0	0%	134	100%	14	15
16	85	46%	48	26%	22	12%	23	13%	0	0%	4	2%	1	1%	183	100%	46	16
17	3,041	61%	942	19%	674	13%	269	5%	35	1%	14	0%	25	1%	5,000	100%	553	17
18	1,601	53%	674	23%	388	13%	223	7%	21	1%	57	2%	30	1%	2,994	100%	278	18
19	1,106	63%	327	19%	170	10%	117	7%	11	1%	15	1%	12	1%	1,758	100%	314	19
20	620	60%	195	19%	138	13%	50	5%	4	0%	7	1%	24	2%	1,038	100%	144	20
21	446	56%	156	19%	84	10%	86	11%	5	1%	16	2%	9	1%	802	100%	109	21
22	109	45%	61	25%	59	25%	9	4%	0	0%	2	1%	0	0%	240	100%	25	22
STATE	15,276	56%	5,286	19%	3,770	14%	2,113	8%	152	1%	299	1%	378	1%	27,274	100%	3,177	STATE

¹Courtesy Transfers: Beginning in FY 2008 courtesy transfers were removed from "Total Closures" as they are accounted for within the existing closure categories. They are reported separately to track the cases transferred between districts.

FY 2016 Colorado State Adult Probation Type of Revocation

TYPE:	New Felony		New Misd	emeanor	Techi	nical	TOTAL REVOCATIONS		
DISTRICT	Number	%	Number	%	Number	%	Number	%	
1	84	11%	120	16%	540	73%	744	100%	
2	85	19%	50	11%	315	70%	450	100%	
3	1	5%	2	10%	18	86%	21	100%	
4	149	30%	38	8%	309	62%	496	100%	
5	16	21%	17	22%	43	57%	76	100%	
6	6	10%	4	6%	52	84%	62	100%	
7	6	11%	8	14%	43	75%	57	100%	
8	45	18%	52	21%	148	60%	245	100%	
9	4	9%	10	23%	29	67%	43	100%	
10	45	15%	75	25%	175	59%	295	100%	
11	13	11%	16	14%	86	75%	115	100%	
12	10	8%	8	7%	101	85%	119	100%	
13	14	14%	19	19%	66	67%	99	100%	
14	7	15%	8	17%	31	67%	46	100%	
15	2	13%	0	0%	13	87%	15	100%	
16	1	2%	4	8%	43	90%	48	100%	
17	118	13%	235	25%	589	63%	942	100%	
18	112	17%	183	27%	379	56%	674	100%	
19	42	13%	83	25%	202	62%	327	100%	
20	21	11%	45	23%	129	66%	195	100%	
21	41	26%	43	28%	72	46%	156	100%	
22	2	3%	5	8%	54	89%	61	100%	
STATE	824	16%	1,025	19%	3,437	65%	5,286	100%	

Key: New Felony: Includes revocations for a new felony offense committed while on probation supervision.

New Misdemeanor: Includes revocations for a new misdemeanor offense committed while on probation supervision.

Technical: Includes revocations for technical probation supervision violations (e.g. drug use, non-compliance).

Total Revocations: Total includes all felony, misdemeanor, and technical violations resulting in a revocation from probation.

FY 2016 **Colorado State Adult Probation** Length of Stay

TYPE:	0-12 months		13-24 m	onths	25-36 months		37 + m	onths	TOTAL CL	TOTAL CLOSURES		
DISTRICT	Number	%	Number	%	Number	%	Number	%	Number	%		
1	998	33%	1,194	40%	531	18%	297	10%	3,020	100%		
2	1,007	38%	998	37%	363	14%	313	12%	2,681	100%		
3	70	42%	64	38%	24	14%	10	6%	168	100%		
4	782	36%	769	36%	321	15%	293	14%	2,165	100%		
5	333	46%	268	37%	78	11%	43	6%	722	100%		
6	176	44%	142	35%	52	13%	33	8%	403	100%		
7	179	37%	193	40%	60	12%	51	11%	483	100%		
8	636	38%	599	35%	245	14%	212	13%	1,692	100%		
9	152	36%	173	41%	55	13%	37	9%	417	100%		
10	431	38%	440	39%	172	15%	94	8%	1,137	100%		
11	292	46%	215	34%	85	13%	48	8%	640	100%		
12	247	49%	175	35%	57	11%	20	4%	499	100%		
13	296	39%	313	41%	86	11%	65	9%	760	100%		
14	82	24%	131	39%	71	21%	54	16%	338	100%		
15	47	35%	55	41%	18	13%	14	10%	134	100%		
16	65	36%	73	40%	30	16%	15	8%	183	100%		
17	2,235	45%	1,824	36%	570	11%	371	7%	5,000	100%		
18	940	31%	1,120	37%	534	18%	400	13%	2,994	100%		
19	534	30%	811	46%	230	13%	183	10%	1,758	100%		
20	411	40%	419	40%	130	13%	78	8%	1,038	100%		
21	228	28%	284	35%	152	19%	138	17%	802	100%		
22	104	43%	93	39%	30	13%	13	5%	240	100%		
STATE	10,245	38%	10,353	38%	3,894	14%	2,782	10%	27,274	100%		

FY 2016 Colorado State Adult and All Private Adult Probation Active Clients on June 30, 2016

ТҮРЕ	TOTAL REGU SUPER CLIE	JLAR RVISED	TOTAL DUI/DWAI CLIE	PRIVATE	TOTAL D PRIVATE		TOTAL STATE REGULAR SUPERVISED & PRIVATE PROBATION POPULATION		
DISTRICT	Number	%	Number	%	Number	%	Number	%	
1	5,429	66%	958	12%	1,777	22%	8,164	100%	
2	5,083	100%	0	0%	0	0%	5,083	100%	
3	307	100%	0	0%	0	0%	307	100%	
4	5,469	70%	1,175	15%	1,180	15%	7,824	100%	
5	1,136	83%	95	7%	133	10%	1,364	100%	
6	843	100%	0	0%	2	0%	845	100%	
7	1,121	100%	0	0%	0	0%	1,121	100%	
8	3,768	75%	403	8%	823	16%	4,994	100%	
9	998	99%	4	0%	2	0%	1,004	100%	
10	2,459	84%	57	2%	420	14%	2,936	100%	
11	990	84%	17	1%	165	14%	1,172	100%	
12	862	100%	0	0%	1	0%	863	100%	
13	1,269	100%	1	0%	2	0%	1,272	100%	
14	732	100%	0	0%	0	0%	732	100%	
15	266	100%	0	0%	0	0%	266	100%	
16	403	100%	0	0%	0	0%	403	100%	
17	7,807	93%	354	4%	245	3%	8,406	100%	
18	6,996	60%	1,479	13%	3,229	28%	11,704	100%	
19	3,588	84%	198	5%	495	12%	4,281	100%	
20	2,019	52%	637	16%	1,221	31%	3,877	100%	
21	1,859	77%	376	15%	195	8%	2,430	100%	
22	409	100%	0	0%	0	0%	409	100%	
STATE	53,813	77%	5,754	8%	9,890	14%	69,457	100%	

FY 2016 Colorado State Adult Probation Active Client Risk Levels¹ on June 30, 2016

Risk Levels:	New: w/iı first 30 da supervisio date	nys of n start	Maxir	num	Medi	um	Minin	num	Adminis	strative	Comm Correc		Inters Transf Another	er to	TOTAL PROB/ CLIE	ATION
DISTRICT	Number	%	Number	%	Number	%	Number	%	Number	%	Number	%	Number	%	Number	%
1	132	2%	603	11%	1,501	28%	1,694	31%	1,003	18%	334	6%	162	3%	5,429	100%
2	20	0%	892	18%	1,312	26%	1,059	21%	1,313	26%	379	7%	108	2%	5,083	100%
3	15	5%	94	31%	78	25%	60	20%	37	12%	9	3%	14	5%	307	100%
4	52	1%	795	15%	1,691	31%	1,356	25%	1,214	22%	69	1%	292	5%	5,469	100%
5	38	3%	97	9%	179	16%	516	45%	177	16%	49	4%	80	7%	1,136	100%
6	13	2%	130	15%	210	25%	327	39%	59	7%	31	4%	73	9%	843	100%
7	20	2%	213	19%	299	27%	441	39%	65	6%	50	4%	33	3%	1,121	100%
8	161	4%	701	19%	901	24%	1,025	27%	490	13%	280	7%	210	6%	3,768	100%
9	34	3%	112	11%	154	15%	471	46%	122	12%	53	5%	52	5%	998	100%
10	77	3%	379	15%	671	27%	604	25%	635	26%	70	3%	23	1%	2,459	100%
11	41	4%	209	21%	266	27%	208	21%	217	22%	24	2%	25	3%	990	100%
12	8	1%	83	10%	203	24%	382	44%	135	16%	34	4%	17	2%	862	100%
13	26	2%	171	13%	279	22%	487	38%	171	13%	65	5%	70	6%	1,269	100%
14	15	2%	103	14%	161	22%	275	38%	90	12%	44	6%	44	6%	732	100%
15	6	2%	51	19%	56	21%	97	36%	13	5%	27	10%	16	6%	266	100%
16	7	2%	74	18%	116	29%	129	32%	48	12%	18	4%	11	3%	403	100%
17	192	2%	988	13%	2,283	29%	2,296	29%	1,589	20%	321	4%	138	2%	7,807	100%
18	167	2%	702	10%	2,552	36%	1,439	21%	1,507	22%	319	5%	310	4%	6,996	100%
19	79	2%	413	12%	823	23%	1,324	37%	601	17%	207	6%	141	4%	3,588	100%
20	16	1%	286	14%	428	21%	551	27%	532	26%	87	4%	119	6%	2,019	100%
21	20	1%	266	14%	436	23%	497	27%	277	15%	253	14%	110	6%	1,859	100%
22	15	4%	65	16%	118	29%	126	31%	52	13%	16	4%	17	4%	409	100%
STATE	1,154	2%	7,427	14%	14,717	28%	15,364	30%	10,347	19%	2,739	5%	2,065	4%	53,813	100%

¹The risk levels include regular adult supervision, domestic violence, sex offender (Non-SOISP), problem solving court, mental health and economic crime. Detailed supervision levels for each regular adult supervision, domestic violence, sex offender (Non-SOISP), problem solving court, mental health and economic crime can be found on Tables 54 and 55.

TABLE 54

FY 2016 Colorado State Adult Probation Regular Adult, Domestic Violence and Sex Offender Caseloads Active Client Risk Levels on June 30, 2016

					Regul	ar Adu	lt					Domestic Violence									ç	Sex Of	ifende	rs (No	n-SOI	SP)*						
Diak	Deer		Dan		Dee		_		Dee		Risk		N/			-				Ι.		Risk	-	Sex	_	ex		ex				
Risk Level:	Reg Maxir		Reg Med		Reg Mini		- 5	jular strative	Reg To		Level:	_	V mum	_	oV dium	D Miniı	-	D' Adminis	-		OV otal	Level:	_	ender kimum		ender dium	Offe Mini		Sex Of Admini	ffender strative	Sex Of To	otal
DISTRICT	#	%	#	%	#	%	#	%	#	%	DISTRICT	#	%	#	%	#	%	#	%	#	%	DISTRICT	#	%	#	%	#	%	#	%	#	%
1	300	8%	1,092	28%	1,511	39%	987	25%	3,890	100%	1	140	26%	292	54%	96	18%	13	2%	541	100%	1	25	20%	30	24%	65	53%	3	2%	123	100%
2	383	12%	1,060	32%	949	29%	888	27%	3,280	100%	2	83	45%	52	28%	35	19%	16	9%	186	100%	2	9	6%	10	6%	6	4%	138	85%	163	100%
3	76	32%	64	27%	58	25%	37	16%	235	100%	3	4	29%	9	64%	1	7%	0	0%	14	100%	3	4	50%	3	38%	1	13%	0	0%	8	100%
4	491	13%	1,137	31%	933	25%	1,105	30%	3,666	100%	4	84	12%	341	49%	239	34%	35	5%	699	100%	4	24	13%	36	19%	120	63%	11	6%	191	100%
5	45	6%	114	16%	379	53%	172	24%	710	100%	5	14	7%	42	22%	128	68%	5	3%	189	100%	5	3	20%	9	60%	3	20%	0	0%	15	100%
6	66	11%	153	26%	305	52%	57	10%	581	100%	6	28	30%	50	54%	13	14%	2	2%	93	100%	6	7	33%	5	24%	9	43%	0	0%	21	100%
7	128	17%	193	26%	365	49%	64	9%	750	100%	7	33	21%	70	45%	51	33%	0	0%	154	100%	7	4	17%	9	38%	11	46%	0	0%	24	100%
8	487	18%	758	28%	973	36%	461	17%	2,679	100%	8	127	49%	91	35%	39	15%	0	0%	257	100%	8	27	35%	16	21%	7	9%	27	35%	77	100%
9	87	12%	129	17%	414	55%	119	16%	749	100%	9	3	4%	17	25%	44	66%	3	4%	67	100%	9	8	35%	4	17%	11	48%	0	0%	23	100%
10	233	13%	503	29%	425	24%	578	33%	1,739	100%	10	82	19%	144	33%	163	37%	49	11%	438	100%	10	13	36%	10	28%	13	36%	0	0%	36	100%
11	114	16%	193	28%	180	26%	207	30%	694	100%	11	49	40%	55	45%	12	10%	7	6%	123	100%	11	9	41%	4	18%	9	41%	0	0%	22	100%
12	72	10%	179	24%	352	48%	133	18%	736	100%	12	9	18%	19	38%	21	42%	1	2%	50	100%	12	1	6%	5	31%	9	56%	1	6%	16	100%
13	103	12%	184	22%	392	47%	159	19%	838	100%	13	30	16%	76	41%	71	38%	9	5%	186	100%	13	7	29%	2	8%	12	50%	3	13%	24	100%
14	70	14%	112	23%	230	46%	83	17%	495	100%	14	21	20%	43	40%	40	37%	3	3%	107	100%	14	4	21%	6	32%	5	26%	4	21%	19	100%
15	47	25%	47	25%	79	42%	13	7%	186	100%	15	0	0%	6	26%	17	74%	0	0%	23	100%	15	4	57%	3	43%	0	0%	0	0%	7	100%
16	51	18%	79	28%	105	37%	48	17%	283	100%	16	16	24%	35	51%	17	25%	0	0%	68	100%	16	4	36%	2	18%	5	45%	0	0%	11	100%
17	520	9%	1,716	29%	2,121	36%	1,521	26%	5,878	100%	17	314	37%	407	47%	88	10%	49	6%	858	100%	17	31	51%	14	23%	15	25%	1	2%	61	100%
18	420	8%	1,955	39%	1,285	25%	1,382	27%	5,042	100%	18	85	14%	460	74%	46	7%	30	5%	621	100%	18	32	15%	25	12%	79	37%	78	36%	214	100%
19	251	10%	544	21%	1,190	47%	551	22%	2,536	100%	19	103	20%	260	50%	116	22%	46	9%	525	100%	19	15	35%	10	23%	16	37%	2	5%	43	100%
20	168	12%	355	24%	432	30%	500	34%	1,455	100%	20	22	21%	21	20%	57	54%	6	6%	106	100%	20	16	17%	13	14%	45	48%	19	20%	93	100%
21 22	151	13%	348 76	29%	433	36%	261	22%	1,193	100%	21 22	87	46%	74	39% 50%	20	11% 26%	8	4%	189	100% 100%	21 22	9	15% 29%	5	11% 36%	38 5	61% 36%	8	13%	62	100%
	35	13%	-	29%	103	39%	52	20%	266	100%		14	24%	29		15		Ũ	0%	58			4		5		-		0	0%	14	100%
STATE	4,298	11%	10,991	29%	13,214	35%	9,378	25%	37,881	100%	STATE	1,348	24%	2,593	41%	1,329	24%	282	5%	5,552	100%	STATE	260	21%	228	18%	484	38%	295	23%	1,267	100%

Note: Percentages may not total 100 percent because of rounding.

*SOISP's (Sex Offender Intensive Supervision Probation) active client numbers can be found in Table 98.

TABLE 55

FY 2016 Colorado State Adult Probation Problem Solving Court, Mental Health and Economic Crime Caseloads Active Client Risk Levels on June 30, 2016

				Proble	em Sol	ving Co	ourt (PS	SC)				Mental Health (MH)											Ec	onom	ic Crim	e (EC)						
Risk Level:	PS Maxii		PS Med			SC imum	PS Adminis	-	PS To		Risk Level:		/IH kimum		1H dium		1H imum	MI Adminis			/IH otal	Risk Level:	E Maxi	-		C dium		:C imum		C strative		EC otal
DISTRICT	#	%	#	%	#	%	#	%	#	%	DISTRICT	#	%	#	%	#	%	#	%	#	%	DISTRICT	#	%	#	%	#	%	#	%	#	%
1	92	73%	29	23%	5	4%	0	0%	126	100%	1	44	56%	31	39%	4	5%	0	0%	79	100%	1	2	5%	27	64%	13	31%	0	0%	42	100%
2	181	36%	83	16%	17	3%	225	44%	506	100%	2	183	54%	92	27%	17	5%	45	13%	337	100%	2	53	51%	15	14%	35	34%	1	1%	104	100%
3	10	83%	2	17%	0	0%	0	0%	12	100%	3	0	0%	0	0%	0	0%	0	0%	0	0%	3	0	0%	0	0%	0	0%	0	0%	0	0%
4	152	53%	82	29%	38	13%	15	5%	287	100%	4	41	32%	57	45%	9	7%	20	16%	127	100%	4	3	3%	38	44%	17	20%	28	33%	86	100%
5	30	83%	6	17%	0	0%	0	0%	36	100%	5	5	33%	7	47%	3	20%	0	0%	15	100%	5	0	0%	1	25%	3	75%	0	0%	4	100%
6	27	96%	1	4%	0	0%	0	0%	28	100%	6	2	67%	1	33%	0	0%	0	0%	3	100%	6	0	0%	0	0%	0	0%	0	0%	0	100%
7	35	56%	19	30%	9	14%	0	0%	63	100%	7	13	50%	8	31%	5	19%	0	0%	26	100%	7	0	0%	0	0%	0	0%	1	0%	1	100%
8	53	55%	35	36%	6	6%	2	2%	96	100%	8	7	88%	1	13%	0	0%	0	0%	8	100%	8	0	0%	0	0%	0	0%	0	0%	0	0%
9	14	70%	4	20%	2	10%	0	0%	20	100%	9	0	0%	0	0%	0	0%	0	0%	0	0%	9	0	0%	0	0%	0	0%	0	0%	0	0%
10	34	71%	4	8%	2	4%	8	17%	48	100%	10	16	64%	9	36%	0	0%	0	0%	25	100%	10	1	33%	1	33%	1	33%	0	0%	3	100%
11	37	61%	14	23%	7	11%	3	5%	61	100%	11	0	0%	0	0%	0	0%	0	0%	0	0%	11	0	0%	0	0%	0	0%	0	0%	0	0%
12	1	0%	0	0%	0	0%	0	0%	1	0%	12	0	0%	0	0%	0	0%	0	0%	0	0%	12	0	0%	0	0%	0	0%	0	0%	0	0%
13	10	91%	1	9%	0	0%	0	0%	11	100%	13	21	53%	15	38%	4	10%	0	0%	40	100%	13	0	0%	1	11%	8	89%	0	0%	9	100%
14	8	100%	0	0%	0	0%	0	0%	8	100%	14	0	0%	0	0%	0	0%	0	0%	0	0%	14	0	0%	0	0%	0	0%	0	0%	0	0%
15	0	0%	0	0%	0	0%	0	0%	0	0%	15	0	0%	0	0%	1	100%	0	0%	1	100%	15	0	0%	0	0%	0	0%	0	0%	0	0%
16	3	100%	0	0%	0	0%	0	0%	3	100%	16	0	0%	0	0%	0	0%	0	0%	0	0%	16	0	0%	0	0%	2	100%	0	0%	2	100%
17	38	64%	12	20%	0	0%	9	15%	59	100%	17	74	32%	101	44%	49	21%	7	3%	231	100%	17	11	16%	33	48%	23	33%	2	3%	69	100%
18	63	68%	20	22%	4	4%	5	5%	92	100%	18	46	49%	35	38%	5	5%	7	8%	93	100%	18		41%	57	41%	20	14%	5	4%	138	100%
19	24	71%	8	24%	1	3%	1	3%	34	100%	19	20	91%	1	5%	0	0%	1	5%	22	100%	19	0	0%	0	0%	1	100%	0	0%	1	100%
20	35	80%	6	14%	1	2%	2	5%	44	100%	20	42	57%	27	36%	5	7%	0	0%	74	100%	20	3	12%	6	24%	11	44%	5	20%	25	100%
21	0	0%	0	0%	0	0%	0	0%	0	0%	21	19	59%	7	22%	6	19%	0	0%	32	100%	21	0	0%	0	0%	0	0%	0	0%	0	0%
22	11	65%	4	24%	2	12%	0	0%	1/	100%	22	1	25%	3	75%	0	0%	0	0%	4	100%	22	0	0%	1	50%	1	50%	0	0%	2	100%
STATE	858	55%	330	21%	94	6%	270	17%	1,552	100%	STATE	534	48%	395	35%	108	10%	80	7%	1,117	100%	STATE	129	27%	180	37%	135	28%	42	9%	486	100%

COLORADO PROBATION: PRIVATE PROBATION

FY 2016 Colorado Private Probation New Clients by Supervision Type

	NON-DUI	/DWAI PF		ROBATI	ON	
		1	Transfe	-	TOTAL	
TYPE:	Direct Se	entence'	State Pro	obation	CLIEI	NTS
DISTRICT	Number	%	Number	%	Number	%
1	2	0%	793	100%	795	100%
2	0	0%	0	0%	0	0%
3	0	0%	0	0%	0	0%
4	0	0%	182	100%	182	100%
5	0	0%	7	100%	7	100%
6	0	0%	1	100%	1	100%
7	0	0%	0	0%	0	0%
8	0	0%	62	100%	62	100%
9	0	0%	0	0%	0	0%
10	0	0%	5	100%	5	100%
11	1	33%	2	67%	3	100%
12	0	0%	8	100%	8	100%
13	6	86%	1	14%	7	100%
14	0	0%	0	0%	0	0%
15	0	0%	0	0%	0	0%
16	0	0%	0	0%	0	0%
17	1	0%	310	100%	311	100%
18	0	0%	549	100%	549	100%
19	0	0%	107	100%	107	100%
20	386	82%	82	18%	468	100%
21	1	0%	255	100%	256	100%
22	0	0%	0	0%	0	0%
STATE	397	14%	2,364	86%	2,761	100%

	DU	I/DWAI I	PRIVATE F	PROBATIO	NC	
TYPE:	Direct Se	ntence ¹	Transfer fr Proba		TOTAL CLIE	
DISTRICT	Number	%	Number	%	Number	%
1	0	0%	1,321	100%	1,321	100%
2	0	0%	0	0%	0	0%
3	0	0%	0	0%	0	0%
4	0	0%	232	100%	232	100%
5	1	8%	11	92%	12	100%
6	0	0%	6	100%	6	100%
7	0	0%	0	0%	0	0%
8	0	0%	195	100%	195	100%
9	0	0%	0	0%	0	0%
10	0	0%	242	100%	242	100%
11	2	3%	69	97%	71	100%
12	0	0%	30	100%	30	100%
13	16	94%	1	6%	17	100%
14	0	0%	0	0%	0	0%
15	0	0%	0	0%	0	0%
16	0	0%	0	0%	0	0%
17	0	0%	156	100%	156	100%
18	0	0%	945	100%	945	100%
19	0	0%	220	100%	220	100%
20	2	0%	832	100%	834	100%
21	0	0%	73	100%	73	100%
22	5	71%	2	29%	7	100%
STATE	26	1%	4,335	99%	4,361	100%

¹Direct Sentence: A probationer ordered by the court to be supervised by a private provider. This is not a uniform practice among courts. ²Transfer from State Probation: A probationer originally sentenced to state probation but later determined appropriate for and supervised by a private provider. Note: Percentages may not total 100 percent because of rounding.

FY 2016 Colorado Private Probation New Clients by Gender

	NC	N-DUI	/DWAI F	PRIVAT	E PROB	ATION	N	
TYPE:	Fem	ale	Ма	le	Unkno	own	TOTAL CLIE	
DISTRICT	Number	%	Number	%	Number	%	Number	%
1	263	33%	532	67%	0	0%	795	100%
2	0	0%	0	0%	0	0%	0	0%
3	0	0%	0	0%	0	0%	0	0%
4	54	30%	128	70%	0	0%	182	100%
5	2	29%	5	71%	0	0%	7	100%
6	0	0%	1	100%	0	0%	1	100%
7	0	0%	0	0%	0	0%	0	0%
8	22	35%	40	65%	0	0%	62	100%
9	0	0%	0	0%	0	0%	0	0%
10	1	20%	4	80%	0	0%	5	100%
11	0	0%	3	100%	0	0%	3	100%
12	2	25%	6	75%	0	0%	8	100%
13	3	43%	4	57%	0	0%	7	100%
14	0	0%	0	0%	0	0%	0	0%
15	0	0%	0	0%	0	0%	0	0%
16	0	0%	0	0%	0	0%	0	0%
17	131	42%	180	58%	0	0%	311	100%
18	182	33%	367	67%	0	0%	549	100%
19	30	28%	77	72%	0	0%	107	100%
20	118	25%	350	75%	0	0%	468	100%
21	82	32%	174	68%	0	0%	256	100%
22	0	0%	0	0%	0	0%	0	0%
STATE	890	32%	1,871	68%	0	0%	2,761	100%

		DUI/DV		/ATE F	ROBAT	ION		
TYPE:	Fem	ale	Mal	le	Unkno	own	TOTAL CLIE	
DISTRICT	Number	%	Number	%	Number	%	Number	%
1	375	28%	945	72%	1	0%	1,321	100%
2	0	0%	0	0%	0	0%	0	0%
3	0	0%	0	0%	0	0%	0	0%
4	63	27%	169	73%	0	0%	232	100%
5	2	17%	10	83%	0	0%	12	100%
6	3	50%	3	50%	0	0%	6	100%
7	0	0%	0	0%	0	0%	0	0%
8	49	25%	146	75%	0	0%	195	100%
9	0	0%	0	0%	0	0%	0	0%
10	80	33%	162	67%	0	0%	242	100%
11	11	15%	60	85%	0	0%	71	100%
12	9	30%	21	70%	0	0%	30	100%
13	1	6%	16	94%	0	0%	17	100%
14	0	0%	0	0%	0	0%	0	0%
15	0	0%	0	0%	0	0%	0	0%
16	0	0%	0	0%	0	0%	0	0%
17	37	24%	119	76%	0	0%	156	100%
18	281	30%	663	70%	1	0%	945	100%
19	48	22%	172	78%	0	0%	220	100%
20	226	27%	608	73%	0	0%	834	100%
21	23	32%	50	68%	0	0%	73	100%
22	1	14%	6	86%	0	0%	7	100%
STATE	1,209	28%	3,150	72%	2	0%	4,361	100%

FY 2016 Colorado Private Probation New Clients by Age: Non-DUI/DWAI

						Ν	ION-DUI/	DWAI P	RIVATE F	ROBAT	ΓΙΟΝ					
TYPE:	12-17 Y	ears	18-20	Years	21-24	Years	25-32	Years	33-39	′ ears	40 and	above	Unkno	own		W CLIENTS
DISTRICT	Number	%	Number	%	Number	%	Number	%	Number	%	Number	%	Number	%	Number	%
1	0	0%	63	8%	140	18%	238	30%	136	17%	218	27%	0	0%	795	100%
2	0	0%	0	0%	0	0%	0	0%	0	0%	0	0%	0	0%	0	0%
3	0	0%	0	0%	0	0%	0	0%	0	0%	0	0%	0	0%	0	0%
4	0	0%	17	9%	32	18%	48	26%	41	23%	44	24%	0	0%	182	100%
5	0	0%	1	14%	1	14%	2	29%	1	14%	2	29%	0	0%	7	100%
6	0	0%	0	0%	1	100%	0	0%	0	0%	0	0%	0	0%	1	100%
7	0	0%	0	0%	0	0%	0	0%	0	0%	0	0%	0	0%	0	0%
8	0	0%	8	13%	9	15%	24	39%	8	13%	13	21%	0	0%	62	100%
9	0	0%	0	0%	0	0%	0	0%	0	0%	0	0%	0	0%	0	0%
10	0	0%	1	20%	1	20%	0	0%	2	40%	1	20%	0	0%	5	100%
11	0	0%	0	0%	0	0%	2	67%	1	33%	0	0%	0	0%	3	100%
12	0	0%	2	25%	1	13%	3	38%	0	0%	2	25%	0	0%	8	100%
13	0	0%	2	29%	2	29%	0	0%	1	14%	2	29%	0	0%	7	100%
14	0	0%	0	0%	0	0%	0	0%	0	0%	0	0%	0	0%	0	0%
15	0	0%	0	0%	0	0%	0	0%	0	0%	0	0%	0	0%	0	0%
16	0	0%	0	0%	0	0%	0	0%	0	0%	0	0%	0	0%	0	0%
17	1	0%	37	12%	61	20%	91	29%	52	17%	69	22%	0	0%	311	100%
18	1	0%	89	16%	110	20%	129	23%	83	15%	137	25%	0	0%	549	100%
19	0	0%	4	4%	14	13%	30	28%	20	19%	39	36%	0	0%	107	100%
20	1	0%	53	11%	100	21%	122	26%	72	15%	120	26%	0	0%	468	100%
21	0	0%	30	12%	47	18%	69	27%	44	17%	66	26%	0	0%	256	100%
22	0	0%	0	0%	0	0%	0	0%	0	0%	0	0%	0	0%	0	0%
STATE	3	0%	307	11%	519	19%	758	27%	461	17%	713	26%	0	0%	2,761	100%

*12-17 Years: DUI/DWAI and underage consumption convictions for probationers under the age of 18 are captured as "adult offenses".

FY 2016 Colorado Private Probation New Clients by Age: DUI/DWAI

							DUI/DW	AI PRIV	ATE PRO	OBATIC	ON					
TYPE:	12-17 \	/ears	18-20 ^v	Years	21-24	Years	25-32	Years	33-39	Years	40 and	above	Unkno	own	TOTAL NE	V CLIENTS
DISTRICT	Number	%	Number	%	Number	%	Number	%	Number	%	Number	%	Number	%	Number	%
1	0	0%	66	5%	219	17%	408	31%	194	15%	434	33%	0	0%	1,321	100%
2	0	0%	0	0%	0	0%	0	0%	0	0%	0	0%	0	0%	0	0%
3	0	0%	0	0%	0	0%	0	0%	0	0%	0	0%	0	0%	0	0%
4	0	0%	15	6%	31	13%	84	36%	40	17%	62	27%	0	0%	232	100%
5	0	0%	0	0%	4	33%	6	50%	1	8%	1	8%	0	0%	12	100%
6	0	0%	0	0%	3	50%	0	0%	2	33%	1	17%	0	0%	6	100%
7	0	0%	0	0%	0	0%	0	0%	0	0%	0	0%	0	0%	0	0%
8	0	0%	15	8%	57	29%	43	22%	31	16%	49	25%	0	0%	195	100%
9	0	0%	0	0%	0	0%	0	0%	0	0%	0	0%	0	0%	0	0%
10	2	1%	26	11%	53	22%	63	26%	33	14%	65	27%	0	0%	242	100%
11	0	0%	3	4%	11	15%	13	18%	11	15%	33	46%	0	0%	71	100%
12	0	0%	3	10%	9	30%	6	20%	1	3%	11	37%	0	0%	30	100%
13	0	0%	3	18%	1	6%	4	24%	4	24%	5	29%	0	0%	17	100%
14	0	0%	0	0%	0	0%	0	0%	0	0%	0	0%	0	0%	0	0%
15	0	0%	0	0%	0	0%	0	0%	0	0%	0	0%	0	0%	0	0%
16	0	0%	0	0%	0	0%	0	0%	0	0%	0	0%	0	0%	0	0%
17	1	1%	11	7%	17	11%	58	37%	23	15%	46	29%	0	0%	156	100%
18	2	0%	34	4%	156	17%	279	30%	160	17%	314	33%	0	0%	945	100%
19	0	0%	15	7%	51	23%	54	25%	40	18%	60	27%	0	0%	220	100%
20	5	1%	74	9%	154	18%	237	28%	118	14%	246	29%	0	0%	834	100%
21	0	0%	8	11%	6	8%	18	25%	14	19%	27	37%	0	0%	73	100%
22	0	0%	0	0%	4	57%	1	14%	0	0%	2	29%	0	0%	7	100%
STATE	10	0%	273	6%	776	18%	1,274	29%	672	15%	1,356	31%	0	0%	4,361	100%

*12-17 Years: DUI/DWAI and underage consumption convictions for probationers under the age of 18 are captured as "adult offenses".

FY 2016 Colorado Private Probation New Clients by Ethnic Group¹: Non-DUI/DWAI

					NON	I-DUI/D		VATE P	ROBATIO	ON				
TYPE:	Cauca	isian	Afric Amer		Asia	an	Hispa	anic	Native An	nerican	Othe	er	TOTAL CLIE	
DISTRICT	Number	%	Number	%	Number	%	Number	%	Number	%	Number	%	Number	%
1	715	90%	33	4%	8	1%	25	3%	3	0%	11	1%	795	100%
2	0	0%	0	0%	0	0%	0	0%	0	0%	0	0%	0	0%
3	0	0%	0	0%	0	0%	0	0%	0	0%	0	0%	0	0%
4	139	76%	21	12%	1	1%	18	10%	1	1%	2	1%	182	100%
5	7	100%	0	0%	0	0%	0	0%	0	0%	0	0%	7	100%
6	1	100%	0	0%	0	0%	0	0%	0	0%	0	0%	1	100%
7	0	0%	0	0%	0	0%	0	0%	0	0%	0	0%	0	0%
8	52	84%	2	3%	2	3%	4	6%	0	0%	2	3%	62	100%
9	0	0%	0	0%	0	0%	0	0%	0	0%	0	0%	0	0%
10	2	40%	0	0%	0	0%	3	60%	0	0%	0	0%	5	100%
11	3	100%	0	0%	0	0%	0	0%	0	0%	0	0%	3	100%
12	5	63%	0	0%	0	0%	3	38%	0	0%	0	0%	8	100%
13	7	100%	0	0%	0	0%	0	0%	0	0%	0	0%	7	100%
14	0	0%	0	0%	0	0%	0	0%	0	0%	0	0%	0	0%
15	0	0%	0	0%	0	0%	0	0%	0	0%	0	0%	0	0%
16	0	0%	0	0%	0	0%	0	0%	0	0%	0	0%	0	0%
17	279	90%	19	6%	5	2%	3	1%	0	0%	5	2%	311	100%
18	383	70%	82	15%	12	2%	61	11%	4	1%	7	1%	549	100%
19	95	89%	2	2%	0	0%	9	8%	1	1%	0	0%	107	100%
20	433	93%	13	3%	6	1%	12	3%	1	0%	3	1%	468	100%
21	225	88%	10	4%	1	0%	19	7%	1	0%	0	0%	256	100%
22	0	0%	0	0%	0	0%	0	0%	0	0%	0	0%	0	0%
STATE	2,346	85%	182	7%	35	1%	157	6%	11	0%	30	1%	2,761	100%

¹ Ethnic Group: This information is entered by court staff from information provided in the summons, affidavit, arrest report or complaint filed by the district attorney. Note: Percentages may not total 100 percent because of rounding.

FY 2016 Colorado Private Probation New Clients by Ethnic Group¹: DUI/DWAI

					D	UI/DW		TE PRO	DBATION					
TYPE:	Cauca	asian	Afric Ameri		Asia	an	Hispa	anic	Native Ar	nerican	Othe	er	TOTAL CLIE	
DISTRICT	Number	%	Number	%	Number	%	Number	%	Number	%	Number	%	Number	%
1	1,195	90%	25	2%	13	1%	75	6%	7	1%	6	0%	1,321	100%
2	0	0%	0	0%	0	0%	0	0%	0	0%	0	0%	0	0%
3	0	0%	0	0%	0	0%	0	0%	0	0%	0	0%	0	0%
4	162	70%	16	7%	1	0%	44	19%	5	2%	4	2%	232	100%
5	11	92%	0	0%	0	0%	1	8%	0	0%	0	0%	12	100%
6	5	83%	0	0%	0	0%	0	0%	1	17%	0	0%	6	100%
7	0	0%	0	0%	0	0%	0	0%	0	0%	0	0%	0	0%
8	185	95%	4	2%	1	1%	4	2%	1	1%	0	0%	195	100%
9	0	0%	0	0%	0	0%	0	0%	0	0%	0	0%	0	0%
10	127	52%	4	2%	0	0%	105	43%	1	0%	5	2%	242	100%
11	65	92%	2	3%	0	0%	3	4%	1	1%	0	0%	71	100%
12	22	73%	2	7%	0	0%	6	20%	0	0%	0	0%	30	100%
13	17	100%	0	0%	0	0%	0	0%	0	0%	0	0%	17	100%
14	0	0%	0	0%	0	0%	0	0%	0	0%	0	0%	0	0%
15	0	0%	0	0%	0	0%	0	0%	0	0%	0	0%	0	0%
16	0	0%	0	0%	0	0%	0	0%	0	0%	0	0%	0	0%
17	142	91%	4	3%	2	1%	7	4%	1	1%	0	0%	156	100%
18	663	70%	97	10%	21	2%	150	16%	4	0%	10	1%	945	100%
19	188	85%	3	1%	0	0%	29	13%	0	0%	0	0%	220	100%
20	768	92%	16	2%	8	1%	35	4%	1	0%	6	1%	834	100%
21	66	90%	1	1%	1	1%	4	5%	1	1%	0	0%	73	100%
22	4	57%	0	0%	0	0%	0	0%	2	29%	1	14%	7	100%
STATE	3,620	83%	174	4%	47	1%	463	11%	25	1%	32	1%	4,361	100%

¹ Ethnic Group: This information is entered by court staff from information provided in the summons, affidavit, arrest report or complaint filed with the court. Note: Percentages may not total 100 percent because of rounding.

FY 2016 Colorado Private Probation Successful/Unsuccessful Terminations

		NON-	DUI/DW	AI PR		PROB	ATION	
	SUCCE TERMIN		UNSUCC	ESSFU		ATIONS		
TYPE:	Succe	essful	Revol	ked	Absco	nded	TOT. TERMINA	
DISTRICT	Number	%	Number	%	Number	%	Number	%
1	438	79%	70	13%	43	8%	551	100%
2	0	0%	0	0%	0	0%	0	0%
3	0	0%	0	0%	0	0%	0	0%
4	313	82%	24	6%	43	11%	380	100%
5	48	94%	0	0%	3	6%	51	100%
6	0	0%	0	0%	0	0%	0	0%
7	1	100%	0	0%	0	0%	1	0%
8	341	76%	35	8%	72	16%	448	100%
9	0	0%	0	0%	0	0%	0	0%
10	69	85%	3	4%	9	11%	81	100%
11	28	97%	0	0%	1	3%	29	100%
12	11	73%	1	7%	3	20%	15	100%
13	5	100%	0	0%	0	0%	5	100%
14	0	0%	0	0%	0	0%	0	0%
15	0	0%	0	0%	0	0%	0	0%
16	0	0%	0	0%	0	0%	0	0%
17	228	79%	25	9%	35	12%	288	100%
18	794	91%	47	5%	35	4%	876	100%
19	74	81%	7	8%	10	11%	91	100%
20	430	79%	61	11%	52	10%	543	100%
21	134	78%	19	11%	19	11%	172	100%
22	1	50%	0	0%	1	50%	2	100%
STATE	2,915	83%	292	8%	326	9%	3,533	100%

		D	UI/DWA	I PRIV	ATE PR	OBATI	ON	
			UNSUCO	CESSFU		ATIONS		
TYPE:	Succe	ssful	Revo	ked	Absco	nded	TOT TERMIN	
DISTRICT	Number	%	Number	%	Number	%	Number	%
1	995	90%	70	6%	36	3%	1,101	100%
2	0	0%	0	0%	0	0%	0	0%
3	0	0%	0	0%	0	0%	0	0%
4	442	81%	68	12%	36	7%	546	100%
5	64	98%	0	0%	1	2%	65	100%
6	11	92%	1	8%	0	0%	12	100%
7	0	0%	0	0%	0	0%	0	0%
8	847	85%	35	4%	117	12%	999	100%
9	0	0%	0	0%	0	0%	0	0%
10	300	85%	18	5%	33	9%	351	100%
11	97	90%	10	9%	1	1%	108	100%
12	32	89%	4	11%	0	0%	36	100%
13	21	78%	3	11%	3	0%	27	100%
14	0	0%	0	0%	0	0%	0	0%
15	0	0%	0	0%	0	0%	0	0%
16	0	0%	0	0%	0	0%	0	0%
17	209	81%	16	6%	32	12%	257	100%
18	2,119	90%	105	4%	123	5%	2,347	100%
19	214	82%	33	13%	15	6%	262	100%
20	978	86%	81	7%	74	7%	1,133	100%
21	97	81%	9	8%	14	12%	120	100%
22	8	47%	6	35%	3	18%	17	100%
STATE	6,434	87%	459	6%	488	7%	7,381	100%

Key: Successful Terminations: This column is exclusively private successful terminations.

Unsuccessful Terminations: This column includes probationers supervised by private who were revoked or absconded. A revocation is defined as a termination from probation supervision for a technical violation, new misdemeanor, or new felony.

Absconders refers to probationers who become fugitives and are no longer compliant with probation supervision.

Total Terminations: This column includes: successful, revocations and absconders from probation supervision. Additional types of private probation closures are included in Tables 63 and 64.

FY 2016 Colorado Private Probation All Closure Types: Non-DUI/DWAI

					NON-	DUI/D	WAI PR	IVATE	E PROB	ATIO	N					
TYPE:	Succe	ssful	Revo	ked	Absco	nded	Беро	rted	Dea	th	Administ Closu		TOT CLOS		Courtesy	[,] Transfers ¹
DISTRICT	Number	%	Number	%	Number	%	Number	%	Number	%	Number	%	Number	%	Number	DISTRICT
1	438	79%	70	13%	43	8%	0	0%	4	1%	0	0%	555	100%	51	1
2	0	0%	0	0%	0	0%	0	0%	0	0%	0	0%	0	0%	0	2
3	0	0%	0	0%	0	0%	0	0%	0	0%	0	0%	0	0%	0	3
4	313	82%	24	6%	43	11%	0	0%	3	1%	0	0%	383	100%	67	4
5	48	94%	0	0%	3	6%	0	0%	0	0%	0	0%	51	100%	8	5
6	0	0%	0	0%	0	0%	0	0%	0	0%	0	0%	0	0%	0	6
7	1	100%	0	0%	0	0%	0	0%	0	0%	0	0%	1	100%	0	7
8	341	76%	35	8%	72	16%	0	0%	0	0%	0	0%	448	100%	33	8
9	0	0%	0	0%	0	0%	0	0%	0	0%	0	0%	0	0%	0	9
10	69	84%	3	4%	9	11%	0	0%	1	1%	0	0%	82	100%	14	10
11	28	97%	0	0%	1	3%	0	0%	0	0%	0	0%	29	100%	2	11
12	11	73%	1	7%	3	20%	0	0%	0	0%	0	0%	15	100%	0	12
13	5	100%	0	0%	0	0%	0	0%	0	0%	0	0%	5	100%	0	13
14	0	0%	0	0%	0	0%	0	0%	0	0%	0	0%	0	0%	0	14
15	0	0%	0	0%	0	0%	0	0%	0	0%	0	0%	0	0%	0	15
16	0	0%	0	0%	0	0%	0	0%	0	0%	0	0%	0	0%	0	16
17	228	79%	25	9%	35	12%	0	0%	2	1%	0	0%	290	100%	16	17
18	794	90%	47	5%	35	4%	0	0%	5	1%	0	0%	881	100%	103	18
19	74	80%	7	8%	10	11%	1	1%	0	0%	0	0%	93	100%	17	19
20	430	78%	61	11%	52	9%	4	1%	0	0%	0	0%	551	100%	35	20
21	134	77%	19	11%	19	11%	0	0%	2	1%	0	0%	174	100%	25	21
22	1	50%	0	0%	1	50%	0	0%	0	0%	0	0%	2	100%	0	22
STATE	2,915	82%	292	8%	326	9%	5	0%	17	0%	0	0%	3,560	100%	371	STATE

¹Courtesy Transfers: Beginning in FY 2008 courtesy transfers were removed from "Total Closures" because they are accounted for within the existing closure categories. They are reported separately to track the cases transferred between districts.

FY 2016 Colorado Private Probation All Closure Types: DUI/DWAI

					DU	/DW/	AI PRIVA		ROBAT	ION						
TYPE:	Succe	ssful	Revo	ked	Absco	nded	Depo	rted	Dea	th	Adminis Closi		TOT CLOS		Courtesy	r Transfers ¹
DISTRICT	Number	%	Number	%	Number	%	Number	%	Number	%	Number	%	Number	%	Number	DISTRICT
1	995	90%	70	6%	36	3%	0	0%	1	0%	2	0%	1,104	100%	45	1
2	0	0%	0	0%	0	0%	0	0%	0	0%	0	0%	0	0%	0	2
3	0	0%	0	0%	0	0%	0	0%	0	0%	0	0%	0	0%	0	3
4	442	80%	68	12%	36	7%	0	0%	3	1%	2	0%	551	100%	163	4
5	64	97%	0	0%	1	2%	0	0%	0	0%	1	2%	66	100%	14	5
6	11	92%	1	0%	0	0%	0	0%	0	0%	0	0%	12	100%	4	6
7	0	0%	0	0%	0	0%	0	0%	0	0%	0	0%	0	0%	0	7
8	847	85%	35	3%	117	12%	0	0%	2	0%	0	0%	1,001	100%	140	8
9	0	0%	0	0%	0	0%	0	0%	0	0%	0	0%	0	0%	0	9
10	300	85%	18	5%	33	9%	0	0%	0	0%	0	0%	351	100%	33	10
11	97	89%	10	9%	1	1%	0	0%	1	1%	0	0%	109	100%	16	11
12	32	89%	4	11%	0	0%	0	0%	0	0%	0	0%	36	100%	3	12
13	21	78%	3	11%	3	0%	0	0%	0	0%	0	0%	27	100%	0	13
14	0	0%	0	0%	0	0%	0	0%	0	0%	0	0%	0	0%	0	14
15	0	0%	0	0%	0	0%	0	0%	0	0%	0	0%	0	0%	0	15
16	0	0%	0	0%	0	0%	0	0%	0	0%	0	0%	0	0%	0	16
17	209	81%	16	6%	32	12%	0	0%	0	0%	0	0%	257	100%	21	17
18	2,119	90%	105	4%	123	5%	0	0%	8	0%	1	0%	2,356	100%	133	18
19	214	80%	33	12%	15	6%	4	1%	1	0%	0	0%	267	100%	79	19
20	978	85%	81	7%	74	6%	1	0%	10	1%	0	0%	1,144	100%	176	20
21	97	81%	9	8%	14	12%	0	0%	0	0%	0	0%	120	100%	31	21
22	8	47%	6	35%	3	18%	0	0%	0	0%	0	0%	17	100%	0	22
STATE	6,434	87%	459	6%	488	7%	5	0%	26	0%	6	0%	7,418	100%	858	STATE

¹Courtesy Transfers: Beginning in FY 2008 courtesy transfers were removed from "Total Closures" because they are accounted for within the existing closure categories. They are reported separately to track the cases transferred between districts.

FY 2016 Colorado Private Probation Type of Revocation

		NON-DU	JI/DWAI	PRIVAT		BATION		
TYPE:	New F	Felony	Ne Misdem		Tech	nical	TOT REVOCAT Non-DU Private	IONS for I/DWAI
DISTRICT	Number	%	Number	%	Number	%	Number	%
1	0	0%	12	17%	58	83%	70	100%
2	0	0%	0	0%	0	0%	0	0%
3	0	0%	0	0%	0	0%	0	0%
4	4	17%	1	4%	19	79%	24	100%
5	0	0%	0	0%	0	0%	0	0%
6	0	0%	0	0%	0	0%	0	0%
7	0	0%	0	0%	0	0%	0	0%
8	0	0%	11	31%	24	69%	35	100%
9	0	0%	0	0%	0	0%	0	0%
10	1	33%	0	0%	2	67%	3	100%
11	0	0%	0	0%	0	0%	0	0%
12	0	0%	0	0%	1	100%	1	100%
13	0	0%	0	0%	0	0%	0	0%
14	0	0%	0	0%	0	0%	0	0%
15	0	0%	0	0%	0	0%	0	0%
16	0	0%	0	0%	0	0%	0	0%
17	0	0%	7	28%	18	72%	25	100%
18	6	13%	15	32%	26	55%	47	100%
19	0	0%	1	14%	6	86%	7	100%
20	1	2%	14	23%	46	75%	61	100%
21	4	21%	0	0%	15	79%	19	100%
22	0	0%	0	0%	0	0%	0	0%
STATE	16	5%	61	21%	215	74%	292	100%

		DUI/D	WAI PRI	VATE F	PROBAT	ION		
TYPE:	New F	elony	Ne Misderr	••	Tech	nical	TOT REVOCA for DUA Private	ATIONS /DWAI
DISTRICT	Number	%	Number	%	Number	%	Number	%
1	0	0%	7	10%	63	90%	70	100%
2	0	0%	0	0%	0	0%	0	0%
3	0	0%	0	0%	0	0%	0	0%
4	3	4%	1	1%	64	94%	68	100%
5	0	0%	0	0%	0	100%	0	100%
6	0	0%	0	0%	1	100%	1	100%
7	0	0%	0	0%	0	0%	0	0%
8	1	3%	6	17%	28	80%	35	100%
9	0	0%	0	0%	0	0%	0	0%
10	0	0%	3	17%	15	83%	18	100%
11	0	0%	0	0%	10	100%	10	100%
12	0	0%	0	0%	4	100%	4	100%
13	0	0%	0	50%	3	50%	3	100%
14	0	0%	0	0%	0	0%	0	0%
15	0	0%	0	0%	0	0%	0	0%
16	0	0%	0	0%	0	0%	0	0%
17	0	0%	4	25%	12	75%	16	100%
18	7	7%	41	39%	57	54%	105	100%
19	1	3%	11	33%	21	64%	33	100%
20	0	0%	12	15%	69	85%	81	100%
21	1	11%	0	0%	8	89%	9	100%
22	2	33%	1	17%	3	50%	6	100%
STATE	15	3%	86	19%	358	78%	459	100%

Key: New Felony: Includes revocations for a new felony offense committed while on probation supervision.

New Misdemeanor: Includes revocations for a new misdemeanor offense committed while on probation supervision.

Technical: Includes revocations for technical probation supervision violations (i.e. drug use, non-compliance).

Total Revocations: Total includes all felony, misdemeanor, and technical violations resulting in a revocation from probation.

FY 2016 Colorado Private Probation Length of Stay

		NO	N-DUI/D		RIVATE	PRO	BATION	1		
TYPE:	0-12 m	onths	13-24 m	nonths	25-36 m	onths	37 + m	onths	TOT CLOS	
DISTRICT	Number	%	Number	%	Number	%	Number	%	Number	%
1	309	56%	211	38%	24	4%	11	2%	555	100%
2	0	0%	0	0%	0	0%	0	0%	0	0%
3	0	0%	0	0%	0	0%	0	0%	0	0%
4	138	36%	208	54%	27	7%	10	3%	383	100%
5	24	47%	17	33%	6	12%	4	8%	51	100%
6	0	0%	0	0%	0	0%	0	0%	0	0%
7	0	0%	0	0%	0	0%	1	100%	1	0%
8	305	68%	136	30%	6	1%	1	0%	448	100%
9	0	0%	0	0%	0	0%	0	0%	0	0%
10	15	18%	44	54%	15	18%	8	10%	82	100%
11	11	38%	15	52%	3	10%	0	0%	29	100%
12	5	33%	7	47%	3	20%	0	0%	15	100%
13	1	20%	4	80%	0	0%	0	0%	5	100%
14	0	0%	0	0%	0	0%	0	0%	0	0%
15	0	0%	0	0%	0	0%	0	0%	0	0%
16	0	0%	0	0%	0	0%	0	0%	0	0%
17	178	61%	100	34%	12	4%	0	0%	290	100%
18	275	31%	437	50%	110	12%	59	7%	881	100%
19	37	40%	42	45%	13	14%	1	1%	93	100%
20	312	57%	220	40%	14	3%	5	1%	551	100%
21	71	41%	70	40%	23	13%	10	6%	174	100%
22	2	100%	0	0%	0	0%	0	0%	2	100%
STATE	1,683	47%	1,511	42%	256	7%	110	3%	3,560	100%

		C)UI/DW	AI PRIV	/ATE P	ROBA	TION			
TYPE:	0-12 m	onths	13-24 m	onths	25-36 m	onths	37 + mo	onths	TO ⁻ CLOS	
DISTRICT	Number	%	Number	%	Number	%	Number	%	Number	%
1	342	31%	720	65%	40	4%	2	0%	1,104	100%
2	0	0%	0	0%	0	0%	0	0%	0	0%
3	0	0%	0	0%	0	0%	0	0%	0	0%
4	275	50%	261	47%	15	3%	0	0%	551	100%
5	22	33%	33	50%	7	11%	4	6%	66	100%
6	7	58%	4	33%	1	8%	0	0%	12	100%
7	0	0%	0	0%	0	0%	0	0%	0	0%
8	718	72%	258	26%	23	2%	2	0%	1,001	100%
9	0	0%	0	0%	0	0%	0	0%	0	0%
10	138	39%	160	46%	47	13%	6	2%	351	100%
11	73	67%	29	27%	7	6%	0	0%	109	100%
12	11	31%	24	67%	1	3%	0	0%	36	100%
13	8	30%	18	67%	1	0%	0	0%	27	100%
14	0	0%	0	0%	0	0%	0	0%	0	0%
15	0	0%	0	0%	0	0%	0	0%	0	0%
16	0	0%	0	0%	0	0%	0	0%	0	0%
17	87	34%	125	49%	41	16%	4	2%	257	100%
18	1,057	45%	1,096	47%	179	8%	24	1%	2,356	100%
19	89	33%	153	57%	23	9%	2	1%	267	100%
20	623	54%	475	42%	40	3%	6	1%	1,144	100%
21	37	31%	55	46%	21	18%	7	6%	120	100%
22	10	59%	5	29%	1	6%	1	6%	17	100%
STATE	3,497	47%	3,416	46%	447	6%	58	1%	7,418	100%

FY 2016 Colorado Private Probation Active Non-DUI/DWAI Client Risk Levels¹ on June 30, 2016

									NON-E)UI/DW	AI PRI\	/ATE I	PROBA	TION								
	New: w/in 30 day	/s of		Maxi	mum			Me	dium			Mini	mum				Administ	rative			NON-DU	
Risk Levels:	supervisi dat		Reg l	Max	DV N	lax	Reg	Med	DV I	Med	Reg	Min	DV	Min	Adr	nin	DV Ac	dmin	Inters	state	PROB CLIE	ATION ENTS
DISTRICT	Number	%	Number	%	Number	%	Number	%	Number	%	Number	%	Number	%	Number	%	Number	%	Number	%	Number	%
1	34	4%	8	1%	2	0%	114	12%	92	10%	578	60%	21	2%	108	11%	1	0%	0	0%	958	100%
2	0	0%	0	0%	0	0%	0	0%	0	0%	0	0%	0	0%	0	0%	0	0%	0	0%	0	0%
3	0	0%	0	0%	0	0%	0	0%	0	0%	0	0%	0	0%	0	0%	0	0%	0	0%	0	0%
4	0	0%	12	1%	0	0%	164	14%	32	3%	607	52%	288	25%	65	6%	0	0%	7	1%	1,175	100%
5	1	1%	0	0%	1	1%	1	1%	0	0%	87	92%	5	5%	0	0%	0	0%	0	0%	95	100%
6	0	0%	0	0%	0	0%	0	0%	0	0%	0	0%	0	0%	0	0%	0	0%	0	0%	0	0%
7	0	0%	0	0%	0	0%	0	0%	0	0%	0	0%	0	0%	0	0%	0	0%	0	0%	0	0%
8	1	0%	6	1%	0	0%	40	10%	9	2%	232	58%	101	25%	14	3%	0	0%	0	0%	403	100%
9	0	0%	0	0%	0	0%	0	0%	0	0%	1	25%	1	25%	2	50%	0	0%	0	0%	4	100%
10	0	0%	0	0%	0	0%	12	21%	0	0%	36	63%	5	9%	4	7%	0	0%	0	0%	57	100%
11	0	0%	0	0%	0	0%	0	0%	0	0%	16	94%	1	6%	0	0%	0	0%	0	0%	17	100%
12	0	0%	0	0%	0	0%	0	0%	0	0%	0	0%	0	0%	0	0%	0	0%	0	0%	0	0%
13	0	0%	0	0%	0	0%	0	0%	1	100%	0	0%	0	0%	0	0%	0	0%	0	0%	1	100%
14	0	0%	0	0%	0	0%	0	0%	0	0%	0	0%	0	0%	0	0%	0	0%	0	0%	0	0%
15	0	0%	0	0%	0	0%	0	0%	0	0%	0	0%	0	0%	0	0%	0	0%	0	0%	0	0%
16	0	0%	0	0%	0	0%	0	0%	0	0%	0	0%	0	0%	0	0%	0	0%	0	0%	0	0%
17	1	0%	0	0%	16	5%	21	6%	147	42%	93	26%	24	7%	52	15%	0	0%	0	0%	354	100%
18	8	1%	2	0%	0	0%	77	5%	44	3%	1,159	78%	120	8%	69	5%	0	0%	0	0%	1,479	100%
19	1	1%	2	1%	0	0%	11	6%	0	0%	54	27%	118	60%	12	6%	0	0%	0	0%	198	100%
20	21	3%	5	1%	0	0%	46	7%	16	3%	245	38%	239	38%	61	10%	4	1%	0	0%	637	100%
21	3	1%	10	3%	1	0%	44	12%	17	5%	176	47%	54	14%	70	19%	1	0%	0	0%	376	100%
22	0	0%	0	0%	0	0%	0	0%	0	0%	0	0%	0	0%	0	0%	0	0%	0	0%	0	0%
STATE	70	1%	45	1%	20	0%	530	9%	358	6%	3,284	57%	977	17%	457	8%	6	0%	7	0%	5,754	100%

¹Client Risk Levels: Private Probation does not supervise sex offenders. Note: Percentages may not total 100 percent because of rounding.

FY 2016 Colorado Private Probation Active DUI/DWAI Client Risk Levels on June 30, 2016

						D	UI/DWA		/ATE PI	ROBAT	ION					
Risk Levels:	New: w/in 30 day supervisio dat	vs of on start	Maxin	num	Medi	ium	Minin	num	Admini	strative	Comn Correc	-	Inters	tate	TOTAL D PRIV PROB/ CLIE	ATE ATION
DISTRICT	Number	%	Number	%	Number	%	Number	%	Number	%	Number	%	Number	%	Number	%
1	61	3%	12	1%	158	9%	1,447	81%	98	6%	1	0%	0	0%	1,777	100%
2	0	0%	0	0%	0	0%	0	0%	0	0%	0	0%	0	0%	0	0%
3	0	0%	0	0%	0	0%	0	0%	0	0%	0	0%	0	0%	0	0%
4	0	0%	3	0%	189	16%	932	79%	56	5%	0	0%	0	0%	1,180	100%
5	0	0%	0	0%	10	8%	119	89%	4	3%	0	0%	0	0%	133	100%
6	0	0%	0	0%	0	0%	2	100%	0	0%	0	0%	0	0%	2	100%
7	0	0%	0	0%	0	0%	0	0%	0	0%	0	0%	0	0%	0	0%
8	4	0%	1	0%	55	7%	743	90%	20	2%	0	0%	0	0%	823	100%
9	0	0%	0	0%	1	50%	0	0%	1	50%	0	0%	0	0%	2	100%
10	6	1%	5	1%	54	13%	303	72%	52	12%	0	0%	0	0%	420	100%
11	0	0%	1	1%	13	8%	149	90%	2	1%	0	0%	0	0%	165	100%
12	0	0%	0	0%	0	0%	1	100%	0	0%	0	0%	0	0%	1	100%
13	0	0%	0	0%	1	50%	0	0%	1	50%	0	0%	0	0%	2	100%
14	0	0%	0	0%	0	0%	0	0%	0	0%	0	0%	0	0%	0	0%
15	0	0%	0	0%	0	0%	0	0%	0	0%	0	0%	0	0%	0	0%
16	0	0%	0	0%	0	0%	0	0%	0	0%	0	0%	0	0%	0	0%
17	1	0%	0	0%	14	6%	194	79%	36	15%	0	0%	0	0%	245	100%
18	9	0%	1	0%	141	4%	2,957	92%	121	4%	0	0%	0	0%	3,229	100%
19	1	0%	1	0%	38	8%	433	87%	23	5%	0	0%	0	0%	495	100%
20	12	1%	10	1%	105	9%	1,000	82%	93	8%	0	0%	1	0%	1,221	100%
21	0	0%	0	0%	16	8%	157	81%	22	11%	0	0%	0	0%	195	100%
22	0	0%	0	0%	0	0%	0	0%	0	0%	0	0%	0	0%	0	0%
STATE	94	1%	34	0%	795	8%	8,437	85%	529	5%	1	0%	1	0%	9,890	100%

COLORADO PROBATION: REGULAR JUVENILE PROBATION

FY 2016 Colorado State Juvenile Probation Investigations

TYPE:	Sex Off Investig		Pre- Se Investig		Update Sente Investig	ence	Intake Eva	aluations	Inters Investiga Color	tions to	Investig	strative gations al cases)	TOT INVESTIG	
DISTRICT	Number	%	Number	%	Number	%	Number	%	Number	%	Number	%	Number	%
1	9	13%	46	66%	0	0%	0	0%	0	0%	15	21%	70	100%
2J	29	8%	299	85%	0	0%	0	0%	0	0%	23	7%	351	100%
3	0	0%	4	67%	0	0%	0	0%	0	0%	2	33%	6	100%
4	48	13%	250	66%	0	0%	0	0%	13	3%	68	18%	379	100%
5	2	25%	4	50%	0	0%	0	0%	0	0%	2	25%	8	100%
6	1	7%	11	79%	2	14%	0	0%	0	0%	0	0%	14	100%
7	2	5%	28	64%	5	11%	0	0%	2	5%	7	16%	44	100%
8	2	4%	17	33%	1	2%	0	0%	4	8%	28	54%	52	100%
9	2	5%	28	64%	0	0%	2	5%	3	7%	9	20%	44	100%
10	8	80%	1	10%	0	0%	0	0%	0	0%	1	10%	10	100%
11	1	13%	4	50%	0	0%	0	0%	1	13%	2	25%	8	100%
12	0	0%	2	33%	0	0%	2	33%	1	17%	1	17%	6	100%
13	2	8%	10	42%	4	17%	0	0%	2	8%	6	25%	24	100%
14	0	0%	3	20%	1	7%	2	13%	2	13%	7	47%	15	100%
15	0	0%	2	100%	0	0%	0	0%	0	0%	0	0%	2	100%
16	2	25%	5	63%	1	13%	0	0%	0	0%	0	0%	8	100%
17	13	37%	15	43%	0	0%	0	0%	6	17%	1	3%	35	100%
18	24	38%	21	33%	0	0%	0	0%	4	6%	14	22%	63	100%
19	19	49%	13	33%	0	0%	0	0%	0	0%	7	18%	39	100%
20	0	0%	2	67%	0	0%	0	0%	0	0%	1	33%	3	100%
21	10	56%	1	6%	0	0%	0	0%	5	28%	2	11%	18	100%
22	2	10%	14	70%	0	0%	0	0%	1	5%	3	15%	20	100%
STATE	176	14%	780	64%	14	1%	6	0%	44	4%	199	16%	1,219	100%

FY 2016 Colorado State Juvenile Probation New Clients by Offense Type

TYPE:	Felc	ony	Misdem	eanor	Petty Of	fense	Traff	ic	Other (o coded wi law cla	thout a	TOTAL CLIE	
DISTRICT	Number	%	Number	%	Number	%	Number	%	Number	%	Number	%
1	94	38%	141	56%	13	5%	0	0%	2	1%	250	100%
2J	137	41%	199	59%	2	1%	0	0%	0	0%	338	100%
3	3	17%	14	78%	0	0%	1	6%	0	0%	18	100%
4	113	35%	184	58%	17	5%	2	1%	3	1%	319	100%
5	9	25%	26	72%	1	3%	0	0%	0	0%	36	100%
6	4	25%	12	75%	0	0%	0	0%	0	0%	16	100%
7	12	29%	21	50%	8	19%	1	2%	0	0%	42	100%
8	43	16%	164	61%	62	23%	0	0%	2	1%	271	100%
9	22	48%	20	43%	4	9%	0	0%	0	0%	46	100%
10	34	23%	105	71%	9	6%	0	0%	0	0%	148	100%
11	13	21%	48	77%	0	0%	0	0%	1	2%	62	100%
12	7	21%	24	71%	2	6%	0	0%	1	3%	34	100%
13	28	39%	41	58%	2	3%	0	0%	0	0%	71	100%
14	10	48%	10	48%	1	5%	0	0%	0	0%	21	100%
15	8	30%	17	63%	2	7%	0	0%	0	0%	27	100%
16	6	60%	4	40%	0	0%	0	0%	0	0%	10	100%
17	161	43%	197	53%	15	4%	0	0%	2	1%	375	100%
18	124	29%	244	57%	54	13%	1	0%	2	0%	425	100%
19	44	13%	226	69%	56	17%	1	0%	0	0%	327	100%
20	35	19%	100	55%	47	26%	0	0%	0	0%	182	100%
21	58	45%	64	50%	6	5%	0	0%	1	1%	129	100%
22	4	16%	21	84%	0	0%	0	0%	0	0%	25	100%
STATE	969	31%	1,882	59%	301	9%	6	0%	14	0%	3,172	100%

¹Other (offense coded without a law class): Programing enhancements completed in FY2016 have increased the ability to capture offense class types which significantly reduced the number of cases in the "other" category.

FY 2016 Colorado State Juvenile Probation New Clients by Supervision Type

TYPE:	Proba	ation	Proba Revoke Resente	d and	Defe Adjudi		Diversior Supervis Probat	ed by	Inters Transfe Color	ers to	Change o	f Venue	TOTAL CLIE	
DISTRICT	Number	%	Number	%	Number	%	Number	%	Number	%	Number	%	Number	%
1	162	65%	7	3%	47	19%	0	0%	1	0%	33	13%	250	100%
2J	237	70%	4	1%	32	9%	0	0%	3	1%	62	18%	338	100%
3	3	17%	0	0%	14	78%	0	0%	0	0%	1	6%	18	100%
4	190	60%	2	1%	105	33%	0	0%	10	3%	12	4%	319	100%
5	29	81%	0	0%	4	11%	0	0%	1	3%	2	6%	36	100%
6	7	44%	0	0%	5	31%	1	6%	1	6%	2	13%	16	100%
7	21	50%	1	2%	13	31%	0	0%	1	2%	6	14%	42	100%
8	57	21%	1	0%	191	70%	0	0%	1	0%	21	8%	271	100%
9	28	61%	1	2%	10	22%	0	0%	2	4%	5	11%	46	100%
10	81	55%	2	1%	51	34%	0	0%	2	1%	12	8%	148	100%
11	9	15%	3	5%	42	68%	1	0%	2	3%	5	8%	62	100%
12	7	21%	0	0%	20	59%	0	0%	0	0%	7	21%	34	100%
13	24	34%	1	1%	39	55%	0	0%	0	0%	7	10%	71	100%
14	13	62%	0	0%	2	10%	0	0%	2	10%	4	19%	21	100%
15	9	33%	0	0%	16	59%	1	4%	0	0%	1	4%	27	100%
16	1	10%	0	0%	2	20%	0	0%	0	0%	7	70%	10	100%
17	172	46%	4	1%	140	37%	0	0%	5	1%	54	14%	375	100%
18	173	41%	5	1%	188	44%	0	0%	5	1%	54	13%	425	100%
19	117	36%	4	1%	171	52%	0	0%	8	2%	27	8%	327	100%
20	63	35%	0	0%	104	57%	0	0%	3	2%	12	7%	182	100%
21	79	61%	2	2%	39	30%	0	0%	4	3%	5	4%	129	100%
22	5	20%	0	0%	11	44%	5	20%	1	4%	3	12%	25	100%
STATE	1,487	47%	37	1%	1,246	39%	8	0%	52	2%	342	11%	3,172	100%

Note: Percentages may not total 100 percent because of rounding.

Key: Diversion to be Supervised by Probation: cases sentenced to probation that are supervised as part of a deferred prosecution agreement

FY 2016 Colorado State Juvenile Probation New Clients by Gender

TYPE:	Fem	ale	Ма	le	Unkn	own	TOTAL NEV	V CLIENTS
DISTRICT	Number	%	Number	%	Number	%	Number	%
1	53	21%	196	78%	1	0%	250	100%
2J	75	22%	263	78%	0	0%	338	100%
3	7	39%	11	61%	0	0%	18	100%
4	74	23%	245	77%	0	0%	319	100%
5	5	14%	31	86%	0	0%	36	100%
6	2	13%	14	88%	0	0%	16	100%
7	8	19%	34	81%	0	0%	42	100%
8	78	29%	193	71%	0	0%	271	100%
9	8	17%	34	74%	4	9%	46	100%
10	46	31%	102	69%	0	0%	148	100%
11	14	23%	47	76%	1	2%	62	100%
12	11	32%	23	68%	0	0%	34	100%
13	19	27%	52	73%	0	0%	71	100%
14	7	33%	14	67%	0	0%	21	100%
15	3	11%	24	89%	0	0%	27	100%
16	1	10%	9	90%	0	0%	10	100%
17	83	22%	292	78%	0	0%	375	100%
18	102	24%	323	76%	0	0%	425	100%
19	98	30%	228	70%	1	0%	327	100%
20	45	25%	136	75%	1	1%	182	100%
21	31	24%	97	75%	1	1%	129	100%
22	5	20%	20	80%	0	0%	25	100%
STATE	775	24%	2,388	75%	9	0%	3,172	100%

FY 2016 Colorado State Juvenile Probation New Clients by Age

													TOTAL	NEW
TYPE:	10-14 ነ	/ears	15 Ye	ars	16 Ye	ars	17 Ye	ears	¹ 18+ Y	ears	Unkn	own	CLIE	NTS
DISTRICT	Number	%	Number	%	Number	%	Number	%	Number	%	Number	%	Number	%
1	63	25%	53	21%	32	13%	61	24%	41	16%	0	0%	250	100%
2J	67	20%	63	19%	73	22%	87	26%	48	14%	0	0%	338	100%
3	7	39%	2	11%	3	17%	5	28%	1	6%	0	0%	18	100%
4	61	19%	64	20%	61	19%	70	22%	63	20%	0	0%	319	100%
5	11	31%	7	19%	5	14%	9	25%	4	11%	0	0%	36	100%
6	2	13%	1	6%	3	19%	4	25%	6	38%	0	0%	16	100%
7	7	17%	10	24%	5	12%	13	31%	7	17%	0	0%	42	100%
8	62	23%	55	20%	66	24%	72	27%	16	6%	0	0%	271	100%
9	7	15%	10	22%	10	22%	13	28%	6	13%	0	0%	46	100%
10	43	29%	24	16%	27	18%	29	20%	25	17%	0	0%	148	100%
11	11	18%	11	18%	16	26%	16	26%	8	13%	0	0%	62	100%
12	4	12%	7	21%	4	12%	9	26%	10	29%	0	0%	34	100%
13	18	25%	17	24%	12	17%	14	20%	10	14%	0	0%	71	100%
14	6	29%	1	5%	8	38%	4	19%	2	10%	0	0%	21	100%
15	11	41%	3	11%	8	30%	4	15%	1	4%	0	0%	27	100%
16	4	40%	2	20%	0	0%	1	10%	3	30%	0	0%	10	100%
17	65	17%	56	15%	96	26%	90	24%	68	18%	0	0%	375	100%
18	62	15%	68	16%	103	24%	119	28%	73	17%	0	0%	425	100%
19	96	27%	64	20%	70	21%	61	19%	36	11%	0	0%	327	100%
20	46	25%	45	25%	29	16%	44	24%	18	10%	0	0%	182	100%
21	39	30%	29	22%	35	27%	15	12%	11	9%	0	0%	129	100%
22	8	32%	5	20%	7	28%	3	12%	2	8%	0	0%	25	100%
STATE	700	22%	597	19%	673	21%	743	23%	459	14%	0	0%	3,172	100%

¹**18+ Years:** Youth in this category committed their crime while still under the age of 18 but were new to probation after they turned 18.

FY 2016 Colorado State Juvenile Probation New Clients by Ethnic Group¹

TYPE:	Cauca	asian	African A	merican	Asi	an	Hisp	anic	Native A	merican	Oth	er	TOTAL CLIE	
DISTRICT	Number	%	Number	%	Asian	%	Number	%	Number	%	Number	%	Number	%
1	168	67%	22	9%	4	2%	42	17%	4	2%	10	4%	250	100%
2J	122	36%	110	33%	4	1%	93	28%	6	2%	3	1%	338	100%
3	15	83%	0	0%	0	0%	3	17%	0	0%	0	0%	18	100%
4	208	65%	67	21%	2	1%	28	9%	4	1%	10	3%	319	100%
5	28	78%	2	6%	0	0%	3	8%	0	0%	3	8%	36	100%
6	10	63%	0	0%	0	0%	3	19%	3	19%	0	0%	16	100%
7	36	86%	0	0%	0	0%	4	10%	0	0%	2	5%	42	100%
8	235	87%	11	4%	0	0%	22	8%	0	0%	3	1%	271	100%
9	33	72%	1	2%	0	0%	8	17%	0	0%	4	9%	46	100%
10	74	50%	5	3%	0	0%	66	45%	1	1%	2	1%	148	100%
11	49	79%	2	3%	1	2%	1	2%	0	0%	9	15%	62	100%
12	28	82%	0	0%	0	0%	5	15%	0	0%	1	3%	34	100%
13	62	87%	1	1%	0	0%	8	11%	0	0%	0	0%	71	100%
14	21	100%	0	0%	0	0%	0	0%	0	0%	0	0%	21	100%
15	18	67%	0	0%	0	0%	2	7%	0	0%	7	26%	27	100%
16	8	80%	1	10%	0	0%	1	10%	0	0%	0	0%	10	100%
17	281	75%	48	13%	2	1%	40	11%	0	0%	4	1%	375	100%
18	257	60%	92	22%	6	1%	60	14%	2	0%	8	2%	425	100%
19	270	83%	9	3%	1	0%	44	13%	1	0%	2	1%	327	100%
20	129	71%	10	5%	1	1%	35	19%	2	1%	5	3%	182	100%
21	105	81%	6	5%	1	1%	11	9%	1	1%	5	4%	129	100%
22	20	80%	2	8%	0	0%	1	4%	2	8%	0	0%	25	100%
STATE	2,177	69%	389	12%	22	1%	480	15%	26	1%	78	2%	3,172	100%

¹ Ethnic Group: This information is entered by court staff from information provided in the summons, affidavit, arrest report or complaint filed by the district attorney. Note: Percentages may not total 100 percent because of rounding.

FY 2016 Colorado State Juvenile Probation Successful/Unsuccessful Terminations

	SUCCESSFUL T	ERMINATIONS	U	NSUCCESSFUL	TERMINATIONS		-	
TYPE:	Succe	ssful	Revo	ked	Absco	nded	TOTAL TER	MINATIONS
DISTRICT	Number	%	Number	%	Number	%	Number	%
1	128	65%	62	32%	6	3%	196	100%
2J	151	60%	85	34%	16	6%	252	100%
3	4	100%	0	0%	0	0%	4	100%
4	233	72%	65	20%	25	8%	323	100%
5	35	88%	5	13%	0	0%	40	100%
6	13	93%	1	7%	0	0%	14	100%
7	21	75%	6	21%	1	4%	28	100%
8	169	73%	58	25%	4	2%	231	100%
9	21	62%	12	35%	1	3%	34	100%
10	69	59%	30	26%	17	15%	116	100%
11	31	72%	9	21%	3	7%	43	100%
12	18	58%	11	35%	2	6%	31	100%
13	45	87%	6	12%	1	2%	52	100%
14	14	70%	6	30%	0	0%	20	100%
15	16	94%	0	0%	1	6%	17	100%
16	3	30%	7	70%	0	0%	10	100%
17	165	74%	38	17%	19	9%	222	100%
18	248	72%	73	21%	24	7%	345	100%
19	194	68%	78	27%	15	5%	287	100%
20	129	90%	10	7%	4	3%	143	100%
21	86	67%	40	31%	3	2%	129	100%
22	6	55%	4	36%	1	9%	11	100%
STATE	1,799	71%	606	24%	143	6%	2,548	100%

Key: Successful Terminations: This column includes those probationers supervised by the state who terminated successfully.

Unsuccessful Terminations: This column includes those probationers who were revoked or absconded. A revocation is defined as a termination from probation supervision for a technical violation, new misdemeanor, or new felony. Absconded refers to probationers who become fugitives and are no longer compliant with probation supervision.

Total Terminations: This table includes: successful, revocations and absconders from probation supervision. Additional types of juvenile probation closures are included in Table 76.

FY 2016 Colorado State Juvenile Probation All Probation Supervision Closure Types

TYPE:	Succe	ssful	Revo	ked	Abscon	nded	Comm Correct Discha	tions	Depo	orted	Dea	th	Adminis Closu		TOT CLOS		Change	of Venue ¹
DISTRICT	Number	%	Number	%	Number	%	Number	%	Number	%	Number	%	Number	%	Number	%	Number	%
1	128	65%	62	31%	6	3%	0	0%	0	0%	1	1%	1	1%	198	100%	46	1
2J	151	60%	85	34%	16	6%	0	0%	0	0%	0	0%	1	0%	253	100%	34	2J
3	4	100%	0	0%	0	0%	0	0%	0	0%	0	0%	0	0%	4	100%	2	3
4	233	71%	65	20%	25	8%	0	0%	0	0%	1	0%	2	1%	326	100%	20	4
5	35	88%	5	13%	0	0%	0	0%	0	0%	0	0%	0	0%	40	100%	2	5
6	13	93%	1	7%	0	0%	0	0%	0	0%	0	0%	0	0%	14	100%	0	6
7	21	72%	6	21%	1	3%	0	0%	0	0%	1	3%	0	0%	29	100%	4	7
8	169	73%	58	25%	4	2%	0	0%	0	0%	0	0%	1	0%	232	100%	21	8
9	21	62%	12	35%	1	3%	0	0%	0	0%	0	0%	0	0%	34	100%	1	9
10	69	58%	30	25%	17	14%	0	0%	0	0%	1	1%	1	1%	118	100%	14	10
11	31	72%	9	21%	3	7%	0	0%	0	0%	0	0%	0	0%	43	100%	2	11
12	18	58%	11	35%	2	6%	0	0%	0	0%	0	0%	0	0%	31	100%	1	12
13	45	87%	6	12%	1	2%	0	0%	0	0%	0	0%	0	0%	52	100%	6	13
14	14	70%	6	30%	0	0%	0	0%	0	0%	0	0%	0	0%	20	100%	3	14
15	16	94%	0	0%	1	6%	0	0%	0	0%	0	0%	0	0%	17	100%	1	15
16	3	30%	7	70%	0	0%	0	0%	0	0%	0	0%	0	0%	10	100%	3	16
17	165	73%	38	17%	19	8%	0	0%	0	0%	0	0%	3	1%	225	100%	61	17
18	248	71%	73	21%	24	7%	0	0%	0	0%	0	0%	2	1%	347	100%	65	18
19	194	67%	78	27%	15	5%	0	0%	0	0%	0	0%	3	1%	290	100%	35	19
20	129	90%	10	7%	4	3%	0	0%	0	0%	0	0%	0	0%	143	100%	10	20
21	86	67%	40	31%	3	2%	0	0%	0	0%	0	0%	0	0%	129	100%	8	21
22	6	55%	4	36%	1	9%	0	0%	0	0%	0	0%	0	0%	11	100%	1	22
STATE	1,799	70%	606	24%	143	6%	0	0%	0	0%	4	0%	14	1%	2,566	100%	340	STATE

¹Change of Venue: Beginning in FY 2008 change of venue cases were removed from "Total Closures" because they are accounted for within the existing closure categories. They are reported separately to track change of venue cases transfered between courts.

FY 2016 Colorado State Juvenile Probation Type of Revocation

TYPE:	New Fe	elony	New Misd	emeanor	Tech	nical	TOTAL REV	OCATIONS
DISTRICT	Number	%	Number	%	Number	%	Number	%
1	9	15%	8	13%	45	73%	62	100%
2J	22	26%	12	14%	51	60%	85	100%
3	0	0%	0	0%	0	0%	0	0%
4	10	15%	10	15%	45	69%	65	100%
5	2	40%	2	40%	1	20%	5	100%
6	0	0%	1	100%	0	0%	1	100%
7	0	0%	1	17%	5	83%	6	100%
8	12	21%	15	26%	31	53%	58	100%
9	0	0%	2	17%	10	83%	12	100%
10	2	7%	2	7%	26	87%	30	100%
11	0	0%	1	11%	8	89%	9	100%
12	0	0%	1	9%	10	91%	11	100%
13	2	33%	1	17%	3	50%	6	100%
14	0	0%	1	17%	5	83%	6	100%
15	0	0%	0	0%	0	0%	0	0%
16	0	0%	0	0%	7	100%	7	100%
17	8	21%	6	16%	24	63%	38	100%
18	11	15%	18	25%	44	60%	73	100%
19	8	10%	13	17%	57	73%	78	100%
20	2	20%	2	20%	6	60%	10	100%
21	12	30%	9	23%	19	48%	40	100%
22	0	0%	0	0%	4	100%	4	100%
STATE	100	17%	105	17%	401	66%	606	100%

 Key:
 New Felony: Includes revocations for a new felony offense committed while on probation supervision.

 New Misdemeanor:
 Includes revocations for a new misdemeanor offense committed while on probation supervision.

 Technical:
 Includes revocations for technical probation supervision violations (e.g. drug use, non-compliance).

 Total Revocations:
 Total includes all felony, misdemeanor, and technical violations resulting in a revocation from probation.

Г

FY 2016 Colorado State Juvenile Probation Length of Stay

TYPE:	0-3 mo	onths	4-6 mc	onths	7-12 m	onths	13-18 m	onths	19-24 m	onths	25 + m	onths	TOTAL CL	.OSURES
DISTRICT	Number	%	Number	%	Number	%	Number	%	Number	%	Number	%	Number	%
1	36	18%	20	10%	61	31%	29	15%	22	11%	30	15%	198	100%
2J	27	11%	19	8%	61	24%	57	23%	43	17%	46	18%	253	100%
3	1	25%	0	0%	2	50%	0	0%	0	0%	1	25%	4	100%
4	15	5%	33	10%	109	33%	72	22%	50	15%	47	14%	326	100%
5	4	10%	8	20%	11	28%	9	23%	6	15%	2	5%	40	100%
6	3	21%	1	7%	8	57%	1	7%	1	7%	0	0%	14	100%
7	2	7%	2	7%	13	45%	4	14%	5	17%	3	10%	29	100%
8	38	16%	68	29%	75	32%	23	10%	14	6%	14	6%	232	100%
9	1	3%	13	38%	11	32%	5	15%	2	6%	2	6%	34	100%
10	8	7%	19	16%	44	37%	26	22%	14	12%	7	6%	118	100%
11	1	2%	6	14%	19	44%	6	14%	5	12%	6	14%	43	100%
12	4	13%	0	0%	9	29%	9	29%	7	23%	2	6%	31	100%
13	2	4%	9	17%	16	31%	12	23%	4	8%	9	17%	52	100%
14	3	15%	3	15%	4	20%	3	15%	3	15%	4	20%	20	100%
15	0	0%	0	0%	7	41%	3	18%	3	18%	4	24%	17	100%
16	0	0%	2	20%	2	20%	2	20%	2	20%	2	20%	10	100%
17	33	15%	27	12%	94	42%	40	18%	18	8%	13	6%	225	100%
18	43	12%	60	17%	104	32%	58	17%	41	12%	41	12%	347	100%
19	16	6%	53	18%	113	39%	51	18%	32	11%	25	9%	290	100%
20	10	7%	54	38%	52	36%	17	12%	8	6%	2	1%	143	100%
21	10	8%	20	16%	45	35%	25	19%	12	9%	17	13%	129	100%
22	0	0%	1	9%	9	82%	1	9%	0	0%	0	0%	11	100%
STATE	257	10%	418	16%	869	34%	453	18%	292	11%	277	11%	2,566	100%

FY 2016 Colorado State Juvenile Probation Active Client Risk¹ Levels on June 30, 2016

Risk Levels:	New: w/in t 30 day supervisio date	s of on start	Maxir	num	Med	ium	Minin	num	Admini	strative	Comn Correc		Inters Transf Anothe	er to	TOTAL JUVE CLIE	NILE
DISTRICT	Number	%	Number	%	Number	%	Number	%	Number	%	Number	%	Number	%	Number	%
1	13	5%	54	19%	124	44%	17	6%	63	23%	2	1%	6	2%	279	100%
2J	9	2%	139	33%	176	42%	64	15%	30	7%	0	0%	0	0%	418	100%
3	1	6%	3	19%	3	19%	8	50%	1	6%	0	0%	0	0%	16	100%
4	3	1%	91	19%	159	34%	153	33%	43	9%	2	0%	17	4%	468	100%
5	3	7%	7	16%	15	33%	10	22%	8	18%	2	4%	0	0%	45	100%
6	0	0%	4	15%	6	23%	10	38%	2	8%	1	4%	3	12%	26	100%
7	0	0%	17	26%	19	29%	22	33%	5	8%	1	2%	2	3%	66	100%
8	14	5%	74	28%	84	31%	69	26%	21	8%	0	0%	7	3%	269	100%
9	1	2%	10	24%	7	17%	16	39%	5	12%	1	2%	1	2%	41	100%
10	4	2%	32	18%	45	26%	57	33%	33	19%	3	2%	0	0%	174	100%
11	1	1%	15	22%	16	24%	15	22%	20	30%	0	0%	0	0%	67	100%
12	3	8%	3	8%	9	25%	15	42%	6	17%	0	0%	0	0%	36	100%
13	2	2%	23	27%	21	25%	27	32%	9	11%	0	0%	3	4%	85	100%
14	0	0%	2	7%	12	40%	3	10%	8	27%	2	7%	3	10%	30	100%
15	2	6%	3	9%	9	27%	17	52%	2	6%	0	0%	0	0%	33	100%
16	2	9%	4	17%	3	13%	11	48%	3	13%	0	0%	0	0%	23	100%
17	19	5%	40	11%	108	29%	112	30%	92	24%	0	0%	5	1%	376	100%
18	24	4%	91	16%	166	30%	160	29%	85	15%	0	0%	34	6%	560	100%
19	15	4%	41	11%	122	32%	114	30%	83	22%	0	0%	3	1%	378	100%
20	12	7%	39	23%	45	26%	53	31%	14	8%	2	1%	8	5%	173	100%
21	3	2%	19	12%	55	35%	47	30%	24	15%	1	1%	7	4%	156	100%
22	3	12%	3	12%	9	35%	11	42%	0	0%	0	0%	0	0%	26	100%
STATE	134	4%	714	19%	1,213	32%	1,011	27%	557	15%	17	0%	99	3%	3,745	100%

¹The risk levels include regular juvenile supervision, juvenile sex offender, problem solving court and mental disorder clients. Detailed supervision levels for each regular juvenile supervision, juveniles who has committed sexual offenses, problem solving court and mental disorder clients can be found on Tables 80 and 81.

FY 2016 Colorado State Juvenile Probation Active Regular Juvenile and Juveniles Who Have Committed Sexual Offenses Client Risk Levels on June 30, 2016

				Regular .	Juvenile	Superv	vision			
Risk Level:	Reg Maxi	ular mum	Reg Mec	ular lium	Reg Minin		Reg Adminis		Regu Tot	
DISTRICT	Number	%	Number	%	Number	%	Number	%	Number	%
1	33	18%	67	37%	17	9%	63	35%	180	100%
2J	99	32%	123	39%	63	20%	28	9%	313	100%
3	3	20%	3	20%	8	53%	1	7%	15	100%
4	86	23%	116	31%	125	34%	43	12%	370	100%
5	6	16%	14	37%	10	26%	8	21%	38	100%
6	4	18%	6	27%	10	45%	2	9%	22	100%
7	14	25%	16	29%	20	36%	5	9%	55	100%
8	65	28%	82	35%	68	29%	21	9%	236	100%
9	9	27%	7	21%	12	36%	5	15%	33	100%
10	28	18%	39	25%	54	35%	33	21%	154	100%
11	9	16%	14	25%	14	25%	20	35%	57	100%
12	3	10%	8	27%	13	43%	6	20%	30	100%
13	20	28%	20	28%	24	34%	7	10%	71	100%
14	2	10%	8	38%	3	14%	8	38%	21	100%
15	3	10%	8	28%	16	55%	2	7%	29	100%
16	3	18%	2	12%	9	53%	3	18%	17	100%
17	30	10%	90	30%	106	35%	77	25%	303	100%
18	72	16%	149	33%	151	33%	85	19%	457	100%
19	40	12%	102	30%	114	34%	83	24%	339	100%
20	37	28%	42	32%	37	28%	14	11%	130	100%
21	17	14%	37	30%	45	37%	24	20%	123	100%
22	3	14%	7	33%	11	52%	0	0%	21	100%
STATE	586	19%	960	32%	930	31%	538	18%	3,014	100%

		Juve	eniles Wh	o Have C	ommitte	d Sexu	al Offens	es (JSO) ¹	
Risk Level:	JS Maxi	iO mum		SO dium	JS Minin		JS Adminis		JS Tot	
DISTRICT	Number	%	Number	%	Number	%	Number	%	Number	%
1	8	13%	56	88%	0	0%	0	0%	64	100%
2J	9	17%	42	79%	1	2%	1	2%	53	100%
3	0	0%	0	0%	0	0%	0	0%	0	0%
4	5	7%	43	57%	28	37%	0	0%	76	100%
5	1	50%	1	50%	0	0%	0	0%	2	100%
6	0	0%	0	0%	0	0%	0	0%	0	0%
7	1	33%	0	0%	2	67%	0	0%	3	100%
8	7	70%	2	20%	1	10%	0	0%	10	100%
9	1	20%	0	0%	4	80%	0	0%	5	100%
10	3	25%	6	50%	3	25%	0	0%	12	100%
11	2	50%	1	25%	1	25%	0	0%	4	100%
12	0	0%	1	33%	2	67%	0	0%	3	100%
13	0	0%	1	20%	2	40%	2	40%	5	100%
14	0	0%	4	100%	0	0%	0	0%	4	100%
15	0	0%	1	50%	1	50%	0	0%	2	100%
16	1	25%	1	25%	2	50%	0	0%	4	100%
17	4	10%	16	39%	6	15%	15	37%	41	100%
18	9	30%	13	43%	8	27%	0	0%	30	100%
19	1	5%	20	95%	0	0%	0	0%	21	100%
20	2	10%	3	14%	16	76%	0	0%	21	100%
21	2	9%	18	82%	2	9%	0	0%	22	100%
22	0	0%	1	100%	0	0%	0	0%	1	100%
STATE	56	15%	230	60%	79	21%	18	5%	383	100%

¹This chart does not include juveniles who have committed sexual offenses who have been placed on Juvenile Intensive Supervision Probation (JISP). Colorado does not currently have a Sex Offender Intensive Supervision Program (SOISP) for juveniles who have committed sexual offenses.

FY 2016 Colorado State Juvenile Probation Active Problem Solving Court and Mental Disorder Client Risk Levels on June 30, 2016

				Problem	Solving	Court	(PSC)				ſ
Risk Level:	PS Maxi	SC mum		SC lium	PS Minin	-	PS Adminis	-	PS TOT	-	
DISTRICT	Number	%	Number	%	Number	%	Number	%	Number	%	-
1	13	100%	0	0%	0	0%	0	0%	13	100%	
2J	31	74%	10	24%	0	0%	1	2%	42	100%	
3	0	0%	0	0%	0	0%	0	0%	0	0%	
4	0	0%	0	0%	0	0%	0	0%	0	0%	
5	0	0%	0	0%	0	0%	0	0%	0	0%	
6	0	0%	0	0%	0	0%	0	0%	0	0%	
7	2	40%	3	60%	0	0%	0	0%	5	100%	
8	2	100%	0	0%	0	0%	0	0%	2	100%	
9	0	0%	0	0%	0	0%	0	0%	0	0%	
10	0	0%	0	0%	0	0%	0	0%	0	0%	
11	4	100%	0	0%	0	0%	0	0%	4	100%	
12	0	0%	0	0%	0	0%	0	0%	0	0%	
13	0	0%	0	0%	0	0%	0	0%	0	0%	
14	0	0%	0	0%	0	0%	0	0%	0	0%	
15	0	0%	0	0%	0	0%	0	0%	0	0%	
16	0	0%	0	0%	0	0%	0	0%	0	0%	
17	6	75%	2	25%	0	0%	0	0%	8	100%	
18	0	0%	0	0%	0	0%	0	0%	0	0%	
19	0	0%	0	0%	0	0%	0	0%	0	0%	
20	0	0%	0	0%	0	0%	0	0%	0	0%	
21	0	0%	0	0%	0	0%	0	0%	0	0%	
22	0	0%	0	0%	0	0%	0	0%	0	0%	
STATE	58	78%	15	20%	0	0%	1	1%	74	100%	

				Ment	al Disord	ler (MD)			
Risk Level:		ID mum		1D dium	MC Minin		MI Adminis		M Tot	
DISTRICT	Number	%	Number	%	Number	%	Number	%	Number	%
1	0	0%	1	100%	0	0%	0	0%	1	100%
2J	0	0%	1	100%	0	0%	0	0%	1	100%
3	0	0%	0	0%	0	0%	0	0%	0	0%
4	0	0%	0	0%	0	0%	0	0%	0	0%
5	0	0%	0	0%	0	0%	0	0%	0	0%
6	0	0%	0	0%	0	0%	0	0%	0	0%
7	0	0%	0	0%	0	0%	0	0%	0	0%
8	0	0%	0	0%	0	0%	0	0%	0	0%
9	0	0%	0	0%	0	0%	0	0%	0	0%
10	1	100%	0	0%	0	0%	0	0%	1	100%
11	0	0%	1	100%	0	0%	0	0%	1	100%
12	0	0%	0	0%	0	0%	0	0%	0	0%
13	3	75%	0	0%	1	25%	0	0%	4	100%
14	0	0%	0	0%	0	0%	0	0%	0	0%
15	0	0%	0	0%	0	0%	0	0%	0	0%
16 17	0	0% 0%	0	0% 0%	0	0% 0%	0	0% 0%	0	0% 0%
17	10	0% 67%	4	27%	0	0% 7%	0	0%	15	0% 100%
18	0	0%	4	0%	0	0%	0	0%	0	0%
20	0	0%	0	0%	0	0%	0	0%	0	0%
20	0	0%	0	0%	0	0%	0	0%	0	0%
21	0	0%	1	100%	0	0%	0	0%	1	100%
STATE	14	58%	8	33%	2	8%	0	0%	24	100%

COLORADO PROBATION: ADULT INTENSIVE SUPERVISION PROBATION (AISP)/ LIMIT SETTER INTENSIVE PROBATION (LSIP)

FY 2016 Colorado State Probation Intensive Programs Adult Intensive Supervision Probation (AISP)/ Limit Setter Intensive Probation (LSIP)¹ New Clients by Order Type

	Prob	ation	Courtesy Tra other Co Probation	olorado	Interstate Tr Color		Total New Clients		
DISTRICT	Number %		Number	%	Number	%	Number	%	
1	62	84%	12	16%	0	0%	74	100%	
2	101	87%	13	11%	2	2%	116	145%	
3	0	0%	0	0%	0	0%	0	0%	
4	36	86%	6	14%	0	0%	42	129%	
5	1	100%	0	0%	0	0%	1	100%	
6	0	0%	0	0%	0	0%	0	0%	
7	0	0%	0	0%	0	0%	0	0%	
8	51	93%	3	5%	1	2%	55	131%	
9	1	100%	0	0%	0	0%	1	100%	
10	31	91%	3	9%	0	0%	34	124%	
11	0	0%	0	0%	0	0%	0	0%	
12	0	0%	0	0%	0	0%	0	0%	
13	8	80%	1	10%	1	10%	10	150%	
14	2	100%	0	0%	0	0%	2	150%	
15	0	0%	0	0%	0	0%	0	0%	
16	3	100%	0	0%	0	0%	3	133%	
17	76	89%	8	9%	1	1%	85	122%	
18	61	91%	5	7%	1	1%	67	116%	
19	51	88%	7	12%	0	0%	58	128%	
20	23	82%	5	18%	0	0%	28	121%	
21	16	89%	2	11%	0	0%	18	122%	
22	2	100%	0	0%	0	0%	2	100%	
TOTAL	525	88%	65	11%	6	1%	596	131%	

¹Adult Intensive Supervision (AISP/LSIP): This table contains both AISP and Limit Setter-Intensive Probaiton (LSIP) clients. On October 1, 2013, AISP was no longer available to the court as a sentencing option. LSIP was created as a community based supervision program designed for high risk probationers.

FY 2016 Colorado State Probation Intensive Programs Adult Intensive Supervision Probation (AISP)/Limit Setter Intensive Probation (LSIP)¹ Successful/Unsuccessful Terminations

	SUCCESSFUL	TERMINATIONS	UNSUCCESSFUL TERMINATIONS						
						-			
TYPE:	Succ	essful	Revoked A			nded	TOTAL TERMINATIONS		
DISTRICT	Number	%	Number	%	Number	%	Number	%	
1	31	46%	33	49%	3	4%	67	100%	
2	56	58%	28	29%	12	13%	96	100%	
3	1	100%	0	0%	0	0%	1	100%	
4	34	64%	15	28%	4	8%	53	100%	
5	1	100%	0	0%	0	0%	1	100%	
6	0	0%	0	0%	0	0%	0	0%	
7	0	0%	0	0%	0	0%	0	0%	
8	37	67%	15	27%	3	5%	55	100%	
9	0	0%	0	0%	0	0%	0	0%	
10	8	33%	13	54%	3	13%	24	100%	
11	0	0%	0	0%	0	0%	0	0%	
12	3	60%	1	20%	1	20%	5	100%	
13	5	56%	3	33%	1	11%	9	100%	
14	3	75%	1	25%	0	0%	4	100%	
15	0	0%	0	0%	0	0%	0	0%	
16	2	100%	0	0%	0	0%	2	100%	
17	41	46%	32	36%	16	18%	89	100%	
18	23	47%	20	41%	6	12%	49	100%	
19	16	38%	20	48%	6	14%	42	100%	
20	10	71%	3	21%	1	7%	14	100%	
21	11	61%	7	39%	0	0%	18	100%	
22	0	0%	0	0%	0	0%	0	0%	
STATE	282	53%	191	36%	56	11%	529	100%	

Key: Successful Terminations: This column includes those probationers that have terminated from probation while on AISP probation or transitioned to regular supervision probation.

Unsuccessful Terminations: This column includes AISP probationers who were revoked or absconded. A revocation is defined as a termination from AISP for a technical violation, new misdemeanor, or new felony offense. A revocation to Community Corrections is NOT included in this section because these probationers are still under the supervision and jurisdiction of probation. Absconded refers to probationers who become fugitives and are no longer compliant with probation supervision.

Total Terminations: This table includes: revocations, absconders and successful terminations from probation supervision. Additional types of of AISP discharges are included in Table 84.

¹Adult Intensive Supervision (AISP/LSIP): This table contains both AISP and Limit Setter-Intensive Probation (LSIP) clients. On October 1, 2013, AISP was no longer available as a sentencing option for the courts. LSIP was created as a community based supervision program designed for high risk probationers. Note: Percentages may not total 100 percent because of rounding.

TABLE 84

FY 2016 Colorado State Probation Intensive Programs Adult Intensive Supervision Probation (AISP)/Limit Setter Intensive Probation (LSIP)¹ Discharges

	Trans Reg	essful: sfer to jular ation	Com Prog Iong	essful: pleted ram no ger on bation	Absc	onded	Com	tenced to munity ections	Rev	roked	Dep	orted	De	eath		istrative sure	An Spec	sfer to other cialized ogram	Total Dis	scharges		urtesy nsfers ²
DISTRICT	#	%	#	%	#	%	#	%	#	%	#	%	#	%	#	%	#	%	#	%	#	District
1	22	29%	9	12%	3	4%	9	12%	33	43%	0	0%	1	1%	0	0%	0	0%	77	100%	9	1
2	39	36%	17	16%	12	11%	11	10%	28	26%	1	1%	0	0%	0	0%	1	1%	109	100%	4	2
3	0	0%	1	50%	0	0%	1	50%	0	0%	0	0%	0	0%	0	0%	0	0%	2	100%	0	3
4	27	42%	7	11%	4	6%	9	14%	15	23%	0	0%	0	0%	1	2%	1	2%	64	100%	3	4
5	1	100%	0	0%	0	0%	0	0%	0	0%	0	0%	0	0%	0	0%	0	0%	1	100%	0	5
6	0	0%	0	0%	0	0%	0	0%	0	0%	0	0%	0	0%	0	0%	0	0%	0	0%	0	6
/ 8	0 29	0% 38%	0	0% 11%	0	100% 4%	0 19	0% 25%	0 15	0% 20%	0	0% 0%	0	0% 0%	0	0% 0%	0	0% 3%	0 76	0% 100%	0	7
0 9	29	<u> </u>	0	0%	0	4%	0	25%	0	20%	0	0%	0	0%	0	0%	2	0%	0	0%	0	0 9
9 10	7	26%	1	4%	3	11%	2	7%	13	48%	0	0%	0	0%	0	0%	1	4%	27	100%	0	10
10	0	0%	0	4 % 0%	0	0%	0	0%	0	0%	0	0%	0	0%	0	0%	0	0%	0	0%	0	11
12	3	50%	0	0%	1	17%	1	17%	1	17%	0	0%	0	0%	0	0%	0	0%	6	100%	0	12
13	4	40%	1	10%	1	10%	1	10%	3	30%	0	0%	0	0%	0	0%	0	0%	10	100%	1	13
14	1	20%	2	40%	0	0%	. 1	20%	1	20%	0	0%	0	0%	0	0%	0	0%	5	100%	0	14
15	0	0%	0	0%	0	0%	0	0%	0	0%	0	0%	0	0%	0	0%	0	0%	0	0%	0	15
16	2	100%	0	0%	0	0%	0	0%	0	0%	0	0%	0	0%	0	0%	0	0%	2	100%	0	16
17	24	20%	17	14%	16	13%	28	24%	32	27%	0	0%	0	0%	0	0%	2	2%	119	100%	7	17
18	16	27%	7	12%	6	10%	10	17%	20	34%	0	0%	0	0%	0	0%	0	0%	59	100%	13	18
19	12	22%	4	7%	6	11%	12	22%	20	36%	0	0%	0	0%	0	0%	1	2%	55	100%	10	19
20	7	41%	3	18%	1	6%	1	6%	3	18%	0	0%	0	0%	0	0%	2	12%	17	100%	4	20
21	10	43%	1	4%	0	0%	4	17%	7	30%	0	0%	0	0%	1	4%	0	0%	23	100%	1	21
22	0	0%	0	0%	0	0%	0	0%	0	0%	0	0%	0	0%	0	0%	0	0%	0	0%	0	22
TOTAL	204	31%	78	12%	56	9%	109	17%	191	29%	1	0%	1	0%	2	0%	10	2%	652	100%	57	STATE

¹Adult Intensive Supervision (AISP/LSIP): This table contains both AISP and Limit Setter-Intensive Probation (LSIP) clients. On October 1, 2013, AISP was no longer available as a sentencing option for the courts. LSIP was created as a community based supervision program designed for high risk probationers.

²Courtesy Transfers: Beginning in FY 2008 courtesy transfers were removed from "Total Discharges" because they are accounted for within the existing discharge categories. They are reported separately to track the cases transferred between districts.

FY 2016 Colorado State Probation Intensive Programs Adult Intensive Supervision Probation (AISP)/Limit Setter Intensive Probation (LSIP)¹ Type of Revocation

	Revo New F		Revo New Misc	oked: demeanor	Revo Tech	oked: nical	Total Revocations			
DISTRICT	Number %		Number	%	Number	%	Number	%		
1	8	24%	4	12%	21	64%	33	100%		
2	10	36%	4	14%	14	50%	28	100%		
3	0	0%	0	0%	0	0%	0	0%		
4	9	60%	1	7%	5	33%	15	100%		
5	0	0%	0	0%	0	0%	0	0%		
6	0	0%	0	0%	0	0%	0	0%		
7	0	0%	0	0%	0	0%	0	0%		
8	5	33%	1	7%	9	60%	15	100%		
9	0	0%	0	0%	0	0%	0	0%		
10	4	31%	2	15%	7	54%	13	100%		
11	0	0%	0	0%	0	0%	0	0%		
12	0	0%	0	0%	1	100%	1	100%		
13	1	33%	0	0%	2	67%	3	100%		
14	1	100%	0	0%	0	0%	1	100%		
15	0	0%	0	0%	0	0%	0	0%		
16	0	0%	0	0%	0	0%	0	0%		
17	5	16%	7	22%	20	63%	32	100%		
18	5	25%	4	20%	11	55%	20	100%		
19	2	10%	5	25%	13	65%	20	100%		
20	1	33%	1	33%	1	33%	3	100%		
21	3	43%	1	14%	3	43%	7	100%		
22	0	0%	0	0%	0	0%	0	0%		
TOTAL	54	28%	30	16%	107	56%	191	100%		

Key: New Felony: Includes revocations for a new felony offense committed while on probation supervision. New Misdemeanor: Includes revocations for a new misdemeanor offense committed while on probation supervision. *Technical*: Includes revocations for technical probation supervision violations (e.g. drug use, non-compliance). *Total Revocations*: Total includes all felony, misdemeanor, and technical violations resulting in a revocation from probation
 ¹Adult Intensive Supervision (AISP/LSIP): FY 2015 AISP contains both AISP and Limit Setter-Intensive Probation (LSIP) clients. On October 1, 2013, AISP was no longer available as a sentencing option for the courts. LSIP was created as a community based

COLORADO PROBATION: SEX OFFENDER INTENSIVE SUPERVISION PROBATION (SOISP)

FY 2016 Colorado State Probation Intensive Programs Sex Offender Intensive Supervision Probation (SOISP) New Clients by Order Type

	Direct Se	entence	Courtesy Tra other Co Probation	olorado	Interstate T Color		Total Nev	v Clients
DISTRICT	Number	%	Number	%	Number	%	Number	%
1	48	96%	2	4%	0	0%	50	100%
2	52	95%	3	5%	0	0%	55	100%
3	0	0%	0	0%	0	0%	0	0%
4	47	89%	6	11%	0	0%	53	100%
5	2	100%	0	0%	0	0%	2	100%
6	0	0%	0	0%	0	0%	0	0%
7	0	0%	0	0%	0	0%	0	0%
8	22	85%	3	12%	1	4%	26	100%
9	2	33%	4	67%	0	0%	6	100%
10	2	100%	0	0%	0	0%	2	100%
11	3	100%	0	0%	0	0%	3	100%
12	0	0%	0	0%	1	100%	1	100%
13	10	100%	0	0%	0	0%	10	100%
14	1	100%	0	0%	0	0%	1	100%
15	0	0%	0	0%	0	0%	0	0%
16	0	0%	0	0%	0	0%	0	0%
17	49	92%	4	8%	0	0%	53	100%
18	51	94%	1	2%	2	4%	54	100%
19	22	69%	8	25%	2	6%	32	100%
20	7	78%	2	22%	0	0%	9	100%
21	10	77%	1	8%	2	15%	13	100%
22	1	100%	0	0%	0	0%	1	100%
TOTAL	329	89%	34	9%	8	2%	371	100%

FY 2016 Colorado State Probation Intensive Programs Sex Offender Intensive Supervision Program (SOISP) Successful/Unsuccessful Terminations

Note: Approximately one-half of the SOISP probationers are serving indeterminate sentences (minimum of 10 years). Therefore, it is important to consider terminations within the context of the active SOISP caseload. Many more probationers are being successfully supervised (1,374) on SOISP than are terminating unsuccessfully (111) as reflected below in the 6/30/2016 active caseload and termination table.

Sex Offende Supervisior			SUCCESSFUL	. TERMINATIONS	UNS	UCCESSFUL	TERMINATIO	NS		
(SOISP) Ac		7/05			_					
6/30/2	2016 ¹	TYPE:	Suc	cessful	Revo	ked	Absco		TOTAL TEF	RMINATIONS
DISTRICT	Number	DISTRICT	Number	%	Number	%	Number	%	Number	%
1	148	1	24	52%	20	43%	2	4%	46	100%
2	141	2	28	55%	17	33%	6	12%	51	100%
3	0	3	0	0%	0	0%	0	0%	0	0%
4	248	4	50	79%	9	14%	4	6%	63	100%
5	14	5	2	100%	0	0%	0	0%	2	100%
6	25	6	1	100%	0	0%	0	0%	1	100%
7	1	7	0	0%	0	0%	0	0%	0	0%
8	131	8	8	53%	7	47%	0	0%	15	100%
9	16	9	3	75%	1	25%	0	0%	4	100%
10	40	10	3	60%	2	40%	0	0%	5	100%
11	32	11	1	100%	0	0%	0	0%	1	100%
12	6	12	2	100%	0	0%	0	0%	2	100%
13	29	13	3	75%	1	25%	0	0%	4	100%
14	5	14	0	0%	0	0%	0	0%	0	0%
15	1	15	0	0%	0	0%	0	0%	0	0%
16	8	16	0	0%	0	0%	0	0%	0	0%
17	118	17	20	69%	7	24%	2	7%	29	100%
18	228	18	22	51%	21	49%	0	0%	43	100%
19	77	19	5	36%	6	43%	3	21%	14	100%
20	46	20	0	0%	1	100%	0	0%	1	100%
21	52	21	10	91%	1	9%	0	0%	11	100%
22	8	22	0	0%	1	100%	0	0%	1	100%
STATE	1,374	STATE	182	62%	94	32%	17	6%	293	100%

Key: Successful Termination: This column includes those probationers that terminated from probation while on SOISP or transitioned to regular supervision probation. Unsuccessful Terminations: These columns include SOISP probationers who were revoked or absconded. A revocation is defined as a termination from SOISP for a technical violation, new misdemeanor, or new felony offense.

A revocation to Community Corrections is NOT included in this section. These probationers are not included on this table as they are still under the supervision and jurisdiction of probation.

Absconded refers to probationers who become fugitives and are no longer compliant with probation supervision.

Total Terminations: In this table only, the total terminations include: revocations, absconders and successful terminations from probation supervision. Additional types of SOISP discharges are included in Table 88.

¹Sex Offender Intensive Supervision Probation: The Non-SOISP sex offender population is included in Regular Adult Probation Section.

TABLE 88

FY 2016 Colorado State Probation Intensive Programs Sex Offender Intensive Supervision Probation (SOISP) Discharges

	Succe Trans Regi Proba	fer to ular	Succe Comp Progra Ionge Proba	er on	Absco	nded	Re-Sente Comr Correc	nunity	Revo	oked	Dep	orted	De	eath	Adminis Clos		Transt Anot Specia Prog	her alized	Total Di	scharges		urtesy nsfers ¹
DISTRICT	Number	%	Number	%	Number	%	Number	%	Number	%	#	%	#	%	Number	%	Number	%	Number	%	Number	DISTRICT
1	6	11%	18	33%	2	4%	6	11%	20	37%	0	0%	0	0%	2	4%	0	0%	54	100%	3	1
2	13	23%	15	27%	6	11%	0	0%	17	30%	5	9%	0	0%	0	0%	0	0%	56	100%	0	2
3	0	0%	0	0%	0	0%	0	0%	0	0%	0	0%	0	0%	0	0%	0	0%	0	0%	0	3
4	36	55%	14	21%	4	6%	1	2%	9	14%	1	2%	1	2%	0	0%	0	0%	66	100%	0	4
5	0	0%	2	100%	0	0%	0	0%	0	0%	0	0%	0	0%	0	0%	0	0%	2	100%	0	5
6	0	0%	1	100%	0	0%	0	0%	0	0%	0	0%	0	0%	0	0%	0	0%	1	100%	0	6
7	0	0%	0	100%	0	0%	0	0%	0	0%	0	0%	0	0%	0	0%	0	0%	0	100%	0	7
8	4	24%	4	24%	0	0%	1	6%	7	41%	0	0%	0	0%	1	6%	0	0%	17	100%	0	8
9	1	25%	2	50%	0	0%	0	0%	1	25%	0	0%	0	0%	0	0%	0	0%	4	100%	0	9
10	0	0%	3	60%	0	0%	0	0%	2	40%	0	0%	0	0%	0	0%	0	0%	5	100%	0	10
11	0	0%	1	100%	0	0%	0	0%	0	0%	0	0%	0	0%	0	0%	0	0%	1	100%	0	11
12	1	50%	1	50%	0	0%	0	0%	0	0%	0	0%	0	0%	0	0%	0	0%	2	100%	0	12
13	2	29%	1	14%	0	0%	1	14%	1	14%	0	0%	1	14%	0	0%	1	14%	7	100%	0	13
14	0	0%	0	0%	0	0%	0	0%	0	0%	0	0%	0	0%	0	0%	0	0%	0	0%	0	14
15	0	0%	0	0%	0	0%	0	0%	0	0%	0	0%	0	0%	0	0%	0	0%	0	0%	0	15
16	0	0%	0	0%	0	0%	0	0%	0	0%	0	0%	0	0%	0	0%	0	0%	0	0%	0	16
17	6	19%	14	44%	2	6%	2	6%	7	22%	0	0%	1	3%	0	0%	0	0%	32	100%	2	17
18	8	18%	14	31%	0	0%	1	2%	21	47%	0	0%	0	0%	1	2%	0	0%	45	100%	1	18
19	3	17%	2	11%	3	17%	4	22%	6	33%	0	0%	0	0%	0	0%	0	0%	18	100%	0	19
20	0	0%	0	0%	0	0%	0	0%	1	100%	0	0%	0	0%	0	0%	0	0%	1	100%	0	20
21	7	47%	3	20%	0	0%	4	27%	1	7%	0	0%	0	0%	0	0%	0	0%	15	100%	0	21
22	0	0%	0	0%	0	0%	0	0%	1	100%	0	0%	0	0%	0	0%	0	0%	1	100%	0	22
TOTAL	87	27%	95	29%	17	5%	20	6%	94	29%	6	2%	3	1%	4	1%	1	0%	327	100%	6	TOTAL

¹Courtesy Transfers: Beginning in FY 2008 courtesy transfers were removed from "Total Discharges" because they are accounted for within the existing discharge categories. These numbers are reported separately to track the cases transferred between districts.

FY 2016 Colorado State Probation Intensive Programs Sex Offender Intensive Supervision Probation (SOISP) Type of Revocation

	Revol New Fe		Revok New Misde		Revo Tech	oked: nical	Total Rev	vocations
DISTRICT	Number	%	Number	%	Number	%	Number	%
1	2	10%	1	5%	17	85%	20	100%
2	0	0%	0	0%	17	100%	17	100%
3	0	0%	0	0%	0	0%	0	0%
4	2	22%	0	0%	7	78%	9	100%
5	0	0%	0	0%	0	0%	0	0%
6	0	0%	0	0%	0	0%	0	0%
7	0	0%	0	0%	0	0%	0	0%
8	1	14%	1	14%	5	71%	7	100%
9	0	0%	0	0%	1	100%	1	100%
10	0	0%	0	0%	2	100%	2	100%
11	0	0%	0	0%	0	0%	0	0%
12	0	0%	0	0%	0	0%	0	0%
13	0	0%	1	100%	0	0%	1	100%
14	0	0%	0	0%	0	0%	0	0%
15	0	0%	0	0%	0	0%	0	0%
16	0	0%	0	0%	0	0%	0	0%
17	2	29%	0	0%	5	71%	7	100%
18	2	10%	2	10%	17	81%	21	100%
19	1	17%	0	0%	5	83%	6	100%
20	0	0%	0	0%	1	100%	1	100%
21	0	0%	0	0%	1	100%	1	100%
22	0	0%	0	0%	1	100%	1	100%
TOTAL	10	11%	5	5%	79	84%	94	100%

 Key:
 New Felony: Includes revocations for a new felony offense committed while on probation supervision.

 New Misdemeanor:
 Includes revocations for a new misdemeanor offense committed while on probation supervision.

 Technical:
 Includes revocations for technical probation supervision violations (e.g. drug use, non-compliance).

 Total Revocations:
 Total includes all felony, misdemeanor, and technical violations resulting in a revocation from □

 probation.

COLORADO PROBATION: FEMALE OFFENDER PROGRAM (FOP)

FY 2016 Colorado State Probation Intensive Programs Female Offender Program (FOP) New Clients by Order Type

			Transfer fro	-	Courtesy Tra other Co	lorado	Interstate Tr			
	Direct Se	entence	Proba	tion	Probation	Districts	Color	ado	Total Nev	v Clients
DISTRICT	Number	%	Number	%	Number	%	Number	%	Number	%
1	9	19%	36	77%	2	4%	0	0%	47	100%
2	5	26%	13	68%	1	5%	0	0%	19	100%
3	0	0%	0	0%	0	0%	0	0%	0	0%
4	14	42%	18	55%	1	3%	0	0%	33	100%
5	1	17%	4	67%	1	17%	0	0%	6	100%
6	0	0%	0	0%	0	0%	0	0%	0	0%
7	0	0%	0	0%	0	0%	0	0%	0	0%
8	0	0%	0	0%	0	0%	0	0%	0	0%
9	2	0%	3	100%	0	0%	0	0%	5	100%
10	3	14%	15	71%	3	14%	0	0%	21	100%
11	0	0%	0	0%	0	0%	0	0%	0	0%
12	0	0%	0	0%	0	0%	0	0%	0	0%
13	5	31%	10	63%	1	0%	0	0%	16	100%
14	0	0%	0	0%	0	0%	0	0%	0	0%
15	0	0%	0	0%	0	0%	0	0%	0	0%
16	0	0%	0	0%	0	0%	0	0%	0	0%
17	14	38%	20	54%	3	8%	0	0%	37	100%
18	1	5%	16	84%	2	11%	0	0%	19	100%
19	6	21%	21	75%	1	4%	0	0%	28	100%
20	3	25%	9	75%	0	0%	0	0%	12	100%
21	1	7%	13	87%	1	7%	0	0%	15	100%
22	0	0%	0	0%	0	0%	0	0%	0	0%
TOTAL	64	25%	178	69%	16	6%	0	0%	258	100%

FY 2016 Colorado State Probation Intensive Programs Female Offender Program (FOP) Successful/Unsuccessful Terminations

	SUCCESSFUL	TERMINATIONS	10	SUCCESSFUL	_ TERMINATION	S		
TYPE:	Succe	essful	Revo	ked	Absco	onded	TOTAL TERM	MINATIONS
DISTRICT	Number	%	Number	%	Number	%	Number	%
1	4	29%	10	71%	0	0%	14	100%
2	11	58%	3	16%	5	26%	19	100%
3	0	0%	0	0%	0	0%	0	0%
4	3	20%	9	60%	3	20%	15	100%
5	3	60%	2	40%	0	0%	5	100%
6	0	0%	0	0%	0	0%	0	0%
7	0	0%	0	0%	0	0%	0	0%
8	1	100%	0	0%	0	0%	1	100%
9	0	0%	0	0%	0	0%	0	0%
10	7	54%	5	38%	1	8%	13	100%
11	0	0%	0	0%	0	0%	0	0%
12	0	0%	0	0%	0	0%	0	0%
13	6	67%	3	33%	0	0%	9	100%
14	0	0%	0	0%	0	0%	0	0%
15	0	0%	0	0%	0	0%	0	0%
16	0	0%	0	0%	0	0%	0	0%
17	15	52%	6	21%	8	28%	29	100%
18	11	73%	4	27%	0	0%	15	100%
19	15	58%	11	42%	0	0%	26	100%
20	11	79%	3	21%	0	0%	14	100%
21	6	60%	3	30%	1	10%	10	100%
22	0	0%	0	0%	0	0%	0	0%
STATE	93	55%	59	35%	18	11%	170	100%

Key: Successful Terminations: This column includes those probationers that have terminated from FOP and probation or transitioned to regular supervision probation.

Unsuccessful Terminations: These columns include FOP probationers who were revoked or absconded. A revocation is defined as a termination from

FOP for a technical violation, new misdemeanor, or new felony offense. A revocation to Community Corrections is NOT included in this section because these probationers are still under the supervision and jurisdiction of probation. Absconded refers to probationers who become fugitives and are no longer compliant with probation supervision.

Total Terminations: This table includes: revocations, absconders and successful terminations from probation supervision. Additional types of FOP discharges are included in Table 92.

FY 2016 Colorado State Probation Intensive Programs Female Offender Program (FOP) Discharges

	Succe Trans Reg Prob	fer to ular	Succe Comp Progra Ionge Proba	oleted am no er on	Absco	nded	Re-Sente Comm Correc	nunity	Revo	oked	Dep	orted	D	eath	Adminis Clos		Transf Anot Specia Prog	ther alized	To Disch				urtesy nsfers ¹
DISTRICT	Number	%	Number	%	Number	%	Number	%	Number	%	#	%	#	%	Number	%	Number	%	Number	%		#	DISTRICT
1	1	5%	3	14%	0	0%	8	36%	10	45%	0	0%	0	0%	0	0%	0	0%	22	100%	- 1	6	1
2	7	33%	4	19%	5	24%	1	5%	3	14%	0	0%	1	5%	0	0%	0	0%	21	100%		2	2
3	0	0%	0	0%	0	0%	0	0%	0	0%	0	0%	0	0%	0	0%	0	0%	0	0%		0	3
4	3	12%	0	0%	3	12%	6	23%	9	35%	0	0%	2	8%	0	0%	3	12%	26	100%		2	4
5	3	50%	0	0%	0	0%	1	17%	2	0%	0	0%	0	0%	0	0%	0	0%	6	100%		0	5
6	0	0%	0	0%	0	0%	0	0%	0	0%	0	0%	0	0%	0	0%	0	0%	0	0%		0	6
7	0	0%	0	0%	0	0%	0	0%	0	0%	0	0%	0	0%	0	0%	0	0%	0	0%		0	7
8	1	100%	0	0%	0	0%	0	0%	0	0%	0	0%	0	0%	0	0%	0	0%	1	100%		0	8
9	0	0%	0	0%	0	0%	0	0%	0	0%	0	0%	0	0%	0	0%	0	0%	0	0%		0	9
10	6	40%	1	7%	1	7%	2	13%	5	33%	0	0%	0	0%	0	0%	0	0%	15	100%		1	10
11	0	0%	0	0%	0	0%	0	0%	0	0%	0	0%	0	0%	0	0%	0	0%	0	0%		0	11
12	0	0%	0	0%	0	0%	0	0%	0	0%	0	0%	0	0%	0	0%	0	0%	0	0%		0	12
13	6	55%	0	0%	0	0%	1	9%	3	27%	0	0%	0	0%	0	0%	1	9%	11	100%		0	13
14	0	0%	0	0%	0	0%	0	0%	0	0%	0	0%	0	0%	0	0%	0	0%	0	0%		0	14
15	0	0%	0	0%	0	0%	0	0%	0	0%	0	0%	0	0%	0	0%	0	0%	0	0%		0	15
16	0	0%	0	0%	0	0%	0	0%	0	0%	0	0%	0	0%	0	0%	0	0%	0	0%		0	16
17	13	38%	2	6%	8	24%	4	12%	6	18%	0	0%	1	3%	0	0%	0	0%	34	100%		2	17
18	11	55%	0	0%	0	0%	4	20%	4	20%	0	0%	1	5%	0	0%	0	0%	20	100%		1	18
19	14	50%	1	4%	0	0%	2	7%	11	39%	0	0%	0	0%	0	0%	0	0%	28	100%		1	19
20	11	73%	0	0%	0	0%	0	0%	3	20%	0	0%	0	0%	0	0%	1	7%	15	100%		0	20
21	4	36%	2	18%	1	9%	1	9%	3	27%	0	0%	0	0%	0	0%	0	0%	11	100%		0	21
22	0	0%	0	0%	0	0%	0	0%	0	0%	0	0%	0	0%	0	0%	0	0%	0	0%		0	22
TOTAL	80	38%	13	6%	18	9%	30	14%	59	28%	0	0%	5	2%	0	0%	5	2%	210	100%		15	TOTAL

¹Courtesy Transfers: Beginning in FY 2008 courtesy transfers were removed from "Total Discharges" because they are accounted for within the existing discharge categories. They are reported separately to track the cases transferred between districts.

FY 2016 Colorado State Probation Intensive Programs Female Offender Program (FOP) Type of Revocation

	Revoked	d: New	Revoked	d: New	Revo	ked:		
	Felo	ony	Misdem	eanor	Techi	nical	Total Rev	vocations
DISTRICT	Number	%	Number	%	Number	%	Number	%
1	1	10%	1	10%	8	80%	10	100%
2	0	0%	0	0%	3	100%	3	100%
3	0	0%	0	0%	0	0%	0	0%
4	0	0%	0	0%	9	100%	9	100%
5	0	0%	0	0%	2	100%	2	100%
6	0	0%	0	0%	0	0%	0	0%
7	0	0%	0	0%	0	0%	0	0%
8	0	0%	0	0%	0	0%	0	0%
9	0	0%	0	0%	0	0%	0	0%
10	0	0%	1	20%	4	80%	5	100%
11	0	0%	0	0%	0	0%	0	0%
12	0	0%	0	0%	0	0%	0	0%
13	0	0%	1	33%	2	67%	3	100%
14	0	0%	0	0%	0	0%	0	0%
15	0	0%	0	0%	0	0%	0	0%
16	0	0%	0	0%	0	0%	0	0%
17	0	0%	1	17%	5	83%	6	100%
18	0	0%	1	25%	3	75%	4	100%
19	0	0%	1	9%	10	91%	11	100%
20	0	0%	1	33%	2	67%	3	100%
21	1	33%	1	33%	1	33%	3	100%
22	0	0%	0	0%	0	0%	0	0%
TOTAL	2	3%	8	14%	49	83%	59	100%

Key: New Felony: Includes revocations for a new felony offense committed while on probation supervision.
 New Misdemeanor: Includes revocations for a new misdemeanor offense committed while on probation supervision.
 Technical: Includes revocations for technical probation supervision violations (e.g. drug use, non-compliance).
 Total Revocations: Total includes all felony, misdemeanor, and technical violations resulting in a revocation from probation.

COLORADO PROBATION: JUVENILE INTENSIVE SUPERVISION PROBATION (JISP)

FY 2016 Colorado State Probation Intensive Programs Juvenile Intensive Supervision Probation (JISP) New Clients by Order Type

			Transfer fro	m Regular			Interstate T	ransfer to		
	Direct Se	entence	Proba		Change of	Venue	Color	ado	Total New	v Clients
DISTRICT	Number	%	Number	%	Number	%	Number	%	Number	%
1	6	35%	11	65%	0	0%	0	0%	17	100%
2J	26	67%	13	33%	0	0%	0	0%	39	100%
3	2	50%	2	50%	0	0%	0	0%	4	100%
4	11	38%	18	62%	0	0%	0	0%	29	100%
5	0	0%	0	0%	0	0%	0	0%	0	0%
6	0	0%	0	0%	0	0%	0	0%	0	0%
7	0	0%	0	0%	0	0%	0	0%	0	0%
8	5	50%	5	50%	0	0%	0	0%	10	100%
9	0	0%	1	100%	0	0%	0	0%	1	100%
10	0	0%	2	100%	0	0%	0	0%	2	100%
11	0	0%	0	0%	0	0%	0	0%	0	0%
12	0	0%	0	0%	0	0%	0	0%	0	0%
13	0	0%	4	100%	0	0%	0	0%	4	100%
14	0	0%	0	0%	0	0%	0	0%	0	0%
15	0	0%	0	0%	0	0%	0	0%	0	0%
16	0	0%	0	0%	0	0%	0	0%	0	0%
17	16	44%	20	56%	0	0%	0	0%	36	100%
18	5	31%	11	69%	0	0%	0	0%	16	100%
19	0	0%	5	100%	0	0%	0	0%	5	100%
20	0	0%	2	100%	0	0%	0	0%	2	100%
21	1	100%	0	0%	0	0%	0	0%	1	100%
22	1	100%	0	0%	0	0%	0	0%	1	100%
TOTAL	73	44%	94	56%	0	0%	0	0%	167	100%

FY 2016 Colorado State Probation Intensive Programs Juvenile Intensive Supervision Probation (JISP) Successful/Unsuccessful Terminations

	SUCCESSFUL T	ERMINATIONS	UN	SUCCESSFUL	TERMINATIONS	3		
TYPE:	Succe	ssful	Revo	ked	Absco	nded	TOTAL TERM	AINATIONS
	Number	%	Number	%	Number	%	Number	%
1	10	48%	11	52%	0	0%	21	100%
2J	4	18%	17	77%	1	5%	22	100%
3	0	0% 41%	0 16	<u> </u>	0	<u> 0% </u> 0%	0 27	0% 100%
4					-	0%		
5	0	0% 0%	0	0% 0%	0	0%	0	0% 0%
0 7	0	0%	0	0%	0	0%	0	0%
8	7	41%	0 10	0% 59%	0	0%	17	100%
<u> </u>	1		0	0%	0	0%	1	100%
<u>9</u>	4	100% 80%	<u>0</u>	20%	0	0%	5	100%
	•	0%	•	0%	-		0	0%
11	0		0		0	0%	•	
12	0	0%	0	0%	0	0%	0	0%
13	4	100%	0	0%	0	0%	4	100%
14	0	0%	0	0%	0	0%	0	0%
15	0	0%	0	0%	0	0%	0	0%
16	1	100%	0	0%	0	0%	1	100%
17	16	36%	22	50%	6	14%	44	100%
18	13	37%	19	54%	3	9%	35	100%
19	2	50%	2	50%	0	0%	4	100%
20	4	67%	2	33%	0	0%	6	100%
21	0	0%	2	100%	0	0%	2	100%
22	0	0%	0	0%	0	0%	0	0%
STATE	77	41%	102	54%	10	5%	189	100%

Key: Successful Terminations: This column includes those probationers that have terminated from JISP and probation or transitioned to regular supervision probation.

Unsuccessful Terminations: This column includes JISP probationers who were revoked or absconded. A revocation is defined as a termination from JISP for a technical violation, new misdemeanor, or new felony offense.

Absconded refers to probationers who become fugitives and are no longer compliant with probation supervision.

Total Terminations: This table includes: successful, revocations and absconders from probation supervision. Additional types of JISP discharges are included in Table 96.

FY 2016 Colorado State Probation Intensive Programs Juvenile Intensive Supervision Probation (JISP) Discharges

	Trans Reg	essful: sfer to gular pation	Com Progr Iong	essful: pleted ram no jer on pation	Absc	onded	to Con	itenced imunity ctions	Rev	voked	Dep	orted	De	eath		strative sure	Anc Speci	sfer to other ialized gram	Total Dis	scharges	Change	e of Venue ¹
DISTRICT	#	%	#	%	#	%	#	%	#	%	#	%	#	%	#	%	#	%	#	%	#	DISTRICT
1	10	48%	0	0%	0	0%	0	0%	11	52%	0	0%	0	0%	0	0%	0	0%	21	100%	8	1
2J	3	13%	1	4%	1	4%	0	0%	17	74%	0	0%	0	0%	1	4%	0	0%	23	100%	5	2J
3	0	0%	0	0%	0	0%	0	0%	0	0%	0	0%	0	0%	0	0%	0	0%	0	0%	0	3
4	9	32%	2	7%	0	0%	0	0%	16	57%	0	0%	1	4%	0	0%	0	0%	28	100%	0	4
5	0	0%	0	0%	0	0%	0	0%	0	0%	0	0%	0	0%	0	0%	0	0%	0	0%	0	5
6	0	0%	0	0%	0	0%	0	0%	0	0%	0	0%	0	0%	0	0%	0	0%	0	0%	0	6
7	0	0%	0	0%	0	0%	0	0%	0	0%	0	0%	0	0%	0	0%	0	0%	0	0%	0	7
8	4	24%	3	18%	0	0%	0	0%	10	59%	0	0%	0	0%	0	0%	0	0%	17	100%	0	8
9	0	0%	1	100%	0	0%	0	0%	0	0%	0	0%	0	0%	0	0%	0	0%	1	100%	0	9
10	1	20%	3	60%	0	0%	0	0%	1	20%	0	0%	0	0%	0	0%	0	0%	5	100%	0	10
11	0	0%	0	0%	0	0%	0	0%	0	0%	0	0%	0	0%	0	0%	0	0%	0	0%	0	11
12	0	0%	0	0%	0	0%	0	0%	0	0%	0	0%	0	0%	0	0%	0	0%	0	0%	0	12
13	3	75%	1	25%	0	0%	0	0%	0	0%	0	0%	0	0%	0	0%	0	0%	4	100%	1	13
14	0	0%	0	0%	0	0%	0	0%	0	0%	0	0%	0	0%	0	0%	0	0%	0	0%	0	14
15	0	0%	0	0%	0	0%	0	0%	0	0%	0	0%	0	0%	0	0%	0	0%	0	0%	0	15
16	0	0%	1	100%	0	0%	0	0%	0	0%	0	0%	0	0%	0	0%	0	0%	1	100%	0	16
17	13	29%	3	7%	6	13%	0	0%	22	49%	0	0%	0	0%	1	2%	0	0%	45	100%	13	17
18	6	17%	7	20%	3	9%	0	0%	19	54%	0	0%	0	0%	0	0%	0	0%	35	100%	4	18
19	2	0%	0	0%	0	0%	0	0%	2	100%	0	0%	1	0%	0	0%	0	0%	5	100%	1	19
20	0	0%	4	67%	0	0%	0	0%	2	33%	0	0%	0	0%	0	0%	0	0%	6	100%	0	20
21	0	0%	0	0%	0	0%	0	0%	2	100%	0	0%	0	0%	0	0%	0	0%	2	100%	0	21
22	0	0%	0	0%	0	0%	0	0%	0	0%	0	0%	0	0%	0	0%	0	0%	0	0%	0	22
TOTAL	51	26%	26	13%	10	5%	0	0%	102	53%	0	0%	2	1%	2	1%	0	0%	193	100%	32	TOTAL

¹Change of Venue: Beginning in FY 2008 change of venue cases were removed from "Total Discharges" as they are accounted for within the existing closure categories. These numbers are reported separately to track the number of change of venue cases between courts and probation.

FY 2016 Colorado State Probation Intensive Programs Juvenile Intensive Supervision Probation (JISP) Type of Revocation

	Revol New Fe		Revok New Misde		Revo Tech	oked: nical	Total Rev	vocations
DISTRICT	Number	%	Number	%	Number	%	Number	%
1	2	18%	1	9%	8	73%	11	100%
2J	4	24%	1	6%	12	71%	17	100%
3	0	0%	0	0%	0	0%	0	0%
4	5	31%	1	6%	10	63%	16	100%
5	0	0%	0	0%	0	0%	0	0%
6	0	0%	0	0%	0	0%	0	0%
7	0	0%	0	0%	0	0%	0	0%
8	1	10%	1	10%	8	80%	10	100%
9	0	0%	0	0%	0	0%	0	0%
10	0	0%	0	0%	1	100%	1	100%
11	0	0%	0	0%	0	0%	0	0%
12	0	0%	0	0%	0	0%	0	0%
13	0	0%	0	0%	0	0%	0	0%
14	0	0%	0	0%	0	0%	0	0%
15	0	0%	0	0%	0	0%	0	0%
16	0	0%	0	0%	0	0%	0	0%
17	4	18%	2	9%	16	73%	22	100%
18	4	21%	5	26%	10	53%	19	100%
19	0	0%	0	0%	2	100%	2	100%
20	1	50%	0	0%	1	50%	2	100%
21	0	0%	0	0%	2	100%	2	100%
22	0	0%	0	0%	0	0%	0	0%
TOTAL	21	21%	11	11%	70	69%	102	100%

Key:

New Felony: Includes revocations for a new felony offense committed while on probation supervision.
 New Misdemeanor: Includes revocations for a new misdemeanor offense committed while on probation supervision.
 Technical: Includes revocations for technical probation supervision violations (e.g. drug use, non-compliance).
 Total Revocations: Total includes all felony, misdemeanor, and technical violations resulting in a revocation from probation.

COLORADO PROBATION: INTENSIVE PROGRAMS SUMMARY

FY 2016 Colorado State Probation Intensive Programs Active Clients Summary on June 30, 2016

	Adult Intensive Probation (AISP Intensive Prob)/Limit Setter	Sex Offende Supervision (SOIS	Probation	Female Offender Program (FOP) Number %		Juvenile I Supervision (JIS	Probation	TOTAL ACTIVE CLIENTS		
DISTRICT	Number	%	Number	%	Number	%	Number	%	Number	%	
1	69	22%	148	47%	80	26%	15	5%	312	100%	
2A ⁴	110	39%	141	50%	30	11%	0	0%	281	100%	
2J ⁵	0	0%	0	0%	0	0%	32	100%	32	100%	
3	1	50%	0	0%	0	0%	1	50%	2	100%	
4	42	12%	248	71%	34	10%	24	7%	348	100%	
5	2	8%	14	58%	8	33%	0	0%	24	100%	
6	1	4%	25	96%	0	0%	0	0%	26	100%	
7	0	0%	1	100%	0	0%	0	0%	1	100%	
8	84	37%	131	57%	0	0%	14	6%	229	100%	
9	3	11%	16	57%	8	29%	1	4%	28	100%	
10	35	33%	40	37%	30	28%	2	2%	107	100%	
11	2	6%	32	94%	0	0%	0	0%	34	100%	
12	0	0%	6	86%	0	0%	1	14%	7	100%	
13	8	14%	29	52%	14	25%	5	9%	56	100%	
14	7	58%	5	42%	0	0%	0	0%	12	100%	
15	0	0%	1	100%	0	0%	0	0%	1	100%	
16	7	47%	8	53%	0	0%	0	0%	15	100%	
17	114	34%	118	35%	68	20%	36	11%	336	100%	
18	86	24%	228	63%	23	6%	24	7%	361	100%	
19	71	40%	77	43%	23	13%	7	4%	178	100%	
20	26	28%	46	49%	21	22%	1	1%	94	100%	
21	27	27%	52	51%	21	21%	1	1%	101	100%	
22	4	29%	8	57%	0	0%	2	14%	14	100%	
TOTAL	699	27%	1,374	53%	360	14%	166	6%	2,599	100%	

¹Adult Intensive Supervision (AISP/LSIP): FY 2015/2016 AISP contains both AISP and Limit Setter-Intensive Probation (LSIP) clients. On October 1, 2013, LSIP replaced AISP as a sentencing option. LSIP was created as a community based supervision program designed for higher risk adult probationers.

²Sex Offender Intensive Supervision Probation: The Non-SOISP sex offender population is included in the Regular Adult Probation Tables.

³Juvenile Intensive Supervision Probation: This number may include sex offenders that have been sentenced to JISP.

⁴2A: Denver Adult Probation. This is the only district with just adult probationers.

⁵2J: Denver Juvenile Probation. This is the only district with just juvenile probationers.

COLORADO PROBATION: VICTIM SERVICES

Colorado Probation Summary of Victim Services¹ FY 2012 to FY 2016

	FY 2012	FY 2013	FY 2014	FY 2015	FY 2016
Initial Notifications Sent	17,533	17,464	15,735	15,757	16,920
Notification Requests Returned	2,751	2,806	2,846	2,989	2,992
Percent of Victims Requesting Notification	16%	16%	18%	19%	18%
VICTIM NOTIFICATION OF CRITICAL PROBATION					
EVENTS ³					
Date of Probation Termination	2,341	2,183	2,565	2,685	2,351
Early Termination Requests	426	370	388	413	470
Probation Revocation Hearing/Disposition	6,073	6,325	6,668	6,475	5,997
Probation Violation Increase in Supervision (DV only)					903
Modification of Probation Sentence/Supervision	1,171	942	691	879	723
Change of Venue/Transfer of Jurisdiction	671	618	636	544	542
Abscond/Warrant	2,925	2,831	2,191	1,757	2,029
Death of a Probationer	37	50	41	48	59
TOTAL NOTIFICATIONS	13,644	13,319	13,180	12,801	13,074

¹Summary of Colorado Probation Victim Services: Beginning in FY 2008 the information included in this chart reflects only activities that are statutorily required. In previous years additional courtesy notification events were reported; these were "Change of Probation Officer and Supervision Location" and "Hearing Other than Revocation". Prior to FY 2007 the VRA stated that probation had to notify victims of domestic violence of "any violation of probation". In the 2006 legislative session, this requirement was repealed and the following provision for notification was enacted: "concerning domestic violence cases, any conduct by the defendant that results in an increase in supervision level by the probation department". In FY 2016 the probation departments began coding this critical stage in "Probation Increase in Supervision (DV only)".

²VICTIM SERVICES: These notifications are done by state probation and private probation providers.

³VICTIM NOTIFICATION OF CRITICAL PROBATION EVENTS: These numbers include all of the statutorily (§24-4.1-303 (13.5) (a) C.R.S) required notifications of the critical stages of probation supervision. These notifications are done by state probation and private probation providers.

Colorado Probation Victims Services¹ Notifications for FY2016

			Percent of Victims
	Initial Notification	Notification Requests	Requesting
District	Sent	Returned	Notification
1	1,989	476	24%
2A	948	98	10%
2J	177	13	7%
3	73	36	49%
4	1,301	177	14%
5	584	21	4%
6	212	22	10%
7	463	38	8%
8	1,142	339	30%
9	308	21	7%
10	990	122	12%
11	414	34	8%
12	256	7	3%
13	588	110	19%
14	188	22	12%
15	111	4	4%
16	133	2	2%
17	2,173	647	30%
18	519	284	55%
19	1,986	244	12%
20	1,707	188	11%
21	465	59	13%
22	193	28	15%
STATE	16,920	2,992	18%

¹ VICTIM SERVICES: These notifications are done by state probation and private probation providers.

TABLE 101

Colorado Probation Victim Services¹ Notification of Critical Probation Event² FY 2016

District	Date of Probation Termination	Early Termination Requests	Probation Revocation Hearing/ Disposition	Probation Violation Increase in Supervision (DV only)	Modification of Probation Sentence/ Supervision	Change of Venue/Transfer of Jurisdiction	Abscond/ Warrant	Death of a Probationer	TOTAL NOTIFICATIONS
1	364	44	846	200	58	51	257	11	1,831
2A	86	9	300	83	37	18	132	0	665
2J	1	0	0	0	0	0	2	0	3
3	31	0	67	61	11	15	26	0	211
4	176	28	227	13	33	21	120	2	620
5	32	18	59	23	14	11	33	0	190
6	33	12	30	1	3	8	7	0	94
7	28	10	25	15	7	3	7	2	97
8	174	23	841	103	138	70	529	21	1,899
9	22	2	8	11	2	1	12	0	58
10	70	22	143	0	53	15	60	7	370
11	67	11	201	25	1	9	27	1	342
12	7	0	17	4	0	0	6	0	34
13	93	24	198	106	13	41	62	1	538
14	20	3	26	1	0	3	6	0	59
15	3	1	8	2	7	0	0	0	21
16	14	0	22	2	0	0	2	1	41
17	462	17	831	27	191	64	341	3	1,936
18	238	67	927	12	57	59	134	6	1,500
19	216	6	783	160	26	75	179	2	1,447
20	136	146	207	41	40	54	46	1	671
21	51	22	148	2	26	13	19	0	281
22	27	5	83	11	6	11	22	1	166
STATE	2,351	470	5,997	903	723	542	2,029	59	13,074

¹Summary of Colorado Probation Victim Services: Beginning in FY 2008 the information included in this chart reflects only activities that are statutorily required. In previous years additional courtesy notification events were reported; these were "Change of Probation Officer and Supervision Location" and "Hearing Other than Revocation". Prior to FY 2007 the VRA stated that probation had to notify victims of domestic violence of "any violation of probation". In the 2006 legislative session, this requirement was repealed and the following provision for notification was enacted: "concerning domestic violence cases, any conduct by the defendant that results in an increase in supervision level by the probation department". In FY 2016 the probation departments began coding this critical stage in "Probation Increase in Supervision (DV only)".

²VICTIM NOTIFICATION OF CRITICAL PROBATION EVENTS: These numbers include all of the statutorily (§24-4.1-303 (13.5) (a) C.R.S) required notifications of the critical stages of probation supervision. These notifications are done by state probation and private probation providers.

COLORADO PROBATION ALCOHOL AND DRUG DRIVING SAFETY PROGRAM (ADDS)

FY 2016 Colorado State Probation Alcohol and Drug Driving Safety Program (ADDS) New State DUI/DWAI Monitored Clients

	Monitoring (Alcohol Ev complete senter	valuation ed pre-	Monitoring S (Alcohol Ev completed senten	aluation d post-	Monitoring Revoke Reins	ed and	Monitoring Sent		TOTAL M	onitoring
DISTRICT	Number	%	Number	%	Number	%	Number	%	Number	%
1	0	0%	0	0%	1	100%	0	0%	1	100%
2 ¹	0	0%	0	0%	0	0%	0	0%	0	0%
3	8	89%	0	0%	0	0%	1	11%	9	100%
4	135	68%	3	2%	3	2%	57	29%	198	100%
5	18	5%	326	93%	4	1%	1	0%	349	100%
6	3	1%	133	59%	0	0%	91	40%	227	100%
7	71	19%	289	77%	14	4%	3	1%	377	100%
8	0	0%	0	0%	0	0%	0	0%	0	0%
9	26	7%	368	92%	3	1%	1	0%	398	100%
10	0	0%	0	0%	0	0%	0	0%	0	0%
11	0	0%	1	50%	1	50%	0	0%	2	100%
12	0	0%	0	0%	0	0%	0	0%	0	0%
13	1	13%	0	0%	4	50%	3	38%	8	100%
14	137	56%	88	36%	5	2%	15	6%	245	100%
15	2	2%	96	96%	0	0%	2	2%	100	100%
16	29	83%	0	0%	0	0%	6	17%	35	100%
17	0	0%	0	0%	1	50%	1	50%	2	100%
18	0	0%	0	0%	1	100%	0	0%	1	100%
19	0	0%	0	0%	5	100%	0	0%	5	100%
20	0	0%	0	0%	0	0%	0	0%	0	0%
21	21	7%	265	93%	0	0%	0	0%	286	100%
22	0	0%	0	0%	0	0%	34	100%	34	100%
STATE	451	20%	1,569	69%	42	2%	215	9%	2,277	100%

Note: Percentages may not total 100 percent because of rounding.

TABLE 103

FY 2016 Colorado State Probation Alcohol and Drug Driving Safety Program (ADDS) New State DUI/DWAI Monitored Clients by Gender

TYPE:	Fem	ale	Ма	le	Unkne	own	TOTAL NEV	V CLIENTS
DISTRICT	Number	%	Number	%	Number	%	Number	%
1	0	0%	1	100%	0	0%	1	100%
2 ¹	0	0%	0	0%	0	0%	0	0%
3	1	11%	8	89%	0	0%	9	100%
4	59	30%	139	70%	0	0%	198	100%
5	87	25%	262	75%	0	0%	349	100%
6	68	30%	159	70%	0	0%	227	100%
7	95	25%	282	75%	0	0%	377	100%
8	0	0%	0	0%	0	0%	0	0%
9	114	29%	284	71%	0	0%	398	100%
10	0	0%	0	0%	0	0%	0	0%
11	1	50%	1	50%	0	0%	2	100%
12	0	0%	0	0%	0	0%	0	0%
13	1	13%	7	88%	0	0%	8	100%
14	73	30%	172	70%	0	0%	245	100%
15	20	20%	80	80%	0	0%	100	100%
16	6	17%	29	83%	0	0%	35	100%
17	0	0%	2	100%	0	0%	2	100%
18	1	100%	0	0%	0	0%	1	100%
19	3	60%	2	40%	0	0%	5	100%
20	0	0%	0	0%	0	0%	0	0%
21	86	30%	199	70%	1	0%	286	100%
22	12	35%	22	65%	0	0%	34	100%
STATE	627	28%	1,649	72%	1	0%	2,277	100%

Note: Percentages may not total 100 percent because of rounding.

FY 2016 Colorado State Probation Alcohol and Drug Driving Safety Program (ADDS) New State DUI/DWAI Monitored Clients by Ethnic Group¹

TYPE:	Cauca	asian	African A	merican	Asi	an	Hisp	anic	Native A	nerican	Oth	er	TOTAL CLIE	
DISTRICT	Number	%	Number	%	Number	%	Number	%	Number	%	Number	%	Number	%
1	1	100%	0	0%	0	0%	0	0%	0	0%	0	0%	1	100%
2 ²	0	0%	0	0%	0	0%	0	0%	0	0%	0	0%	0	0%
3	8	89%	0	0%	0	0%	1	11%	0	0%	0	0%	9	100%
4	138	70%	23	12%	3	2%	30	15%	2	1%	2	1%	198	100%
5	323	93%	3	1%	1	0%	17	5%	0	0%	5	1%	349	100%
6	180	79%	2	1%	1	0%	18	8%	25	11%	1	0%	227	100%
7	335	89%	3	1%	1	0%	33	9%	1	0%	4	1%	377	100%
8	0	0%	0	0%	0	0%	0	0%	0	0%	0	0%	0	0%
9	364	91%	6	2%	0	0%	24	6%	2	1%	2	1%	398	100%
10	0	0%	0	0%	0	0%	0	0%	0	0%	0	0%	0	0%
11	2	100%	0	0%	0	0%	0	0%	0	0%	0	0%	2	100%
12	0	0%	0	0%	0	0%	0	0%	0	0%	0	0%	0	0%
13	6	75%	0	0%	0	0%	2	25%	0	0%	0	0%	8	100%
14	220	90%	2	1%	1	0%	22	9%	0	0%	0	0%	245	100%
15	80	80%	1	1%	0	0%	19	19%	0	0%	0	0%	100	100%
16	32	91%	0	0%	0	0%	2	6%	0	0%	1	3%	35	100%
17	0	0%	0	0%	1	50%	1	50%	0	0%	0	0%	2	100%
18	1	100%	0	0%	0	0%	0	0%	0	0%	0	0%	1	100%
19	4	80%	0	0%	0	0%	1	20%	0	0%	0	0%	5	100%
20	0	0%	0	0%	0	0%	0	0%	0	0%	0	0%	0	0%
21	247	86%	10	3%	1	0%	23	8%	1	0%	4	1%	286	100%
22	17	50%	0	0%	0	0%	2	6%	15	44%	0	0%	34	100%
STATE	1,958	86%	50	2%	9	0%	195	9%	46	2%	19	1%	2,277	100%

¹ Ethnic Group: This information is entered by court staff from information provided in the summons, affidavit, arrest report or complaint filed with the court. Note: Percentages may not total 100 percent because of rounding.

FY 2016 Colorado State Probation Alochol and Drug Driving Safety Program (ADDS) New State DUI/DWAI Monitored Clients by Age

TYPE:	0-17 Y	ears	18-20 ነ	′ears	21-24 Y	'ears	25-32	Years	33-39	Years	40 and	above	Unkn	own	TOTAL CLIE	
DISTRICT	Number	%	Number	%	Number	%	Number	%	Number	%	Number	%	Number	%	Number	%
1	0	0%	0	0%	0	0%	0	0%	1	100%	0	0%	0	0%	1	100%
2 ¹	0	0%	0	0%	0	0%	0	0%	0	0%	0	0%	0	0%	0	0%
3	0	0%	0	0%	3	33%	2	22%	0	0%	4	44%	0	0%	9	100%
4	3	2%	14	7%	51	26%	76	38%	15	8%	39	20%	0	0%	198	100%
5	0	0%	13	4%	83	24%	133	38%	49	14%	71	20%	0	0%	349	100%
6	1	0%	14	6%	51	22%	77	34%	29	13%	55	24%	0	0%	227	100%
7	2	1%	31	8%	77	20%	104	28%	43	11%	120	32%	0	0%	377	100%
8	0	0%	0	0%	0	0%	0	0%	0	0%	0	0%	0	0%	0	0%
9	3	1%	23	6%	91	23%	112	28%	57	14%	112	28%	0	0%	398	100%
10	0	0%	0	0%	0	0%	0	0%	0	0%	0	0%	0	0%	0	0%
11	0	0%	0	0%	1	50%	0	0%	0	0%	1	50%	0	0%	2	100%
12	0	0%	0	0%	0	0%	0	0%	0	0%	0	0%	0	0%	0	0%
13	0	0%	0	0%	1	13%	1	13%	4	50%	2	25%	0	0%	8	100%
14	1	0%	11	4%	47	19%	85	35%	31	13%	70	29%	0	0%	245	100%
15	2	2%	13	13%	28	28%	27	27%	11	11%	19	19%	0	0%	100	100%
16	0	0%	7	20%	7	20%	7	20%	3	9%	11	31%	0	0%	35	100%
17	0	0%	0	0%	0	0%	1	50%	1	50%	0	0%	0	0%	2	100%
18	0	0%	0	0%	0	0%	0	0%	0	0%	1	100%	0	0%	1	100%
19	0	0%	0	0%	2	40%	0	0%	3	60%	0	0%	0	0%	5	100%
20	0	0%	0	0%	0	0%	0	0%	0	0%	0	0%	0	0%	0	0%
21	3	1%	26	9%	63	22%	83	29%	42	15%	69	24%	0	0%	286	100%
22	0	0%	0	0%	17	50%	5	0%	2	6%	10	29%	0	0%	34	100%
STATE	15	1%	152	7%	522	23%	713	31%	291	13%	584	26%	0	0%	2,277	100%

Note: Percentages may not total 100 percent because of rounding.

FY 2016 Colorado State Probation Alcohol and Drug Driving Safety Program (ADDS) State DUI/DWAI Monitored Clients Successful/Unsuccessful Terminations

	SUCCESSFUL	TERMINATIONS		UNSUCCESSFUL	TERMINATIONS			
TYPE:	Succe	essful	Revoc	ation	Absco	onded	TOTAL TER	MINATIONS
DISTRICT	Number	%	Number	%	Number	%	Number	%
1	0	0%	0	0%	0	0%	0	0%
2 ¹	0	0%	0	0%	0	0%	0	0%
3	12	92%	0	0%	1	8%	13	100%
4	197	83%	39	16%	2	1%	238	100%
5	345	92%	4	1%	26	7%	375	100%
6	97	84%	2	2%	16	14%	115	100%
7	255	82%	19	6%	37	12%	311	100%
8	2	100%	0	0%	0	0%	2	100%
9	306	89%	17	5%	19	6%	342	100%
10	0	0%	0	0%	0	0%	0	0%
11	1	100%	0	0%	0	0%	1	100%
12	0	0%	0	0%	0	0%	0	0%
13	6	86%	0	0%	1	14%	7	100%
14	179	90%	3	2%	18	9%	200	100%
15	38	86%	0	0%	6	14%	44	100%
16	37	77%	1	2%	10	21%	48	100%
17	0	0%	1	100%	0	0%	1	100%
18	0	0%	0	0%	0	0%	0	0%
19	113	90%	5	4%	8	6%	126	100%
20	0	0%	0	0%	0	0%	0	0%
21	266	90%	0	0%	28	10%	294	100%
22	18	75%	1	4%	5	21%	24	100%
STATE	1,872	87%	92	4%	177	8%	2,141	100%

Key: Successful Terminations: This column is exclusively state successful terminations.

Unsuccessful Terminations: This column includes those probationers who were revoked or absconded. A revocation is defined as a termination from probation supervision for a technical violation, new misdemeanor, or new felony offense. A revocation to Community Corrections is NOT included in this section because these offenders are still under the supervision and jurisdiction of probation. Absconded refers to probationers who became fugitives and are no longer compliant with probation supervision.

Total Terminations: This table includes: successful, revocations and absconder terminations from probation supervision. Additional types of closures are included in Table 107.

Note: Percentages may not total 100 percent because of rounding.

г

FY 2016 Colorado State Probation Alcohol and Drug Driving Safety Program (ADDS) State DUI/DWAI Monitored Clients Closure Types

TYPE:	Succe	ssful	Revoc	ation	Absco	nded	Deported Death		Adminis Closu					
DISTRICT	Number	%	Number	%	Number	%	Number	%	Number	%	Number	%	Number	%
1	0	0%	0	0%	0	0%	0	0%	0	0%	0	0%	0	0%
2 ¹	0	0%	0	0%	0	0%	0	0%	0	0%	0	0%	0	0%
3	12	92%	0	0%	1	8%	0	0%	0	0%	0	0%	13	100%
4	197	83%	39	16%	2	1%	0	0%	0	0%	0	0%	238	100%
5	345	92%	4	1%	26	7%	1	0%	0	0%	0	0%	376	100%
6	97	83%	2	2%	16	14%	0	0%	0	0%	2	2%	117	100%
7	255	81%	19	6%	37	12%	1	0%	1	0%	3	1%	316	100%
8	2	100%	0	0%	0	0%	0	0%	0	0%	0	0%	2	100%
9	306	88%	17	5%	19	5%	2	1%	2	1%	0	0%	346	100%
10	0	0%	0	0%	0	0%	0	0%	0	0%	0	0%	0	0%
11	1	33%	0	0%	0	0%	0	0%	0	0%	2	67%	3	100%
12	0	0%	0	0%	0	0%	0	0%	0	0%	0	0%	0	0%
13	6	75%	0	0%	1	13%	0	0%	0	0%	1	13%	8	100%
14	179	85%	3	1%	18	9%	0	0%	0	0%	11	5%	211	100%
15	38	84%	0	0%	6	13%	0	0%	0	0%	1	2%	45	100%
16	37	77%	1	2%	10	21%	0	0%	0	0%	0	0%	48	100%
17	0	0%	1	100%	0	0%	0	0%	0	0%	0	0%	1	100%
18	0	0%	0	0%	0	0%	0	0%	0	0%	0	0%	0	0%
19	113	89%	5	4%	8	6%	0	0%	0	0%	1	1%	127	100%
20	0	0%	0	0%	0	0%	0	0%	0	0%	0	0%	0	0%
21	266	90%	0	0%	28	9%	2	1%	0	0%	0	0%	296	100%
22	18	75%	1	4%	5	21%	0	0%	0	0%	0	0%	24	100%
STATE	1,872	86%	92	4%	177	8%	6	0%	3	0%	21	1%	2,171	100%

Note: Percentages may not total 100 percent because of rounding.

FY 2016 Colorado State Adult Probation Alcohol and Drug Driving Safety Program (ADDS) State DUI/DWAI Monitored Clients Type of Revocation

TYPE:	New Fo	elony	New Misd	emeanor	Tech	nical	TOTAL REV	OCATIONS
DISTRICT	Number	%	Number	%	Number	%	Number	%
1	0	0%	0	0%	0	0%	0	0%
2 ¹	0	0%	0	0%	0	0%	0	0%
3	0	0%	0	0%	0	0%	0	0%
4	0	0%	1	3%	38	97%	39	100%
5	0	0%	2	50%	2	50%	4	100%
6	0	0%	0	0%	2	100%	2	100%
7	0	0%	0	0%	19	100%	19	100%
8	0	0%	0	0%	0	0%	0	0%
9	0	0%	4	24%	13	76%	17	100%
10	0	0%	0	0%	0	0%	0	0%
11	0	0%	0	0%	0	0%	0	0%
12	0	0%	0	0%	0	0%	0	0%
13	0	0%	0	0%	0	0%	0	0%
14	2	67%	0	0%	1	33%	3	100%
15	0	0%	0	0%	0	0%	0	0%
16	0	0%	0	0%	1	100%	1	100%
17	0	0%	1	100%	0	100%	1	100%
18	0	0%	0	0%	0	0%	0	0%
19	0	0%	2	40%	3	60%	5	100%
20	0	0%	0	0%	0	0%	0	0%
21	0	0%	0	0%	0	0%	0	0%
22	0	0%	0	0%	1	100%	1	100%
STATE	2	2%	10	11%	80	87%	92	100%

Key:

New Felony: Includes revocations for a new felony offense committed while on monitoring.

New Misdemeanor: Includes revocations for a new misdemeanor offense committed while on monitoring.

Technical: Includes revocations for technical violations (e.g. failure to complete treatment, failure to complete community service). *Total Revocations*: Total includes all felony, misdemeanor, and technical violations resulting in a revocation from monitoring.

Note: Percentages may not total 100 percent because of rounding.

FY 2016 Colorado State Probation Alcohol and Drug Driving Safety Program (ADDS) State DUI/DWAI Monitored Clients Length of Stay

TYPE:	0-6 mo	nths	7-12 m	onths	13-18 m	onths	19-24 m	onths	25-48 m	onths	49+ mo	onths	TOTAL CL	OSURES
DISTRICT	Number	%	Number	%	Number	%	Number	%	Number	%	Number	%	Number	%
1	0	0%	0	0%	0	0%	0	0%	0	0%	0	0%	0	0%
2 ¹	0	0%	0	0%	0	0%	0	0%	0	0%	0	0%	0	0%
3	0	0%	8	62%	4	31%	1	8%	0	0%	0	0%	13	100%
4	127	53%	95	40%	11	5%	3	1%	1	0%	1	0%	238	100%
5	83	22%	159	42%	84	22%	20	5%	27	7%	3	1%	376	100%
6	4	3%	57	49%	37	32%	13	11%	5	4%	1	1%	117	100%
7	38	12%	157	50%	37	12%	59	19%	23	7%	2	1%	316	100%
8	0	0%	1	50%	0	0%	0	0%	1	50%	0	0%	2	100%
9	49	14%	113	33%	72	21%	50	14%	41	12%	21	6%	346	100%
10	0	0%	0	0%	0	0%	0	0%	0	0%	0	0%	0	0%
11	2	67%	0	0%	0	0%	1	33%	0	0%	0	0%	3	100%
12	0	0%	0	0%	0	0%	0	0%	0	0%	0	0%	0	0%
13	2	25%	1	13%	3	38%	2	25%	0	0%	0	0%	8	100%
14	25	12%	85	40%	45	21%	26	12%	24	11%	6	3%	211	100%
15	2	4%	25	56%	13	29%	3	7%	2	4%	0	0%	45	100%
16	12	25%	21	44%	10	21%	4	8%	1	2%	0	0%	48	100%
17	0	0%	1	100%	0	0%	0	0%	0	0%	0	0%	1	100%
18	0	0%	0	0%	0	0%	0	0%	0	0%	0	0%	0	0%
19	2	2%	0	0%	0	0%	90	71%	32	25%	3	2%	127	100%
20	0	0%	0	0%	0	0%	0	0%	0	0%	0	0%	0	0%
21	19	6%	88	30%	86	29%	47	16%	49	17%	7	2%	296	100%
22	5	21%	13	54%	4	17%	2	0%	0	0%	0	0%	24	100%
STATE	370	17%	824	38%	406	19%	321	15%	206	9%	44	2%	2,171	100%

Note: Percentages may not total 100 percent because of rounding.

TABLE 110

FY 2016 Colorado State Probation Alcohol and Drug Driving Safety Program (ADDS) Total Active DUI/DWAI Monitored Clients on June 30, 2016

DISTRICT	NUMBER
1	8
2 ¹	0
3	21
4	519
5	410
6	341
7	462
8	76
9	603
10	24
11	15
12	0
13	18
14	406
15	131
16	62
17	1
18	1
19	84
20	5
21	591
22	32
TOTAL STATE	3,810

SECTION IX: GLOSSARY OF TERMS

Probation Glossary

Absconder:	Refers to a probationer who become a fugitive and is no longer compliant with probation supervision.
Adjudication:	Refers to a juvenile case indicating that the charges have been proven or the juvenile has pled guilty to committing a delinquent act. The equivalent for adult offenders is "conviction."
Administrative Investigations:	A supplemental report to a Pre- Sentence Investigation Report addressing additional cases.
Administrative Closure:	Indicates a case that has been terminated from supervision in the jurisdiction indicated for miscellaneous reasons such as, "in custody in another jurisdiction."
Administrative Client Risk Level:	An assigned supervision level indicating lower supervision need by probation because of other more intensive "supervision" being provided elsewhere (such as jail or an inpatient treatment facility) or minimal conditions of the sentence remain and more intensive supervision is no longer necessary.
Change of Venue:	Occurs when a juvenile has been transferred from one Colorado judicial district, where the offense occurred, to another where the juvenile will receive probation supervision. Change of Venue typically occurs because the juvenile resides in a jurisdiction other than where the offense took place.
Client Risk Level:	Probationers are classified using a risk assessment instrument. The primary instrument used for adults is the LSI (Level of Supervision Inventory). The primary juvenile instrument is the CJRA (Colorado Juvenile Risk Assessment). These instruments determine the level of supervision for an offender (e.g. Maximum, Medium, and Minimum).
Courtesy Closure:	A case that has closed in the supervising jurisdiction and returned to the originating or sentencing district (adult only).
Courtesy Supervision:	Occurs when an adult offender has received a probation sentence in one Colorado judicial district but will be supervised by the probation department in another Colorado judicial district because they reside in that jurisdiction. The originating district retains jurisdiction over the case.
Community Corrections:	A community-based sentence that is more restricted than probation supervision but less restrictive than a secure facility. A community corrections sentence typically includes both a residential and non- residential component with supervision from a case manager. Because probation maintains jurisdiction over offenders sentenced to community corrections, they are also monitored by a probation officer (adult only).
Deferred Judgment and	Refers to a case status in which the offender, (adult or juvenile) has

Sentence/Adjudication:	entered a plea of guilty and, through an agreement with the district attorney and consent of the court, the case is continued for a set period of time. The offender is usually supervised by probation and upon successful completion of the deferred judgment the case is dismissed.
Direct File:	A case filed by a District Attorney in which a juvenile is prosecuted as an adult.
Intake:	The initial process for setting up the supervision of probationers in the absence of a pre-sentence investigation. The intake process typically entails a review of the Terms and Conditions of the probation sentence, an assessment of risk and needs, and initial referral for services.
Interstate:	Refers to offenders who have committed crimes in a state other than where they reside. These offenders apply to have their supervision transferred to their state of residence and are screened by the Interstate Compact Office prior to acceptance of supervision.
Investigations:	An investigative process conducted by probation officers prior to sentencing on a criminal offense. The information (e.g. risk for re- offense, service needs, criminal, social, education and substance abuse history, impact of the offense on victim(s) etc.) gathered during a pre- sentence investigation is used to inform sentencing decisions and supervision strategies.
Length of Stay:	The period of time an offender is on probation supervision.
Monitoring:	DUI/DWAI offenders who, as a part of their sentence, are required to have their compliance with court orders monitored by the probation department.
Revoked:	The withdrawal of a probation sentence due to a new misdemeanor or felony offense or a technical violation of the Terms and Conditions of the probation sentence. Following a revocation of probation, the offender is re-sentenced by the court.
Success:	Successful terminations represent those offenders who meet their Terms and Conditions of their probation sentence and the length of their sentence has expired.
Technical Violation:	Occurs when a probationer has been non-compliant with the Term(s) and Condition(s) of probation for reasons other than a new crime (e.g. drug use, missed appointments etc).
Transfer Hearing:	A judicial proceeding in which the court makes a determination after a hearing to prosecute a juvenile as an adult.

Supreme Court Glossary of Terms

Civil Appeal-A written request to modify or reverse the judgment of a trial court or intermediate level appellate court in a civil case.

Criminal Appeal-A request to modify or reverse the judgment of a trial court or intermediate level appellate court in a criminal case.

Habeas Corpus-(Habeas corpus ad subjiciendum) "An independent civil action to determine not the guilt or innocence of the person held in custody, but whether the custody is unlawful. Common grounds for relief under the writ include a conviction based on illegally obtained evidence, a denial of effective assistance of counsel, or a conviction by a jury that was improperly selected and impaneled. Use of the writ is not limited to criminal matters. It is also available in civil matters, as, for example, to challenge a person's custody of a child or the institutionalization of a person declared incompetent."

Interlocutories-An interlocutory appeal is one which is not determinable of the controversy, but which is necessary for a suitable adjudication of the merits. Colorado Appellate Rule 4.1 governs interlocutory appeals in criminal cases and provides that the state may file an interlocutory appeal in the Supreme Court from a district court ruling granting a motion in advance of the trial by the defendant for the return of property and to suppress evidence or to suppress an extra-judicial confession or admission. This is only one example of an interlocutory appeal.

Interrogatories-Pursuant to Article VI, section 3 of the state Constitution, the Court may be required to answer "important questions upon solemn occasions" propounded by the Governor, the Senate, or the House of Representatives. These questions are called "interrogatories."

Judicial Discipline or Disability-Judges who are alleged to have engaged in misconduct or to be suffering from a disability which is or is likely to become of a permanent character may be subject to judicial discipline. The Colorado Commission on Judicial Discipline investigates such allegations and, if it concludes that the judge has engaged in misconduct or is disabled, it may recommend to the Supreme Court a range of sanctions, including removal of the judge from office, retirement of the judge for a disability, reprimand or censure of the judge, or assessment of costs against the judge.

Original Proceedings-Colorado Rules of Civil Procedure 21 provides the Colorado Supreme Court with discretion to exercise original jurisdiction in extraordinary circumstances where no other remedy is available. Original proceedings are used to test whether the trial court is proceeding without jurisdiction or in excess of its jurisdiction and to review a serious abuse of discretion when an appellate remedy would be inadequate. The remedy in an original proceeding takes the form of a special mandate from the Supreme Court

addressed to an individual, official body, or lower court and may be used to restrain or compel the acts of a trial court. The Court issues a "rule to show cause" why the relief requested in the petition should not be granted. After considering the written briefs, the Supreme Court either makes the rule absolute (grants the relief requested) or discharges the rule (denies the relief requested).

Petitions in Certiorari-A writ of common law origin issued by a superior to an inferior court requiring the latter to produce a certified record of a particular case tried therein. The writ is generally issued so that the issuing court may inspect the proceedings and determine whether there have been any irregularities. Like the United States Supreme Court, the Colorado Supreme

Supreme Court Glossary of Terms

Court uses the writ as a discretionary device to choose which cases it wishes to hear. Colorado Appellate Rules 49-58 govern writs of certiorari.

Reapportionment-Article 5, section 48 of the state Constitution provides that after the decennial federal census, the senatorial districts and representative districts shall be established, revised, or altered, and the members of the senate and the house of representatives apportioned among them, by a Colorado reapportionment commission. The commission must publish a preliminary plan for reapportionment of the members of the general assembly and shall hold public hearings thereon. After the completion of such hearings, the commission must finalize its plan and submit the same to the Colorado Supreme Court for review and determination as to whether the plan meets constitutional standards. The Supreme Court must either approve the plan or return the plan and the court's reasons for disapproval to the court's requirements and resubmit the plan to the court. If the plan is approved by the court, it shall be filed with the secretary of state for implementation.

Request for Stay Pending Appeal-A stay is a suspension of the case or some designated proceedings within it. Colorado Appellate Rule 8 governs stays pending appeal.

Rule 21.1-This rule of appellate procedure governs certification of questions of law to the Colorado Supreme Court by the United States Supreme Court, federal courts of appeals, federal district courts, and the federal Court of Claims. Under the rule, a certifying court may request that the Colorado Supreme Court answer a question of law if there is involved in any proceeding before the certifying court a question of state law which may be determinative of the cause pending and to which it appears that there is no controlling precedent in the Colorado Supreme Court's decisions.

Special Concurrences-An opinion in which a justice expresses agreement with the particular result in a given case while objecting to a line of reasoning. The special concurrence may relate to the majority opinion in its entirety or to the result only.

Statutory Reviews-Section 1-40-107, C.R.S., provides a mechanism by which registered electors who meet certain criteria and who believe that a ballot title contains multiple subjects may petition the Supreme Court to review the title board's action or decision.

Unauthorized Practice-The practice of law by one who is not licensed as an attorney in Colorado. The Supreme Court has the exclusive jurisdiction to define the practice of law and to prohibit the unauthorized practice of law within the state (see C.R.C.P. 229 through 240.1).

Abatement of action-A suit, which has been quashed and ended.

Accord-A method of discharging a claim upon agreement by the parties to give and accept something in settlement of the claim.

Acquittal-The verdict of not guilty for a defendant in a criminal case.

Actual malice-To win a defamation suit, public officials or prominent people, such as political candidates or movie stars, must prove that the offender made a false statement with actual malice. This means the statement was made with knowledge that it was false or with serious doubts about whether it was true.

Addendum-An add-on to something. For example, on a court document, if changes need to be made or information added, a new document can be written up, signed, and filed as an addendum to the original document.

Administrator-An individual appointed by the court to manage the estate of a person who died without leaving a valid will.

Administrative Support Order-Cases in which the delegate child support unit (typically the department of social.

Adversary system-The system of trial practice in which each of the opposing parties has full opportunity to present and establish his/her contention before the court.

Advisement-The consultation of the court.

Affidavit-A written or printed statement of facts, made voluntarily, and confirmed by the oath or affirmation of the party making it, taken before a person having authority to administer such oath or affirmation by law.

Agent-A person who has received the power to act on behalf of another, bind that other person as if he or she were himself or herself making the decisions.

In Probate: An attorney in fact under a durable or non-durable power of attorney, an individual authorized to make decisions for another under the "Colorado Patient Autonomy Act".

Aggravated damages-Special and highly exceptional damages awarded by a court where the circumstances of the conduct have been particularly humiliating or malicious towards the Plaintiff/victim.

Alimony-Also called maintenance or spousal support in a divorce or separation. Money paid by one spouse to the other in order to provide financial support after a divorce or legal separation.

Allegation-The assertion, claim, declaration, or statement of a party to an action, made in a pleading, setting out what he/she expects to prove.

Allocation of parental responsibilities-Commonly known as "custody". In divorce, legal separation, or custody actions regarding children, the Court will allocate parental rights and responsibilities for the care of the children.

Alternative Dispute Resolution (ADR)-Methods for resolving problems without going to court.

Ancillary Proceedings-A type of probate filing in which a probate case had been opened in another state but the decedent had property in the state of Colorado.

Annulment-To make void or null; abolish; cancel; invalidate a marriage. The legal term is "Declaration of Invalidity of Marriage".

Answer-The pleading in a civil suit by which the defendant admits, denies or otherwise controverts the sufficiency of the allegations of facts set forth in the plaintiff's petition. It also contains defenses the defendant may have to the plaintiff's allegations.

Appeal-A request by the losing party in a lawsuit for a higher court to review a lower court decision.

Appearance-When you physically appear or show up in Court.

Appellant-The party who appeals a trial court decision that he/she/it has lost.

Appellee-In some jurisdictions the name used for the party who has won at the trial court level, but the loser (appellant) has appealed the decision to a higher court. Thus the **appellee** has to file a response to the legal brief filed by the appellant. In many jurisdictions the appellee is called the "respondent."

Applicant-A person who files an Application for Informal Appointment of a Personal Representative.

Application-A written request to the registrar for an order of informal probate or appointment under informal probate and appointment proceedings.

Appurtenance-Something that, although detached, stands as part of another thing. An attachment or appendage to something else. Used often in real estate context where an "appurtenance" may be, for example, a right of way over water – although physically detached, is part of the legal rights of the owner of another property.

Arbitration-The referral of a dispute to an impartial third person chosen by the parties to the dispute. The parties agree in advance to abide by the arbitrator's decision following a hearing at which both parties have an opportunity to be heard. Sometimes three persons sit as an arbitration panel.

Arrears-A debt that is not paid on the due date adds up and accumulates as "arrears."

Assignment-The transfer of legal rights, such as the time left on a lease, from one person to another.

Assumption of risk-A defense raised in personal injury lawsuits. Asserts that the plaintiff knew that a particular activity was dangerous and thus bears all responsibility for any injury that resulted.

Attachment-An additional or supplementary remedy that allows the plaintiff to place a lien on property belonging to the defendant to make sure there will be means of satisfying (paying) a judgment that may be entered in a civil case.

Bad faith-Intent to deceive. Dishonesty or fraud in a transaction, such as entering into an agreement with no intention of ever living up to its terms or knowingly misrepresenting the quality of something that is being bought or sold.

Bailiff-Court employee whose duty is to keep order in the courtroom.

Bankruptcy-A process governed by federal law to help when people cannot or will not pay their debts.

Bench warrant-An order issued by a judge for the arrest of a person.

Bigamy-A person who enters into a marriage with one person while still legally married to another.

Bill of particulars-A written statement specifying the details of the demand set forth in the petition in a civil action.

Binder-An outline of the basic terms of a proposed sales contract between a buyer and a seller.

Bond-Money or property given to the court to hold a hearing date or to get someone out of jail.

Breach of contract-The failure to do what one promised to do under a contract. Proving a breach of contract is a prerequisite of any suit for damages based on the contract.

Breach of trust-Any act or omission on the part of the trustee, which is inconsistent with the terms of the trust agreement; or the law of trusts. A prime example is the redirecting of trust property from the trust to the trustee, personally.

Breach of warranty- A civil case in which a plaintiff claims that a product does not perform as represented.

Brief-A written statement by counsel summarizing the facts of a case, the pertinent laws, and arguments of how the law applies to the facts supporting the lawyer's position.

Burden of proof-In civil cases, the plaintiff must prove her/his case with a "preponderance of evidence."

Buy-Sell agreement-An agreement among business partners that specifies how shares in the business are to be transferred in the case of a co-owner's death.

C.A.R.-Abbreviation for "Colorado Appellate Rules".

C.R.S.- C.R.C.C.P.: Abbreviation for Colorado Rules of County Civil Procedure.

C.R.S.- C.R.C.P. Abbreviation for Colorado Rules of Civil Procedure.

C.R.S.-Abbreviation for "Colorado Revised Statutes".

Capacity-A legal qualification, such as legal age, that determines one's ability to sue or be sued, to enter into a binding contract, etc.; or the mental ability to understand the nature and effect of one's acts.

Case law-Law based on previous verdicts and written judicial decisions.

Case management order-An order by the court that outlines the steps the parties must follow for their case to continue.

Cease and desist order-An order of an administrative agency or court prohibiting a person or business from continuing a particular course of conduct.

Certificate of Service-An area on a court form, usually at the end of the form, where you tell the court how and when you provided a copy of the court form to the other person in the case, before or directly after you gave the form to the court.

Certified copies-A copy obtained from the court that is certified by the clerk to be an authentic copy of the court record.

Change of venue-When a court case is moved from one location to another, usually because of a question of fairness.

Chapter 13 bankruptcy-A type of bankruptcy in which a person keeps his assets and pays creditors according to an approved plan.

Chapter 7 bankruptcy-A type of bankruptcy in which a person's assets are liquidated (collected and sold) and the proceeds are distributed to the creditors.

Character evidence-Proof or testimony given about another person's moral standing, general character, and reputation.

Charging lien-Entitles a lawyer who has sued someone on a client's behalf the right to be paid from the proceeds of the lawsuit, if there are any, before the client receives those proceeds.

Charter-A city's organic law, which means the law concerning a city issue will trump a state law governing the same issue.

Chattel-Moveable or transferable property; especially personal property.

Child and Family Investigator (CFI)-A court-appointed expert that investigates and writes a report to the Judge as to the children's best interests in a controversial divorce or custody case.

Child support-Money paid by a parent to the person with custody of the child(ren) to help meet the financial needs of their child(ren).

Child Support Enforcement (CSE)-A government agency that assists in collecting current and past-due child support. CSE also helps in establishing new support orders and paternity.

Circumstantial evidence-Evidence that implies something occurred but does not directly prove it.

Citation-An order to appear in court at a certain place and time. Issuance of a citation is not an arrest.

Civil action-A non-criminal proceeding designed to resolve disputes between individuals and/or businesses.

Civil Protection Orders: (Prior to 7/1/03, known as Restraining Orders). District and county courts have original concurrent jurisdiction to issue temporary or permanent civil Protection orders for any of the following purposes: 1) to prevent assaults and threatened bodily harm; 2) to prevent domestic abuse; 3) to prevent emotional abuse of the elderly; and 4) to prevent stalking (See 13-14-102 C.R.S. and 13-1-136 C.R.S. and C.R.C.C.P. Rule 365).

Civil Union-Civil union" means a relationship established by two eligible persons that entitles them to receive the benefits and protections and be subject to the responsibilities of spouses. C.R.S. 14-15-103

Claim-To demand or assert as a right. Facts that combine to give rise to a legally enforceable right or judicial action. Demand for relief. A claim is something that one party owes another. Someone may make a legal claim for money, or property.

Claimant-A person or entity to whom the decedent of the estate has a financial or other obligation also known as a *creditor*.

Class action suit-A lawsuit in which one or more parties file a complaint on behalf of themselves and all other people who are "similarly situated" (suffering from the same problem). Often used when a large number of people have comparable claims.

Clear and convincing evidence-Evidence indicating that the thing to be proved is highly probably or reasonably certain. This requires more than a "preponderance of the evidence" but less than "beyond a reasonable doubt."

Clerk and Recorder-The Clerk and Recorder issues and records marriage licenses, records all real estate transactions, issues liquor licenses, registers voters, manages all primary, general and county elections, and sometimes city and school district elections. The Clerk and Recorder also operates the Motor Vehicle Divisions in the State of Colorado for titling vehicles and issuing license plates. There is a Clerk and Recorder in each county in Colorado.

Closing arguments-The final statements in a trial arguing for the evidence you presented or against the evidence the other side presented. This is your final chance to persuade the Judge or jury.

Co-petitioner-A person who jointly completes, signs, and files a written Petition, or a written application to the Court with the Petitioner, asking for specific action to be taken.

Coercion-Compulsion by physical force or threat of physical force; an act, such as signing a will under coercion, is not legally valid.

Cohabitation-A living arrangement in which an unwed couple live together in an intimate relationship that resembles a marriage.

Collateral-An asset that a borrower agrees to give up if he or she fails to repay a loan.

Collateral estoppel-In civil litigation, an affirmative defense to a claim that bars a party from relitigating an issue determined in an earlier action, even if the two actions significantly differ from one another.

Collusion-A secret agreement between two or more persons, who seem to have conflicting interests, to abuse the law or the legal system, deceive a court or to defraud a third party.

Colorado Rules of Professional Conduct-The rules of conduct that govern the legal profession. The rules contain general ethical guidelines and specific rules written by the American Bar Association and adopted by the Colorado Supreme Court.

Comity-A code of etiquette that governs the interactions of courts in different states, localities and foreign countries. Courts generally agree to defer scheduling a trial if the same issues are being tried in a court in another jurisdiction. In addition, courts in this country agree to recognize and enforce the valid legal contracts and court orders of other countries.

Common law marriage-A marriage that takes legal effect, without license or ceremony, when a couple live together as husband and wife, intend to be married and hold themselves out to others as a married couple.

Community property-Property purchased or received by a couple during their marriage.

Comparative negligence-Also called comparative fault. The doctrine by which acts of opposing parties are compared in fault on a percentage basis. A party who is 50 percent or more at fault cannot recover. A party who is less than 50 percent at fault may recover, but at the reduced percentage.

Compensatory damages-Money awarded to reimburse actual costs, such as medical bills and lost wages. Also awarded for things that are harder to measure, such as pain and suffering.

Complainant-In civil cases, the person who initiates a lawsuit. In criminal cases, the chief or only witness for the prosecution may sometimes be referred to as the complainant.

Complaint-In a civil action, the document that initiates a lawsuit. The complaint outlines the alleged facts and reason for the case. In a criminal action, a complaint is the preliminary charges filed against a defendant, usually filed by the police or court.

Concurrent jurisdiction-A situation where more than one court has jurisdiction over the same subject matter. Usually the first court that takes the case obtains jurisdiction.

Condemnation-A civil case in which the plaintiff, usually the Department of Transportation but may be a city or state district, is asking that property be condemned and taken so that it may be put to that department's use (See §38-3-105 C.R.S.)..

Confidentiality-The state of having the release of certain information restricted. It is the relationship between a lawyer and a client, guardian and ward, or between spouses, with regard to the trust that is placed in the one by the other.

Conflict of interest-A conflict of interest occurs when a person or organization has a responsibility to two or more people or organizations at the same time, but doing the best thing for one may harm the other.

Contempt of court-A process brought before the Court to enforce non-compliance the existing order by one or more of the parties.

Continuance-The postponement of a court case for another time or day.

Contract-An agreement between two or more parties creating obligations enforceable or otherwise recognizable at law.

Contributory negligence-In any action based upon the negligence of the defendant, the plaintiff's own contributory negligence may either defeat or reduce the amount of recovery.

Conviction-A finding that the defendant is guilty in a criminal case.

Copyright-A person's property right to prevent others from copying works that they have written, authored or otherwise created.

Corroborating evidence-Additional evidence which strengthens or confirms already existing evidence.

Counterclaim-After a lawsuit is filed, a claim for relief brought by a defendant against the plaintiff, particularly a claim in opposition to or as a setoff against the plaintiff's claim.

County Court Counter Claim: A civil case in which a defendant desires to counterclaim against the Plaintiff. In County Court if the counterclaim exceeds the jurisdiction of County Court, a transfer of the case to District Court may be requested by the defendant or made automatically by the court (See C.R.C.P. 313).

Court of record-Any court that makes a record of the proceedings.

County Felony-Criminal felony cases that have preliminary work done at the county court level before being bound over (sent) to district court.

Covenant- Provisions in a deed limiting the use of the property and prohibiting certain uses. Breech of covenant claims are usually filed by homeowners associations.

Creditor-A person or entity to whom the decedent of the estate has a financial or other obligation also known as a *claimant*.

Cross-claim-A claim by one defendant against another defendant.

Cross-examination-Questioning of the other party's witness.

Custodian-The person appointed to manage and dispense funds for a child without constricting court supervision and accounting requirements.

Custody-In family law cases, it is also known as allocation of parental responsibilities, and refers to decision-making and parenting time. In criminal cases, this means the restraint of a person's freedom in any significant way. Someone in jail is considered to be "in custody".

Cyberstalking-The act of threatening, harassing or annoying someone throughout cyberspace, with the intent of placing the recipient in fear that the person threatening will injure that person or the person's family or household.

Damages-The monetary compensation which may be recovered by a party for personal injury, or loss or damage to one's property or rights as a result of another party's unlawful act or negligence.

Debtor-A person who owes money, goods or services to another.

Decedent-A person who has passed away.

Declaratory Judgment- A civil case in which the plaintiff is asking the court to declare (order) something. It is

used to settle and gain relief from uncertainty with respect to rights, status, or other legal relations.

Decree-The final order of the Court that disposes of or ends the marriage or legal separation proceedings.

Deed-A written legal document that describes a piece of property and outlines its boundaries. The seller of a property transfers ownership by delivering the deed to the buyer in exchange for an agreed upon sum of money.

Default-If the defendant does NOT appear at the time of the hearing or file an answer, the Court may enter "default" or "failure to appear/answer" which entitles the plaintiff to all relief asked for in the complaint (i.e. money, possession of property, etc.).

Default judgment-When a party against whom a judgment for affirmative relief is sought has failed to plead or otherwise defend, she/he is in default and a judgment by default may be entered by the clerk of court.

Defendant-The person that is being sued or the person charged with a crime in a criminal case.

Dependency and Neglect- A child is dependent or neglected if a parent, guardian, or legal custodian has abandoned the child or has subjected the child to mistreatment or abuse, whether the parent is or is not at fault. In addition, a child is dependent or neglected if the child has run away from home or is beyond the control of their parents (For other examples, see §19-3-102 C.R.S.).

Depose-To make a deposition, to give evidence in the shape of a deposition, to make statements which are written down and sworn to; to give testimony which is reduced to writing by a duly qualified officer and sworn to by the deponent.

Deposition-The testimony of a witness, taken in writing, under oath or affirmation, in answer to questions. This is held out of court with no Judge present, but the answers often can be used as evidence in the trial.

Determination of Interests- A civil case in which the plaintiff asks the court to determine his or her interest in something. (e.g. two attorneys have been partners in a law practice. Now the partnership is being dissolved, and the attorneys cannot agree on who gets what, for example: furniture, computer, client list, etc.).

Devisee-A person or entity designated in a Will to receive real or personal property.

Diligent efforts-Steady, persistent efforts to locate an individual to complete personal service, including contacting friends, family, business associates; completing an internet search; and attempting personal service by a Process Server, Police Department or Sheriff's Office.

Dismissal with prejudice-A dismissal "with prejudice" bars refiling of the lawsuit or charge.

Dismissal without prejudice-The dismissal of a case while allowing the party to sue again on the same cause of action at some future time.

Disposition- The final settlement of a matter, and with reference to decisions announced by a court, a judge's ruling is commonly referred to as a disposition.

Dissolution-Often used in divorce cases. Ending a marriage or civil union.

Distraint Warrant- A filing by the State Department of Revenue for a judgment for outstanding State Taxes that allows for a lien to be placed on the debtor's assets.

District Court-District Courts hear civil cases in any amount, as well as domestic relations, criminal, juvenile, probate, and mental health cases. District court decisions may be appealed to the Colorado Court of Appeals (in some cases directly to the Colorado Supreme Court).

Docket-The schedule of court proceedings.

Domicile-The permanent residence of a person, a place to which, even if he/she were temporary absence, they intend to return. In law, it is said that a person may have many residences but only one domicile.

Duces tecum-Latin meaning "bring with you". Used most frequently for a subpoena (as in "subpoena duces tecum") which seeks not the appearance of a person before a court but the surrender of a thing (document or some other evidence) by its holder, to the court, to serve as evidence in a trial.

Due process-A fundamental, constitutional guarantee that all legal proceedings will be fair and that one will be given notice of the proceedings and an opportunity to be heard before the government acts to take away one's life, liberty, or property.

Duress-Where a person is prevented from acting (or not acting) according to their free will, by threats or force or force of another, it is said to be "Under Duress".

Early neutral evaluation-An early intervention in a lawsuit by a court appointed evaluator, to narrow, eliminate, and simplify issues and to assist in case planning and management. Settlement of the case may occur.

Easement-Gives one party the right to go onto another party's property. Utilities often get easements.

Emancipation-The freeing of a minor child from the control or custody of his or her parent(s) and allowing the minor to live on his or her own or under the control of others. It usually applies to adolescents who leave their parents' household by agreement or demand.

Emancipation may also end the responsibility of a parent for the acts of a child, including debts, negligence, or criminal acts.

En banc-A session in which the entire membership of the court participates in a decision.

Encumbrance-Any claim or restriction on a property's title.

Enjoin-To order a person to perform, or to abstain and desist from performing a specified act or course of conduct.

Escrow-Money or documents, such as a deed or title, held by a third party until the conditions of an agreement are met. For instance, pending the completion of a real estate transaction, the deed to the property will be held "in escrow."

Estate-All property owned by a person on the date of death that is subject to probate.

Eviction-Legally removing someone from a property, like an apartment or house, because they aren't paying rent or aren't following the rules in a lease.

Evidence-The testimony, writings, material objects, or other things presented to the senses that are offered to prove the existence or nonexistence of a fact.

Ex parte-Latin that means "by or for one party." A proceeding in which only one party takes part.

Exemplified-Copy of a court document with court seals from the out-of-state Court verifying the authenticity of the document.

Exhibit-A paper document or other physical object or photograph introduced into evidence to prove or deny a claim during a trial, hearing, or deposition.

Exigent circumstances-Emergency conditions.

Expedited Placement- A dependency and neglect case in which at least one child of the family is under the age of 6 years on the date the petition is filed qualifies as an Expedited Permanency Planning (EPP) case (§19-3-104 C.R.S.).

Expert witness-A witness with a specialized knowledge of a subject who is allowed to discuss an event in court even though he or she was not present.

Expunge-To physically erase, to white or strike out. To "expunge" something from a court record means to remove every reference to it. In juvenile delinquency records, "such records are deemed never to have existed".

Extortion-Forcing a person to give up property through the use of violence, fear or under pretense of authority.

Fact-finder-The person or persons who make(s) determinations regarding the facts that are disputed by the parties in a case. When a trial involves a jury, the jurors are the fact-finders. If there is no jury, then the judge or magistrate is the fact-finder.

Fact-finding-An investigation of a dispute by a neutral third party who examines the issues and facts in a case, and who may or may not recommend settlement procedures.

Family Court Facilitator-An individual who assists with domestic relations cases and conducts Initial Status Conferences. The Family Court Facilitator can help you understand what you need to do during your case, answer questions, and give you instructions about the next steps in your case. The Family Court Facilitator cannot give legal advice.

Family Support Registry-The central payment processing center for the State of Colorado for child support and maintenance (spousal/partner support)

Felony-A crime punishable by imprisonment or by death in a state penal institution.

Fiduciary-A person having a legal relationship of trust and confidence to another and having a duty to act primarily for the other's benefit, e.g., a guardian or trustee.

File-To deposit with the clerk of the court a written complaint or petition which is the opening step in a lawsuit and subsequent documents, including an answer, motions, petitions, orders etc.

A record of the court. A paper is said to be **filed** when it is delivered to the court to be kept on file as a matter of record and reference.

Forcible Entry and Detainer-Eviction; a civil case in which the plaintiff is seeking to regain possession of leased.

Foreclosure-When a borrower cannot repay a loan on a piece of property, like a house or condominium, and the lender asks the court for an order to force the sale of the property.

Foreclosure other than Rule 120- A legal proceeding to terminate a mortgager's interest in property, instituted by the lender either to gain title or to force a sale in order to satisfy the unpaid debt secured by the property (See §38-38-701 C.R.S.).

Foreign judgment-Any judgment, decree, or order of a court of the United States or of any other courts outside of Colorado that should be honored and given effect by Colorado courts. (Civil protection orders issued by other states are not considered foreign judgments and have their own process and rules for enforcement, found in C.R.S. § 13-14-104.)

Forgery-A false document, signature, or other imitation of an object of value used with the intention to deceive another into believing it is the real thing.

Formal-Opening an estate after prior notice to Interested Persons.

Fraud-Intentionally deceiving someone and causing that person to suffer a loss.

Fugitive-A person who runs away to avoid arrest, prosecution or imprisonment.

Gag order-A judge's order prohibiting the attorneys and parties in a pending lawsuit or criminal prosecution from talking about the case to the media or the public.

Garnishee-The person or entity (often a bank or employer) that receives a court order garnishing wages or funds it owes to a debtor.

Garnishment-A court-ordered procedure for taking money or property from someone to satisfy a debt. For example, a debtor's wages might be garnished to pay child support, back taxes, or a lawsuit judgment.

Good faith-Honestly and without deception.

Goods Sold and Delivered- A civil case in which the plaintiff claims that defendant purchased products, not services, but has failed to pay for them.

Grand jury-A panel of members of the public chosen from regular jury pool lists. This panel determines whether there is enough evidence to charge someone for a serious crime. Any charges issued by a grand jury are called indictments.

Green card-Also known as a permanent resident card. A Green Card holder is an immigrant who has become a lawful permanent resident of the U.S., and who can work legally, travel abroad and return, apply for permission for his/her spouse and children to immigrate to the U.S., and become eligible for citizenship.

Gross negligence-Refers to actions or inactions where there was a failure to use even the slightest amount of care in a way that shows recklessness or willful disregard for the safety of others.

Guardian-A person who is trusted by law with the care of another person or property of another, or both, as a minor or someone legally incapable of managing his or her own affairs.

Guardian ad litem-A court-appointed representative who is to defend or protect the interest of a person under legal disability, such as a child or incompetent individual involved in a legal court proceeding.

Guardianship-The office, duty, or authority of a guardian.

Habeas corpus-Latin phrase meaning "you have the body". A Writ of Habeas Corpus is an order to bring a person before the court.

Habitual offender-Also known as a "recidivist." A person who is convicted and sentenced for multiple crimes over a period of time and even after serving sentences of incarceration, demonstrating a tendency toward criminal conduct.

Harassment-Used in variety of legal contexts to describe words, gestures, and actions which tend to annoy, alarm and abuse (verbally) another person.

Hearing-Any proceeding before a judge or other magistrate without a jury in which evidence and/or argument is presented to determine some issue of fact or both issues of fact and law. While technically a trial with a judge sitting without a jury fits the definition, a hearing usually refers to brief sessions involving a specific question at some time prior to the trial itself.

Hearsay-A written or spoken statement that was made outside of the court by someone other than the person testifying about that statement.

Heir-Person entitled to the property of the Decedent under statutes of Intestate Succession.

Heirs-Persons who are entitled by law to inherit the property of the deceased if there is no will specifying how the property should be divided.

Holographic will-An un-witnessed handwritten will. A few states, including Colorado, allow such documents to be admitted to probate, but most courts are very reluctant to accept them.

Homicide-The killing of one human being by the act, procurement, or omission of another. A person is guilty of criminal homicide if he purposely, knowingly, recklessly or negligently causes the death of another human being. Criminal homicide is murder, manslaughter or negligent homicide.

Hostile witness-A witness who testifies against the party who has called the person to testify. The hostile witness may be asked leading questions, as in cross-examination.

Hung jury-A divided jury that cannot agree on a unanimous verdict.

Illicit-Not permitted or allowed; unlawful.

Immaterial-Not essential or necessary, not important or pertinent; without weight; of no significance.

Immunity-Freedom from duty or penalty; exemption, as from serving in an office or performing duties that the law generally requires other citizens to perform.

Impanel-All the steps of determining and forming the jury in the trial of a particular case.

Impaired mental condition-A condition of the mind, caused by mental disease or defect, which does not rise to the level of insanity but prevents the person from forming the mental state required to find him or her guilty of the crime. If he or she is found not guilty because of impaired mental condition, they may be committed to the Department of Institutions.

Impeach-To accuse or deny or contradict. To call into question the truthfulness of a witness through other evidence that shows that the witness should not be believed.

Implied consent laws-Laws adopted by all states that apply to testing for alcohol in the blood, breath or urine. The principle underlying these laws is that any licensed driver who operates a vehicle has consented to submit to approved tests to show intoxication.

In camera-In chambers; in private. A cause is said to be heard *in camera* either when the hearing is had before the judge in his/her private room or when all spectators are excluded from the courtroom.

Inadmissible-Information which, under the established rules of evidence, cannot be admitted or received by the court.

Incapacitated person-A person who is unable to effectively receive and/or evaluate information or make or communicate decisions to such a degree that the individual lacks the ability to take care of his/her basic needs of physical health, safety or self-care.

Incarceration-Imprisonment or confinement in a jail or prison.

Incest-Any person who knowingly marries, inflicts sexual penetration, or sexual intrusion on an ancestor or descendant, including a natural child, child by adoption, or stepchild twenty-one years of age or older, a brother or sister of the whole or half blood, or an uncle, aunt, nephew or niece of whole blood.

Incoming Registration of Support-A domestic case in which a person had a Support Order that was entered in another state and he/she wants to enforce the case here, generally to modify the support order or to issue garnishments or wage assignments.

Incompetent-When someone is unable or unqualified to do something. The term also refers to someone who lacks the legal ability to stand trial or to testify, i.e., unqualified to testify.

Indictment-The formal written accusation of a crime made by a grand jury and presented to a court for prosecution against the accused person; the act or process of preparing or bringing the formal written accusation.

Indigent-A person meeting certain standards of poverty and, thereby, qualifying for waiver of fees or court-appointed counsel.

Informal-Opening an estate without prior notice of Interested Persons.

Informed consent-A person's agreement to allow something to happen or made with full knowledge of the risks involved and the alternatives.

Infraction-A violation, usually of a rule or local ordinance and usually not punishable by jail time.

Infringement-An act that interferes with one of the exclusive rights of a patent, copyright or trademark owner.

Initial Status Conference-A date for you to come to court to meet with a Family Court Facilitator who will help you understand what you need to do during your case, answer your questions, and give you instructions about the next steps in your case. However, you will not be given any legal advice.

Injunctive Relief- Plaintiff asks the court to restrain or enjoin another party from taking an action that may cause harm or result in injury, loss or damage to the plaintiff. May also include a temporary protection order. (See C.R.C.P. 65).

Injunction-A court order directing a person to keep oneself from doing something or ordering the person to do something.

Intent-The state of mind accompanying an act, especially a forbidden act. While motive is the reason for doing some act, intent is the mental resolution or determination to do it.

Interested persons-Person identified by Colorado Law who must be given notice of a court proceeding. The term may include heirs, children, spouse, devisees, beneficiaries, creditors, claimants and persons having priority to serve as personal representative, depending on the circumstances.

Interlocutory-Refers to an order, judgment or appeal, that is temporary and issued or taken while the case is still pending and is not final.

Interrogatories-A written set of questions, submitted to an opposing party in a lawsuit as part of discovery, or served on a judgment debtor by a judgment creditor trying to collect a debt. Interrogatories must be answered in writing and under oath.

Intervenor-A person who voluntarily enters into an action or other proceedings with the approval of the court.

Intestate-An estate in which the person (decedent) did not live a will.

Intestate formal-Formal probate proceedings, with no will involved, may be commenced by an interested person filing a petition and, after notice and hearing, the court enters an order, adjudicates intestacy, determines heirs and appoints a personal representative.

Intestate Informal- Informal probate proceedings, with no will involved, may be commenced by an interested person filing an application for informal appointment.

Intestate succession-By Colorado law, a list of who will inherit the property when someone dies without a will.

Irrevocable trust-A trust that cannot be terminated by the settlor (the person who created the trust) once it's created.

Jeopardy-The risk of conviction and punishment that a criminal defendant faces at trial.

Joinder-The combining of parties or claims in a single lawsuit. Joinder can be either necessary or permissive.

Joint tenancy-Ownership by two or more people of the same property. This property may be real estate, cash or other items.

Judgment-A court's final determination of the rights and obligations of the parties in a case. The term includes a decree and any order that can be appealed.

Judgment creditor-The person(s), company or group who should receive a specific amount of money according to the Court's order.

Judgment debtor-The person(s), company or group who owes a specific amount of money according to the Court's order.

Jurisdiction-A court's power to decide a case or issue a decree.

Jury-A group of persons selected according to law and given the power to decide questions of fact and return a verdict in a court case.

Justice-The fair and proper administration of laws. It can also refer to a judge, especially of an appellate court.

Juvenile-A person who has not reached the age of majority, usually 18.

Juvenile delinquent-An underage person that has committed a crime in states where by law a minor lacks responsibility and may not be sentenced as an adult.

Legal Separation-A court order granting the right to live apart, with the rights and obligations of divorced persons, but without divorce. The order can include issues relating to child custody, alimony, child support, division of property and debts.

Letters-A document issued by the Court, identifying the authority of the Personal Representative.

Levy-A legal process to obtain property or cash from the judgment debtor to satisfy a judgment.

Liability-Any legal responsibility, duty or obligation.

Lien-A claim that a person has upon the property of another as security for a debt owed.

Litigant-A party to a lawsuit, one who is engaged in litigation, usually referred to active parties in a case.

Litigation-A lawsuit, legal action, including all proceedings therein.

Magistrate-A person other than a judge authorized by Colorado law or by Colorado court rules to make orders or judgments in court proceedings, like trials or hearings.

Maintenance-Maintenance is the new term for "alimony" or "spousal/partner support". Maintenance is financial support paid to a former spouse or partner.

Mandate-A command, order or direction, written or spoken which the court is authorized to give and a person is must obey.

May-In legal terms, "may" is defined as "optional" or "can".

Mechanics' Lien- Plaintiff has provided goods and/or services on a property (real property) for which he or she has not been paid and plaintiff has subsequently filed a lien against the property to ensure payment. (See §38-22-101 C.R.S.).

Mediation-A trained neutral person helps people involved in a court case reach their own solution.

Minor-A person who does not have the legal rights of an adult. Someone who has not yet reached the age of majority which in most states is the age of 18.

Misdemeanor- A criminal offense punishable by a sentence in the county jail.

Mistrial-A trial ended before a verdict is reached because of a basic error that is harmful to the defendant.

Modification-Any change to a current court order or decree.

Money- A civil case in which the plaintiff claims a demand for money owed.

Money judgment-Part of a judgment that requires the payment of money by one party (the judgment debtor) to another (the judgment creditor).

Moot-An issue which no longer is important.

Motion-A written or oral request a party makes to the Court for a specified ruling or order.

Motion in limine-A written motion which is usually made before or after the beginning of a jury trial for a protective order against extremely harmful evidence.

Motion to suppress-A motion asking that allegedly secured illegal evidence be left out of the trial.

Nominee-The person seeking appointment as Personal Representative.

Notary Public-A person authorized by the state in which the person resides to certify documents. The signature and seal or stamp of a notary public is necessary to attest to the oath of truth of a person making an affidavit and to attest that a person has acknowledged

that he/she executed a deed, power of attorney or other document, and is required for recording in public records

Note- A civil case in which the plaintiff claims defendant has signed a note (a borrower's legally binding written promise to repay a debt to a lender on a specified date) and has defaulted on the payment for that note.

Oath-A serious affirmation or promise to tell the truth or to take a certain action.

Order-A formal written direction given by a judge or magistrate.

Outgoing Registration of UIFSA- An administrative order filed by the Department of Health Services that they want to have enforced in another state.

Parental responsibility-This term includes both parenting time and decision-making responsibilities regarding the children. (The term "Custody" is no longer used.)

Parental Rights-In the State of Colorado the freedom to decide who cares for children and how. Also includes the freedom to decide how to spend time with a son or daughter, including activities and time, in order to raise a child. Decisions about school, religion, and medical treatment are included.

Parenting plan-A written document that identifies decision-making responsibilities, parenting time, relocation, child support, and child tax exemption relating to the children in a divorce or custody case.

Parenting time-Also known as "*Visitation*". The right of a parent to spend time with their children by order of the Court.

Party-One of the participants in a lawsuit or other legal proceeding who has an interest in the outcome.

Paternity-A specific man being the natural or biological father of a child.

Payable on Death (POD)-A bank account that names a specific person as beneficiary of all funds once the account holder dies. Probate is not necessary.

Permanent Protection Order (PPO)-An order granting continuous protection to prevent assaults and threatened bodily harm, domestic abuse, emotional abuse and stalking.

Person in Interest-Property owner or other individual or group named as the landlord on a lease or person who has some sort of involvement or investment in the rental or home.

Personal representative-A person at least 21, resident or non-resident of Colorado, who has been appointed to administer the estate of the Decedent and may also be referred to as an Executor/Executrix.

Personal Service-Delivering a summons, complaint, or other legal document which must be served by handing it directly to the person named in the document.

Petition-A written application to the Court asking for specific action to be taken.

Petitioner-A person who is completing and filing a written Petition (application) with the Court

In Probate: A person who files a Petition for Formal Appointment of Personal Representative and/or Determination of Heirs.

Plaintiff-The person who starts a lawsuit. This person may also be known as "claimant", "petitioner", or "applicant".

Pleading-The formal presentation of claims and defenses by parties to a lawsuit. The specific papers by which the allegations of parties to a lawsuit are presented in proper form; specifically the complaint of a plaintiff and the answer of a defendant plus any additional responses to those papers that are authorized by law.

Power of Attorney-A written document in which one person appoints another person to act as an agent on his or her behalf, giving authority to perform certain acts or functions.

Prenuptial agreement-A written agreement setting out terms of the relationship for the division of property and financial issues for a couple who are about to live together or marry should the relationship or marriage later be dissolved.

Pro bono-For the good; used to describe work or services done or performed free of charge.

Pro se-(pronounced pro say) Latin phrase that means "for himself." A person who represents himself in court alone without the help of a lawyer is said to appear pro se.

Probate-A type of court case or area of law that focuses on guardianships, conservatorships, or division of a person's property after death.

Process Server-A person who serves or delivers legal paperwork.

Promissory note-A written document in which a borrower agrees (promises) to pay back money to a lender according to specified terms

Public Administrator Statement-A type of probate filing. The public administrator files statements of accounts in small estates.

Public Notice-Document which is submitted to the local newspaper (that must meet the qualifications of a legal publication) to publish notice of a requested name change.

Public Trustee-In Colorado, an individual appointed by the Governor that keeps deeds of trusts related to real estate, handles the sale of foreclosed real estate, and collects taxes

related to real estate. A public trustee is appointed in each county or the treasurer in the county acts as public trustee.

Public Utilities Commission- A review of a decision by the Public Utilities Commission for the purpose of having the lawfulness of the final decision inquired into and determined. (See §40-6-115 C.R.S.).

Publication-A method of providing legal notice, conveying or making information generally known to the public, usually by means of an approved newspaper in the appropriate county or district.

Real property-Land and all the things that are attached to it, like a garage or barn. Anything that is not real property is personal property. Personal property is anything that isn't nailed down, dug into, or built onto the land. A house is real property, but a dining room set is not.

Registered Agent-A person authorized to accept Service of Process for a corporation.

Registration of Foreign Decree- When a party to a domestic relations case, filed in another state, seeks to register (or file) an out-of-state case into the State of Colorado for purposes of enforcement. (See §14-11-101 C.R.S.).

Replevin-Legal way to get property back from a person who has wrongfully taken or kept property. You must have had or have the right to keep to the property.

Respondent-A person who has been named in a court case, and was served legal documents that were started and given to the Court by another person, known as the "Petitioner". If the Respondent wishes to have a say in the case they must file or give a response to the Court.

Return of Service-Written proof under oath by a process server saying that they delivered legal documents (such as a summons and complaint). "Return of Service" is also refered to as "Proof of Service".

Right of Survivorship-When property is owned by two or more people and one of the owners dies, his or her share goes to the remaining owners without needing to open a probate case.

Rule 105 Quiet Title- Plaintiff asks the court to determine the rights of all parties with respect to real property and its possession (See C.R.C.P. 105 and C.R.C.P. 105.1(b)).

Rule 106 Writs/Contempt-A civil case brought in district court that allows for relief to be obtained in the following instances: 1) where any person not being committed or detained for any criminal or supposed criminal matter is illegally confined or restrained; 2) to compel a lower judicial body, governmental body, corporation, board, officer or person to perform an act which the law specially enjoins as a duty resulting from an office, trust, or station, or to compel the admission of a party to the use and enjoyment of a right or office to which he is entitled, and from which he is unlawfully precluded; 3) when any person usurps, intrudes into, or unlawfully holds or exercises any office or franchise; 4) where any governmental

body or officer or any lower judicial body exercising judicial or quasi-judicial functions has exceeded its jurisdiction or abused its discretion, and there is no remedy otherwise provided by law.

Rule 120 Deed of Trust- A party holding interest in property through an instrument in which there is default on the instrument, may ask the court to order the property sold by the public trustee (See C.R.C.P. Rule 120).

Satisfaction of Judgment-The document stating the Judgment Debtor has satisfied (paid) the judgment. If the judgment has been paid, this document must be filed by the Judgment Creditor with the Clerk of Court in order to remove the judgment from credit reports as being unpaid. The satisfaction can be "Full" or "Partial".

Security Agreement-A contract between a lender and borrower that states that the lender can repossess the property a person has offered as collateral if the loan is not paid as agreed.

Self-represented Litigant-Also known as a Pro Se Party. A person who represents himself or herself in court without the help of a lawyer.

Separation Agreement-Written arrangements concerning custody or parental obligation, child support, spousal maintenance (alimony), and property division made by a married couple who are usually about to obtain a divorce or legal separation

Serve-To give court paperwork that starts a court case or is part of a court case to the person that is being sued or the other person in the case. This is done by a person who isn't involved in the case or a sheriff or private process server. The person starting the case **cannot** deliver the paperwork.

Service of Process

The official act by which a party is notified that a court action has been filed against them. They are personally served with a copy of the document(s) filed and information as to the steps they should take in order to respond to the court action.

Services Rendered- A civil case in which a party performs a service but is not compensated as agreed.

Settle-To reach an agreement.

Settlement-The resolution or compromise by the parties in a civil lawsuit.

Settlement Conference-An informal assessment and negotiation session conducted by a legal professional, who hears both sides of the case, may advise the parties on the law and precedent relating to the dispute, and suggest a settlement. An informal assessment and negotiation session conducted by a legal professional, who hears both sides of the case, may advise the parties on the law and precedent relating to the dispute, and suggest a settlement.

Shall-In legal terms, "shall" is defined as "required".

Single Transaction-A type of probate filing in which the court, without appointing a conservator, may enter an order to authorize, direct or ratify any transaction necessary or desirable for the best interests of the protected person.

Special Administrator Formal- A type of probate filing. A Special Administrator may be appointed by the Court on Petition of any interested person and finding, after notice and hearing, that appointment is necessary to preserve the estate or secure its proper administration, including when a personal representative cannot or should not act. (See §15-12-614 C.R.S.).

Special Administrator Informal-A type of probate filing. A Special Administrator may be appointed informally by the Registrar on application of any interested person when necessary to protect the estate of a decedent prior to the appointment of a general personal representative or if a prior appointment has been terminated. (See §15-12-614 C.R.S.) Note there is a general policy in most courts to accept only formal proceedings.

Special District- Persons proposing the organization of a special district (i.e. water, fire protection, metropolitan, park & recreation, sanitation etc.) may petition the court for the organization of the district. (See §32-1-301 C.R.S.).

Specific Performance-A civil case in which the plaintiff claims that a contract exists between parties and one party has failed to perform the conditions of the contract. The plaintiff asks the court to order that the conditions of the contract be performed.

Statute of Limitations-Laws setting deadlines for filing lawsuits within a certain time after events occur that are the source of a claim.

Stay-An order stopping a judicial proceeding or execution of a judgment.

Stipulation-An agreement by opposing lawyers on any matter. Most stipulations must be in writing.

Strict Liability-A concept applied by courts in product liability cases in which a seller is liable for any and all defective or hazardous products that unduly threaten a consumer's personal safety.

Subpoena-An order to a witness to appear and testify at a specified time and place.

Subpoena Duces Tecum-Latin meaning, "bring with you". Subpoena duces tecum seeks not the appearance of a person before a court but the surrender of a thing (document or some other evidence) by its holder, to the court, to serve as evidence in a trial.

Summation-The closing argument in a trial.

Summons-(1)An order to a sheriff or other officer to notify a named person that a civil action has been commenced against him or her and that he or she is required to appear within a

specified period and answer the complaint.(2) A written order or notice directing that a person appear before a designated court at a stated time and place and answer to a charge against him or her. (3) The document initiates all civil law suits and is referred to as process.

Supersedeas Bond-A bond required of a party who asks to set aside a judgment or execution and from which the other party may be paid if the action is unsuccessful.

Sworn Financial Statement-A written document that contains financial information to include monthly income, expenses, debts, and value of assets.

Temporary Injunction-An automatic Court order in place until the Decree is entered or until further order of the Court. The order prevents the transfer of property, ending of insurance coverage, etc. without the permission of the other person in the case.

Temporary Order-Written paperwork from the Court, short-term, to deal with issues such as spousal maintenance (alimony), child support, or financial responsibilities until the final decree of divorce is made.

Temporary Protection Order (TPO)-Short-term written paperwork from the court granted without notice or hearing. A Temporary Protection Order (TPO) keeps one party from the other until the court can hear more evidence and decide whether to issue a permanent protection order.

Tenants in Common-Property that is owned by two or more people. When one person dies, his or her part of the property goes to his or her estate rather than to the remaining coowners. A probate case may be necessary.

Termination (terminated case)-A case in which all outstanding issues have been resolved; a case that has reached final resolution.

Testate-Estate in which the person who died left a will.

Testate Formal- A probate filing. A formal proceeding for adjudication regarding the priority or qualification of one who is an applicant for appointment as personal representative, or of one who previously has been appointed personal representative in informal proceedings, or if an issue concerning the testacy of the decedent is or may be involved (See §15-12-414 C.R.S.).

Testate Informal- A probate filing. An informal probate of will and informal appointment of personal representative.

Testator-The person who makes a will.

Testimony-The statements made by a witness, under oath, usually related to a legal proceeding; evidence given by a witness under oath or affirmation, as distinguished from evidence from writing and other sources.

Tort-An injury or wrong committed, with or without force, against someone or their property.

Transcript of Judgment-A one-page document from the Court that gives the name of the Judgment Debtor (person or company who owes money), Judgment Creditor (the person or company who is owed money) and the date and amount of the judgment.

Transferable on Death (TOD)-Naming beneficiaries to receive your money and property when you die without filing a probate case.

Traverse-A denial; where a Defendant denies any important claim of fact in the Plaintiff's statement.

Trust-Property given to a trustee to manage for the benefit of another person. Generally the beneficiary gets interest and dividends on the trust assets for a set number of years.

Trustee-Person or group that supervises and manages a trust.

Uniform Veterans Guardianship-Act: A type of probate filing, commonly referred to as a UVGA case, which applies to beneficiaries of monies from the Veteran's Administration. The word guardian and guardianship is used but in essence this is a conservatorship and essentially treated as a conservatorship.

Valid Claim-A grievance that can be resolved by legal action.

Verdict-The opinion rendered by a jury, or a judge where there is no jury, on a question of fact. A verdict differs from a judgment in that a verdict is not a judicial determination, but is a finding of fact.

Vicarious Liability-When one person is liable for the negligent actions of another person, even though the first person was not directly responsible for the injury. For instance, a parent sometimes can be vicariously liable for the harmful acts of a child and an employer sometimes can be vicariously liable for the acts of a worker.

Victim-Any person aggrieved by the conduct of an offender. For a complete listing of who may be considered a victim, please see Section 18-1.3-602(4) of the Colorado Revised Statutes.

Wage execution-The act of taking a person's wages to satisfy a judgment. Also known as garnishment.

Waiver-The intentional and voluntary relinquishment of a legal right.

Waiver of Service-A voluntary acceptance of service by the Respondent giving up his or her right to proof of service or service of future court documents or notices of hearings from the Petitioner.

Warrant-An order issued by the court ordering any peace officer to arrest the person named or described in the order.

Warrantless Arrest-An arrest of a person without a warrant. It is generally permissible if the arresting officer has reasonable grounds to believe that the person has committed a felony or if the person has committed a misdemeanor amounting to a breach of the peace.

Witness-One who testifies under oath as to what she/he has seen, heard or otherwise observed.

Writ-An order issued from a court requiring the performance of a specified act, or giving authority to have it done.

Writ of Attachment-A writ used to enforce obedience to an order or judgment of the court by taking property.

Writ of Certiorari-An order by the appellate court that is used when the court has discretion on whether or not to hear an appeal. If the writ is denied, the court refused to hear the appeal and, in effect, the judgment below stands unchanged. If the writ is granted, then it has the effect of ordering the lower court to certify the record and send it up to the higher court that will use its discretion to hear the case.

Writ of Execution-An order from the court to put in force the judgment or decree of a court by taking property of the person who owes money to pay a debt.

Writ of Habeas Corpus- Plaintiff claims that he or she has been illegally confined.