Colorado Judicial Branch



Annual Statistical Report Fiscal Year 2009

SUPREME COURT OF COLORADO

STATE JUDICIAL BUILDING 2 EAST 14TH AVENUE DENVER, COLORADO 80203-2116

(303) 837-3771

MARY J. MULLARKEY CHIEF JUSTICE

Each year the Colorado Judicial Branch presents its annual statistical report to the citizens of Colorado. As Chief Justice of the Colorado Supreme Court, I am pleased to present our report for Fiscal Year 2009. This report reflects the efforts of the courts to implement the United States and Colorado Constitutions and laws by fully and fairly resolving disputes of all kinds.

This statistical report provides a detailed look at the cases filed and resolved in our courts during the fiscal year that ended on June 30, 2009. It presents detailed data of court activities at the appellate, district, and county court levels, as well as in probation services. Information is presented by category of court filings and probation caseloads, as well as location of filings.

The economic difficulties that struck Colorado and the rest of the nation in the past fiscal year have prompted the Judicial Branch to take numerous cost-saving steps, almost all of which – because of the nature of our branch of government – have affected personnel. For example, working with the General Assembly, we have delayed implementation of new judgeships authorized in 2007 and through a hiring freeze have kept open hundreds of positions representing a savings of more than \$12 million.

At the same time, the numbers of cases filed in our trial courts declined very slightly from Fiscal Year 2008, while case filings in our appellate courts were either flat or slightly increased.

Overall trial court filings brought to our courts in FY 2009 numbered 280,306 criminal and 449,039 civil cases. On the appellate level, 1,643 cases were filed with the Supreme Court, which issued 110 opinions, while the Court of Appeals issued 2,063 published and unpublished opinions with an additional 931 cases either dismissed or transferred to the Supreme Court.

Colorado's credit rating has remained strong. In the early part of Fiscal Year 2010, we secured financing to ensure the completion of the new Ralph L. Carr Justice Complex by 2014. The use of financial instruments and interest-rate subsidies available through the U.S. Recovery Act will cut \$77 million from the overall cost of the justice complex and an associated project, the new Colorado History Center.

As Chief Justice, I will continue to work to ensure a judicial branch that is responsive to the needs of the public and to promote the public's understanding of and confidence in the Colorado courts.

Sincerely,

Mary J. Mullarkey

Chief Justice

Table of Contents

Foreword		i
	rict Map	
Organization	ı Chart	iii
I. Sui	preme Court	
List of Supre	eme Court Justices	1
Table 1	Supreme Court Caseload, FY 1978 to FY 2009	
Table 1	Distribution of Case Filings in the Supreme Court, FY 1988 to FY 2009	
Table 2		
	Distribution by Type of Case Filed in the Supreme Court, FY 2003 to FY 2009	
Table 4	Distribution of Case Terminations, FY 1988 to FY 2009	
Table 5	Supreme Court Written Opinions, FY 2003 to FY 2009	
Table 6	Distribution of Supreme Court Cases at Issue, End of FY 2009	
Table 7	Distribution of Supreme Court Cases Not at Issue, End of FY 2009	8
II. Co	urt of Appeals	
List of Court	of Appeals Judges	9
Table 8	Court of Appeals Caseload, FY 1973 to FY 2009	
Table 9	Distribution of Case Filings and Percent Change for FY 2008 and FY 2009	
Table 10	Distribution of Case Terminations and Percent Change for FY 2008 and FY 2009	
Table 10	Distribution of Gase Terminations and Feroent Ghange for FF 2000 and FF 2000	
III. Dis	trict Court	
ılı. Dis	trict Court	
	ct Court Judges	
Chart 1&2	Filing Comparison, FY 2000 and FY 2009	19
Table 11	District Court Filings and Terminations Compared to Previous Year	
Table 12	District Court Caseload, FY 2000 to FY 2009	22
Table 13	District Court Filings and Percent Change, FY 2008 to FY 2009	23
Table 14	District Court Filings and Terminations for FY 2009	
Table 15a	Court and Jury Trials for District Court for FY 2009	
Table 15b	Domestic Relations Hearings, FY2009	
Table 15c	Mental Health Hearings, FY2009	
Table 15d	Probate Hearings, FY2009	
Table 16	Civil Filings by Type of Case for FY 2009	
Table 17	Domestic Relations Filings by Type of Case for FY 2009	
Table 17	Criminal Filings by Type of Case for FY 2009	
	Juvenile Filings by Type of Case for FY 2009	
Table 19	Juvenile Polings by Type of Case for FV 2000	74.02
Table 20	Juvenile Delinquency Filings by Type of Case for FY 2009	
Table 21	Mental Health Filings by Type of Case for FY 2009	84-85
Table 22	Probate Filings by Type of Case for FY 2009	86-93
IV. Co	unty Court	
List of Coun	ty Court Judges	95
Chart 3&4	Filing Comparison, FY 2000 and FY 2009	
Table 23	County Court Filings and Terminations Compared to Previous Year	101
Table 24	County Court Caseload FY 2000 to FY 2009	
Table 25	County Court Filings and Percent Change from FY 2008 to FY 2009	102
Table 25		
	Court and Juny Triple for County Court for EV 2009	
Table 27	Court and Jury Trials for County Court for FY 2009	
Table 28	DUI/DWAI Filings by District for FY 2000 to FY 2009	
Table 29	Civil Filings by Type of Case for FY 2009	111-112
Table 30	Misdemeanor Filings by Type of Case for FY 2009	113-120

Table Table		Small Claims Filings by Type of Case for FY 2009	
V.	Wateı	Court	
		ourt Judges	
		Filings Claims and Dersont Change for EV 2009 and 2000	
Table		Filings, Claims and Percent Change for FY 2008 and 2009	129
VI.	Office	e of Dispute Resolution	
Narra	tive		
Table		ADR Services Provided by Case Type and Disposition Percentage, FY 2009	
Table		ADR Services Provided by District and Case Type, FY 2009	
Table	35	Mediation Services Provided by District and Case Type, FY 2009	135
VII.		cial Information	407
	tive		
Table Chart	-	Colorado Judicial Branch, Collections	
Chart		Colorado Judicial Branch, FY 2009 Statewide Total Appropriations	
Chart		Colorado Judicial Branch, FY 2009 Judicial Appropriation by Agency	
Chart		Colorado Judicial Branch, FY 2009 Judicial Appropriation by Major Program	
Chart		Colorado Judicial Branch, FY 2009 Judicial Appropriation by Major Cost Category	
VIII.	Color	ado Probation	
		bation Officers	143
		Soution Chicago	
Table	38	Grand Totals – Probation Adult Regular, Private, Juvenile, Intensive Programs, Monitoring and Investigations, FY2008 & FY 2009	
Table		Previous Table 38 (Summary of State Regular Probation Supervision and Investigation Caseload (Adult and Juvenile) FY 2003 to FY 2009) replaced with Table 38 Previous Table 39 (Summary of Private Probation Non-DUI/DWAI Caseloads, FY 2002 to FY 20 replaced with Table 38 State and Private Combined (Non-DUI/DWAI) Successful/Unsuccessful Terminations FY2009	ds 109)
Pogu	ılar Adııl	t State Probation:	
Table		Adult Probation: FY 2009 Investigations (the information formerly contained in Table 98	
		Summary of Colorado DUI/DWAI State Evaluations can now be found in Table 40	151
Table	41	Adult Probation: FY 2009 New Clients by Offense Type	
Table	42	Adult Probation: FY 2009 New Clients by Court of Origin	153
Table		Adult Probation: FY 2009 New Clients by Supervision Type	
Table		Adult Probation: FY 2009 New Clients by Gender	
Table		Adult Probation: FY 2009 New Clients by Age	
Table	-	Adult Probation: FY 2009 New Clients by Ethnic Group	
Table		Adult Probation: FY 2009 Successful/Unsuccessful Terminations	
Table		Adult Probation: FY 2009 All Probation Supervision Closure Types	
Table		Adult Probation: FY 2009 Type of Revocation	
Table		Adult Probation: FY 2009 Length of Stay	
Table		Adult Probation: FY 2009 Active Client Risk Levels on June 30, 2009 (State Supervised)	162
Table	52	Adult Probation: FY 2009 Domestic Violence and Sex Offender Caseloads	400
Table	E2	Active Client Risk Levels on June 30, 2009 (State Supervised)	103
Table Table		Adult Probation: FY 2009 State Active and Private Non-DUI/DWAI clients on June 30, 2009 Adult Probation: FY 2009 State Active and All Private Clients on June 30, 2009	
iable	J -1	Addit Flobation. 1 1 2009 State Active and All Flivate Clients on Julie 30, 2009	100
	te Proba		40=
Table		Private Probation: FY 2009 New Clients by Supervision Type	
Table		Private Probation: FY 2009 New Clients by Gender	
Table	5/	Private Probation: FY 2009 New Clients by Age: Non-DUI/DWAI	169

Table 58	Private Probation: FY 2009 New Clients by Age: DUI/DWAI	170
Table 59	Private Probation: FY 2009 New Clients by Ethnic Group: Non-DUI/DWAI	
Table 60	Private Probation: FY 2009 New Clients by Ethnic Group: DUI/DWAI	
Table 61	Private Probation: FY 2009 Successful/Unsuccessful Terminations	
Table 62	Private Probation: FY 2009 All Closure Types: Non-DUI/DWAI	
Table 63	Private Probation: FY 2009 All Closure Types: DUI/DWAI	
Table 64	Private Probation: FY 2009 Types of Revocation	
Table 65	Private Probation: FY 2009 Length of Stay	
Table 66	Private Probation: FY 2009 Active Non-DUI/DWAI Client Risk Levels on June 30, 2009	170
Table 67	Private Probation: FY 2009 Active Non-Don/DWAI Client Risk Levels on June 30, 2009	
Table 01	r iivate r iobation. Tr 2009 Active Dol/DWAi Client Nisk Levels on June 30, 2009	179
Regular Ju	venile Probation:	
Table 68	Juvenile Probation: FY 2009 Investigations	181
Table 69	Juvenile Probation: FY 2009 New Clients by Offense Type	
Table 70	Juvenile Probation: FY 2009 New Clients by Supervision Type	
Table 71	Juvenile Probation: FY 2009 New Clients by Gender	
Table 72	Juvenile Probation: FY 2009 New Clients by Age	
Table 73	Juvenile Probation: FY 2009 New Clients by Ethnic Group	
Table 74	Juvenile Probation: FY 2009 Successful/Unsuccessful Terminations	
Table 75	Juvenile Probation: FY 2009 All Probation Supervision Closure Types	
Table 76	Juvenile Probation: FY 2009 Type of Revocation	
Table 77	Juvenile Probation: FY 2009 Length of Stay	
Table 78	Juvenile Probation: FY 2009 Active Client Risk Levels on June 30, 2009	
Table 79	Juvenile Probation: FY 2009 Active Sex Offender Client Risk Levels on June 30, 2009	
Table 19	Suverille i Tobation. 1 1 2009 Active Sex Offender Gliefit Nisk Levels of Julie 30, 2009	192
Intensive I	Programs:	
Adult Intens	sive Supervision Probation (AISP):	
Table 80	FY 2009 Adult Intensive Supervision (AISP) New Clients by Order Type	193
Table 81	FY 2009 Successful/Unsuccessful Terminations (AISP)	
Table 82	FY 2009 Adult Intensive Supervision (AISP) Discharges	
Table 83	FY 2009 Adult Intensive Supervision (AISP) Type of Revocation	
Say Offend	er Intensive Supervision Probation (SOISP):	
Table 84	FY 2009 Sex Offender Intensive Supervision (SOISP) New Clients by Order Type	107
Table 85	FY 2009 Successful/Unsuccessful Terminations (SOISP)	
Table 86	FY 2009 Sex Offender Intensive Supervision (SOISP) Discharges	
Table 87	FY 2009 Sex Offender Intensive Supervision (SOISP) Type of Revocation	200
Female Offe	ender Program (FOP):	
Table 88	FY 2009 Female Offender Program (FOP) New Clients by Order Type	201
Table 89	FY 2009 Successful/Unsuccessful Terminations (FOP)	
Table 90	FY 2009 Female Offender Program (FOP) Discharges	
Table 91	FY 2009 Female Offender Program (FOP) Type of Revocation	
	ensive Supervision Probation (JISP):	
Table 92	FY 2009 Juvenile Intensive Supervision (JISP) New Clients by Order Type	
Table 93	FY 2009 Successful/Unsuccessful Terminations (JISP)	
Table 94	FY 2009 Juvenile Intensive Supervision (JISP) Discharges	
Table 95	FY 2009 Juvenile Intensive Supervision (JISP) Type of Revocation	208
Intensive P	rograms Summary:	
Table 96	FY 2009 Active Clients Summary on June 30, 2009	209
Victim Ser		044
Table 97	Summary of Victim Services FY 2004 to FY 2009	211
Alcohol ar	nd Drug Driving Safety Program (ADDS):	
	Previous Table 94 Summary of Colorado DUI/DWAI State Evaluations information moved	
	to "Adult Probation: FY 2009 Investigations" Table 40	
Table 98	ADDS: FY2009 New State DUI/DWAI Monitored Clients	213

Table 99	ADDS: FY2009 New State DUI/DWAI Monitored Clients by Gender	214
Table 100	ADDS: FY2009 New State DUI/DWAI Monitored Clients by Ethnic Group	215
Table 101	ADDS: FY2009 New State DUI/DWAI Monitored Clients by Age	216
Table 102	ADDS: FY2009 State Successful/Unsuccessful Terminations	217
Table 103	ADDS: FY2009 State DUI/DWAI Monitored Closure Types	218
Table 104	ADDS: FY2009 State DUI/DWAI Monitored Clients Type of Revocation	219
Table 105	ADDS: FY2009 State DUI/DWAI Monitored Clients Length of Stay	220
Table 106	ADDS: FY2009 Active State DUI/DWAI Monitored Clients on June 30, 2009	221
IX. Gloss	ary of Terms	
Probation		223-224
Supreme Court	Glossary of Terms	224-225
Trial Court Glos	sary of Terms	225-228
	•	

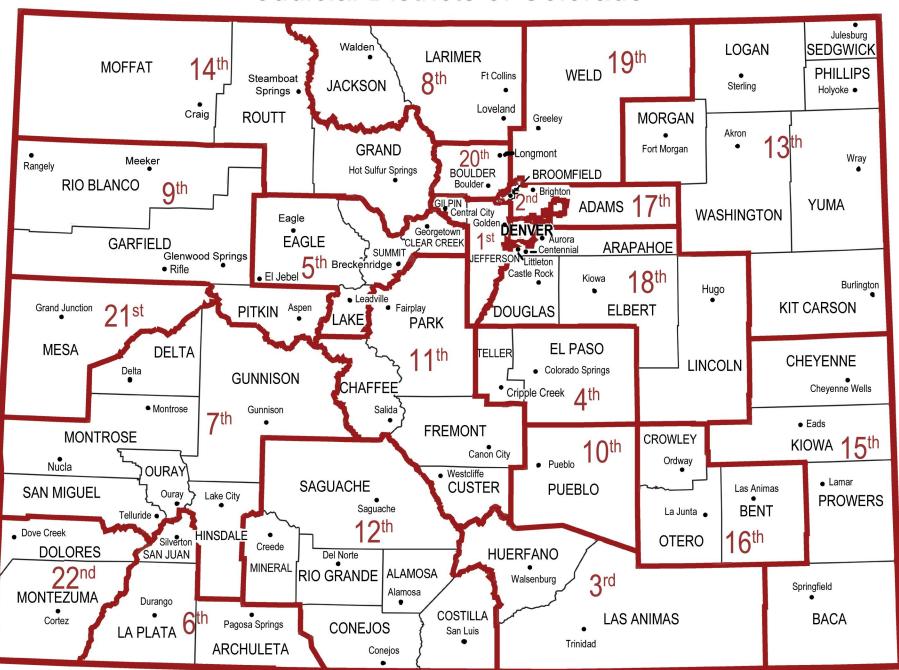
Foreword

The Colorado Judicial Branch joins the Legislative and Executive branches to form the government of the State of Colorado. The Judicial Branch is charged with two responsibilities: resolving disputes and supervising offenders on probation.

The Colorado Judicial Department Annual Statistical Report for Fiscal Year 2009 provides information about the Colorado state courts. Profiled in this report are case load statistics for the Colorado Supreme Court, Court of Appeals, District Courts, County Courts, Water Courts, as well as summarized financial information for the Judicial Department.

All references in this report reflect data gathered for Fiscal Year 2009 (July 1, 2008 through June 30, 2009), unless otherwise specified. This report can also be viewed by accessing the Colorado Judicial Department Web site at www.courts.state.co.us. If you need additional information regarding this document, please contact the Office of the State Court Administrator, Division of Planning & Analysis or Division of Probation Services at (303) 861-1111.

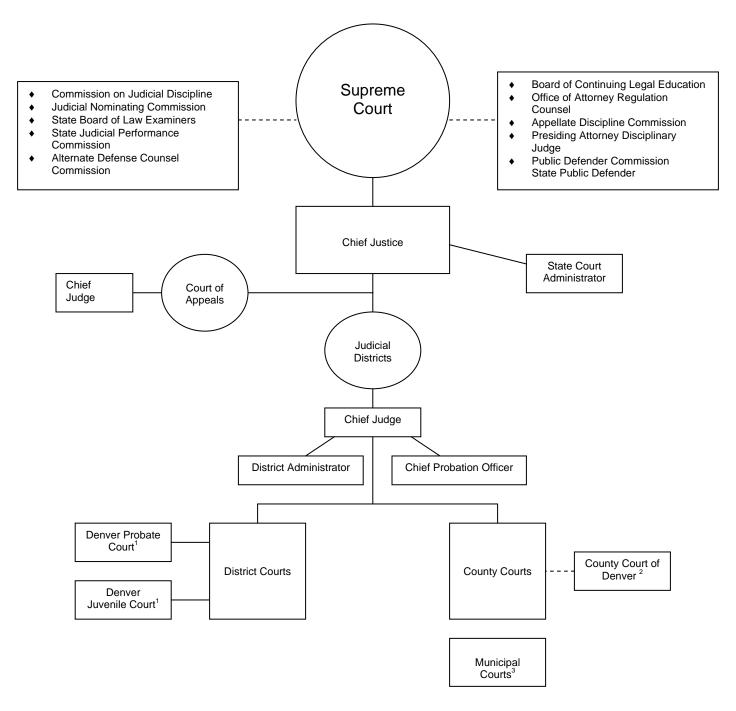
Judicial Districts of Colorado



=:

Organization Chart of the Judicial Department

The Colorado court system consists of the Supreme Court, an intermediate Court of Appeals, district courts and county courts. Each county has both a district court and a county court. Special probate and juvenile courts created by the Colorado Constitution exist in the City and County of Denver. Colorado statutes also authorize locally funded municipal courts with jurisdiction limited to municipal ordinance violations.



- 1 Exclusive to the City and County of Denver. In the rest of the state, the district court is responsible for juvenile and probate matters.
- 2 The Denver County Court functions as a municipal as well as a county court and is separate from the state court system.
- 3 Created and maintained by local government but subject to Supreme Court rules and procedures.

iii

Section I: Supreme Court



SUPREME COURT

SUPREME COURT JUSTICES AND APPOINTMENT DATES

Chief Justice Mary J. Mullarkey: Appointed June 29, 1987, became Chief Justice: August 3, 1998

Gregory J. Hobbs, Jr.: April 18, 1996

Alex J. Martinez: September 12, 1996

Michael L. Bender: January 2, 1997

Nancy E. Rice: August 5, 1998

Nathan B. Coats: April 24, 2000

Alison Eid: February 15, 2006

Colorado Supreme Court

The Colorado Supreme Court is the state's court of last resort. Its decisions are binding on all County and District Courts, as well as the Court of Appeals.

The Supreme Court is composed of seven justices who serve renewable 10-year terms. The Chief Justice is selected from the membership of the body and serves at the pleasure of a majority of the justices. The Chief Justice also serves as the executive head of the Colorado Judicial Department and is the ex officio chair of the Supreme Court Nominating Commission. The Chief Justice appoints the Chief Judge of the Court of Appeals and the Chief Judge of each of the state's 22 judicial districts, and is vested with the authority to assign judges (active or retired) to perform judicial duties.

Requests to review decisions of the Colorado Court of Appeals constitute a majority of the Supreme Court's filings. The Supreme Court also has direct appellate jurisdiction over cases in which a statute has been held to be unconstitutional, cases involving decisions of the Public Utilities Commission, writs of habeas corpus, cases involving adjudication of water rights, summary proceedings initiated under the Election Code, and prosecutorial appeals concerning search and seizure questions in pending criminal proceedings. All of these appeals are filed directly with the Supreme Court, and, in these cases bypass the Court of Appeals. The Supreme Court also has exclusive jurisdiction to promulgate rules governing practice and procedure in civil and criminal actions.

Colorado's attorneys are licensed and disciplined by the Supreme Court. The court's attorney regulation system, funded by attorney registration fees, regulates the profession. In addition, the court oversees the State Court Administrator, Board of Continuing Legal Education, Board of Law Examiners, Commission on Judicial Discipline, and Unauthorized Practice of Law Committee.

Oral arguments are open to the public and you are welcome to visit the court. The clerk's office can assist you in planning a court visit. For more information, please contact Susan J. Festag, Clerk of the Colorado Supreme Court, at 2 East 14th Ave., Denver, Colo. 80203; or call (303) 861-1111 or (800) 888-0001.

Case announcements, oral argument schedules, rules, Chief Justice Directives, protocols, links to committees and commissions, and general information about the court is available at http://www.courts.state.co.us/supct/supctindex.htm.

Supreme Court Caseload FY 1978 to FY 2009

Fiscal Year	Cases Pending July 1	Cases Filed	Total Caseload	Cases Terminated(a)	Cas Pend June
1977-78	374	854	1,228	893	33
1977-76	374 350	941	1,226 1,291	877	41
1978-79	414	950	1,364	893	47
1980-81	414 471	950 966		979	47 45
	47 I 458		1,437		45 50
1981-82	458 504	1,052	1,510	1,006	
1982-83		971	1,475	1,038	43
1983-84	437	1,069	1,506	950	55
1984-85	556	967	1,523	1,011	51
1985-86	512	988	1,500	973	52
1986-87	527	970	1,497	1,036	46
1987-88	461	1,022	1,483	1,001	48
1988-89	482	1,198	1,680	1,215	46
1989-90	465	1,300	1,765	1,261	50
1990-91	504	1,265	1,769	1,326	44
1991-92	443	1,313	1,756	1,286	47
1992-93	470	1,251	1,721	1,261	46
1993-94	460	1,277	1,737	1,290	44
1994-95	447	1,358	1,805	1,316	48
1995-96	489	1,401	1,890	1,368	52
1996-97	522	1,511	2,033	1,432	60
1997-98	601	1,520	2,121	1,561	56
1998-99	560	1,525	2,085	1,609	47
1999-00	476	1,617	2,093	1,563	53
2000-01	530	1,367	1,897	1,425	47
2001-02	472	1,368	1,840	1,415	42
2002-03	425	1,401	1,826	1,441	38
2003-04	385	1,317	1,702	1,319	38
2004-05	383	1,466	1,849	1,451	39
2005-06	398	1,393	1,791	1,400	39
2006-07	391	1,534	1,925	1,450	47
2007-08	475	1,657	2,132	1,760	37
2008-09	372	1,643	2,015	1,554	46

Table 2	Distribution of Case Filings in the Supreme Court FY 1986 to FY 2009					
	Transfers					
	Fiscal Year	Direct Filings	from Court of Appeals	Reopened Cases	Total Filings	
	1987-88	1,006	14	2	1,022	
	1988-89	1,182	15	1	1,198	
	1989-90	1,284	15	1	1,300	
	1990-91	1,260	4	1	1,265	
	1991-92	1,292	21	0	1,313	
	1992-93	1,235	16	0	1,251	
	1993-94	1,270	7	0	1,277	
	1994-95	1,356	2	0	1,358	
	1995-96	1,389	11	1	1,401	
	1996-97	1,507	4	0	1,511	
	1997-98	1,517	3	0	1,520	
	1998-99	1,521	4	0	1,525	
	1999-00	1,613	4	0	1,617	
	2000-01	1,363	4	0	1,367	
	2001-02	1,361	7	0	1,368	
	2002-03	1,393	8	0	1,401	
	2003-04	1,310	7	0	1,317	
	2004-05	1,463	3	0	1,466	
	2005-06	1,387	6	0	1,393	
	2006-07	1,530	4	0	1,534	
	2007-08	1,653	4	0	1,657	
	2008-09	1,638	5	0	1,643	

Table 3 Distribution by Type of Case Filed in the Supreme Court FY 2003 to FY 2009							
	02-03	03-04	04-05	05-06	06-07	07-08	08-09
Criminal Appeals	2	2	2	1	0	2	1
Original Proceedings	250	295	297	305	281	305	269
Petitions in Certiorari	962	822	936	868	1001	1078	1112
Civil Appeals (a)	19	10	17	13	13	10	13
Interlocutories	10	11	11	13	15	25	17
Statutory Reviews (b)	18	29	3	18	8	24	4
Habeas Corpus	17	14	30	19	23	13	16
Bail Reductions	0	0	0	0	0	0	0
Non-Adversary Sentence Review	rs 1	0	0	0	0	0	0
Interrogatories	1	1	0	1	1	0	0
Reapportionment	0	0	0	0	0	0	0
Reopened Cases	0	0	0	0	0	0	0
Rule 21.1	3	0	1	3	2	0	0
Judicial Discipline or Disability	0	1	0	1	1	0	0
Request for Stay Pending Appeal	0	0	0	0	0	0	1
Unauthorized Practice	10	19	14	7	5	5	21
Original Proceedings							
In Discipline	23	25	20	17	28	26	16
Disability	0	1	0	0	1	0	0
Continuing Legal Education	62	64	106	101	122	136	155
Multi-District Litigation	23	23	29	26	33	33	18
Total	1,401	1,317	1,466	1,393	1,534	1,657	1,643

Table 4	Distribution of Case Terminations FY 1988 to FY 2009						
	Disposed of	Disposed		Transferred			
Fiscal	by Written	of Without	Total	to Court	Total		
Year	Opinion	Opinion	Dispositions	of Appeals	Terminations		
1987-88	244	749	993	8	1,001		
1988-89	226	976	1,202	13	1,215		
1989-90	237	1,008	1,245	16	1,261		
1990-91	227	1,086	1,313	13	1,326		
1991-92	216	1,058	1,274	12	1,286		
1992-93	181	1,059	1,240	21	1,261		
1993-94	192	1,093	1,285	5	1,290		
1994-95	233	1,077	1,310	6	1,316		
1995-96	193	1,176	1,369	1	1,370		
1996-97	214	1,212	1,426	6	1,432		
1997-98	187	1,372	1,559	2	1,561		
1998-99	196	1,413	1,609	6	1,615		
1999-00	111	1,452	1,563	0	1,563		
2000-01	128	1,291	1,419	6	1,425		
2001-02	121	1,287	1,408	7	1,415		
2002-03	85	1,354	1,439	2	1,441		
2003-04	89	1,228	1,317	2	1,319		
2004-05	93	1,357	1,450	1	1,451		
2005-06	78	1,321	1,399	1	1,400		
2006-07	86	1,361	1,447	3	1,450		
2007-08	99	1,658	1,757	3	1,760		
2008-09	67	1,484	1,551	3	1,554		

	Number of	Number of		Number of	
	Opinions Announc-	Partial Con-		Concurrences	Total Number
	ing Judgment	currences and	Number of	& Special	of Written
	of the Court	Dissents	Dissents	Concurrences	Opinions
2002-03	84	1	29	6	120
2003-04	78	6	22	4	110
2004-05	89	5	34	6	134
2005-06	78	7	18	8	111
2006-07	83	2	19	12	116
2007-08	95	6	32	14	147
2008-09	66	3	33	8	110

Table 6	Distribution of Supreme Court Cases at Issue End of FY 2009							
		Original Proceedings	Certiorari	Appeals	Grievances	Total		
	Cases at issue awaiting oral argument	0	4	2	0	6		
	Cases at issue awaiting submission of briefs	1	0	2	0	3		
	Cases orally argued awaiting opinion	0	10	2	0	12		
	Cases submitted without argument	1	1	3	0	5		
	Opinions announced awaiting action on rehearing	2	5	1	0	8		
	Total	4	20	10	0	34		

Table 7	Distribution of Supreme Court Cases Not at Issue End of FY 2009					
	Pending Cases	Total				
	Certiorari granted, awaiting briefs on merits	27				
	Certiorari pending	335				
	Appeals pending	16				
	Original proceedings pending	5				
	Interlocutory appeals pending	5				
	Grievance matters pending	1				
	Unauthorized practice pending	13				
	Judicial discipline pending	0				
	Total	402				

Section II: Court of Appeals



COURT OF APPEALS

COURT OF APPEALS JUDGES AND APPOINTMENT DATES

Chief Judge Janice B. Davidson: July 15,1988; became Chief Judge May 1, 2003

Daniel M. Taubman: November 11, 1992

James S. Casebolt: February 12, 1994

Arthur P. Roy: March 4, 1994

John D. Dailey: January 7, 2000

John R. Webb: February 1, 2002

Dennis A. Graham: July 1, 2002

Russell Carparelli: February 7, 2003

Alan M. Loeb: July 2, 2003

Robert M. Russel: January 30, 2004

Robert D. Hawthorne: August 12, 2004

Gilbert M. Roman: August 1, 2005

David Furman: January 1, 2006

Diana Terry: July 1, 2006

Jerry Jones: July 1, 2006

Steve Bernard: July 1, 2006

Nancy Lichtenstein: April 1, 2008

Sean Connelly *

Richard L. Gabriel *

David J. Richman *

Laurie A. Booras (1)

Gale T. Miller (2)

⁽¹⁾ Replaced Hon. Sandra Rothenberg

Replaced Hon. JoAnn Vogt

New position authorized by HB07-1054

Colorado Court of Appeals

The Colorado Court of Appeals is the state's intermediate appellate court. Nineteen judges, who sit in panels or divisions of three, serve renewable eight-year terms. The court's membership will increase by three judges in FY 2009. The mission of the Court of Appeals is to provide the citizens of Colorado with clear, impartial and timely resolution of appealed orders and judgments as provided by law.

The body was created by statute; accordingly, jurisdiction is limited to areas specified by statute, together with the inherent powers granted to all courts in the state. However, in cases of first impression, or where existing law is not dispositive, the Court of Appeals is a law-making court.

The Court of Appeals is generally the first court to hear appeals of judgments and orders in criminal, juvenile, civil, domestic relations and probate matters. In addition, the Court of Appeals has specific appellate jurisdiction over decisions originating from a number of state administrative boards and agencies, including the Industrial Claim Appeals Office. Its determination of an appeal is final unless the Colorado Supreme Court agrees to hear the matter.

Oral arguments are open to the public and you are always welcome to visit the court. For more information pertaining to the Colorado Court of Appeals, or to observe oral arguments, contact the Clerk of the Court at (303) 837-3785 or (800) 888-0001, ext. 785. The Court of Appeals is located in the Colorado Judicial Building at Two East 14th Ave., Denver, Colorado 80203.

General information about the court and links to published opinions, oral argument schedules, rules, forms and policies are available on-line at http://www.courts.state.co.us/coa/coaindex.htm.

Table 8

Cases Cases Fiscal Year Pending July 1 Cases Cases Pending June 30 1972-73 355 468 467 356 1973-74 356 444 441 359	Caseload of Court of Appeals for FY 1973 through FY 2009							
		Pending			Pending			
1974-75 359 858 625 592 1975-76 592 915 833 674 1976-77 674 1,128 918 884 1977-78 884 1,119 1,000 1,003 1978-79 1,003 1,214 1,119 1,098 1979-80 1,098 1,207 1,164 1,141 1980-81 1,139 1,285 1,213 1,211 1981-82 1,211 1,512 1,320 1,403 1982-83 1,403 1,453 1,381 1,475 1983-84 1,475 1,580 1,411 1,644 1984-85 1,644 1,631 1,396 1,879 1985-86 1,879 1,917 1,630 2,166 1986-87 2,166 1,930 1,602 2,494 1987-88 2,494 1,946 2,034 2,406 1988-89 2,406 2,012 2,193 2,225 1989-90	1972-73 1973-74 1974-75 1975-76 1976-77 1977-78 1978-79 1979-80 1980-81 1981-82 1982-83 1983-84 1984-85 1985-86 1986-87 1987-88 1988-89 1989-90 1990-91 1991-92 1992-93 1993-94 1994-95 1995-96 1996-97 1997-98 1998-99 1998-99 1999-00* 2000-01 2001-02 2002-03*	355 356 359 592 674 884 1,003 1,098 1,139 1,211 1,403 1,475 1,644 1,879 2,166 2,494 2,406 2,225 2,351 2,306 2,172 2,012 2,107 2,130 2,101 2,072 2,130 2,101 2,072 2,251 2,440 2,343 2,264 2,474	468 444 858 915 1,128 1,119 1,214 1,207 1,285 1,512 1,453 1,580 1,631 1,917 1,930 1,946 2,012 2,270 2,147 2,201 2,109 2,287 2,179 2,289 2,245 2,410 2,647 2,502 2,335 2,673 2,589	467 441 625 833 918 1,000 1,119 1,164 1,213 1,320 1,381 1,411 1,396 1,630 1,602 2,034 2,193 2,144 2,192 2,335 2,269 2,192 2,156 2,318 2,274 2,231 2,458 2,599 2,414 2,463 2,510	356 359 592 674 884 1,003 1,098 1,141 1,211 1,403 1,475 1,644 1,879 2,166 2,494 2,406 2,225 2,351 2,306 2,172 2,012 2,012 2,107 2,130 2,101 2,072 2,130 2,101 2,072 2,251 2,440 2,343 2,264 2,474 2,553			
2004-05* 2,600 2,766 2,542 2,824 2005-06 2,824 2,748 2,622 2,950 2006-07 2,950 2,548 2,810 2,688 2007-08 2,688 2,753 2,761 2,680 2008-09 2,680 2,809 2,994 2,495 *Terminated and pending case totals for FY 2000, and 2003-2005 have been amended to reflect a manual count of open cases.	2005-06 2006-07 2007-08 2008-09 *Terminated ar	2,824 2,950 2,688 2,680 and pending case	2,748 2,548 2,753 2,809 e totals for F	2,622 2,810 2,761 2,994 Y 2000, and 2003-	2,950 2,688 2,680 2,495 2005			

¹³

Distribution of Case Filings and Percent Change for FY 2008 and FY 2009							
Case Filings	FY 2008	FY 2009	% Change				
Criminal	1,176	1,231	4.7%				
Civil	1,182	1,106	-6.4%				
ICAO (1)	222	261	17.6%				
Other (juvenile, agency)	173	211	22.0%				
Total	2,753	2,809	2.0%				
(1) Industrial Claims App	eals Office						

ble 10	Distribution of Case Terminations and Percent Change for FY 2008 and FY 2009								
	Case Terminations	FY 2008	FY 2009	% Change					
	Published Opinions	234	269	15.0%					
	Unpublished Opinions	1,747	1,794	2.7%					
	Dismissed	773	925	19.7%					
	Transferred to Supreme Court	7	6	-14.3%					
	Total	2,761	2,994	8.4%					

Section III: District Court



DISTRICT COURT JUDGES

FIRST JUDICIAL DISTRICT

R. Brooke Jackson, Chief Judge Randall C. Arp Jack W. Berryhill Brian Boatright Margie L. Enquist Dennis Hall M.J. Menendez Christopher J. Munch Stephen M. Munsinger Philip J. McNulty Lily Oeffler Tamara Russell Jane A. Tidball

SECOND JUDICIAL DISTRICT Larry J. Naves, Chief Judge

Martin F. Egelhoff Shelley I. Gilman Christina M. Habas Norman D. Haglund Morris B. Hoffman William W. Hood Robert S. Hyatt Catherine A. Lemon John W. Madden, IV Anne Mansfield Michael A. Martinez Robert L. McGahey, Jr. R. Michael Mullins J. Stephen Phillips Sheila A. Rappaport Gloria A. Rivera William D. Robbins Herbert L. Stern, III Brian Whitney Edward D. Bronfin *

DENVER JUVENILE COURT

Karen Ashby, Presiding Judge Donna Jean Schmalberger **David Brett Woods**

DENVER PROBATE COURT

C. Jean Stewart, Presiding Judge

THIRD JUDICIAL DISTRICT

Claude W. Appel, Chief Judge Leslie J. Gerbracht

FOURTH JUDICIAL DISTRICT

Kirk S. Samelson. Chief Judge Theresa M. Cisneros Edward S. Colt Ronald G. Crowder Jan DuBois David A. Gilbert Deborah J. Grohs Barney luppa ' Thomas K. Kane James P. Kelly Thomas L. Kennedy Robert L. Lowrey Gilbert A. Martinéz G. David Miller **David Prince** Larry E. Schwartz Scott A. Sells (1) David L. Shakes Timothy Simmons Gregory R. Werner

FIFTH JUDICIAL DISTRICT

W. Terry Ruckriegle, Chief Judge Frederick W. Gannett Russell H. Granger R. Thomas Moorhead Karen A. Romeo (2)

SIXTH JUDICIAL DISTRICT

Gregory G. Lyman, Chief Judge David L. Dickinson Jeffrey R. Wilson

SEVENTH JUDICIAL DISTRICT

J. Steven Patrick, Chief Judge Charles R. Greenacre Jeff B. Herron James W. Schum

EIGHTH JUDICIAL DISTRICT

James H. Hiatt, Chief Judge Jolene C. Blair Terence Gilmore Cynthia M. Hartman Daniel J. Kaup Gregory M. Lammons * John D. Williams

NINTH JUDICIAL DISTRICT

James B. Boyd, Chief Judge Denise K. Lynch Gail H. Nichols 3 Daniel B. Petre

TENTH JUDICIAL DISTRICT

C. Dennis Maes. Chief Judge David W. Crockenberg Deborah R. Eyler (3) Thomas B. Flesher Jill S. Mattoon Victor I. Reyes Larry C. Schwartz *

ELEVENTH JUDICIAL DISTRICT Charles M. Barton , Chief Judge

Stephen A. Groome Julie G. Marshall David M. Thorson

TWELFTH JUDICIAL DISTRICT

O. John Kuenhold, Chief Judge Martin A. Gonzales * Pattie Swift

THIRTEENTH JUDICIAL DISTRICT

John Curtis Penny Jr., Chief Judge Kevin Hoyer Michael K. Singer Douglas R. Vannoy

FOURTEENTH JUDICIAL DISTRICT

Michael A. O'Hara III, Chief Judge Shelley A. Hill Mary C. Hoak

FIFTEENTH JUDICIAL DISTRICT

Stanley A. Brinkley, Chief Judge P. Douglas Tallman

SIXTEENTH JUDICIAL DISTRICT

M. Jon Kolomitz, Chief Judge Michael A. Schiferl

SEVENTEENTH JUDICIAL DISTRICT

C. Vincent Phelps, Jr., Chief Judge John T. Bryan C. Scott Crabtree Katherine R. Delgado Thomas R. Ensor F. Michael Goodbee (4) Chris Melonakis **Edward Moss** Patrick T. Murphy John E. Popovich, Jr. Jill-Ellyn Straus Francis C. Wasserman Mark D. Warner

EIGHTEENTH JUDICIAL DISTRICT
William B. Sylvester, Chief Judge Marilyn Leonard Antrim Angela R. Arkin Richard B. Caschette * Christopher C. Cross (5) Timothy L. Fasing J. Mark Hannen Jeffrey K. Holmes Nancy A. Hopf Kurt A. Horton (6) Paul A. King Charles M. Pratt Gerald J. Rafferty Robert H. Russell, II Carlos Armando Samour Jr. Michael Spear Valeria Spencer Elizabeth A. Weishaupl * John Wheeler Vincent R. White

NINETEENTH JUDICIAL DISTRICT

James F. Hartmann, Chief Judge Gilbert A. Gutierrez Julie Hoskins Marcelo A. Kopcow Daniel S. Maus Thomas J. Quammen * Elizabeth B. Strobel (7) Dinsmore Tuttle (8)

TWENTIETH JUDICIAL DISTRICT

Roxanne Bailin, Chief Judge Maria Berkenkotter Carol Glowinsky James C. Klein Dolores (D.D.) Mallard Lael E. Montgomery Morris W. Sandstead, Jr. Mary Gwyneth Whalen

TWENTY-FIRST JUDICIAL DISTRICT

David A. Bottger, Chief Judge Thomas M. Deister Brian J. Flynn Dick Gurley Valerie Jo Robinson

TWENTY-SECOND JUDICIAL DISTRICT

Sharon L. Hansen, Chief Judge Douglas S. Walker

- (1) Replaced Hon. Steven T. Pelican
- (2) Replaced Hon. David R. Lass
- (3) Replaced Hon. Rosalie Vigna (4) Replaced Hon. Harlan Brockman
- (5) Replaced Hon. Cheryl Post (6) Replaced Hon. Juanita L. Rice
- (7) Replaced Hon. Roger A. Klein (8) Replaced Hon. J. Robert Lowenbach
- New position authorized by HB07-1054

District Court

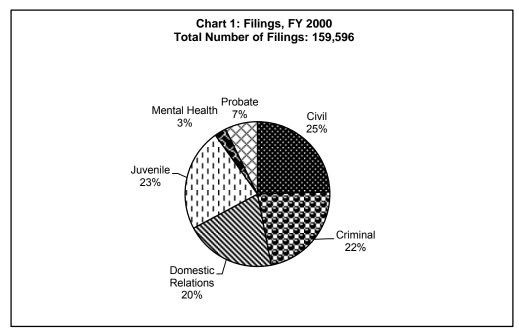
Colorado is sectioned into 22 Judicial Districts encompassing all 64 counties. Across the state, district boundaries are aligned with county lines – some districts include just one county, while others include as many as seven. Each district has at least one district court location. The Supreme Court Chief Justice appoints a Chief Judge for each district to serve as the Chief Judicial Officer. In addition, each district has at least one other district court judge who may preside in more than one district court within that judicial district, particularly in rural areas of the state. There were 164 district judges during FY 2009, including an additional 11 judges which were allocated by the state Legislature through HB07-1054.

District judges preside over felony criminal matters, civil claims in any amount, juvenile matters (including adoption, dependency and neglect matters, juvenile delinquency, and paternity actions), probate, mental health, divorce proceedings, and water cases. Additionally, district judges preside over jury trials, handle appeals from Colorado's municipal and county courts, and review decisions of administrative boards and agencies. District decisions may be appealed to the Colorado Court of Appeals and/or to the Colorado Supreme Court.

In Fiscal Year 2009 there were 188,537 case filings at the district court level (excluding water cases). Colorado's district courts were able to terminate 185,319 cases during that same 12-month period. During the past 10 years, district court filings have increased 18.13 percent, rising from 159,596 cases to the current level of filings, with the greatest area of increase occurring in civil filings.

Information specific to each of the 22 Judicial Districts, including contact information, is available at http://www.courts.state.co.us/district/districts.htm.

District Case Filings -- Proportion of Cases by Class Ten Year Comparison



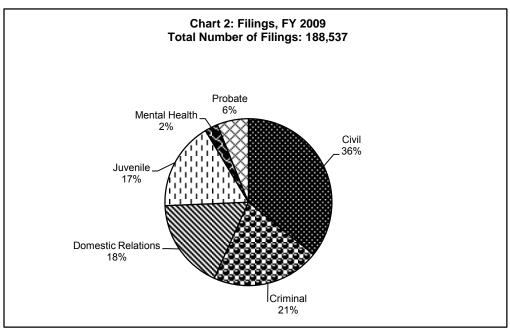


Table 11: District Court Filings, Terminations, and Percent Change: FY 2008, FY 2009

			Percent
Case Class	FY08	FY09	Change
Civil	64,199	67,480	5.11%
Criminal	40,494	39,464	-2.54%
Domestic Relations	33,025	33,190	0.50%
Juvenile	33,370	32,165	-3.61%
Mental Health	4,713	4,795	1.74%
Probate	11,551	11,443	-0.93%
Total	187,352	188,537	0.63%

			Percent
Case Class	FY08	FY09	Change
Civil	64,021	65,909	2.95%
Criminal	43,396	40,169	-7.44%
Domestic Relations	32,518	32,426	-0.28%
Juvenile	32,391	30,170	-6.86%
Mental Health	4,487	4,865	8.42%
Probate	12,574	11,780	-6.31%
Total	189,387	185,319	-2.15%

Table 12: District Court Caseload FY 2000 to FY 2009

Case Class	FY00	FY01	FY02	FY03	FY04	FY05	FY06	FY07	FY08	FY09
CIVIL										
New Cases Filed	39,161	37,235	41,349	43,976	51,846	55,465	60,546	64,603	61,499	67,480
Cases Terminated	38,783	36,817	41,277	43,000	50,777	54,912	59,146	65,029	64,021	65,909
CRIMINAL										
New Cases Filed	35,770	36,860	39,147	41,257	42,427	45,405	46,501	44,245	40,494	39,464
Cases Terminated	36,037	35,071	37,621	39,725	40,588	42,569	46,127	45,200	43,396	40,169
DOMESTIC RELATIONS										
New Cases Filed	32,318	31,068	32,166	31,771	30,826	31,064	32,481	32,230	33,025	33,190
Cases Terminated	33,146	31,468	33,719	32,282	31,510	31,197	32,316	31,933	32,518	32,426
JUVENILE										
New Cases Filed	36,601	34,481	35,691	36,362	36,078	34,851	33,709	32,500	33,370	32,165
Cases Terminated	40,434	35,910	35,409	35,902	35,561	33,546	32,960	30,993	32,391	30,170
MENTAL HEALTH										
New Cases Filed	4,141	4,216	4,229	4,330	4,528	5,021	4,653	4,459	4,713	4,795
Cases Terminated	4,544	4,290	4,194	4,405	4,308	4,782	4,679	4,626	4,487	4,865
PROBATE										
New Cases Filed	11,605	11,360	11,655	11,762	11,653	11,706	11,525	11,198	11,551	11,443
Cases Terminated	18,618	11,577	13,675	11,946	13,562	12,989	11,164	11,187	12,574	11,780
TOTAL										
New Cases Filed Cases Terminated	159,596 171,562	155,220 155,133	164,237 165,895	169,458 167,260	177,358 176,306	183,512 179,995	189,415 186,392	189,235 188,968	187,352 189,387	188,537 185,319

Table 13: District Court Filings, Terminations, and Percent Change: FY 2008, FY 2009

		Filings			Terminations	
			Percent			Percent
District	FY08	FY09	Change	FY08	FY09	Change
1	18,306	18,685	2.07%	18,481	18,501	0.11%
2	20,598	20,757	0.77%	21,451	20,667	-3.65%
2nd Juvenile	4,799	4,924	2.60%	4,232	4,874	15.17%
2nd Probate	2,815	2,797	-0.64%	2,858	2,789	-2.41%
3	1,275	1,184	-7.14%	1,235	1,227	-0.65%
4	23,781	24,416	2.67%	23,943	22,505	-6.01%
5	3,276	3,471	5.95%	3,385	3,364	-0.62%
6	2,272	2,329	2.51%	2,192	2,389	8.99%
7	3,137	3,677	17.21%	3,131	3,362	7.38%
8 9	9,703	9,575	-1.32%	10,201	9,551	-6.37%
9	2,635	2,875	9.11%	2,541	2,841	11.81%
10	7,898	7,305	-7.51%	7,980	8,306	4.09%
11	3,345	3,303	-1.26%	3,250	3,335	2.62%
12	2,362	2,206	-6.60%	2,305	2,173	-5.73%
13	3,087	3,048	-1.26%	3,274	3,128	-4.46%
14	2,059	2,111	2.53%	1,895	2,172	14.62%
15	799	743	-7.01%	756	744	-1.59%
16	1,248	1,362	9.13%	1,266	1,342	6.00%
17	19,033	18,408	-3.28%	18,979	18,220	-4.00%
18	28,059	28,249	0.68%	28,995	27,292	-5.87%
19	10,792	11,114	2.98%	11,000	10,839	-1.46%
20	9,110	9,077	-0.36%	9,046	8,955	-1.01%
21	5,981	5,860	-2.02%	6,039	5,745	-4.87%
22	982	1,061	8.04%	953	1,006	5.56%
State Total(a)	187,352	188,537	0.63%	189,388	185,319	-2.15%

⁽a) Totals do not include Water Court.

Table 14: District Court Filings and Terminations, FY 2009

	Court	Crin	ninal	Ci	vil	Domesti	c Relations	Juve	enile
District		Filings	Term.	Filings	Term.	Filings	Term.	Filings	Term.
1	Gilpin	89	86	124	120	25	26	16	14
	Jefferson	3,686	3,767	6,156	5,989	3,378	3,431	3,457	3,427
	Total	3,775	3,853	6,280	6,109	3,403	3,457	3,473	3,441
2	Denver	4,680	5,093	12,018	11,552	4,059	4,022	n/a	n/a
	Denver Juvenile	n/a	n/a	n/a	n/a	n/a	n/a	4,924	4,874
	Denver Probate	n/a	n/a	n/a	n/a	n/a	n/a	n/a	n/a
	Total	4,680	5,093	12,018	11,552	4,059	4,022	4,924	4,874
3	Huerfano	149	140	121	124	54	51	86	99
	Las Animas	207	262	177	182	168	141	123	137
	Total	356	402	298	306	222	192	209	236
4	El Paso	5,037	5,384	7,833	7,847	4,900	4,795	4,077	1,935
	Teller	143	138	361	355	125	112	123	108
	Total	5,180	5,522	8,194	8,202	5,025	4,907	4,200	2,043
5	Clear Creek	96	92	137	142	61	63	61	132
	Eagle	462	479	679	593	280	260	182	185
	Lake	107	104	78	76	70	63	33	41
	Summit	312	293	491	457	145	130	81	78
	Total	977	968	1,385	1,268	556	516	357	436
6	Archuleta	108	123	307	335	82	82	111	62
	La Plata	493	585	465	447	329	299	139	164
	San Juan	5	7	11	10	5	4	3	2
	Total	606	715	783	792	416	385	253	228
7	Delta	281	246	241	205	280	243	169	168
	Gunnison	123	127	202	162	94	84	49	66
	Hinsdale	2	1	9	9	4	1	3	1
	Montrose	401	358	353	293	345	374	363	347
	Ouray	29	28	76	48	30	24	11	9
	San Miguel	82	88	148	96	47	44	11	12
	Total	918	848	1,029	813	800	770	606	603
8	Jackson	1	9	10	8	5	2	7	8
	Larimer	1,901	1,811	2,746	2,794	1,704	1,694	2,309	2,314
	Total	1,902	1,820	2,756	2,802	1,709	1,696	2,316	2,322
9	Garfield	676	731	471	487	487	477	278	321
	Pitkin	111	72	267	177	91	79	36	20
	Rio Blanco	119	116	49	39	51	56	28	43
	Total	906	919	787	703	629	612	342	384
10	Pueblo	2,015	2,069	2,037	2,232	1,317	1,292	1,190	1,274
11	Chaffee	174	156	139	136	100	106	76	80
	Custer	32	32	49	43	13	11	15	15
	Fremont	401	456	551	528	364	380	482	483
	Park	109	119	360	367	75	70	63	86
	Total	716	763	1,099	1,074	552	567	636	664
	I								

Table 14: District Court Filings and Terminations, FY 2009

	Court	Mental	Health	Pro	bate	То	otal
District	Location	Filings	Term.	Filings	Term.	Filings	Term
1	Gilpin	6	6	12	12	272	264
•	Jefferson	461	422	1,275	1,201	18,413	18,237
	Total	467	428	1,287	1,213	18,685	18,501
				-,	.,	,	,
2	Denver	n/a	n/a	n/a	n/a	20,757	20,667
	Denver Juvenile	n/a	n/a	n/a	n/a	4,924	4,874
	Denver Probate	1,053	1,086	1,744	1,703	2,797	2,789
	Total	1,053	1,086	1,744	1,703	28,478	28,330
3	Huerfano	0	3	40	40	450	457
	Las Animas	9	6	50	42	734	770
	Total	9	9	90	82	1,184	1,227
	El Doco	470	404	4 200	4.007	00.047	04 740
4	El Paso	472 5	494 4	1,298 42	1,287 46	23,617	21,742
	Teller <i>Total</i>	5 477	4 498	42 1,340	46 1,333	799 24,416	763 22,505
	IOlai	4//	490	1,340	1,333	24,410	22,303
5	Clear Creek	2	2	26	22	383	453
•	Eagle	3	3	89	89	1,695	1,609
	Lake	4	5	29	24	321	313
	Summit	5	3	38	28	1,072	989
	Total	14	13	182	163	3,471	3,364
6	Archuleta	13	12	37	35	658	649
	La Plata	61	62	153	153	1,640	1,710
	San Juan	0	0	7	7	31	30
	Total	74	74	197	195	2,329	2,389
7	Delta	4	4	117	110	1,092	976
	Gunnison	5	7	28	40	501	486
	Hinsdale	0	0	4	4	22	16
	Montrose	6	5	128	135	1,596	1,512
	Ouray	0	0	15	9	161	118
	San Miguel	1	2	16	12	305	254
	Total	16	18	308	310	3,677	3,362
8	Jackson	0	0	13	9	36	36
	Larimer	316	322	563	572	9,539	9,515
	Total	316	322	576	581	9,575	9,551
9	Garfield	11	9	135	133	2,058	2,158
•	Pitkin	0	1	38	53	543	402
	Rio Blanco	0	0	27	27	274	281
	Total	11	10	200	213	2,875	2,841
						,	,-
10	Pueblo	286	293	460	1,146	7,305	8,306
11	Chaffee	5	5	63	52	557	535
	Custer	-	-	22	19	131	120
	Fremont	20	18	127	112	1,945	1,977
	Park	7	5	56	56	670	703
	Total	32	28	268	239	3,303	3,335

Table 14: District Court Filings and Terminations, FY 2009

	Court	Crin	ninal	Ci	vil	Domesti	c Relations	Juv	enile
District	Court Location	Filings	Term.	Filings	Term.	Filings	Term.	Filings	Term.
12	Alamosa	279	312	156	165	165	167	146	136
	Conejos	101	75	49	47	47	43	61	74
	Costilla	39	32	48	67	21	22	13	13
	Mineral	0	0	11	6	9	6	2	4
	Rio Grande	216	187	105	86	100	110	144	147
	Saguache	84	67	59	65	50	45	31	31
	Total	719	673	428	436	392	393	397	405
40	I/' 0	400	407	70	00	5 4	50	00	50
13	Kit Carson	109	107	78	86	51	59	36	52
	Logan	213	248	177	182	191	195	160	151
	Morgan	435	383	246	245	214	199	217	234
	Phillips	23	24	20	16	19	21	15	16
	Sedgwick	12	19	24	10	12	16	8	10
	Washington	54	47	44	43	29	24	33	33
	Yuma	59	77	67	63	41	44	49	51
	Total	905	905	656	645	557	558	518	547
14	Grand	159	183	412	389	79	79	50	50
	Moffat	235	232	108	104	134	132	110	108
	Routt	207	237	243	270	146	151	67	77
	Total	601	652	763	763	359	362	227	235
15	Baca	46	29	23	21	16	15	12	12
	Cheyenne	22	21	18	20	7	10	4	5
	Kiowa	6	7	12	6	9	5	4	4
	Prowers	147	171	73	77	96	102	102	104
	Total	221	228	126	124	128	132	122	125
	70147	22 /	220	120	124	720	102	122	120
16	Bent	56	46	51	48	53	58	52	46
	Crowley	84	64	61	61	34	38	31	40
	Otero	203	215	144	144	173	162	247	255
	Total	343	325	256	253	260	258	330	341
17	Adams	3,671	3,762	7,215	7,173	2,672	2,629	2,367	2,146
••	Broomfield	305	329	536	510	303	276	231	206
	Total	3,976	4,091	7,751	7,683	2,975	2,905	2,598	2,352
	70.07	0,070	1,001	7,707	7,000	2,070	2,000	2,000	2,002
18	Arapahoe	3,094	3,054	8,720	8,392	3,429	3,184	2,936	2,850
	Douglas	841	852	3,696	3,537	1,584	1,491	851	1,050
	Elbert	77	69	388	389	133	103	86	88
	Lincoln	65	61	70	80	31	35	56	59
	Total	4,077	4,036	12,874	12,398	5,177	4,813	3,929	4,047
19	Weld	2,489	2,273	3,742	3,699	1,601	1,573	2,628	2,632
	_								
20	Boulder	2,014	1,971	2,800	2,765	1,521	1,533	1,748	1,751
21	Mesa	1,821	1,814	1,200	1,075	1,284	1,257	987	1,043
22	Dolores	12	8	18	18	8	7	5	5
	Montezuma	255	221	200	197	240	219	170	182
	Total	267	229	218	215	248	226	175	187
	State Total	39,464	40,169	67,480	65,909	33,190	32,426	32,165	30,170

Table 14: District Court Filings and Terminations, FY 2009

	Court	Mental	Health	Pro	bate	То	otal
District	Location	Filings	Term.	Filings	Term.	Filings	Term
12	Alamosa	24	18	34	53	804	851
	Conejos	2	2	28	22	288	263
	Costilla	3	4	73	77	197	215
	Mineral	0	0	8	10	30	26
	Rio Grande	8	6	56	52	629	588
	Saguache	3	2	31	20	258	230
	Total	40	32	230	234	2,206	2,173
13	Kit Carson	19	21	31	34	324	359
	Logan	76	78	70	70	887	924
	Morgan	32	32	81	113	1,225	1,206
	Phillips	3	7	20	20	100	104
	Sedgwick	2	2	4	4	62	61
	Washington	1	1	28	29	189	177
	Yuma	8	9	37	53	261	297
	Total	141	150	271	323	3,048	3,128
						9,010	0,120
14	Grand	1	1	36	36	737	738
	Moffat	2	2	55	49	644	627
	Routt	1	1	66	71	730	807
	Total	4	4	157	156	2,111	2,172
15	Baca	4	2	44	48	145	127
10	Cheyenne	3	4	17	17	71	77
	Kiowa	1	1	26	6	58	29
	Prowers	7	6	44	51	469	511
	Total	15	13	131	122	743	744
	70147	10	73	151	122	743	744
16	Bent	9	9	33	32	254	239
	Crowley	2	2	18	26	230	231
	Otero	31	25	80	71	878	872
	Total	42	36	131	129	1,362	1,342
17	Adams	393	479	599	599	16,917	16,788
	Broomfield	28	21	88	90	1,491	1,432
	Total	421	500	687	689	18,408	18,220
40		540	475	4.40=	070	40.000	40.000
18	Arapahoe	512	475	1,137	978	19,828	18,933
	Douglas	142	145	314	321	7,428	7,396
	Elbert	7	6	48	44	739	699
	Lincoln	6	5	26	24	254	264
	Total	667	631	1,525	1,367	28,249	27,292
19	Weld	159	166	495	496	11,114	10,839
20	Boulder	381	383	613	552	9,077	8,955
21	Mesa	159	160	409	396	5,860	5,745
22	Dolores	0	0	15	15	58	53
	Montezuma	11	11	127	123	1,003	953
	Total	11	11	142	138	1,061	1,006
	State Total	4,795	4,865	11,443	11,780	188,537	185,319

Table 15a: Court and Jury Trials for District Court, FY 2009

		Crin	ninal	Ci	vil	Juve	enile	Total	
	Court	Court	Jury	Court	Jury	Court	Jury	Court	Jury
District	Location	Trials	Trials	Trials	Trials	Trials	Trials	Trials	Trials
1	Gilpin	0	4	3	0	0	0	3	4
	Jefferson	1	127	41	24	22	2	64	153
	Total	1	131	44	24	22	2	67	157
2	Denver	2	116	55	70	0	0	57	186
	Denver Juvenile	0	0	0	0	51	8	51	8
	Total	2	116	55	70	51	8	108	194
3	Huerfano	0	0	3	0	1	0	4	0
	Las Animas	0	2	2	2	0	2	2	6
	Total	0	2	5	2	1	2	6	6
4	El Paso	4	92	24	50	18	0	46	142
	Teller	0	0	0	0	1	0	1	0
	Total	4	92	24	50	19	0	47	142
5	Clear Creek		3	0	0	0	0	0	3
	Eagle	0	4	12	4	2	0	14	8
	Lake	0	1	0	1	0	0	0	2
	Summit	0	8	1	5	1	0	2	13
	Total	0	16	13	10	3	0	16	26
			_	_			_		
6	Archuleta		3	2	0	1	0	4	3
	La Plata	0	6	4	2	0	0	4	8
	San Juan	0	0	0	0	0	0	0	0
	Total	1	9	6	2	1	0	8	11
7	Delta	0	8	4	1	1	1	5	10
•	Gunnison	0	2	1	1	2	0	3	3
	Hinsdale	0	0	0	0	0	0	0	0
	Montrose	0	1	5	1	2	0	7	2
	Ouray	0	1	0	0	0	0	0	1
	San Miguel		0	1	1	0	Ö	1	1
	Total	0	12	11	4	5	1	16	17
					•		-		
8	Jackson	0	1	0	0	0	0	0	1
	Larimer	1	33	26	14	6	0	33	47
	Total	1	34	26	14	6	0	33	48
9	Garfield	0	9	6	0	1	1	7	10
	Pitkin	0	0	4	2	0	0	4	2
	Rio Blanco		0	1	0	0	0	1	0
	Total	0	9	11	2	1	1	12	12
10	Pueblo	1	35	17	8	0	0	18	43
44	Ol- eff		0	4	0	^	0	4	•
11	Chaffee	0	0	1	0	0	0	1	0
	Custer Fremont	0 0	1	0	0 2	0	0	0	1
			10	0		5	0	5 4	12
	Park <i>Total</i>	0 <i>0</i>	2 13	3 <i>4</i>	1 3	1 6	0 <i>0</i>	4 10	3 16
	iotai	0	13	4	3	O	U	10	10
		I							

Table 15a: Court and Jury Trials for District Court, FY 2009

•			ninal		vil		enile		tal
District	Court	Court Trials	Jury	Court	Jury	Court	Jury	Court Trials	Jury
	Location		Trials	Trials	Trials	Trials	Trials		Trials
12	Alamosa	0	1	3	2	2	0	5	3
	Conejos	0	1	0	0	0	0	0	1
	Costilla	0	1	2	0	0	0	2	1
	Mineral	0	0	0	0	0	0	0	0
	Rio Grande	0	0	0	0	0	0	0	0
	Saguache	0	1	1	0	0	0	1	1
	Total	0	4	6	2	2	0	8	6
13	Kit Carson	0	0	1	0	1	1	2	1
	Logan	0	7	3	2	0	0	3	9
	Morgan	0	10	4	0	6	0	10	10
	Phillips	0	0	0	0	0	0	0	0
	Sedgwick	0	1	1	0	0	0	1	1
	Washington	0	0	1	0	1	0	2	0
	Yuma	0	2	1	0	0	0	1	2
	Total	o	20	11	2	8	1	19	23
14	Grand	0	6	4	2	1	0	5	8
• •	Moffat	0	7	3	0	2	0	5	7
	Routt	0	3	2	1	0	0	2	4
	Total	0	16	9	3	3	0	12	19
	IOIAI	U	70	9	3	3	U	12	19
15	Baca	0	0	0	0	0	0	0	0
	Cheyenne	0	1	0	0	0	0	0	1
	Kiowa	0	0	0	0	0	0	0	0
	Prowers	0	1	0	0	0	0	0	1
	Total	0	2	0	0	0	0	0	2
16	Bent	0	0	0	0	0	0	0	0
	Crowley	0	0	0	0	0	0	0	0
	Otero	0	0	1	0	1	Ö	2	0
	Total	0	0	1	0	1	Ö	2	o
17	Adams	5	132	17	22	10	2	32	156
.,	Broomfield	0	7	3	0	10	0	4	7
	Total	5	139	20	22	11	2	36	163
18	Aronahaa	3	79	34	27	33	3	70	109
10	Arapahoe	1	79 21	15	13	2	0	70 18	34
	Douglas	0		7		2			
	Elbert		1 5	0	1	0	0	9	2
	Lincoln <i>Total</i>	1 5	5 106	56	0 <i>4</i> 1	37	1 <i>4</i>	1 98	6 151
19	Weld	2	65	25	9	39	3	66	77
20	D lali	_			22	4	4	40	50
20	Boulder	2	28	6	23	4	1	12	52
21	Mesa	2	78	15	4	2	2	19	84
22	Dolores	0	0	0	0	0	0	0	0
	Montezuma	0	3	1	2	3	0	4	5
	Total	0	3	1	2	3	0	4	5
	State Total	26	930	366	297	225	27	617	1,254

Data for Table 15 in probate (PR) and mental health (MH) cases was not included in the FY 2007 Annual Statistical Report while the Judicial Department refines data reporting in these areas. Beginning with the FY 2008 Annual Report, hearing data will be reported for PR and MH cases.

Table 15b: Domestic Relations Hearings, FY 2009

District	Court Location	Permanent Orders Hearings	Legal Separation Hearings	Invalidity of Marriage Hearings	Total
1	Gilpin	16	0	0	16
	Jefferson	1,937	36	22	1,995
	Total	1,953	36	22	2,011
2	Denver	1,130	17	19	1,166
3	Huerfano	13	0	1	14
	Las Animas	46	0	1	47
	Total	59	0	2	61
4	El Paso	1,737	21	48	1,806
	Teller	37	0	0	37
	Total	1,774	21	48	1,843
5	Clear Creek	23	0	0	23
	Eagle	73	0	2	75
	Lake	20	0	0	20
	Summit	29	0	0	29
	Total	145	0	2	147
6	Archuleta	5	0	0	5
Ü	La Plata	64	0	0	64
	San Juan	2	0	0	2
	Total	71	0	0	71
	70.07	, ,	Ü	Ü	• •
7	Delta	73	0	1	74
	Gunnison	16	0	0	16
	Hinsdale	0	0	0	0
	Montrose	110	1	3	114
	Ouray	4	0	0	4
	San Miguel	13	0	0	13
	Total	216	1	4	221
8	Jackson	2	0	0	2
Ū	Larimer	481	3	2	486
	Total	483	3	2	488
9	Garfield		2	2	223
	Pitkin	30	0	0	30
	Rio Blanco	15	0	0	15
	Total	264	2	2	268
10	Pueblo	552	5	8	565
11	Chaffee	39	1	1	41
	Custer	5	0	0	5
	Fremont	148	0	1	149
	Park	24	1	0	25
	Total	216	2	2	220

Table 15b: Domestic Relations Hearings, FY 2009

		Permanent	Legal	Invalidity of	
	Court	Orders	Separation	Marriage	
District	Location	Hearings	Hearings	Hearings	Total
12	Alamosa	90	1	0	91
	Conejos	20	0	0	20
	Costilla	9	0	0	9
	Mineral Rio Grande	4	0	0	4
	Saguache		0 0	0 1	58 24
	Total	204	1	1	24 206
	70.07	204	,	,	200
13	Kit Carson	18	0	0	18
	Logan	52	1	4	57
	Morgan	51	0	2	53
	Phillips	12	0	1	13
	Sedgwick	4	0	0	4
	Washington	9	0	0	9
	Yuma	17	0	0	17
	Total	163	1	7	171
14	Grand	16	1	1	18
	Moffat	43	0	1	44
	Routt	52	0	2	54
	Total	111	1	4	116
45	D	_	4	4	-
15	Baca	5 5	1 0	1 0	7 5
	Cheyenne Kiowa	3	0	0	3
	Prowers	36	0	0	36
	Total	49	1	1	51
16	Bent	17	0	0	17
	Crowley	8	0	0	8
	Otero	48	0	3	51
	Total	73	0	3	76
17	Adams	864	17	16	897
	Broomfield	91	2	0	93
	Total	955	19	16	990
18	Arapahoe	1,107	3	12	1,122
	Douglas	552	1	8	561
	Elbert	40	0	1	41
	Lincoln	10	1	0	11
	Total	1,709	5	21	1,735
19	Weld	556	5	3	564
13	Weid	330	J	3	304
20	Boulder	467	1	1	469
21	Mesa	415	12	4	431
22	Dolores	4	0	0	4
- -	Montezuma	85	1	0	86
	Total	89	1	0	90
	State Total	11,654	134	172	11,960

Table15c: Mental Health Hearings, FY 2009

District	Court Location	Involuntary Commitment of Alcohol Treatment	Long Term Certification Hearing	Short Term Certification Hearing	Total
1	Gilpin	0	0	0	0
	Jefferson	0	0	0	0
	Total	0	0	0	0
	70.0.	Ŭ	Ü	Ŭ	•
2	Denver	6	55	3	64
3	Huerfano	0	0	0	0
3		_			
	Las Animas	0	0	0	0
	Total	0	0	0	0
4	El Paso	14	1	1	16
	Teller	0	0	0	0
	Total	14	1	1	16
5	Clear Creek	0	0	0	0
	Eagle	0	0	0	0
	Lake	0	0	0	0
	Summit	0	0	0	0
	Total	0	0	0	0
	i Otai	U	U	U	U
6	Archuleta	0	0	0	0
Ü	La Plata		1	1	2
		_			
	San Juan	0	0	0	0
	Total	0	1	1	2
-	Dalta	0	0	0	•
7	Delta	0	0	0	0
	Gunnison	0	0	0	0
	Hinsdale	0	0	0	0
	Montrose	0	0	0	0
	Ouray	0	0	0	0
	San Miguel	0	0	0	0
	Total	0	0	0	0
8	Jackson	0	0	0	0
	Larimer	2	1	1	4
	Total	2	1	1	4
9	Garfield	0	0	0	0
	Pitkin	0	0	0	0
	Rio Blanco	0	0	0	0
	Total	o	0	0	o
	Total	Ü	O	O	U
10	Pueblo	0	3	3	6
11	Chaffee	0	0	0	0
••	Custer	0	0	0	
					0
	Fremont	0	0	0	0
	Park	0	0	0	0
	Total	0	0	0	0

Table15c: Mental Health Hearings, FY 2009

District	Court Location	Involuntary Commitment of Alcohol Treatment	Long Term Certification Hearing	Short Term Certification Hearing	Total
12					
12	Alamosa		1 0	0 0	2 0
	Conejos				
	Costilla Mineral	0	0 0	0 0	0 0
		_	0	0	
	Rio Grande		0	0	0 0
	Saguache				
	Total	1	1	0	2
13	Kit Carson	0	0	0	0
13	Logan	0	0	0	0
	Morgan	0	0	0	0
	Phillips	0	0	0	0
	Sedgwick	-	0	0	0
	Washington		0	0	0
	Yuma	0	0	0	0
	Total		0	0	o
	70147	Ü	Ü	Ü	•
14	Grand	0	0	0	0
	Moffat	0	0	0	0
	Routt	0	0	0	0
	Total	0	0	0	0
15	Baca		0	0	1
	Cheyenne		0	0	0
	Kiowa	0	0	0	0
	Prowers	0	0	0	0
	Total	1	0	0	1
16	Bent	1	0	0	1
	Crowley		0	0	0
	Otero		0	0	1
	Total		0	0	2
17	Adams	1	4	4	9
	Broomfield	-	0	0	0
	Total	1	4	4	9
18	Arapahoe	1	3	3	7
	Douglas		0	0	0
	Elbert		0	0	0
	Lincoln		0	0	0
	Total	1	3	3	7
19	Weld	3	0	0	3
20	Boulder	0	0	0	0
20	Douidei		J	J	3
21	Mesa	2	2	2	6
22	Dolores	0	0	0	0
	Montezuma	0	0	0	0
	Total		0	0	0
	State Total	33	71	18	122

Table 15d: Probate Hearings, FY 2009

		Conservatorship/	Conservatorship	Contested	Guardianship	Formal Probate of Will	Trust	
District	Court Location	Guardian Hearing	Hearing	Will Hearing	Hearing	Hearing	Hearing	Total
1	Gilpin	0	1	0	0	0	0	1
	Jefferson	32	56	0	109	8	0	205
	Total	32	57	0	109	8	0	206
2	Denver Probate	81	49	3	226	12	5	376
3	Huerfano	1	1	0	2	0	0	4
	Las Animas	0	1	0	4	1	0	6
	Total	1	2	0	6	1	0	10
4	El Paso	41	165	1	256	42	6	511
	Teller	3	1	0	1	1	0	6
	Total	44	166	1	257	43	6	517
5	Clear Creek	1	0	0	2	0	0	3
	Eagle	4	2	0	4	0	0	10
	Lake	1	0	0	0	2	0	3
	Summit	0	0	0	3	0	0	3
	Total	6	2	0	9	2	0	19
6	Archuleta	4	1	0	3	0	0	8
	La Plata	5	9	0	6	2	0	22
	San Juan	0	0	0	0	0	0	0
	Total	9	10	0	9	2	0	30
7	Delta	0	2	0	7	0	0	9
	Gunnison	2	2	0	2	1	0	7
	Hinsdale	0	0	0	0	0	0	0
	Montrose	4	8	0	5	10	4	31
	Ouray	0	5	0	0	1	0	6
	San Miguel		0	0	0	2	0	2
	Total	6	17	0	14	14	4	55
8	Jackson		0	0	0	0	0	1
	Larimer	13	16	0	39	0	0	68
	Total	14	16	0	39	0	0	69
9	Garfield	3	5	0	6	1	0	15
	Pitkin	0	0	0	1	0	2	3
	Rio Blanco		0	0	0	0	0	0
	Total	3	5	0	7	1	2	18
10	Pueblo	15	21	8	62	10	2	118
11	Chaffee	4	1	0	4	1	0	10
	Custer	0	0	0	1	1	0	2
	Fremont	0	2	0	6	0	0	8
	Park	1	1	0	1	0	0	3
	Total	5	4	0	12	2	0	23

Table 15d: Probate Hearings, FY 2009

						Formal Probate of		
District	Court Location	Conservatorship/ Guardian Hearing	Conservatorship Hearing	Contested Will Hearing	Guardianship Hearing	Will Hearing	Trust Hearing	Total
12	Alamosa	0	2	0	4	1	0	7
	Conejos	2	2	0	1	0	0	5
	Costilla		0	1	0	3	0	4
	Mineral		0	0	0	0	0	0
	Rio Grande		2	1	1	0	0	4
	Saguache		4	0	2	0	0	6
	Total		10	2	8	4	0	26
	70147		70	_	O	7	Ü	20
13	Kit Carson	0	0	0	1	0	0	1
	Logan		3	0	3	0	0	6
	Morgan		2	0	1	0	0	5
	Phillips		0	0	0	0	0	0
	Sedgwick		2	0	0	0	0	2
	Washington		0	0	0	0	0	1
	Yuma	0	0	0	0	0	0	0
	Total	3	7	0	5	0	0	15
14	Grand	0	0	0	2	0	0	2
• •	Moffat	4	0	0	1	0	0	5
	Routt		2	0	2	2	0	9
	Total	7	2	0	5	2	0	16
			_	v	· ·	_	ŭ	
15	Baca	0	0	0	1	1	0	2
	Cheyenne	0	1	0	0	0	0	1
	Kiowa	0	0	0	0	0	0	0
	Prowers	0	1	0	6	1	0	8
	Total	0	2	0	7	2	0	11
16	Bent	0	2	0	7	0	0	9
	Crowley		4	0	5	0	0	9
	Otero	2	1	0	16	2	0	21
	Total	2	7	0	28	2	0	39
		_	•	-		_	-	
17	Adams	31	45	0	74	6	0	156
	Broomfield		6	0	5	0	0	22
	Total	42	51	0	79	6	0	178
18	Arapahoe	22	34	0	141	1	0	198
	Douglas		30	0	31	0	0	71
	Elbert		1	0	7	0	0	10
	Lincoln		1	0	0	0	0	1
	Total	34	66	0	179	1	0	280
19	Weld	8	28	1	45	0	0	82
20	Boulder	16	29	0	39	0	0	84
21	Mesa	20	19	0	23	2	0	64
22	Dolores	0	0	0	1	0	0	1
	Montezuma	10	11	1	15	2	0	39
	Total	10	11	1	16	2	0	40
	State Total	360	581	16	1,184	115	19	2,276

Table 16: District Court Civil Filings by Type, FY 2009

			County Court	Confirm		County Court or		
District	Court Location	Breach of Warranty	Counter Claim	Arbitration Award	Condemnation	Municipal Appeal	Breach of Contract	Determination of Interests
1	Gilpin	0	0	0	0	4	5	0
	Jefferson		1	24	11	46	626	7
	Total	6	1	24	11	50	631	7
2	Denver	14	28	62	3	115	816	3
3	Huerfano	0	0	0	3	0	6	0
	Las Animas		0	0	0	1	9	0
	Total	0	0	0	3	1	15	0
4	El Paso		16	28	6	64	452	4
	Teller		1	0	0	6	15	0
	Total	5	17	28	6	70	467	4
5	Clear Creek	0	0	0	2	0	8	0
	Eagle		2	0	0	3	58	Ö
	Lake		0	Ö	0	1	6	Ö
	Summit		0	1	1	2	46	0
	Total		2	1	3	6	118	Ö
	, ota,	_	_	•	· ·	Ü	7.10	v
6	Archuleta	11	3	0	1	4	0	0
	La Plata	0	2	3	1	5	37	1
	San Juan	0	0	0	0	0	1	0
	Total	11	5	3	2	9	38	1
7	Delta	0	0	0	1	4	16	1
•	Gunnison		0	0	0	4	12	0
	Hinsdale		0	0	0	0	0	1
	Montrose		2	1	1	3	29	Ö
	Ouray		0	Ö	1	0	4	0
	San Miguel		2	0	0	8	18	Ö
	Total		4	1	3	19	79	2
8	Jackson		0	0	0	2	0	0
	Larimer		0	15	4	38	287	3
	Total	6	0	15	4	40	287	3
9	Garfield	2	2	4	2	11	58	1
· ·	Pitkin	0	2	Ö	1	2	65	1
	Rio Blanco		0	Ö	0	1	7	1
	Total		4	4	3	14	130	3
		_			-			-
10	Pueblo	1	5	3	3	13	96	0
11	Chaffee	0	1	1	0	3	7	0
	Custer		0	0	0	1	2	0
	Fremont		0	2	0	7	26	1
	Park	0	0	1	1	0	16	0
	Total	0	1	4	1	11	51	1

Table 16: District Court Civil Filings by Type, FY 2009

District Court Declaratory Distrain Foreclosure District Coation Distrain Coher Than Chief Than Detainer District Declared Dec									
District Court Dudgment Warrant Court Cour					Foreclosure	Forcible		Goods Sold	
1 Gilpin 3	District				Other Than	Entry and		and	Injunctive Relief
Jefferson 37 120 70 110 38 31 31 31 31 32 38 31 31 31 31 31 31 31									
Total 40 121 71 110 38 31 31	•								
2 Denver 106 689 83 144 135 114 118									
3 Huerfano 2 0 6 1 1 1 1 1 1 1 1 1									
Las Animas 1	2	Denver	106	689	83	144	135	114	118
Las Animas 1	3	Huerfano	2	0	6	1	1	1	1
Teller		Las Animas		4		0	0	3	1
Teller		Total	3	4	13	1	1	4	2
Total 39	4	El Paso	35	234	104	81	68	34	37
5 Clear Creek 0 1 3 3 3 0 1 Eagle Lake 14 9 94 14 11 5 9 Lake 1 1 2 0 1 0 4 Summit Total 7 6 57 8 6 4 2 Total 22 17 156 25 21 9 16 6 Archuleta La Plata 3 5 87 1 2 0 2 La Plata Flata 7 8 8 1 14 0 3 San Juan San Juan Florida 2 0 0 0 0 0 0 0 7 Detta San Juan Florida 5 3 4 1 3 0 3 8 Gunnison Hinsdale Moltose 0 0 0 0 0 0 0 0 Worthorese Dam Miguel Florida 2 1 4 3		Teller	4	7	2	0	6	1	4
Eagle		Total	39	241	106	81	74	35	41
Eagle Lake	5	Clear Creek	0	1	3	3	3	0	1
Summit 7		Eagle	14	9	94	14	11	5	9
Total 22		Lake	1	1	2	0	1	0	4
6		Summit	7	6	57	8	6	4	2
La Plata 7		Total	22	17	156	25	21	9	16
San Juan 70tal 12	6	Archuleta	3	5	87	1	2	0	
Total 12 13 95 2 16 0 5 7 Delta 5 3 4 1 3 0 3 Gunnison 1 2 18 1 2 1 0 Hinsdale 0 0 0 0 0 0 0 0 Montrose 2 10 4 3 5 1 4 Ouray 2 1 4 0 2 1 2 San Miguel 2 0 10 2 3 0 2 Total 12 16 40 7 15 3 11 8 Jackson 1 0 0 0 0 0 0 Larimer 17 43 31 36 24 15 15 9 Garfield 6 7 7 8 8 0 12					8	1		0	
7									
Gunnison Hinsdale 0		Total	12	13	95	2	16	0	5
Hinsdale	7	Delta	5	3	4	1	3	0	3
Montrose		Gunnison	1		18	1		1	0
Ouray San Miguel Total 2 1 4 0 2 1 2 Total 12 16 40 7 15 3 11 8 Jackson 1 0 0 0 0 0 0 Larimer 17 43 31 36 24 15 15 7 70al 8 8 0 12 9 Garfield 6 7 7 8 8 0 12 Pitkin Rio Blanco 11 0 0 0 0 5 0 1 Rio Blanco 7 10al 21 10 20 14 23 2 18 10 Pueblo 9 78 23 11 7 8 6 11 Chaffee 2 0 1 2 4 0 0 Custer 3 1 1 1 1 1 1 1 1 1 1 0 1 1 3 2 2 4 0 0 1 1 3 3 2 1 1 1 1 1 1 1 1 <td< th=""><th></th><th>Hinsdale</th><th>0</th><th>0</th><th>0</th><th>0</th><th>0</th><th>0</th><th>0</th></td<>		Hinsdale	0	0	0	0	0	0	0
San Miguel 2		Montrose		10	4	3		1	
Total 12 16 40 7 15 3 11									
8 Jackson 1 0 0 0 0 0 0 Larimer Total 17 43 31 36 24 15 15 9 Garfield Pitkin Rio Blanco Total 6 7 7 8 8 0 12 Pitkin Rio Blanco Total 1 0 0 0 5 0 1 Total 21 10 20 14 23 2 18 10 Pueblo 9 78 23 11 7 8 6 11 Chaffee Custer 3 1 1 1 1 1 0 0 Fremont Park 3 1 8 3 1 0 1									
Larimer 17 43 31 36 24 15 15 Total 18 43 31 36 24 15 15 9 Garfield 6 7 7 8 8 8 0 12 Pitkin 14 3 13 6 10 2 5 Rio Blanco 1 0 0 0 5 0 1 Total 21 10 20 14 23 2 18 10 Pueblo 9 78 23 11 7 8 6 11 Chaffee 2 0 1 2 4 0 0 Custer 3 1 1 1 1 1 0 1 Fremont 10 11 7 0 1 3 2 Park 3 1 8 3 1 0 1		Total	12	16	40	7	15	3	11
Total 18 43 31 36 24 15 15 9	8	Jackson		0			0		
9 Garfield Pitkin Pitkin Rio Blanco 6 7 7 8 8 0 12 Rio Blanco Total 1 0 0 0 5 0 1 Total 21 10 20 14 23 2 18 10 Pueblo 9 78 23 11 7 8 6 11 Chaffee Custer 3 1 1 1 1 0 0 Custer Fremont Park 3 1 8 3 1 0 1									
Pitkin Rio Blanco 14 3 13 6 10 2 5 Total 1 0 0 0 5 0 1 10 Pueblo 9 78 23 11 7 8 6 11 Chaffee 2 0 1 2 4 0 0 Custer 3 1 1 1 1 0 1 Fremont 10 11 7 0 1 3 2 Park 3 1 8 3 1 0 1		Total	18	43	31	36	24	15	15
Rio Blanco 1	9					8			12
Total 21 10 20 14 23 2 18 10 Pueblo 9 78 23 11 7 8 6 11 Chaffee 2 0 1 2 4 0 0 Custer 3 1 1 1 1 0 1 Fremont 10 11 7 0 1 3 2 Park 3 1 8 3 1 0 1									
10 Pueblo 9 78 23 11 7 8 6 11 Chaffee 2 0 1 2 4 0 0 Custer 3 1 1 1 1 0 1 Fremont 10 11 7 0 1 3 2 Park 3 1 8 3 1 0 1									
11 Chaffee 2 0 1 2 4 0 0 Custer 3 1 1 1 1 0 1 Fremont 10 11 7 0 1 3 2 Park 3 1 8 3 1 0 1		Total	21	10	20	14	23	2	18
Custer 3 1 1 1 1 0 1 Fremont Park 10 11 7 0 1 3 2 Park 3 1 8 3 1 0 1	10	Pueblo	9	78	23	11	7	8	6
Fremont 10 11 7 0 1 3 2 Park 3 1 8 3 1 0 1	11			0	1	2	4	0	
Park 3 1 8 3 1 0 1									
Total 18 13 17 6 7 3 4									
u		Total	18	13	17	6	7	3	4

Table 16: District Court Civil Filings by Type, FY 2009

District	Court Location	Lien	Landlord- Tenant	Mechanics Lien	Malpractice	Money	Motion to Approve Transfer of Structured Settlement	Name Change
1	Gilpin	0	0	2	0	12	0	0
-	Jefferson	2	8	44	18	496	21	0
	Total	2	8	<i>4</i> 6	18	508	21	Ö
	rotar	_	O	40	70	000	21	U
2	Denver	1	30	89	81	768	41	26
3	Huerfano	0	0	1	0	7	0	1
-	Las Animas	0	0	1	0	18	0	3
	Total	Ö	Ö	2	o	25	o O	4
	l Olai	U	U	2	U	20	U	7
	El Dana	7	0	50	20	740	07	4
4	El Paso	7	8	53	32	712	27	1
	Teller	0	0	2	0	17	0	0
	Total	7	8	55	32	729	27	1
5	Clear Creek	1	0	1	0	9	1	0
	Eagle	0	1	27	5	50	0	0
	Lake	0	0	4	0	4	0	0
	Summit	1	0	9	1	33	0	0
	Total	2	1	41	6	96	1	Ö
	rotar	2	,	71	Ü	30	,	Ü
6	Archuleta	0	1	2	0	21	0	0
	La Plata	0	0	7	0	54	2	6
	San Juan	0	0	0	0	0	0	0
	Total	0	1	9	0	75	2	6
	TOTAL	U	1	9	U	75	2	O
7	Delta	0	0	2	0	28	0	4
	Gunnison	0	1	9	1	23	2	0
	Hinsdale	0	0	Ö	0	0	0	0
	Montrose	0	0	6	3	42	1	4
						8	0	0
	Ouray	0	0	8	0			
	San Miguel	0	2	6	1	12	1	0
	Total	0	3	31	5	113	4	8
8	Jackson	0	0	0	0	2	0	0
Ū	Larimer	1	1	18	12	155	10	26
	Total	1	1	18	12	157	10	26
9	Garfield	1	1	16	2	55	1	6
•	Pitkin	5	2	20	0	26	0	0
	Rio Blanco	0	0	0	Ö	2	1	Ö
			3		2	83	2	6
	Total	6	3	36	2	83	2	O
10	Pueblo	1	0	9	7	181	7	12
11	Chaffee	0	0	3	2	18	0	0
	Custer	0	0	Ö	0	6	0	Ö
	Fremont	0	0	1	1	57	1	1
	Park	0	0			24		0
				1	0		1	
	Total	0	0	5	3	105	2	1

Table 16: District Court Civil Filings by Type, FY 2009

District	Court Location	Negligence	Note	Other	Petition to Seal Criminal Conviction	Prohibition	Property Damage	Public Nuisance
1	Gilpin	2	0	7	0	0	0	0
	Jefferson	51	107	135	0	0	5	54
	Total	53	107	142	0	0	5	54
2	Denver	121	285	317	0	0	13	95
3	Huerfano	2	0	8	0	0	2	1
•	Las Animas		1	7	0	Ö	2	0
	Total		1	15	o	Ö	4	1
	70147	Ŭ	,	70	Ü	Ü	,	,
4	El Paso	54	52	168	0	0	3	85
•	Teller		2	13	0	0	0	0
	Total	-	54	181	Ö	Ö	3	85
	IOlai	39	54	101	U	U	3	00
5	Clear Creek	1	0	4	0	0	0	0
3	Eagle		6	14	0	0	2	0
	Lake		0	3	0	0	0	0
	Summit		4	8	0	0	5	0
	Total	32	10	29	0	0	7	0
6	Archuleta	3	1	1	0	0	1	3
0				35			1	
	La Plata		13		0	0		1
	San Juan		0	0	0	0	0	0
	Total	25	14	36	0	0	2	4
7	Delta	4	0	6	0	0	0	1
•	Gunnison		1	7	0	0	1	Ö
	Hinsdale		0	0	0	0	0	0
	Montrose		3	10	0	0	0	0
			0			0		
	Ouray			1	0		0	0
	San Miguel		2	6	0	0	0	0
	Total	12	6	30	0	0	1	1
8	Jackson	0	0	1	0	0	0	0
0	Larimer		73	27	4	0	0	23
	Total	46	73	28	4	0	0	23
9	Garfield	21	2	13	0	0	2	0
3	Pitkin		2 2	7	0	0	4	0
	Rio Blanco		0	1	0	0	0	0
	Total		4	21	0	0	6	
	iotai	34	4	21	U	U	b	0
10	Pueblo	23	6	50	4	0	0	0
11	Chaffee	1	0	10	0	0	0	0
• •	Custer		0	0	0	Ö	Ö	Ö
	Fremont		1	32	0	Ö	1	Ö
	Park		2	8	0	0	0	0
	Total		3	50	0	0	1	0
	iolai		3	50	U	U	1	U

Table 16: District Court Civil Filings by Type, FY 2009

District	Court Location	Public Utilities	Personal Injury	Personal Injury - Motor Vehicle	Petition to Seal Criminal Record	Possession	Rule 120 Deed of Trust	Rule 105 Quiet Title	Replevin
1	Gilpin	0	4	3	8	0	63	5	0
	Jefferson	0	79	223	416	1	3,139	41	86
	Total	0	83	226	424	1	3,202	<i>4</i> 6	86
							-,		
2	Denver	2	261	665	742	1	5,215	53	96
3	Huerfano	0	4	1	3	0	50	5	2
Ū	Las Animas	0	1	8	18	0	76	5	1
	Total	0	5	9	21	0	126	10	3
	i Otai	U	5	9	21	U	120	10	3
4	El Paso		114	495	430	1	4,166	36	84
	Teller	0	7	12	21	0	219	8	4
	Total	0	121	507	451	1	4,385	44	88
5	Clear Creek	0	1	8	9	0	79	1	0
	Eagle	0	15	21	42	0	223	3	0
	Lake	0	0	0	0	1	38	8	2
	Summit		19	14	30	1	183	5	2
	Total	0	35	<i>4</i> 3	81	2	523	17	4
6	Archuleta	_	3	4	2	0	134	7	3
	La Plata	0	2	8	11	0	183	6	4
	San Juan	0	0	1	0	0	5	1	0
	Total	0	5	13	13	0	322	14	7
7	Delta	0	3	4	9	0	114	4	6
•	Gunnison		5	1	0	0	94	4	1
	Hinsdale		0	0	Ö	0	7	1	0
					14				
	Montrose		0	8		0	163	4	8
	Ouray	0	1	4	1	0	30	2	0
	San Miguel		2	0	4	0	50	2	0
	Total	0	11	17	28	0	458	17	15
8	Jackson	0	0	0	0	0	3	0	0
	Larimer	0	37	122	113	0	1,441	12	55
	Total	0	37	122	113	0	1,444	12	55
9	Garfield	0	12	14	20	0	145	7	10
9	Pitkin		12	5	12	0	25	5	10
	Rio Blanco		2	1	2	0	18	2	1
	Total	0	26	20	34	0	188	14	12
10	Pueblo	0	75	138	118	0	1,190	21	21
11	Chaffee	0	4	4	12	0	46	3	1
• •	Custer		0	0	2	0	19	8	2
	Fremont		7	13	21	0	275	9	4
	Park		3	10	12	0	244	12	3
	Total	0	14	27	47	0	584	32	10

Table 16: District Court Civil Filings by Type, FY 2009

			Review - Other Local					
District	Court Location	Restraining Order	Government / Person	Special District	Sexual Harassment	Specific Performance	Services Rendered	Workman's Compensation
1	Gilpin		1	0	0	0	0	0
•	Jefferson		21	4	1	Ö	13	2
	Total	1	22	4	1	0	13	2
	70147	,	22	7	,	U	13	2
2	Denver	1	85	7	5	9	124	113
3	Huerfano	3	0	0	0	0	0	0
	Las Animas	1	2	1	0	Ö	0	0
	Total	4	2	1	Ö	0	Ö	Ö
	70.07	,	-	,	Ü	O	Ü	v
4	El Paso	0	14	5	0	3	15	1
•	Teller	0	1	0	0	0	0	0
	Total	Ö	15	5	Ö	3	15	1
	rotar	U	10	J	U	3	13	,
5	Clear Creek	0	0	0	0	1	0	0
3	Eagle		0	2	0	2	0	1
	Lake	0	0	1	0	0	0	0
	Summit		8	0	0	0	0	0
			o 8	3		3		
	Total	15	δ	3	0	3	0	1
6	Archuleta	0	0	0	0	0	0	0
	La Plata	0	13	0	0	0	0	1
	San Juan	0	0	0	0	0	0	0
	Total	0	13	0	0	0	0	1
			-		-		-	
7	Delta	0	4	0	0	0	0	0
	Gunnison	1	4	0	0	0	1	0
	Hinsdale		0	0	0	0	0	0
	Montrose		6	0	0	1	0	0
	Ouray		0	0	0	0	0	0
	San Miguel		0	1	0	1	0	0
	Total	1	14	1	Ö	2	1	0
				•	· ·	_		· ·
8	Jackson	0	0	0	0	0	0	0
	Larimer	1	10	4	1	0	5	0
	Total	1	10	4	1	0	5	0
9	Garfield	1	0	1	0	0	0	0
•	Pitkin		Ö	0	0	0	0	0
	Rio Blanco		0	0	0	0	0	0
	Total		0	1	0	0	0	0
	i Otai	2	U	,	O	U	U	Ü
10	Pueblo	0	5	1	0	0	3	0
11	Chaffee	0	0	0	0	0	0	0
	Custer		0	0	0	0	0	0
	Fremont		0	0	0	0	0	0
	Park		0	0	0	0	0	1
	Total		Ö	0	o	Ö	0	1
	iotai	,	J	v	Ŭ	J	J	ı

Table 16: District Court Civil Filings by Type, FY 2009

	Court	Wrongful		Writ of Habeas	Wrongful Death – Motor	Rule 106 - Writs /		Out of State	
District	Location	Death	Wages	Corpus	Vehicle	Contempt	Fraud	Subpoena	Total
1	Gilpin		0	0	0	1	0	1	124
	Jefferson	2	5	8	6	9	0	0	6,156
	Total	3	5	8	6	10	0	1	6,280
2	Denver	20	43	82	8	33	51	105	12,018
3	Huerfano	0	0	1	1	7	1	0	121
	Las Animas	2	0	0	0	2	0	1	177
	Total	2	0	1	1	9	1	1	298
4	El Paso	12	2	6	6	30	15	28	7,833
	Teller	0	1	0	0	0	0	3	361
	Total	12	3	6	6	30	15	31	8,194
5	Clear Creek	0	0	0	0	0	0	0	137
_	Eagle	1	2	2	1	0	7	4	679
	Lake	0	0	0	0	0	0	0	78
	Summit	1	0	0	0	3	3	3	491
	Total	2	2	2	1	3	10	7	1,385
6	Archuleta	0	0	0	0	0	1	1	307
	La Plata	0	2	0	0	2	3	0	465
	San Juan	0	0	0	0	0	0	0	11
	Total	0	2	0	0	2	4	1	783
7	Delta	1	0	1	0	8	1	0	241
	Gunnison	1	0	0	0	1	2	0	202
	Hinsdale	0	0	0	0	0	0	0	9
	Montrose	1	0	3	0	5	0	2	353
	Ouray	0	0	0	0	2	0	1	76
	San Miguel	0	2	0	0	0	0	5	147
	Total	3	2	4	0	16	3	8	1,028
8	Jackson	0	0	0	0	0	0	0	10
	Larimer	0	1	0	1	3	7	4	2,746
	Total	0	1	0	1	3	7	4	2,756
9	Garfield		2	0	1	2	5	2	471
	Pitkin	0	0	0	0	3	1	0	267
	Rio Blanco	0	0	1	1	0	0	0	49
	Total	1	2	1	2	5	6	2	787
10	Pueblo	4	0	2	1	8	6	3	2,159
11	Chaffee	2	0	4	0	6	2	0	139
	Custer	0	0	0	0	0	0	0	49
	Fremont	0	0	17	0	33	0	3	552
	Park	0	0	0	0	0	1	1	360
	Total	2	0	21	0	39	3	4	1,100

Table 16: District Court Civil Filings by Type, FY 2009

District	Court Location	Breach of Warranty	County Court Counter Claim	Confirm Arbitration Award	Condemnation	County Court or Municipal Appeal	Breach of Contract	Determination of Interests
12	Alamosa	0	0	1	0	2	13	2
	Conejos		0	0	0	1	0	0
	Costilla		0	0	0	0	2	0
	Mineral		0	0	0	0	3	0
	Rio Grande		0	0	0	0	5	0
	Saguache		0	0	0	1	1	0
	Total	1	0	1	0	4	24	2
13	Kit Carson	0	0	0	0	0	6	0
	Logan	0	0	0	0	5	9	0
	Morgan		1	0	0	5	6	0
	Phillips		1	0	0	0	2	1
	Sedgwick		0	0	0	0	0	0
	Washington		0	0	Ö	3	3	1
	Yuma		0	0	1	0	10	1
				0				
	Total	0	2	U	1	13	36	3
14	Grand	0	0	0	3	9	26	0
	Moffat		0	Ö	1	5	8	1
	Routt		0	1	3	4	26	0
	Total	0	0	1	7	18	60	1
	iotai	U	U	,	,	10	00	,
15	Baca	0	0	0	1	0	0	0
	Cheyenne		0	0	0	0	3	0
	Kiowa		0	0	0	0	0	0
	Prowers	Ö	Ö	Ö	0	4	4	0
	Total	0	0	Ö	1	4	7	0
	iotai	U	U	U	,	7	,	U
16	Bent	0	0	0	0	0	1	0
	Crowley	0	0	0	0	0	3	0
	Otero	0	0	1	0	2	4	0
	Total	Ö	Ö	1	o O	2	8	0
	, o.u.				-	-	Ü	· ·
17	Adams	1	0	10	16	44	363	2
	Broomfield	0	0	2	2	11	42	0
	Total	1	0	12	18	55	405	2
18	Arapahoe		0	28	3	81	615	7
	Douglas		0	10	10	26	264	3
	Elbert	1	0	1	0	1	18	1
	Lincoln	0	0	0	1	1	2	0
	Total	6	0	39	14	109	899	11
19	Weld	5	10	4	7	37	229	2
20	Boulder	2	8	9	1	56	298	1
21	Mesa		0	2	0	32	74	1
22	Dolores		0	1	0	0	2	0
	Montezuma		0	3	0	1	16	0
	Total	0	0	4	0	1	18	0
Percent o	State Total of State Total		87 0%	218 0%	91 0%	679 1%	4,786 7%	47 0%

Table 16: District Court Civil Filings by Type, FY 2009

		1						
District	Court Location	Declaratory Judgment	Distraint Warrant	Foreclosure Other Than RL 120	Forcible Entry and Detainer	Foreign Judgment	Goods Sold and Delivered	Injunctive Relief
12	Alamosa	0	17	2	0	3	2	2
	Conejos	3	1	1	0	0	1	1
	Costilla		0	14	0	0	0	0
	Mineral	-	0	0	0	0	0	0
	Rio Grande		2	0	0	1	1	1
	Saguache		1	2	0	1	0	1
	Total	7	21	19	0	5	4	5
13	Kit Carson	0	3	3	0	1	1	4
	Logan	2	2	1	0	1	0	1
	Morgan		1	1	1	1	1	5
	Phillips		1	0	0	0	0	0
	Sedgwick		1	0	0	1	0	0
	Washington		0	0	0	1	1	0
	Yuma	1	2	0	1	0	1	0
	Total	5	10	5	2	5	4	10
14	Grand		4	80	1	0	1	3
	Moffat	-	1	2	0	1	1	2
	Routt		6	8	0	1	3	3
	Total	8	11	90	1	2	5	8
15	Baca	0	1	0	0	0	2	0
	Cheyenne	0	0	0	0	0	0	0
	Kiowa		3	0	0	0	0	1
	Prowers	0	3	3	0	2	0	0
	Total	0	7	3	0	2	2	1
16	Bent	0	1	1	0	0	0	0
	Crowley	0	0	0	0	0	0	0
	Otero	1	8	1	3	3	0	0
	Total	1	9	2	3	3	0	0
17	Adams	26	83	100	67	16	41	12
	Broomfield	3	0	3	20	3	7	0
	Total	29	83	103	87	19	48	12
18	Arapahoe	35	203	193	180	58	47	43
	Douglas		62	56	54	48	19	16
	Elbert		12	8	0	0	2	4
	Lincoln		2	0	0	0	1	1
	Total		279	257	234	106	69	64
19	Weld	12	86	23	8	23	15	58
20	Boulder	24	42	23	51	23	21	16
21	Mesa	6	27	8	6	11	6	8
22	Dolores	1	0	0	0	0	0	0
	Montezuma	6	5	1	0	4	1	2
	Total	7	5	1	0	4	1	2
Percent c	State Total of State Total		1,825 3%	1,189 2%	829 1%	564 1%	399 1%	451 1%

Table 16: District Court Civil Filings by Type, FY 2009

District	Court Location	Lien	Landlord- Tenant	Mechanics Lien	Malpractice	Money	Motion to Approve Transfer of Structured Settlement	Name Change
12	Alamosa	0	0	0	2	26	1	0
	Conejos	0	0	1	1	4	0	0
	Costilla	0	0	0	0	2	0	0
	Mineral	0	0	0	0	1	0	0
	Rio Grande	0	0	0	0	23	1	1
	Saguache	0	0	0	0	6	0	0
	Total	0	0	1	3	62	2	1
13	Kit Carson	0	0	0	0	3	2	0
13	Logan		0	2	2	22	0	4
	Morgan		0	0	1	16	1	2
	Phillips		0	Ö	Ö	3	0	0
	Sedgwick		0	Ö	0	0	1	0
	Washington		0	Ö	1	1	0	Ö
	Yuma	0	0	Ö	Ö	6	Ö	Ö
	Total	1	Ö	2	4	51	4	6
	7 0 10.1	·	· ·	_	•	0.		· ·
14	Grand		0	35	0	12	0	1
	Moffat	2	0	0	0	10	1	0
	Routt	1	1	2	2	30	1	3
	Total	3	1	37	2	52	2	4
15	Baca	0	0	1	0	1	0	0
	Cheyenne	0	0	0	0	4	0	0
	Kiowa	0	0	0	0	2	0	0
	Prowers	0	0	1	0	9	0	0
	Total	0	0	2	0	16	0	0
16	Bent	1	0	0	1	6	0	0
	Crowley		0	0	0	5	0	0
	Otero	0	0	0	0	12	0	0
	Total	1	0	0	1	23	0	0
17	Adams	3	6	34	15	545	22	21
• • •	Broomfield		0	8	3	64	0	0
	Total	4	6	<i>4</i> 2	18	609	22	21
			· ·		.0			
18	Arapahoe		17	63	27	812	9	27
	Douglas	3	4	67	16	373	3	2
	Elbert		0	2	0	41	1	2
	Lincoln		0	1	0	3	0	0
	Total	10	21	133	43	1,229	13	31
19	Weld	3	2	18	5	325	6	17
20	Boulder	1	4	24	11	224	1	0
21	Mesa	3	0	5	11	133	8	21
22	Dolores	0	0	0	0	2	0	0
	Montezuma	1	0	1	0	23	1	3
	Total	1	0	1	0	25	1	3
	State Total	47	89	606	264	5,589	176	194
Percent o	of State Total	0%	0%	1%	0%	8%	0%	0%

Table 16: District Court Civil Filings by Type, FY 2009

District	Court	Newlines	Nata	04	Petition to Seal Criminal	Duckikisian	Property	Public
District	Location	Negligence	Note	Other	Conviction	Prohibition	Damage	Nuisance
12	Alamosa		0	6	0	0	0	0
	Conejos	0	0	5	0	0	0	0
	Costilla	0	0	2	0	0	1	0
	Mineral	0	0	1	0	0	0	0
	Rio Grande	2	0	5	0	0	0	0
	Saguache		0	2	0	0	0	0
	Total	5	0	21	Ö	Ö	1	Ö
	rotar		O	21	O	U	,	O
13	Kit Carson	0	0	2	0	0	11	0
13	Logan		0	8	0	0	1	0
			2	8	0	0	2	1
	Morgan							
	Phillips		0	2	0	0	0	0
	Sedgwick		0	1	0	0	0	0
	Washington		1	5	0	0	0	0
	Yuma		2	4	0	0	0	0
	Total	3	5	30	0	0	14	1
14	Grand		5	4	0	0	0	0
	Moffat	1	4	1	0	0	0	1
	Routt	9	5	15	0	0	1	0
	Total	16	14	20	0	0	1	1
15	Baca	1	0	2	0	0	0	0
	Cheyenne	0	0	2	0	0	0	0
	Kiowa		0	2	0	0	0	0
	Prowers	2	0	5	0	0	1	0
	Total	3	O	11	0	0	1	O
	7 0 0 0 0		· ·		· ·	· ·	•	· ·
16	Bent	2	0	1	0	0	0	0
	Crowley		0	3	0	0	Ö	0
	Otero	0	0	8	Ő	0	0	0
	Total	4	0	12	0	Ö	0	o
	IOlai	7	U	12	U	U	U	U
17	Adams	44	49	85	3	0	6	8
17	Broomfield	6	5	15	1	0	0	0
	Total	50	54	100	4	0	6	
	i Olai	50	34	100	4	U	b	8
40	Avanahaa	64	G.E.	100	0	0	10	20
18	Arapahoe		65	128	0	0	10	32
	Douglas		34	65	0	0	1	11
	Elbert		2	5	0	0	0	0
	Lincoln		0	4	0	0	0	0
	Total	102	101	202	0	0	11	43
							_	
19	Weld	21	28	51	0	0	3	0
20	Boulder	55	36	25	0	0	0	1
20	Boulder	55	30	20	U	U	U	1
21	Mesa	30	4	109	0	0	1	0
22	Dolores	_	0	4	0	0	0	0
22	Dolores		0	1	0	0	0	0
	Montezuma	0	1	7	0	0	0	0
	Total	0	1	8	0	0	0	0
	State Total	705	806	1,488	12	0	80	317
Dorcont o	of State Total							
rercent C	n State Total	170	1%	2%	0%	0%	0%	0%

Table 16: District Court Civil Filings by Type, FY 2009

District	Court Location	Public Utilities	Personal Injury	Personal Injury - Motor Vehicle	Petition to Seal Criminal Record	Possession	Rule 120 Deed of Trust	Rule 105 Quiet Title	Replevin
12	Alamosa	0	1	6	6	0	48	1	5
	Conejos	0	0	1	1	0	20	6	1
	Costilla	0	Ö	1	0	Ö	13	8	0
	Mineral	0	1	1	2	0	1	1	0
	Rio Grande	-	1	1	0	0	54	3	0
		_							
	Saguache	0	0	0	0	0	33	9	1_
	Total	0	3	10	9	0	169	28	7
13	Kit Carson	0	1	3	5	0	16	0	3
	Logan	0	5	4	5	0	60	2	4
	Morgan	0	4	3	23	0	138	3	8
	Phillips	0	0	2	1	0	6	1	0
	Sedgwick		1	1	0	0	0	17	0
	Washington	0	0	1	2	0	13	3	0
	Yuma	0	Ö	1	3	Ö	25	2	Ö
	Total	0	11	15	39	0	258	28	15
	iotai	U	11	10	39	O	200	20	10
14	Grand	0	4	8	10	0	182	8	0
	Moffat	0	2	2	4	0	48	1	7
	Routt	0	9	9	15	0	64	5	3
	Total	0	15	19	29	0	294	14	10
15	Baca	0	1	2	0	0	7	3	1
	Cheyenne	0	0	_ 1	Ö	0	4	2	1
	Kiowa	0	0	0	3	0	1	0	0
	Prowers	0	0	6	0	0	29	3	1
		0			3		29 41		3
	Total	U	1	9	3	0	41	8	3
16	Bent	0	1	1	2	0	11	4	2
	Crowley	0	0	2	0	0	17	2	1
	Otero	0	1	11	6	Ö	74	6	3
	Total	0	2	14	8	Ö	102	12	6
47	Adama	4	77	070	100	4	4.070	24	445
17	Adams	1	77	273	136	1	4,870	34	115
	Broomfield	0	5	26	40	0	234	1	14
	Total	1	82	299	176	1	5,104	35	129
18	Arapahoe	0	119	297	346	0	4,978	20	91
	Douglas		38	95	177	1	2,030	16	72
	Elbert	0	0	3	3	Ö	257	2	6
	Lincoln	0	2	1	2	0	19	1	2
				396	528	1		39	
	Total	0	159	390	320	ı	7,284	39	171
19	Weld	1	28	79	105	0	2,418	24	41
20	Boulder	0	70	223	464	1	941	16	39
21	Mesa	0	25	28	79	0	498	12	24
22	Dolores	0	0	0	0	0	8	3	0
	Montezuma	0	3	9	2	0	78	6	7
	Total	0	3	9	2	0	86	9	7
Percent o	State Total of State Total		1,072 2%	2,888 4%	3,514 5%	8 0%	34,832 52%	505 1%	849 1%

Table 16: District Court Civil Filings by Type, FY 2009

District	Court Location	Restraining Order	Review - Other Local Government / Person	Special District	Sexual Harassment	Specific Performance	Services Rendered	Workman's Compensation
12	Alamosa	0	2	0	0	1	1	0
	Conejos		0	0	0	0	0	0
	Costilla		0	0	0	0	0	0
	Mineral		0	0	0	0	0	0
	Rio Grande		1	0	0	0	0	0
	Saguache	0	0	0	0	0	0	0
	Total	1	3	Ö	Ö	1	1	Ö
			-	-	-	·		-
13	Kit Carson	0	0	0	0	0	0	0
	Logan	0	1	0	1	0	0	0
	Morgan	0	0	0	0	0	2	0
	Phillips	0	0	0	0	0	0	0
	Sedgwick		0	0	0	0	0	0
	Washington		0	0	0	0	0	0
	Yuma	0	1	0	1	0	2	0
	Total	0	2	0	2	0	4	0
14	Grand	0	4	0	0	0	0	0
	Moffat	0	1	0	0	0	0	0
	Routt	1	2	0	0	0	1	0
	Total	1	7	0	0	0	1	0
15	Baca	0	0	0	0	0	0	0
	Cheyenne	0	0	0	0	0	0	0
	Kiowa	0	0	0	0	0	0	0
	Prowers	0	0	0	0	0	0	0
	Total	0	0	0	0	0	0	0
16	Bent	1	0	0	0	0	0	0
	Crowley	0	0	0	0	0	0	0
	Otero	0	0	0	0	0	0	0
	Total	1	0	0	0	0	0	0
4-7	A 1	0	•	40	0	0	-	0
17	Adams	2	9	12	2	2	7	3
	Broomfield	0 2	1 10	2 14	0	0 2	1	0
	Total	2	10	14	2	2	8	3
18	Arapahoe	3	5	2	0	1	5	1
10	Douglas	3	2	3	1	3	17	1
	Elbert	0	0	1	0	0	2	0
	Lincoln		3	0	0	0	0	Ö
	Total	6	10	6	1	4	24	2
	70147	Ü	70	Ü	,	,	2,	-
19	Weld	0	11	8	0	0	3	2
20	Boulder	4	21	1	1	0	0	0
21	Mesa	1	0	1	1	1	0	0
22	Dolores	0	0	0	0	0	0	0
22	Montezuma	8	2	1	0	0	0	0
	Total	8	2	1	0	0	0	0
	iolai		~	,	J	J	J	J
	State Total	50	240	58	14	25	202	126
Percent o	of State Total		0%	0%	0%	0%	0%	0%

Table 16: District Court Civil Filings by Type, FY 2009

District	Court Location	Wrongful Death	Wages	Writ of Habeas Corpus	Wrongful Death – Motor Vehicle	Rule 106 - Writs / Contempt	Fraud	Out of State Subpoena	Total
12	Alamosa	0	0	0	1	1	1	0	156
12	Conejos		0	0	0	Ö	0	0	49
	Costilla		0	0	0	1	1	0	48
	Mineral								40 11
			0	0	0	0	0	0	
	Rio Grande		0	0	0	0	2	0	105
	Saguache		0	0	0	0	0	0	59
	Total	0	0	0	1	2	4	0	428
13	Kit Carson	0	0	9	0	5	0	0	78
	Logan	1	0	4	1	27	0	1	177
	Morgan	1	0	0	0	4	2	0	246
	Phillips	0	0	0	0	0	0	0	20
	Sedgwick		0	0	0	0	0	0	24
	Washington		0	6	0	1	0	0	44
	Yuma		0	0	0	1	0	0	67
	Total		0	19	1	38	2	1	656
14	Grand	0	0	0	0	1	1	0	412
	Moffat	0	0	0	0	0	1	0	108
	Routt	0	0	0	0	0	0	5	243
	Total		0	Ö	0	1	2	5	763
15	Васа	0	0	0	0	0	0	0	23
	Cheyenne	0	0	0	1	0	0	0	18
	, Kiowa		0	0	0	0	0	0	12
	Prowers	0	0	0	0	0	0	0	73
	Total		0	Ö	1	Ö	0	Ö	126
16	Bent	0	0	5	0	10	0	0	51
	Crowley	0	0	15	0	11	0	0	61
	Otero	0	0	0	0	0	0	0	144
	Total	0	0	20	0	21	0	0	256
17	Adams	6	2	14	2	10	10	5	7,215
	Broomfield	1	2	0	0	1	5	7	536
	Total	7	4	14	2	11	15	12	7,751
18	Arapahoe	2	5	4	2	28	24	36	8,720
	Douglas	1	0	0	0	15	13	8	3,696
	Elbert	0	0	0	0	3	1	0	388
	Lincoln		0	3	0	19	0	0	70
	Total		5	7	2	65	38	44	12,874
19	Weld	3	0	0	1	6	8	6	3,742
20	Boulder	6	4	1	2	14	16	19	2,800
21	Mesa	2	1	0	3	1	4	13	1,200
22	Dolores	0	0	0	0	0	0	0	18
	Montezuma	0	0	0	1	3	2	2	200
	Total	0	0	0	1	3	2	2	218
Percent o	State Total of State Total		74 0%	188 0%	40 0%	320 0%	197 0%	269 0%	67,602 100%

Table 17: District Court Domestic Relations Filings by Type, FY 2009

District	Court Location	Administrative Support Order	Child Custody	Dissolution of Marriage	Registration of Foreign Decree	Invalidity of Marriage
1	Gilpin	1	2	18	0	0
'	Jefferson	0	383	2,538	16	38
	Total	1	385	2,556 2,556	16	38
	70141	1	300	2,000	70	30
2	Denver	0	480	3,007	11	64
3	Huerfano	0	11	41	0	1
-	Las Animas	0	37	118	2	4
	Total	0	48	159	2	5
4	El Paso	1	618	3,699	73	60
	Teller	0	14	89	4	0
	Total	1	632	3,788	77	60
5	Clear Creek	0	4	55	0	0
	Eagle	1	24	229	12	6
	Lake	21	5	36	5	0
	Summit	2	7	118	10	1_
	Total	24	40	438	27	7
6	Archuleta	0	12	67	0	0
	La Plata	15	35	248	1	0
	San Juan	0	1	4	0	0
	Total	15	<i>4</i> 8	319	1	0
7	Delta	0	56	207	0	6
	Gunnison	9	9	72	1	0
	Hinsdale	0	0	4	0	0
	Montrose	0	66	239	18	4
	Ouray	0	5	22	0	1
	San Miguel	1	3	38	2	0
	Total	10	139	582	21	11
8	Jackson	0	0	5	0	0
	Larimer	0	300	1,302	24	15
	Total	0	300	1,307	24	15
9	Garfield	3	51	371	10	3
•	Pitkin	0	4	82	1	2
	Rio Blanco	0	12	38	0	0
	Total	3	67	491	11	5
		-				-
10	Pueblo	0	327	851	80	21
11	Chaffee	2	17	74	2	0
	Custer	0	3	9	1	0
	Fremont	1	47	283	2	6
	Park	3	12	56	0	1
	Total	6	79	422	5	7

Table 17: District Court Domestic Relations Filings by Type, FY 2009

	I						
District	Court Location	Other	Legal Separation	Incoming Registration of Support	Outgoing Registration of UIFSA	Limited Access Case	Total
1	Gilpin	0	1	3	0	0	25
	Jefferson		122	143	0	0	3,378
	Total	138	123	146	0	0	3,403
							,
2	Denver	212	86	199	0	0	4,059
3	Huerfano	0	0	1	0	0	54
	Las Animas	0	2	5	0	0	168
	Total	0	2	6	0	0	222
				•	-	-	
4	El Paso	50	183	216	0	0	4,900
-	Teller	2	10	6	0	0	125
	Total	52	193	222	0	0	5,025
	7000	J 02	700		· ·	Ü	0,020
5	Clear Creek	0	1	1	0	0	61
•	Eagle	1	5	2	0	0	280
	Lake	1	2	0	0	0	70
	Summit	3	4	Ö	0	0	145
	Total	5	12	3	0	0	556
6	Archuleta		0	2	0	0	82
	La Plata	0	15	15	0	0	329
	San Juan	0	0	0	0	0	5
	Total	1	15	17	0	0	416
7	Delta	0	10	1	0	0	280
	Gunnison	0	3	0	0	0	94
	Hinsdale	0	0	0	0	0	4
	Montrose	2	6	10	0	0	345
	Ouray	0	1	1	0	0	30
	San Miguel		0	3	0	0	47
	Total	2	20	15	0	0	800
8	Jackson	0	0	0	0	0	5
•	Larimer	1	35	27	0	0	1,704
	Total	1	35 35	27	0	0	1,709
9	Garfield		9	40	0	0	487
	Pitkin	1	1	0	0	0	91
	Rio Blanco	1	0	0	0	0	51
	Total	2	10	40	0	0	629
10	Pueblo	12	25	1	0	0	1,317
11	Chaffee	0	5	0	0	0	100
	Custer	0	0	Ö	0	0	13
	Fremont	1	9	15	0	0	364
	Park	Ö	2	13	0	0	75
	Total	1	16	16	0	0	552
	, otal	·	,0	,0	O	J	00 <u>2</u>
	•						

Table 17: District Court Domestic Relations Filings by Type, FY 2009

District	Court Location	Administrative Support Order	Child Custody	Dissolution of Marriage	Registration of Foreign Decree	Invalidity of Marriage
12	Alamosa	0	41	123	0	0
	Conejos	0	13	31	1	0
	Costilla	0	5	16	0	0
	Mineral	1	0	4	4	0
	Rio Grande	0	16	80	2	0
	Saguache	0	10	33	0	1
	Total	1	85	287	7	1
13	Kit Carson	0	13	29	8	0
13	Logan	0	30	152	0	2
	Morgan	0	44	150	5	3
	Phillips	0	3	13	1	1
	Sedgwick	0	3	9	0	0
	Washington	1	4	20	0	0
	Yuma	0	6	35	0	0
	Total	1	103	408	14	6
14	Grand	0	7	65	0	1
	Moffat	1	18	95	7	1
	Routt	0	4	131	3	1
	Total	1	29	291	10	3
15	Baca	0	4	11	0	0
	Cheyenne	0	1	5	0	0
	Kiowa	0	2	7	0	0
	Prowers	3	15	74	3	0
	Total	3	22	97	3	0
16	Bent	0	7	42	0	1
	Crowley	0	5	26	0	0
	Otero	0	32	124	2	4
	Total	0	44	192	2	5
17	Adams	11	550	1,942	15	20
	Broomfield	4	11	248	7	0
	Total	15	561	2,190	22	20
18	Arapahoe	53	468	2,536	26	47
10	Douglas	5	83	1,318	30	13
	Elbert	1	8	114	0	2
	Lincoln	Ö	4	26	0	0
	Total	59	<i>5</i> 63	3,994	<i>5</i> 6	62
19	Weld	0	243	1,215	13	16
20	Boulder	0	165	1,207	15	34
21	Mesa	0	156	918	138	17
20	Delana	4	4	6	0	0
22	Dolores	1 0	1 44	6 177	0 0	0 2
	Montezuma <i>Total</i>	1	44 45	177 183	0	2
	Iolal	,	7 ∪	100	U	2
	State Total	141	4,561	24,902	555	399
Perce	nt of State Total	0%	14%	75 %	2%	1%

Table 17: District Court Domestic Relations Filings by Type, FY 2009

		İ					
District	Court Location	Other	Legal Separation	Incoming Registration of Support	Outgoing Registration of UIFSA	Limited Access Case	Total
12	Alamosa	0	1	0	0	0	165
12	Conejos	0	2	0	0	0	47
	Costilla	0	0	Ö	0	0	21
	Mineral	0	0	Ö	0	0	9
	Rio Grande	1	0	1	0	0	100
	Saguache	0	0	5	1	0	50
	Total	1	3	6	1	0	392
	rotar	,	9	O	1	Ü	332
13	Kit Carson	0	0	1	0	0	51
. •	Logan	0	2	5	0	0	191
	Morgan	0	1	11	0	0	214
	Phillips	0	1	0	0	0	19
	Sedgwick	0	0	0	0	Ö	12
	Washington	2	1	1	0	0	29
	Yuma	0	0	0	0	0	41
	Total	2	5	18	0	Ō	557
		_	-		•	-	
14	Grand	0	6	0	0	0	79
	Moffat	0	7	5	0	0	134
	Routt	0	6	1	0	0	146
	Total	0	19	6	0	0	359
15	Baca	0	1	0	0	0	16
	Cheyenne	0	1	0	0	0	7
	Kiowa	0	0	0	0	0	9
	Prowers	1	0	0	0	0	96
	Total	1	2	0	0	0	128
				_			
16	Bent	0	1	2	0	0	53
	Crowley	2	0	1_	0	0	34
	Otero	0	4	7	0	0	173
	Total	2	5	10	0	0	260
17	Adams	13	46	75	0	0	2,672
	Broomfield	12	10	11	0	0	303
	Total	25	<i>5</i> 6	86	0	Ö	2,975
					•	-	_,-,-
18	Arapahoe	1	80	218	0	0	3,429
	Douglas	8	78	49	0	0	1,584
	Elbert	0	6	2	0	0	133
	Lincoln	0	1	0	0	0	31
	Total	9	165	269	0	0	5,177
19	Weld	2	31	81	0	0	1,601
		_				_	
20	Boulder	0	52	48	0	0	1,521
21	Mesa	33	22	0	0	0	1,284
22	Dolores	0	0	0	0	0	8
	Montezuma	0	4	13	0	0	240
	Total	0	4	13	0	0	248
Perce	State Total nt of State Total	501 2%	901 3%	1,229 4%	1 0%	0 0%	33,190 100%

Table 18: District Court Criminal Filings by Type, FY 2009

		I						
District	Occurd I constitute	Cruelty to	A	A 14	Bribery-	D	Bail	Child
District	Court Location	Animals	Arson	Assault	Tampering	Burglary	Violation	Abuse
1	Gilpin Jefferson		0 10	6 320	0 2	4 243	0 35	0 16
	Total		10	326	2	2 4 3 247	35 35	16
	70147		10	020	_	211	00	70
2	Denver	0	8	362	3	386	1	16
3	Huerfano	0	5	26	1	11	1	3
	Las Animas		0	19	2	34	1	0
	Total	0	5	45	3	45	2	3
4	El Dece	2	0	200	25	407	0	24
4	El Paso Teller		9 0	328 11	25 0	407 13	8 1	21 1
	Total		9	339	25	<i>4</i> 20	9	22
				000		0		
5	Clear Creek		0	12	0	2	3	1
	Eagle		1	44	5	24	4	0
	Lake		0	10	1	8	13	1
	Summit <i>Total</i>		3 <i>4</i>	37	0 6	17	1	0 2
	iotai	2	4	103	О	51	21	2
6	Archuleta	0	0	13	1	10	16	0
	La Plata		2	39	1	30	56	1
	San Juan	0	0	0	0	1	2	0
	Total	0	2	52	2	41	74	1
7	Delta	1	0	12	0	17	8	0
,	Gunnison		0	12	0	11	5	0
	Hinsdale		0	0	0	0	0	0
	Montrose		0	31	0	26	7	6
	Ouray		0	2	0	0	0	1
	San Miguel		0	7	0	6	4	0
	Total	2	0	64	0	60	24	7
8	Jackson	0	0	0	0	0	0	0
-	Larimer		6	115	0	149	11	7
	Total	0	6	115	0	149	11	7
•	0	0	_	40	0	07	•	4
9	Garfield Pitkin	_	5 0	49 13	0	37 8	3 1	1 1
	Pitkin Rio Blanco		0 1	13 7	2 0	8 6	4 0	0
	Total	3	6	69	2	51	7	2
10	Pueblo	3	4	211	1	175	17	2
11	Chaffee		0	6	0	37	1	0
	Custer		0	5	1	6	1	0
	Fremont		1	46	1	24	3	3
	Park <i>Total</i>	0 <i>0</i>	0 1	5 <i>6</i> 2	1 3	7 74	3 8	0 3
	iolai		ı	UZ.	3	17	U	J
		11						

Table 18: District Court Criminal Filings by Type, FY 2009

District	Court Location	Criminal Mischief	Drugs	Escape	Fraud	Forgery	Fugitive from Justice	Habitual Criminal
1	Gilpin		14	0	0	7	4	0
'	Jefferson		719	73	36	204	89	1
	Total	92	733	73	36	211	93	1
	7	V-						•
2	Denver	110	1,483	399	4	86	49	0
3	Huerfano		25	0	4	1	2	0
	Las Animas		23	1	1	11	7	6
	Total	9	<i>4</i> 8	1	5	12	9	6
4	El Paso	131	858	206	360	93	225	0
	Teller	3	26	0	6	5	10	5
	Total	134	884	206	366	98	235	5
_	Olasa Osasla	0	40	0	0	-	0	4
5	Clear Creek		10 124	2 1	0 12	5 19	2 16	1 8
	Eagle Lake		25	0	0	0	0	0 10
	Summit		72	0	1	20	20	0
	Total	24	231	3	13	44	38	19
				-				
6	Archuleta		8	1	0	2	10	2
	La Plata		107	7	5	11	0	12
	San Juan		0	0	0	0	0	0
	Total	14	115	8	5	13	10	14
7	Delta	12	63	0	10	5	10	1
	Gunnison		31	0	4	6	2	1
	Hinsdale	0	0	0	0	0	0	0
	Montrose	12	87	2	23	9	11	1
	Ouray		10	0	1	1	2	0
	San Miguel		0	10	1	7	5	0
	Total	34	191	12	39	28	30	3
8	Jackson	0	0	0	0	0	0	0
	Larimer		383	39	26	61	66	81
	Total	33	383	39	26	61	66	81
•	0	00	400	4	-	40	0.4	0
9	Garfield Pitkin		166 17	1 0	5 3	13 0	21 4	0 0
	Rio Blanco		30	0	3	14	9	0
	Total	35	213	1	11	27	34	0
	70147		270	•		_,	0,	· ·
10	Pueblo	64	294	72	22	34	23	2
11	Chaffee	4	40	7	8	0	9	0
	Custer	0	2	0	2	0	0	0
	Fremont		74	1	17	6	24	0
	Park	5	19	0	1	3	2	0
	Total	22	135	8	28	9	35	0

Table 18: District Court Criminal Filings by Type, FY 2009

		I					
District	Court Location	Homicide	Habitual Traffic	Incest	Impersonation	Kidnapping	Menacing
1	Gilpin	0	3	0	9	0	0
	Jefferson		68	1	56	24	167
	Total	29	71	1	65	24	167
2	Denver	80	95	1	19	36	124
3	Huerfano	0	1	0	9	1	9
	Las Animas		0	0	6	2	20
	Total	15	1	0	15	3	29
4	El Paso	91	124	2	144	75	269
	Teller	0	0	0	1	0	5
	Total	91	124	2	145	<i>7</i> 5	274
5	Clear Creek	0	6	0	6	1	5
	Eagle	0	0	0	31	0	22
	Lake	0	0	0	6	1	6
	Summit	0	9	1	10	0	14
	Total	0	15	1	53	2	47
6	Archuleta	1	0	0	0	1	5
	La Plata	10	0	0	0	0	15
	San Juan	0	0	0	1	0	0
	Total	11	0	0	1	1	20
7	Delta		6	0	6	5	18
	Gunnison		0	0	3	1	8
	Hinsdale		0	0	0	0	0
	Montrose		18	0	14	0	22
	Ouray		0	0	1	0	1
	San Miguel		3	0	3	0	4
	Total	5	27	0	27	6	53
8	Jackson	0	0	0	0	0	1
	Larimer	17	0	0	69	13	59
	Total	17	Ö	Ö	69	13	60
			-	-			
9	Garfield	2	25	0	67	2	44
	Pitkin	0	4	0	3	3	2
	Rio Blanco		1	0	5	0	4
	Total	2	30	0	75	5	50
10	Pueblo	56	57	0	61	18	126
	a.		•	•			
11	Chaffee		2	0	1	0	8
	Custer	0	0	0	1	0	2
	Fremont		14	0	3	1	23
	Park		2	0	2	1	6
	Total	7	18	0	7	2	39
		I					

Table 18: District Court Criminal Filings by Type, FY 2009

		Criminal Non-	Obstruction of		Public		
District	Court Location	Support	Public Justice	Other	Indecency	Perjury	Pornography
1	Gilpin	0	0	6	0	0	0
	Jefferson	0	1	256	1	0	0
	Total	0	1	262	1	0	0
2	Denver	0	22	115	1	0	0
3	Huerfano	0	5	3	0	0	0
	Las Animas	0	0	18	0	0	0
	Total	0	5	21	0	0	0
4	El Paso	0	49	291	2	0	0
	Teller	0	1	19	0	0	0
	Total	0	50	310	2	0	0
		_					
5	Clear Creek	0	0	19	0	0	0
	Eagle	0	0	19	0	0	0
	Lake	0	0	6	0	0	0
	Summit	0	0	24	0	0	0
	Total	0	0	68	0	0	0
_		•	•	•	•	•	•
6	Archuleta		0	6	0	0	0
	La Plata		0	36	0	0	0
	San Juan		0	0	0	0	0
	Total	0	0	42	0	0	0
7	Dolto	0	0	21	0	0	0
,	Delta Gunnison		0 0	∠ i 5	0 0	0 0	0
	Hinsdale	0	0	0	0	0	0
	Montrose	0	0	27	0	1	0 0
	Ouray	0	0	5	0	0	0
	San Miguel		0	10	0	0	0
	Total	o o	0	68	o	1	0
	70147		Ü	00	Ü	,	Ü
8	Jackson	0	0	0	0	0	0
•	Larimer	0	6	97	Ō	0	0
	Total	0	6	97	0	0	0
9	Garfield	0	0	42	0	5	0
	Pitkin		0	5	0	0	0
	Rio Blanco	0	0	13	0	0	0
	Total	0	0	60	0	5	0
10	Pueblo	0	13	99	0	0	0
11	Chaffee	0	3	5	0	1	0
	Custer	0	0	5	0	0	0
	Fremont		0	55	0	0	0
	Park	0	1	10	0	0	0
	Total	0	4	75	0	1	0
	l	l					

Table 18: District Court Criminal Filings by Type, FY 2009

	ı	1					
		Public Peace			Sex		
District	Court Location	and Order	Prostitution	Robbery	Offenses	Suppressed	Theft
1	Gilpin		0	2	2	0	19
	Jefferson		1	60	303	0	699
	Total	0	1	62	305	0	718
2	Denver	15	8	178	245	0	583
3	Huerfano	11	0	0	7	0	9
	Las Animas	0	0	1	5	0	15
	Total	11	0	1	12	0	24
4	El Paso	25	2	166	260	0	608
•	Teller		0	0	6	0	19
	Total		2	166	266	0	627
5	Clear Creek	1	0	1	0	0	13
3	Eagle		0	3	17	0	66
	Lake		0	0	5	0	7
	Summit		0	7	12	Ö	37
	Total		Ö	11	34	Ö	123
•	Avabulata	4	0	0	44	0	10
6	Archuleta La Plata		0 0	0 6	11 23	0 0	12 80
	San Juan		0	0	23 0	0	0
	Total	1	0	6	34	0	92
			· ·	· ·	0.	· ·	V -
7	Delta		0	7	15	0	27
	Gunnison		0	0	2	0	12
	Hinsdale		0	0	1	0	1
	Montrose		0	1	23	0	45
	Ouray		0	0	0	0	3
	San Miguel <i>Total</i>		0 <i>0</i>	0 8	2 <i>4</i> 3	0 <i>0</i>	10
	iolai	10	U	O	43	U	98
8	Jackson	0	0	0	0	0	0
	Larimer	25	1	23	98	0	382
	Total	25	1	23	98	0	382
9	Garfield	5	0	4	33	0	80
	Pitkin	0	0	1	8	0	25
	Rio Blanco	0	0	0	1	0	13
	Total	5	0	5	42	0	118
10	Pueblo	14	0	73	96	0	345
11	Chaffee	4	0	2	2	0	14
- •	Custer	0	0	2	1	0	1
	Fremont	Ö	Ö	3	40	0	29
	Park		0	0	12	0	18
	Total	5	0	7	55	0	62

Table 18: District Court Criminal Filings by Type, FY 2009

				Vehicular	Vehicular	Carrying Concealed	Sealed	
District	Court Location	Tampering	Trespass	Assault	Homicide	Weapon	Case	Total
1	Gilpin		0	2	0	4	0	89
	Jefferson		137	24	4	14	0	3,686
	Total	3	137	26	4	18	0	3,775
2	Denver	1	128	25	7	90	0	4,680
3	Huerfano	1	4	2	0	2	0	149
	Las Animas	0	10	1	0	6	0	207
	Total	1	14	3	0	8	0	356
4	El Paso	6	151	26	7	65	0	5,037
	Teller	0	3	0	0	6	0	143
	Total	6	154	26	7	71	0	5,180
5	Clear Creek	2	2	0	0	2	0	96
3	Eagle	1	21	3	0	1	0	462
	Lake	0	5	0	0	0	0	107
	Summit		8	5	1	5	0	312
	Total	5	36	8	1	8	0	977
6	Archuleta	0	3	0	0	4	0	108
	La Plata		29	3	0	4	0	493
	San Juan	0	0	0	1	0	0	5
	Total	3	32	3	1	8	0	606
7	Delta	0	15	3	0	5	0	281
	Gunnison	0	10	1	0	1	0	123
	Hinsdale		0	0	0	0	0	2
	Montrose		17	0	4	10	0	401
	Ouray		0	0	0	1	0	29
	San Miguel		3	0	1	1	0	82
	Total	0	45	4	5	18	0	918
8	Jackson	0	0	0	0	0	0	1
	Larimer	8	105	1	0	20	0	1,901
	Total	8	105	1	0	20	0	1,902
9	Garfield	2	32	0	1	3	0	676
	Pitkin		3	0	0	1	0	111
	Rio Blanco		1	2	0	2	0	119
	Total	3	36	2	1	6	0	906
10	Pueblo	6	77	8	2	40	0	2,015
11	Chaffee	1	11	0	2	4	0	174
	Custer	0	0	0	0	3	0	32
	Fremont		12	1	0	4	0	401
	Park	1	1	1	0	5	0	109
	Total	2	24	2	2	16	0	716
	l							

Table 18: District Court Criminal Filings by Type, FY 2009

		Cruelty to			Bribery-		Bail	Child
District	Court Location	Animals	Arson	Assault	Tampering	Burglary		Abuse
12	Alamosa		0	31	0	27	0	2
	Conejos		0	7	0	10	0	0
	Costilla		0	0	0	7	0	0
	Mineral Rio Grande	0 0	0 1	0 29	0 0	0 23	0 0	0 0
	Saguache		0	6	0	1	0	0
	Total	0	1	73	0	68	0	2
	, o.u.	Ü	•	, 0	Ü	00	· ·	_
13	Kit Carson	0	0	9	2	11	7	1
	Logan	0	0	27	0	21	3	2
	Morgan		1	31	2	45	9	2
	Phillips		0	1	0	4	2	0
	Sedgwick		0	2	0	0	0	0
	Washington		0	6	0	3	0	1
	Yuma		0	4	0	6	2	0
	Total	0	1	80	4	90	23	6
14	Grand	0	0	25	0	18	4	0
	Moffat		0	20	Ö	19	36	2
	Routt		1	25	0	22	13	1
	Total	1	1	70	0	59	53	3
15	Baca		0	3	0	0	0	0
	Cheyenne		0	2	1	1	0	0
	Kiowa		0	1	0	0	0	0
	Prowers <i>Total</i>	0 <i>0</i>	0 <i>0</i>	8 14	0 1	11 <i>1</i> 2	0 <i>0</i>	0 <i>0</i>
	iolai	U	U	14	1	12	U	U
16	Bent	1	0	6	0	8	1	0
	Crowley	0	0	4	0	7	0	0
	Otero	0	1	25	0	26	1	0
	Total	1	1	35	0	41	2	0
47	Adama	2	2	264	7	220	7	21
17	Adams Broomfield		3 4	264 11	0	228 31	7 1	21 0
	Total	3	7	275	7	259	8	21
	70.0.7	Ü	•	270	,	200	Ŭ	
18	Arapahoe		8	222	3	184	14	10
	Douglas		1	53	1	66	15	5
	Elbert		1	5	4	11	1	1
	Lincoln	0	0	4	0	1	2	1
	Total	2	10	284	8	262	32	17
19	Weld	0	10	108	1	174	4	8
		,	_					_
20	Boulder	1	3	191	1	160	17	5
21	Mesa	0	3	117	0	129	23	5
22	Dolores	0	0	3	0	2	0	0
	Montezuma		1	22	1	21	3	1
	Total	0	1	25	1	23	3	1
_	State Total	28	93	3,020	70	2,976	374	149
Per	cent of State Total	0%	0%	8%	0%	8%	1%	0%

Table 18: District Court Criminal Filings by Type, FY 2009

		Criminal					Fugitive from	
District	Court Location	Mischief	Drugs	Escape		Forgery	Justice	Criminal
12	Alamosa		34	16	29	12	7	3
	Conejos		26	0	6	2	1	0
	Costilla		7	0	3	2	3	0
	Mineral	0	0	0	0	0	0	0
	Rio Grande		41	1	23	5	2	0
	Saguache		42	0	1	0	8	0
	Total	14	150	17	62	21	21	3
40	Kit Carson	2	17	0	0	0	40	0
13			17 50	0	0	0	12	0
	Logan		52 70	13 2	4	2	5	0
	Morgan		78	0	3	30	23	0
	Phillips Sedgwick		3 3	0	0 0	0 1	1 2	0
	Washington		3 7	0	0	2	3	0 0
	Yuma		8	0	0	2	4	0
	Total		168	15	7	37	5 0	0
	iotai	14	100	13	,	37	30	U
14	Grand	5	42	0	3	5	3	0
• •	Moffat		51	5	4	13	3	0
	Routt		45	0	7	6	6	1
	Total	16	138	5	14	24	12	1
	70147	, 0	700	Ü				•
15	Baca	1	14	0	0	0	7	0
	Cheyenne		0	0	1	0	2	0
	Kiowa		1	0	0	0	2	0
	Prowers		30	4	4	5	11	0
	Total	4	45	4	5	5	22	0
16	Bent	0	2	2	1	0	2	0
	Crowley	1	44	1	1	1	0	0
	Otero	2	13	1	8	12	5	0
	Total	3	59	4	10	13	7	0
17	Adams		1,033	144	93	96	91	0
	Broomfield		63	1	7	9	7	0
	Total	45	1,096	145	100	105	98	0
40	A	44	740	400	40	440	447	0
18	Arapahoe		748	123	19	112	117	0
	Douglas		138	6	14	20	18	0
	Elbert Lincoln	2 0	9 10	0 0	0 3	0 2	3 6	0 0
	Total	69	905	129	36	2 134	144	0
	i Otai	09	900	129	30	134	144	U
19	Weld	52	437	60	15	53	63	1
	TTOIG	OZ.	101	00	10	00	00	,
20	Boulder	44	436	49	33	50	53	2
21	Mesa	44	491	32	9	42	70	0
22	Dolores	0	1	0	0	0	2	0
	Montezuma		24	0	4	11	31	0
	Total	7	25	0	4	11	33	0
_	State Total		8,660	1,282	850 207	1,118	1,195	138
Per	cent of State Total	2%	22%	3%	2%	3%	3%	0%

Table 18: District Court Criminal Filings by Type, FY 2009

			Habitual				
District	Court Location	Homicide	Traffic	Incest	Impersonation	Kidnapping	Menacing
12	Alamosa		11	0	20	4	13
	Conejos		8	0	2	1	8
	Costilla		2	0	0	0	4
	Mineral Rio Grande		0 8	0 0	0 8	0 0	0 8
	Saguache		0	0	2	0	5
	Total	7	29	Ö	32	5	38
13	Kit Carson		1	0	4	0	4
	Logan Morgan		0 15	0 0	6 34	1 3	12 14
	Phillips		0	0	0	0	2
	Sedgwick		0	0	0	0	2
	Washington		4	0	0	0	3
	Yuma	0	1	0	5	0	3
	Total	3	21	0	49	4	40
14	Grand	0	2	0	0	2	5
	Moffat		4	0	4	1	10
	Routt		2	0	0	2	5
	Total	3	8	0	4	5	20
15	Baca	0	5	0	0	0	3
	Cheyenne	0	3	0	0	0	0
	Kiowa		0	0	2	0	0
	Prowers		9	0	9	1	6
	Total	0	17	0	11	1	9
16	Bent	1	0	0	1	0	6
	Crowley	0	1	0	2	0	2
	Otero		2	0	11	0	13
	Total	1	3	0	14	0	21
17	Adams	54	107	2	85	51	172
	Broomfield		6	0	6	0	12
	Total	56	113	2	91	51	184
18	Arapahoe	48	52	0	49	33	125
	Douglas		14	3	14	5	43
	Elbert		4	1	3	0	8
	Lincoln	0	3	0	3	1	3
	Total	56	73	4	69	39	179
19	Weld	20	114	2	197	14	62
20	Boulder	10	49	0	102	7	85
21	Mesa	9	58	9	109	21	90
22	Dolores	1	0	0	0	0	1
	Montezuma <i>Total</i>	3 <i>4</i>	11 11	0 <i>0</i>	4 <i>4</i>	0 <i>0</i>	20 21
	iolai	'	11	U	4	U	۷ ۱
Per	State Total cent of State Total	482 1%	934 2%	22 0%	1,219 3%	332 1%	1,738 4%

Table 18: District Court Criminal Filings by Type, FY 2009

District	Count Location	Criminal Non-	Obstruction of	Other	Public	Danissons	Dama a manku
District	Court Location	Support	Public Justice	Other	Indecency	Perjury	Pornography
12	Alamosa		0	26	0	0	0
	Conejos Costilla		0 0	6 4	0 0	0 0	0 0
	Mineral	0	0	0	0	0	0
	Rio Grande		0	19	0	0	0
	Saguache		0	7	0	0	0
	Total	Ö	Ö	62	Ö	Ö	Ö
			-		-	•	-
13	Kit Carson	0	0	19	0	0	0
	Logan		1	17	0	0	0
	Morgan	0	0	50	0	0	0
	Phillips	0	0	3	0	0	0
	Sedgwick		0	1	0	0	0
	Washington		0	13	0	0	0
	Yuma	0	0	3	0	0	0
	Total	0	1	106	0	0	0
		•	•		•	•	•
14	Grand		0	4	0	0	0
	Moffat	0	2	12	0	1	0
	Routt <i>Total</i>	0 <i>0</i>	1 3	18 <i>34</i>	0 <i>0</i>	0 1	0 <i>0</i>
	IOIAI	U	3	34	U	1	U
15	Baca	0	0	5	0	0	0
13	Cheyenne		0	4	0	0	0
	Kiowa	0	0	0	Ö	0	0
	Prowers	0	2	12	Ö	0	Ö
	Total	Ö	2	21	Ö	Ö	Ö
16	Bent	0	0	16	0	0	0
	Crowley	0	0	6	0	0	0
	Otero	0	0	17	0	0	0
	Total	0	0	39	0	0	0
					_	_	
17	Adams	0	30	165	0	0	0
	Broomfield		2	19	0	0	0
	Total	0	32	184	0	0	0
18	Arapahoe	0	3	242	0	0	0
10	Douglas		1	95	0	0	0
	Elbert		0	6	0	0	0
	Lincoln	0	0	2	0	0	0
	Total	0	4	345	0	0	0
19	Weld	0	0	471	0	0	0
20	Boulder	0	1	33	0	1	0
21	Mesa	0	0	130	0	0	0
00	5	_	0	0	^	0	0
22	Dolores Montezuma	0	0 2	0	0	0	0
	Montezuma <i>Total</i>	0 <i>0</i>	2	9 9	0 <i>0</i>	0 <i>0</i>	0 <i>0</i>
	i Ulai		۷	Э	U	U	U
	State Total	О	146	2,651	4	9	0
Per	cent of State Total		0%	7%	0%	0%	0%
			-		- 7 -		

Table 18: District Court Criminal Filings by Type, FY 2009

		Public Peace			Sex		
District	Court Location	and Order	Prostitution	Robbery	Offenses	Suppressed	Theft
12	Alamosa	0	0	1	6	0	19
	Conejos	4	0	0	2	0	6
	Costilla	0	0	0	2	0	2
	Mineral	0	0	0	0	0	0
	Rio Grande	8 0	0 0	1 0	5 3	0 0	23 5
	Saguache <i>Total</i>	12	0	2	3 18	0	5 55
	IOlai	12	U	2	10	U	55
13	Kit Carson	5	0	0	3	0	7
	Logan	1	0	0	14	0	21
	Morgan	0	0	3	16	0	44
	Phillips	0	0	0	0	0	5
	Sedgwick	0	0	0	0	0	0
	Washington	0	0	0	1	0	7
	Yuma	0	0	0	5	0	14
	Total	6	0	3	39	0	98
		_	_				
14	Grand	5	0	0	6	0	15
	Moffat	1	0	2	9	0	16
	Routt <i>Total</i>	0 6	0 <i>0</i>	0 2	6 21	0 <i>0</i>	28
	i Olai	0	U	2	21	U	59
15	Baca	1	0	0	0	0	4
10	Cheyenne	0	1	1	0	Ö	4
	Kiowa	0	0	0	0	0	0
	Prowers	3	0	2	6	0	17
	Total	4	1	3	6	0	25
16	Bent	0	0	0	4	0	3
	Crowley	0	0	0	3	0	3
	Otero	8	0	0	14	0	28
	Total	8	0	0	21	0	34
17	Adams	29	0	63	196	0	505
17	Broomfield	29	0	6	4	0	89
	Total	31	0	69	200	0	594
	70147	0,	Ü	00	200	Ü	007
18	Arapahoe	0	0	111	167	0	484
	Douglas	1	0	9	49	0	191
	Elbert	0	0	0	5	0	9
	Lincoln	1	0	2	6	0	7
	Total	2	0	122	227	0	691
4.0			•	0.0	50		400
19	Weld	0	0	36	59	0	409
20	Boulder	103	0	20	76	0	260
20	Boulder	103	U	28	76	U	369
21	Mesa	0	0	19	58	0	226
	Mesa		J	,,	50	J	220
22	Dolores	0	0	0	0	0	0
	Montezuma	15	0	4	13	0	30
	Total	15	0	4	13	0	30
_	State Total	308	13	828	1,968	0	5,762
Perd	cent of State Total	1%	0%	2%	5%	0%	15%

Table 18: District Court Criminal Filings by Type, FY 2009

				Vehicular	Vehicular	Carrying Concealed	Sealed	
District	Court Location	Tampering	Trespass	Assault	Homicide	Weapon	Case	Total
12	Alamosa		5	0	0	1	0	279
	Conejos	1	5	3	0	1	0	101
	Costilla		0	0	0	1	0	39
	Mineral		0	0	0	0	0	0
	Rio Grande	0	5	0	0	2	0	216
	Saguache	0	2	0	0	1	0	84
	Total	1	17	3	0	6	0	719
13	Kit Carson	3	1	0	0	1	0	109
	Logan	0	3	1	0	2	0	213
	Morgan		20	1	0	0	0	435
	Phillips	0	0	0	0	2	0	23
	Sedgwick	0	1	0	0	0	0	12
	Washington	0	0	1	0	0	0	54
	Yuma	0	0	2	0	0	0	59
	Total	5	25	5	0	5	0	905
14	Grand	1	11	2	0	1	0	159
	Moffat	0	7	1	1	3	0	235
	Routt	0	11	0	0	0	0	207
	Total	1	29	3	1	4	0	601
15	Васа		3	0	0	0	0	46
	Cheyenne	0	2	0	0	0	0	22
	Kiowa	0	0	0	0	0	0	6
	Prowers	0	2	0	0	2	0	147
	Total	0	7	0	0	2	0	221
16	Bent	0	2	0	0	0	0	56
	Crowley		0	0	0	1	0	84
	Otero	1	11	2	0	2	0	203
	Total	8	13	2	o	3	o	343
17	Adams	3	125	30	2	26	0	3,671
	Broomfield		11	2	0	1	0	305
	Total		136	32	2	27	Ö	3,976
18	Arapahoe	4	96	13	4	62	0	3,094
	Douglas		30	6	1	6	0	841
	Elbert	1	1	1	1	0	0	77
	Lincoln		3	0	0	4	0	65
	Total	6	130	20	6	72	0	4,077
19	Weld	9	87	8	3	12	0	2,489
20	Boulder	4	96	4	1	0	0	2,014
21	Mesa	16	64	7	4	36	0	1,821
22	Dolores	0	0	0	1	1	0	12
	Montezuma		6	1	2	8	0	255
	Total	1	6	1	3	9	0	267
Perd	State Total cent of State Total		1,398 4%	193 0%	50 0%	479 1%	0 0%	39,464 100%

Table 19: District Court Juvenile Filings by Type, FY 2009

						Consent
District	Court Location	Abandonment	Abuse or Mistreatment	Administrative Paternity Order	Administrative Support Order	for Marriage
1	Gilpin	<u> </u>	0	0	4	0
•	Jefferson		0	220	707	0
	Total	Ö	Ö	220	711	Ö
	70.4.7		Ŭ	220	• • • •	Ü
2	Denver Juvenile	0	0	627	1,019	2
3	Huerfano	0	0	6	20	0
	Las Animas	0	0	11	44	0
	Total	0	0	17	64	0
4	El Paso	0	0	213	326	1
	Teller	0	0	0	2	0
	Total	0	0	213	328	1
5	Clear Creek	0	0	3	8	0
	Eagle	1	0	3	30	0
	Lake		0	0	1	0
	Summit	0	0	2	4	0
	Total	1	0	8	43	0
6	Archuleta	0	0	2	14	0
	La Plata	0	0	14	0	0
	San Juan	0	0	0	0	0
	Total	0	0	16	14	0
7	Delta	0	0	2	32	2
	Gunnison	0	0	1	7	0
	Hinsdale	0	0	0	0	0
	Montrose	0	0	34	27	0
	Ouray	0	0	0	2	0
	San Miguel	0	0	0	1	0
	Total	0	0	37	69	2
8	Jackson	0	0	0	2	0
	Larimer	0	0	208	271	0
	Total	0	0	208	273	0
9	Garfield	0	0	26	64	0
	Pitkin	0	0	0	0	0
	Rio Blanco	0	0	2	4	0
	Total	0	0	28	68	0
10	Pueblo	0	0	57	189	0
11	Chaffee	0	0	4	21	0
	Custer	0	0	0	0	0
	Fremont	0	0	42	104	0
	Park	0	3	1	4	0
	Total	0	3	47	129	0

^{*}A detailed listing of Juvenile Delinquency filings by case type are found in Table 20 of this report.

Table 19: District Court Juvenile Filings by Type, FY 2009

		Child in Need		Expedited	Juvenile	Grandparent
District	Court Location	of Supervision	Neglect	Placement	Expungement	Visitation
1	Gilpin		6	2	0	0
	Jefferson		171	226	0	0
	Total	0	177	228	0	0
2	Denver Juvenile	0	254	481	7	0
3	Huerfano	0	3	8	0	0
	Las Animas	0	7	7	0	0
	Total	0	10	15	0	0
4	El Paso	0	272	337	79	0
	Teller	0	29	10	0	0
	Total	0	301	347	79	0
5	Clear Creek	0	3	4	1	0
3	Eagle		5	0	0	0
	Lake		4	2	Ö	0
	Summit		3	3	0	0
	Total	Ö	15	9	1	0
6	Archuleta	0	4	3	0	0
U	La Plata		11	11	0	0
	San Juan		0	0	0	0
	Total	Ö	15	14	Ö	Ö
7	Delta	0	15	10	0	0
•	Gunnison		6	7	0	0
	Hinsdale		2	0	0	0
	Montrose		26	14	Ö	0
	Ouray		1	0	Ö	0
	San Miguel		2	0	0	0
	Total	0	52	31	0	0
8	Jackson	0	0	0	0	0
-	Larimer	0	64	114	0	0
	Total	0	64	114	0	0
9	Garfield	0	14	9	0	0
-	Pitkin		1	2	0	0
	Rio Blanco		12	0	0	0
	Total	0	27	11	0	0
10	Pueblo	0	66	117	3	2
11	Chaffee	0	2	3	0	0
•	Custer		2	0	0	0
	Fremont		28	14	10	0
	Park		3	1	0	0
	Total	0	35	18	10	0

^{*}A detailed listing of Juvenile Delinquency filings by case type are found in Table 20 of this report.

Table 19: District Court Juvenile Filings by Type, FY 2009

District	Court Location	Lack of Proper Care	Child in Need of Oversight	Juvenile Other	Petition for Review of Need for Placement	Paternity	Support
1	Gilpin	0	0	0	0	0	1
	Jefferson	0	0	0	0	22	1
	Total	0	0	0	0	22	2
2	Denver Juvenile	0	0	43	4	36	1
3	Huerfano	0	0	0	0	2	0
-	Las Animas	0	0	0	0	2	7
	Total	0	0	0	0	4	7
4	El Paso	0	0	9	2	220	100
	Teller	0	0	2	2	1	4
	Total	0	0	11	4	221	104
_	Clear Creak	0	0	0	0	1	0
5	Clear Creek Eagle	0 0	0 0	0 0	0 2	1	0 3
	Lake	0	0	1	0	0	0
	Summit	0	0	2	0	7	0
	Total	0	0	3	2	9	3
	lotai	U	U	3	2	9	3
6	Archuleta	0	0	0	0	1	0
	La Plata	0	0	1	5	2	0
	San Juan	0	0	0	0	0	0
	Total	0	0	1	5	3	0
7	Delta	0	0	0	4	12	0
-	Gunnison	0	0	0	0	1	0
	Hinsdale	0	0	0	0	0	0
	Montrose	0	0	0	0	1	1
	Ouray	0	0	1	1	0	0
	San Miguel	0	0	0	0	1	0
	Total	0	0	1	5	15	1
8	Jackson	0	0	0	0	0	0
ŭ	Larimer	0	0	3	2	16	2
	Total	Ö	Ö	3	2	16	2
9	Garfield	0	0	4	0	1	1
	Pitkin	0	0	1	0	0	0
	Rio Blanco	0	0	0	0	0	0
	Total	0	0	5	0	1	1
10	Pueblo	0	0	2	8	50	28
11	Chaffee	0	0	0	0	3	1
	Custer	0	0	0	0	1	2
	Fremont	0	0	0	0	0	0
	Park	0	0	2	0	0	9
	Total	0	0	2	0	4	12

^{*}A detailed listing of Juvenile Delinquency filings by case type are found in Table 20 of this report.

Table 19: District Court Juvenile Filings by Type, FY 2009

District	Court Location	Truancy	Adoption	Confidential Intermediary	Juvenile Relinguishment	Total	Juvenile Delinquency Total*	Total
1	Gilpin	0	0	0	0	13	3	16
-	Jefferson		220	9	0	2,108	1,349	3,457
	Total	532	220	9	0	2,121	1,352	3,473
2	Denver Juvenile	461	378	59	0	3,372	1,552	4,924
3	Huerfano		0	0	0	48	38	86
	Las Animas	16	0	0	0	94	29	123
	Total	25	0	0	0	142	67	209
4	El Paso	472	375	0	0	2,406	1,671	4,077
	Teller	10	0	0	0	60	63	123
	Total	482	375	0	0	2,466	1,734	4,200
5	Clear Creek		30	0	0	50	11	61
	Eagle	5	0	0	0	50	132	182
	Lake	4	0	0	0	12	21	33
	Summit		0	0	0	21	60	81
	Total	9	30	0	0	133	224	357
6	Archuleta	0	0	0	0	24	87	111
	La Plata	3	0	0	0	47	92	139
	San Juan	0	0	0	0	0	3	3
	Total	3	0	0	0	71	182	253
7	Delta	0	0	0	0	77	92	169
	Gunnison	0	0	0	0	22	27	49
	Hinsdale	0	1	0	0	3	0	3
	Montrose	65	14	1	7	190	173	363
	Ouray	0	0	0	0	5	6	11
	San Miguel		0	0	0	4	7	11
	Total	65	15	1	7	301	305	606
8	Jackson	0	1	0	0	3	4	7
	Larimer	50	186	3	62	981	1,328	2,309
	Total	50	187	3	62	984	1,332	2,316
9	Garfield	23	0	0	0	142	153	295
	Pitkin	0	0	0	0	4	16	20
	Rio Blanco	0	0	0	0	18	18	36
	Total	23	0	0	0	164	187	351
10	Pueblo	222	76	1	5	826	364	1,190
11	Chaffee	2	0	0	0	36	40	76
	Custer	0	0	0	0	5	10	15
	Fremont	26	0	0	0	224	258	482
	Park	0	0	0	0	23	40	63
	Total	28	0	0	0	288	348	636

^{*}A detailed listing of Juvenile Delinquency filings by case type are found in Table 20 of this report.

Table 19: District Court Juvenile Filings by Type, FY 2009

Distric		Abandonment	Abuse or Mistreatment	Administrative Paternity Order	Administrative Support Order	Consent for Marriage
12	Alamosa		0	19	11	0
	Conejos		0	1	21	0
	Costilla		0	0	0	0
	Mineral		0	0	0	0
	Rio Grande		0	0	6	0
	Saguache	0	0	1	1	0
	Total	0	0	21	39	0
13	Kit Carson		1	2	15	0
	Logan		0	18	37	0
	Morgan		0	11	21	1
	Phillips		0	2	2	0
	Sedgwick		0	0	3	0
	Washington		0	2	3	0
	Yuma	0	0	1	20	0
	Total	0	1	36	101	1
14	Grand	-	0	0	9	0
	Moffat		0	13	17	0
	Routt		0	0	5	0
	Total	0	0	13	31	0
15	Baca	0	0	0	4	0
	Cheyenne	0	1	0	0	0
	Kiowa	0	0	0	4	0
	Prowers	0	0	11	44	1
	Total	0	1	11	52	1
16	Bent	0	0	9	9	0
	Crowley		0	0	0	0
	Otero		0	10	61	0
	Total	0	0	19	70	o
17	Adams	0	0	158	410	0
	Broomfield	0	0	20	46	0
	Total	0	0	178	456	0
18	Arapahoe		0	179	556	2
	Douglas		0	4	13	0
	Elbert	0	0	1	10	0
	Lincoln		0	1	8	0
	Total	0	0	185	587	2
19	Weld	0	0	112	392	1
20	Boulder	0	0	57	354	2
21	Mesa	0	0	105	228	0
22	Dolores	0	0	0	1	0
	Montezuma	0	0	0	0	2
	Total	0	0	0	1	2
	State Total	1	5	2,215	5,218	14
	Percent of State Total		0%	7%	16%	0%

^{*}A detailed listing of Juvenile Delinquency filings by case type are found in Table 20 of this report.

Table 19: District Court Juvenile Filings by Type, FY 2009

Distric	t Court Location	Child in Need of Supervision	Dependency & Neglect	Expedited Placement	Juvenile	Grandparent Visitation
					Expungement	
12	Alamosa		12	21 6	0 1	0 0
	Conejos Costilla		6 1	0	0	0
	Mineral		0	0	0	0
	Rio Grande		10	5	0	0
	Saguache		3	3	0	0
	Total	0	32	35	1	0
	lotai	U	32	30	1	U
13	Kit Carson	0	0	5	0	0
	Logan		11	20	0	0
	Morgan		12	25	0	0
	Phillips		1	0	0	0
	Sedgwick		2	0	0	0
	Washington		5	2	Ö	Ö
	Yuma		1	5	0	0
	Total	Ö	32	57	o O	Ö
	rotar		32	01	O	O
14	Grand	0	3	2	0	0
	Moffat		6	2	Ö	Ö
	Routt		3	3	0	0
	Total	0	12	7	0	0
	lotai		12	,	U	U
15	Baca	0	2	0	0	0
	Cheyenne		0	0	0	0
	Kiowa		Ö	Ö	Ö	Ö
	Prowers		6	4	Ö	Ö
	Total	0	8	4	0	Ö
	rotar		O	7	O	O
16	Bent	0	6	2	0	0
. •	Crowley		2	2	0	0
	Otero		34	_ 15	0	0
	Total	0	42	19	0	Ö
				-		-
17	Adams	0	129	229	11	1
	Broomfield		10	11	18	1
	Total	0	139	240	29	2
18	Arapahoe	0	130	166	15	1
	Douglas	0	22	21	38	0
	Elbert	0	8	4	0	0
	Lincoln	0	4	6	0	0
	Total	0	164	197	53	1
19	Weld	0	69	109	0	0
20	Boulder	0	76	85	0	0
21	Mesa	0	57	52	0	0
22	Dolores		1	0	0	0
	Montezuma		9	4	0	0
	Total	0	10	4	0	0
	State Total		1,657	2,194	183	5
	Percent of State Total	0%	5%	7 %	1%	0%

^{*}A detailed listing of Juvenile Delinquency filings by case type are found in Table 20 of this report.

Table 19: District Court Juvenile Filings by Type, FY 2009

Distric	t Court Location	Lack of Proper Care	Child in Need of Oversight	Juvenile Other	Petition for Review of Need for Placement	Paternity	Support
12	Alamosa	0	0	2	1	1	0
	Conejos	0	0	0	0	0	2
	Costilla	0	2	0	0	0	0
	Mineral		0	0	0	0	1
	Rio Grande	0	0	0	0	1	39
	Saguache		0	0	0	0	3
	Total	0	2	2	1	2	<i>4</i> 5
			_	_		_	.0
13	Kit Carson	0	0	0	0	0	0
	Logan	_	0	2	0	4	0
	Morgan		Ö	0	5	2	0
	Phillips		0	0	1	0	0
	Sedgwick		0	0	0	0	0
	Washington		0	1	0	1	0
					0	1	
	Yuma <i>Total</i>		0	0 3		1 8	0
	lotai	0	0	3	6	8	0
14	Grand	0	0	0	1	3	0
14		_		0	0	0	
	Moffat		0				0
	Routt		0	2	0	3	6
	Total	0	0	2	1	6	6
4-	_		•	•	•	•	•
15	Baca		0	0	0	0	0
	Cheyenne	0	0	0	0	0	0
	Kiowa		0	0	0	0	0
	Prowers	0	0	0	0	8	8
	Total	0	0	0	0	8	8
16	Bent		0	0	0	2	1
	Crowley	0	0	1	0	5	17
	Otero	0	0	2	0	6	7
	Total	0	0	3	0	13	25
17	Adams	0	0	35	0	55	10
	Broomfield		0	0	0	7	0
	Total	0	0	35	0	62	10
18	Arapahoe		0	2	0	63	11
	Douglas	0	0	2	0	25	1
	Elbert		0	1	0	0	0
	Lincoln	0	0	0	1	0	20
	Total	1	0	5	1	88	32
19	Weld	0	0	12	4	44	91
			•	40	^	40	•
20	Boulder	0	0	42	0	12	0
			^	4	^	•	0.4
21	Mesa	1	0	1	0	8	24
	B.1		0	^	0	4	4
22	Dolores		0	0	0	1	1
	Montezuma	1	0	1	1	3	34
	Total	1	0	1	1	4	35
	04-4- T-4-4	_	•	477	44	606	407
	State Total		2	177	44	636	437
	Percent of State Total	0%	0%	1%	0%	2%	1%

^{*}A detailed listing of Juvenile Delinquency filings by case type are found in Table 20 of this report.

Table 19: District Court Juvenile Filings by Type, FY 2009

							Juvenile	
				Confidential	Juvenile		Delinquency	
Distric				Intermediary	Relinquishment	Total	Total*	Total
12	Alamosa	18	11	0	8	104	42	146
	Conejos	5	0	0	0	42	19	61
	Costilla	0	0	0	0	3 1	10	13
	Mineral Rio Grande	0 0	0 0	0 0	0 0	61	1 83	2 144
	Saguache		0	0	0	11	20	31
	Total	23	11	0	8	222	175	397
	70147		• •	Ü	· ·		7.0	007
13	Kit Carson	3	0	0	0	26	10	36
	Logan		0	0	0	98	62	160
	Morgan	41	15	0	0	133	84	217
	Phillips	0	1	0	0	7	8	15
	Sedgwick		2	0	0	7	1	8
	Washington		2	0	0	16	17	33
	Yuma	0	1	0	1	30	19	49
	Total	50	21	0	1	317	201	518
1.1	Grand	_	0	0	0	10	22	5 0
14	Moffat	0 1	0 12	0 0	0 4	18 55	32 55	50 110
	Routt	0	0	0	0	22	45	67
	Total	1	12	0	4	95	132	227
	rotar	'	12	O	7	33	102	ZZ,
15	Baca	0	0	0	0	6	6	12
	Cheyenne	0	0	0	0	1	3	4
	Kiowa	0	0	0	0	4	0	4
	Prowers	1	0	0	0	83	19	102
	Total	1	0	0	0	94	28	122
16	Bent	0	7	0	0	36	16	52
	Crowley	1	0	0	0	28	3	31
	Otero	18	13	1	1	168	79	247
	Total	19	20	1	1	232	98	330
17	Adams	256	267	0	24	1,585	782	2,367
17	Broomfield	10	10	0	1	134	97	2,307
	Total	266	277	0	25	1,719	8 7 9	2,598
	7 3 44			· ·		.,	0.0	_,,,,,
18	Arapahoe	257	325	0	48	1,755	1,181	2,936
	Douglas		0	0	0	138	713	851
	Elbert		0	0	0	26	60	86
	Lincoln		0	0	0	40	16	56
	Total	270	325	0	48	1,959	1,970	3,929
19	Weld	363	145	1	0	1,343	1,285	2,628
20	Boulder	225	145	0	29	1,027	721	1,748
21	Mesa	86	0	0	0	562	425	987
22	Dolores	0	0	0	0	4	1	5
	Montezuma	9	0	0	0	64	106	170
	Total	9	0	0	0	68	107	175
	State Total Percent of State Total	3,213 10%	2,237 7%	75 0%	190 1%	18,506 58%	13,668 42%	32,174 100%

^{*}A detailed listing of Juvenile Delinquency filings by case type are found in Table 20 of this report.

Table 20: District Court Juvenile Delinquency Filings by Type, FY 2009

District	Court Location	Arson	Assault	Burglary	Child Abuse	Change of Venue After Adjudication	Change of Venue Converted Case	Criminal Mischief	Cruelty to Animals
1	Gilpin	0	1	0	0	0	0	2	0
	Jefferson	29	199	99	3	91	4	83	0
	Total	29	200	99	3	91	4	85	0
2	Denver Juvenile	5	141	207	1	291	0	173	0
3	Huerfano	2	6	3	0	3	0	2	0
·	Las Animas	0	1	8	0	1	0	1	Ő
	Total	2	7	11	0	4	0	3	0
4	El Paso	11	245	164	1	29	0	132	1
	Teller	1	9	13	0	1	0	1	0
	Total	12	254	177	1	30	0	133	1
5	Clear Creek	0	2	1	0	2	0	1	0
	Eagle	0	19	18	0	4	0	13	0
	Lake	0	2	3	0	1	0	0	0
	Summit	Ö	5	3	Ö	2	Ö	8	Ö
	Total	Ö	28	25	Ö	9	Ö	22	o
	70.07	Ü	20	20	Ü	Ŭ	Ü		Ü
6	Archuleta	1	77	0	0	0	0	0	0
	La Plata	0	14	8	0	7	0	4	0
	San Juan	0	1	2	0	0	0	0	0
	Total	1	92	10	0	7	0	4	0
7	Delta	1	18	10	0	3	0	13	2
	Gunnison	0	1	0	0	0	0	0	0
	Hinsdale	0	0	0	0	0	0	0	0
	Montrose	3	25	20	1	0	0	8	0
	Ouray	0	1	0	0	0	0	1	0
	San Miguel	Ö	2	Ö	Ö	1	Ö	0	Ō
	Total	4	47	30	1	4	0	22	2
8	Jackson	0	0	3	0	0	0	0	0
	Larimer	10	101	40	2	54	0	109	0
	Total	10	101	43	2	54	0	109	0
9	Garfield	0	22	16	1	8	0	21	1
	Pitkin	0	2	1	0	1	0	1	0
	Rio Blanco	0	1	2	0	0	0	1	0
	Total	0	25	19	1	9	0	23	1
10	Pueblo	1	64	28	1	22	0	26	0
11	Chaffee	0	3	19	0	3	0	0	0
	Custer	0	2	2	0	0	0	0	Ő
	Fremont	0	36	17	0	11	0	18	0
	Park	1	5	6	0	1	0	3	Ö
	Total	1	4 6	44	0	15	o	21	Ö
	, 0.01	•	.0	.,	v	, ,	Č		V

Table 20: District Court Juvenile Delinquency Filings by Type, FY 2009

		Curfew	Delinquent Case Remanded from Criminal						
District	Court Location	Violation	Court	Drugs	Escape	Fraud	Forgery	Homicide	Harassment
1	Gilpin		0	0	0	0	0	0	0
	Jefferson <i>Total</i>		0 <i>0</i>	60 <i>60</i>	16 <i>16</i>	0 <i>0</i>	14 1 <i>4</i>	1 1	68 68
			· ·						00
2	Denver Juvenile	0	0	103	8	2	1	11	18
3	Huerfano	0	0	2	0	0	0	0	2
	Las Animas		0	1	0	0	0	2	0
	Total	0	0	3	0	0	0	2	2
4	El Paso	0	0	65	9	6	5	9	100
	Teller	0	0	3	0	0	1	0	4
	Total	0	0	68	9	6	6	9	104
5	Clear Creek	0	0	0	0	0	0	0	1
	Eagle	0	0	4	0	0	1	0	5
	Lake		0	0	0	0	0	0	5
	Summit		0	5	0	0	1	0	4
	Total	0	0	9	0	0	2	0	15
6	Archuleta	0	0	0	0	0	0	0	2
	La Plata		0	3	0	0	2	0	4
	San Juan		0	0	0	0	0	0	0
	Total	0	0	3	0	0	2	0	6
7	Delta		0	4	2	0	1	0	9
	Gunnison		0	4	0	0	0	0	2
	Hinsdale		0	0	0 2	0	0 3	0 2	0
	Montrose Ouray		0 0	4 0	0	0 0	0	0	4 0
	San Miguel		Ö	1	0	0	1	0	1
	Total		0	13	4	0	5	2	16
8	Jackson	0	0	0	0	0	0	0	0
	Larimer		21	219	0	0	0	1	96
	Total	0	21	219	0	0	0	1	96
9	Garfield	0	0	6	1	0	0	0	5
	Pitkin	0	0	2	0	0	0	0	1
	Rio Blanco		0	0	0	0	1	0	0
	Total	0	0	8	1	0	1	0	6
10	Pueblo	0	1	24	2	1	0	6	12
11	Chaffee		0	0	0	0	1	0	1
	Custer		0	0	0	0	0	0	0
	Fremont		0	26	0	0	0	0	18
	Park <i>Total</i>		0 <i>0</i>	7 33	0 <i>0</i>	0 <i>0</i>	0 1	0 <i>0</i>	4 23
	iolai		U	55	U	U	,	U	23

Table 20: District Court Juvenile Delinquency Filings by Type, FY 2009

					Municipal			
					Charge Other			
District	Court Location	Incest	Impersonation	Kidnapping	Than Curfew Violation	Menacing	Other	Perjury
1	Gilpin	0	0	0	0	0	0	0
	Jefferson	5	1	0	0	34	196	0
	Total	5	1	0	0	34	196	0
2	Denver Juvenile	1	0	3	1	29	89	0
3	Huerfano	0	1	0	0	1	1	0
	Las Animas	0	0	0	0	4	6	0
	Total	0	1	0	0	5	7	0
4	El Paso	4	20	6	0	61	153	0
	Teller	0	1	0	0	5	8	0
	Total	4	21	6	0	66	161	0
5	Clear Creek	0	0	0	0	0	0	0
-	Eagle		2	0	0	1	10	0
	Lake	0	0	0	0	2	6	0
	Summit		0	0	0	0	5	0
	Total	1	2	0	0	3	21	0
6	Archuleta	0	1	0	0	0	0	0
	La Plata	0	0	0	0	4	7	0
	San Juan	0	0	0	0	0	0	0
	Total	0	1	0	0	4	7	0
7	Delta	0	0	0	0	2	2	0
	Gunnison		0	0	0	2	4	0
	Hinsdale	0	0	0	0	0	0	0
	Montrose		0	0	0	4	22	0
	Ouray	0	0	0	0	0	1	0
	San Miguel		0	0	0	0	0	0
	Total	0	0	0	0	8	29	0
8	Jackson	0	0	0	0	0	1	0
	Larimer	0	3	0	0	13	214	0
	Total	0	3	0	0	13	215	0
9	Garfield	0	3	0	0	5	3	0
	Pitkin	0	0	0	0	0	2	0
	Rio Blanco		0	0	0	4	0	0
	Total	0	3	0	0	9	5	0
10	Pueblo	1	5	0	0	17	19	0
11	Chaffee	0	0	0	0	0	2	0
	Custer	0	0	0	0	0	0	0
	Fremont		0	0	0	12	23	0
	Park	0	0	0	0	1	0	0
	Total	1	0	0	0	13	25	0
		•						

Table 20: District Court Juvenile Delinquency Filings by Type, FY 2009

		Possession of Alcohol by		Public Peace and			
District	Court Location	Minor	Pornography	Order	Prostitution	Robbery	Runaway
1	Gilpin	0	0	0	0	0	0
	Jefferson	0	0	0	2	19	0
	Total	0	0	0	2	19	0
2	Denver Juvenile	0	0	20	6	85	26
3	Huerfano	0	0	1	0	0	0
	Las Animas	0	0	0	0	0	0
	Total	0	0	1	0	0	0
4	El Paso	7	0	31	0	46	0
4	Teller		0	0	0	0	0
	Total	7	0	31	0	46	0
	IOlai	,	U	31	U	40	U
5	Clear Creek	0	0	0	0	0	0
	Eagle		0	7	0	0	0
	Lake	1	0	0	0	0	0
	Summit	2	0	0	0	3	0
	Total	3	0	7	0	3	0
6	Archuleta	0	0	0	0	0	0
U	La Plata		0	0	0	0	0
	San Juan		0	0	0	0	0
	Total	Ö	Ö	0	o	0	0
_		_	_				_
7	Delta		0	4	0	0	0
	Gunnison		0	2	0	0	0
	Hinsdale	0	0	0 7	0	0	0
	Montrose	4	0		0	4	0
	Ouray San Miguel	0 0	0 0	0 0	0 0	0 0	0 0
	Total	6	0	13	0	4	0
	70147		Ü	,0	Ü	•	· ·
8	Jackson	0	0	0	0	0	0
	Larimer	101	0	10	0	0	0
	Total	101	0	10	0	0	0
9	Garfield	2	0	2	0	12	0
	Pitkin	1	0	0	0	0	0
	Rio Blanco	0	0	0	0	0	0
	Total	3	0	2	0	12	0
10	Pueblo	4	0	8	0	11	0
11	Chaffee	4	0	0	0	0	0
11	Custer	1 1	0 0	0	0 0	0	0 0
	Fremont	1 48	0	0	0	0	0
	Park	0	0	0	0	0	0
	Total	50	0	0	0	0	0
	, otar		Ü	J	v	J	J

Table 20: District Court Juvenile Delinquency Filings by Type, FY 2009

District	Court Location	Sex Offenses	Theft	Tampering	Trespass	Vehicular Assault	Vehicular Homicide	Weapon	Total
1	Gilpin	0	0	0	0	0	0	0	3
	Jefferson	63	222	4	106		0	29	ა 1,349
	Jenerson Total	63	222	4	106	1 1	0	29 29	
	lotai	03	222	4	100	1	U	29	1,352
2	Denver Juvenile	67	133	0	71	0	0	60	1,552
3	Huerfano	1	11	0	1	0	0	1	38
	Las Animas	0	2	0	1	0	0	2	29
	Total	1	13	0	2	0	0	3	67
4	El Paso	81	335	6	89	1	0	54	1,671
	Teller	2	6	0	3	0	0	5	63
	Total	83	341	6	92	1	0	59	1,734
5	Clear Creek	0	1	0	3	0	0	0	11
	Eagle	3	31	0	13	0	0	0	132
	Lake	0	1	0	0	0	0	0	21
	Summit	2	17	0	2	0	0	1	60
	Total	5	50	0	18	0	0	1	224
6	Archuleta	1	3	0	2	0	0	0	87
	La Plata	8	12	0	18	0	0	1	92
	San Juan	0	0	0	0	0	0	0	3
	Total	9	15	0	20	0	0	1	182
7	Delta	0	11	0	7	0	0	1	92
	Gunnison	0	8	0	3	0	0	1	27
	Hinsdale	0	0	0	0	0	0	0	0
	Montrose	3	29	0	22	0	0	6	173
	Ouray	1	2	0	0	0	0	0	6
	San Miguel	0	1	0	0	0	0	0	7
	Total	4	51	0	32	0	0	8	305
8	Jackson	0	0	0	0	0	0	0	4
	Larimer	28	178	2	96	1	0	29	1,328
	Total	28	178	2	96	1	0	29	1,332
9	Garfield	10	23	1	8	0	0	3	153
	Pitkin	0	5	0	0	0	0	0	16
	Rio Blanco		1	0	7	0	0	1	18
	Total	10	29	1	15	0	0	4	187
10	Pueblo	17	58	0	22	1	0	13	364
11	Chaffee	1	4	1	3	0	0	1	40
	Custer	1	3	0	0	0	0	1	10
	Fremont		28	0	8	0	0	3	258
	Park	2	6	0	2	0	0	2	40
	Total	13	41	1	13	0	0	7	348

							Change of		
					Child	Change of Venue After	Venue Converted	Criminal	Cruelty to
Distric	t Court Location	Arson	Assault	Burglary	Abuse	Adjudication	Case	Mischief	Animals
12	Alamosa	2	8	3	0	8	0	1	0
	Conejos	0	0	2	0	6	0	3	0
	Costilla	0	5	0	0	1	0	1	0
	Mineral		0 12	0	0	0	0 0	0	0
	Rio Grande Saguache	0 0	3	1 0	1 0	2 1	0	3 6	0 0
	Total	2	28	6	1	18	0	14	0
	70147	_	20	Ü	,	70	Ü		Ü
13	Kit Carson	0	0	1	0	1	0	2	0
	Logan	5	15	5	1	1	0	9	0
	Morgan	2	15	13	0	3	0	8	0
	Phillips		0	2	0	1	0	1	0
	Sedgwick		0	0	0	0	0	0	0
	Washington	0	0	4	0	0	0	4	0
	Yuma	0 7	2	9	0	1	0	0	0
	Total	/	32	34	1	7	0	24	0
14	Grand	0	4	9	0	1	0	6	0
	Moffat	0	16	4	0	5	0	0	0
	Routt	0	4	0	0	0	0	4	0
	Total	0	24	13	0	6	0	10	0
	_					_	_	_	_
15	Baca	0	0 0	2	0	0	0	0	0
	Cheyenne Kiowa	0 0	0	0 0	0 0	0 0	0 0	0 0	0 0
	Prowers	0	1	1	0	0	0	1	0
	Total	0	1	3	0	0	o	1	o
				-					
16	Bent	0	2	2	0	2	0	5	0
	Crowley	0	0	0	0	0	0	0	0
	Otero	0	13	13	0	4	0	7	0
	Total	0	15	15	0	6	0	12	0
17	Adams	4	90	90	1	199	0	48	1
	Broomfield	0	9	2	0	20	0	7	0
	Total	4	99	92	1	219	0	55	1
		_			_		_		
18	Arapahoe		128	142	1	141	0	63	1
	Douglas	10	76	30	0	19	0 0	55	0
	Elbert Lincoln	0 0	3 1	16 2	1 0	4 0	0	1 3	2 0
	Total	12	208	190	2	164	0	122	3
	70101	12	200	750	2	104	Ü	122	3
19	Weld	18	150	65	1	83	0	89	0
		45	70		,		•	- 4	
20	Boulder	15	79	53	1	37	0	54	0
21	Mesa	7	69	37	1	10	0	42	0
22	Dolores	0	0	0	0	1	0	0	0
	Montezuma	2	19	6	0	1	0	15	0
	Total	2	19	6	0	2	0	15	0
	State Total Percent of State Total		1,729 13%	1,207 9%	18 0%	1,088 8%	4 0%	1,059 8%	8 0%

Table 20: District Court Juvenile Delinquency Filings by Type, FY 2009

	Ī								
			Delinquent Case Remanded						
			from						
Distric	ct Court Location	Curfew Violation	Criminal Court	Drugs	Escape	Fraud	Forgery	Homicide	Harassment
12	Alamosa	0	0	1	1	0	0	1	2
	Conejos		0	1	0	0	0	0	2
	Costilla	_	0	1	0	0	0	0	2
	Mineral		0	0	0	0	0	0	0
	Rio Grande		0	13	0	0	1	0	6
	Saguache		0	1	0	0	0	0	2
	Total	0	0	17	1	0	1	1	14
13	Kit Carson		0	1	0	0	0	0	1
	Logan		0	3	3	0	0	0	2
	Morgan		0	3	0	0	0	0	6
	Phillips		0	0	0	0	0	0	0
	Sedgwick Washington		0 0	0	0 0	0 0	0 0	0 0	0
	Washington Yuma		0	2 0	0	0	0	0	0 0
	Total		0	9	3	0	0	0	9
14	Grand	0	0	4	0	0	0	0	0
	Moffat		0	0	0	0	2	0	2
	Routt		0	5	1	0	0	0	2
	Total		0	9	1	0	2	0	4
15	Baca		0	1	0	0	0	0	0
	Cheyenne		0	0	0	0	0	0	0
	Kiowa	0	0	0	0	0	0	0	0
	Prowers		0	3	1	0	0	0	3
	Total	0	0	4	1	0	0	0	3
16	Bent	0	0	0	0	0	0	0	0
	Crowley	0	0	0	0	0	0	0	0
	Otero	0	0	3	0	2	1	0	5
	Total	0	0	3	0	2	1	0	5
17	Adams		0	49	0	2	4	4	21
	Broomfield		0	6	0	0	0	0	6
	Total	0	0	55	0	2	4	4	27
18	Arapahoe	0	0	81	10	0	9	5	17
	Douglas	0	0	87	1	1	6	1	45
	Elbert	0	0	5	0	0	0	0	2
	Lincoln		0	0	0	0	0	0	1
	Total	0	0	173	11	1	15	6	65
19	Weld	0	0	113	0	0	1	1	29
20	Boulder	0	0	78	2	1	3	0	51
21	Mesa	0	0	20	13	0	1	0	15
22	Dolores	0	0	0	0	0	0	0	0
	Montezuma		0	5	0	0	0	0	2
	Total	0	0	5	0	0	0	0	2
	State Total Percent of State Total		22 0%	1,029 8%	72 1%	15 0%	60 0%	44 0%	590 4%
	•								

					Manufatual			
					Municipal Charge Other			
					Than Curfew			
District	t Court Location	Incest	Impersonation	Kidnapping	Violation	Menacing	Other	Perjury
12	Alamosa	0	0	0	0	2	4	0
	Conejos	0	0	0	0	1	0	0
	Costilla	0	0	0	0	0	0	0
	Mineral	0	0	0	0	0	0	0
	Rio Grande	1	0	0	0	1	4	0
	Saguache	0	0	0	0	0	2	0
	Total	1	0	0	0	4	10	0
40	V:t 0		0	0	0	0	0	0
13	Kit Carson	0	0	0	0	0	0	0
	Logan Morgan	0 0	0 1	0 0	0 0	3 3	5 13	0 0
	Phillips	0	0	1	0	0	0	0
	Sedgwick	Ö	0	0	0	Ö	0	0
	Washington	Ö	0	0	0	1	2	0
	Yuma	0	0	0	0	1	0	0
	Total	0	1	1	0	8	20	0
14	Grand	0	0	0	0	1	0	0
	Moffat	4	0	0	0	1	1	0
	Routt	0	0	0	0	1	2	0
	Total	4	0	0	0	3	3	0
15	Dana		0	0	0	0	4	0
15	Baca Cheyenne	0	0 0	0 0	0 0	0 0	1 0	0 0
	Kiowa	0	0	0	0	0	0	0
	Prowers	0	0	0	0	2	0	0
	Total	Ö	Ö	0	o	2	1	Ö
			· ·	· ·	· ·	_	•	Ū
16	Bent	0	0	0	0	0	1	0
	Crowley	0	0	0	0	0	2	0
	Otero	0	0	0	0	4	6	0
	Total	0	0	0	0	4	9	0
47	Adama		4	0	0	40	20	0
17	Adams Broomfield	0	1 0	0 0	0 0	16 9	38 5	0 0
	Total	0	1	0	0	9 25	43	0
	Total		1	U	Ü	20	70	O
18	Arapahoe	0	5	2	0	30	119	0
	Douglas	0	3	3	0	14	73	0
	Elbert	0	0	0	0	1	4	1
	Lincoln	0	0	0	0	1	3	0
	Total	0	8	5	0	46	199	1
40	347.1.1			0	•	20	0.40	0
19	Weld	0	9	0	0	32	246	0
20	Boulder	1	8	2	0	23	47	0
20	Boulder	,	O	2	Ü	20	71	O
21	Mesa	3	10	2	0	17	40	0
22	Dolores	0	0	0	0	0	0	0
	Montezuma	0	0	0	0	10	14	0
	Total	0	0	0	0	10	14	0
	State Total	22	74	19	1	375	1,406	1
	Percent of State Total		74 1%	0%	0%	375 3%	1,406	0%
	r Groent Or State Total	1 0/0	1 /0	0 /0	0 /0	3/0	10/0	0 /0

		Possession of Alcohol by		Public Peace and			
Distric	t Court Location	Minor	Pornography	Order	Prostitution	Robbery	Runaway
12	Alamosa	0	0	0	0	0	0
	Conejos	0	0	1	0	0	0
	Costilla	0	0	0	0	0	0
	Mineral Rio Grande	0 32	0 0	0 3	0 0	0 0	0 0
	Saguache	0	0	0	0	0	0
	Total	32	0	4	0	0	0
	70147	02	Ü	•	Ü	U	Ü
13	Kit Carson	0	0	2	0	0	0
	Logan	0	0	0	0	0	0
	Morgan	1	0	0	0	1	0
	Phillips	0	0	0	0	0	0
	Sedgwick	0	0	0	0	0	0
	Washington	0	0	0	0	0	0
	Yuma	0	0	0	0	0	0
	Total	1	0	2	0	1	0
14	Grand	0	0	1	0	0	0
14	Moffat	0	0	0	0	0	0
	Routt	2	0	0	0	0	0
	Total	2	0	1	o	0	0
		_	· ·	•	· ·	ū	· ·
15	Baca	0	0	0	0	0	0
	Cheyenne	0	0	2	0	0	0
	Kiowa	0	0	0	0	0	0
	Prowers	1	0	1	0	0	0
	Total	1	0	3	0	0	0
				_		_	
16	Bent	0	0	0	0	0	0
	Crowley Otero	0 2	0 0	0 1	0 0	0 1	0 0
	Total	2	0	1	0	1	0
	Total	2	U	,	U	,	U
17	Adams	0	0	9	0	18	0
	Broomfield	0	0	0	0	1	0
	Total	0	0	9	0	19	0
18	Arapahoe	2	0	11	0	71	0
	Douglas	13	0	39	0	7	0
	Elbert	1	0	0	0	0	0
	Lincoln	2	0	0	0	0	0
	Total	18	0	50	0	78	0
19	Weld	6	0	0	0	8	0
20	Boulder	8	0	20	0	2	0
	200,000		•	_0	Ü	-	•
21	Mesa	0	0	0	0	1	0
22	Dolores	0	0	0	0	0	0
	Montezuma	2	0	0	0	0	0
	Total	2	0	0	0	0	0
			-		_		
	State Total Percent of State Total	246 2%	0 0%	182 1%	8 0%	290 2%	26 0%

District	Court Location	Sex Offenses	Theft	Tampering	Trespass	Vehicular Assault	Vehicular Homicide	Weapon	Total
12	Alamosa	3	3	0	1	0	0	2	42
	Conejos	0	3	0	0	0	0	0	19
	Costilla	0	0	0	0	0	0	0	10
	Mineral	1	0	Ö	0	Ö	0	0	1
	Rio Grande	1	1	0	1	0	0	0	83
	Saguache	0	5	0	0	0	0	0	20
	Total	5	12	0	2	0	0	2	175
13	Kit Carson	1	1	0	0	0	0	0	10
	Logan	2	5	0	1	0	0	2	62
	Morgan	5	7	1	1	0	0	1	84
	Phillips	2	0	0	1	0	0	0	8
	Sedgwick	1	0	0	0	0	0	0	1
	Washington	0	2	0	2	0	0	0	17
	Yuma	3	3	0	0	0	0	0	19
	Total	14	18	1	5	0	0	3	201
14	Grand	0	5	0	0	0	0	1	32
	Moffat	1	9	1	7	0	0	2	55
	Routt	1	18	0	5	0	0	0	45
	Total	2	32	1	12	0	0	3	132
15	Baca	2	0	0	0	0	0	0	6
15		2	0	0			0		6
	Cheyenne	0	1	0	0	0	0	0	3
	Kiowa	0	0	0	0	0	0	0	0
	Prowers	2	2	0	1	0	0	0	19
	Total	4	3	0	1	0	0	0	28
16	Bent	1	0	0	3	0	0	0	16
	Crowley	1	Ö	Ö	0	Ö	Ö	0	3
	Otero	2	11	0	3	0	0	1	79
									98
	Total	4	11	0	6	0	0	1	
17	Adams	36	72	0	60	0	0	19	782
	Broomfield	9	13	0	10	0	0	0	97
	Total	<i>4</i> 5	85	0	70	0	0	19	879
18	Arapahoe	52	189	3	55	2	1	39	1,181
	Douglas	30	144	1	37	0	0	18	713
	Elbert		14	Ö	0	0	Ö	0	60
		-	1		2			0	16
	Lincoln <i>Total</i>	0 <i>87</i>	348	0 <i>4</i>	2 94	0 2	0 1	57	1,970
40									
19	Weld		256	3	116	0	0	25	1,285
20	Boulder	33	143	0	50	0	0	10	721
21	Mesa	23	69	5	34	0	0	6	425
22	Dolores	0	0	0	0	0	0	0	1
	Montezuma	7	18	Ō	1	Ö	Ö	4	106
	Total	7	18	o	1	Ö	o	4	107
F	State Total Percent of State Total	558 4%	2,126 16%	28 0%	878 6%	6 0%	1 0%	344 3%	13,668 100%

Table 21: District Court Mental Health Filings by Type, FY 2009

istrict	Court Location		Developmentally Disabled	Evaluation	Long Term Certification	Long Term Change of Venue	Other	Short Term	72 Hour Hold	Total
1	Gilpin	0	0	0	0	0	0	2	4	6
	Jefferson	17	4	10	2	1	0	427	0	461
	Total	17	4	10	2	1	0	<i>4</i> 29	4	467
2	Denver Probate	45	2	10	0	0	2	994	0	1,053
3	Huerfano	0	0	0	0	0	0	0	0	0
	Las Animas	0	0	0	1	1	0	7	0	9
	Total	0	0	0	1	1	0	7	0	9
4	El Paso	14	1	3	1	0	0	453	0	472
	Teller	0	0	0	0	0	0	5	0	5
	Total	14	1	3	1	0	0	458	0	477
5	Clear Creek	0	0	0	0	0	0	0	2	2
	Eagle	0	0	0	0	0	0	3	0	3
	Lake	0	0	0	0	0	0	2	2	4
	Summit	0	0	0	0	0	0	0	5	5
	Total	0	0	0	0	0	0	5	9	14
6	Archuleta	1	0	0	0	0	0	0	12	13
	La Plata	1	1	1	0	1	0	20	37	61
	San Juan	0	0	0	0	0	0	0	0	0
	Total	2	1	1	0	1	0	20	49	74
7	Delta	0	0	0	1	0	0	2	1	4
	Gunnison	1	0	0	0	0	0	1	3	5
	Hinsdale	0	0	0	0	0	0	0	0	0
	Montrose	2	0	0	0	0	1	2	1	6
	Ouray	0	0	0	0	0	0	0	0	0
	San Miguel	0	0	0	0	0	0	0	1	1
	Total	3	0	0	1	0	1	5	6	16
8	Jackson	0	0	0	0	0	0	0	0	0
	Larimer	8	1	2	1	0	0	2	302	316
	Total	8	1	2	1	0	0	2	302	316
9	Garfield	0	1	0	0	1	0	8	1	11
	Pitkin	0	0	0	0	0	0	0	0	0
	Rio Blanco	0	0	0	0	0	0	0	0	0
	Total	0	1	0	0	1	0	8	1	11
10	Pueblo	14	4	0	15	1	106	144	2	286
11	Chaffee	0	0	0	0	0	0	1	4	5
	Custer	0	0	0	0	0	0	0	0	0
	Fremont		2	0	0	0	3	15	0	20
	Park	0	0	0	0	0	0	1	6	7
	Total	0	2	0	0	0	3	17	10	32

Table 21: District Court Mental Health Filings by Type, FY 2009

					_	Long Term				
District	Court Location	Alcohol /Drugs	Developmentally Disabled	Evaluation	Long Term Certification	Change of Venue	Other	Short Term	72 Hour Hold	Total
12	Alamosa	8	0	3	0	2	0	6	5	24
	Conejos	0	0	0	0	0	1	1	0	2
	Costilla	0	0	0	0	0	0	3	0	3
	Mineral	0	0	0	0	0	0	0	0	0
	Rio Grande	0	0	0	0	0	0	3	5	8
	Saguache	0	0	0	0	0	1	1	1	3
	Total	8	0	3	0	2	2	14	11	40
13	Kit Carson	0	0	7	0	0	0	3	9	19
	Logan	5	0	16	0	1	0	6	48	76
	Morgan	2	0	0	0	0	0	6	24	32
	Phillips	0	0	0	0	0	0	0	3	3
	Sedgwick	1	0	0	0	0	0	0	1	2
	Washington	0	0	1	0	0	0	0	0	1
	Yuma	2	0	4	0	0	0	0	2	8
	Total	10	0	28	0	1	0	15	87	141
14	Grand	0	0	0	0	0	0	0	1	1
	Moffat	0	0	0	0	0	0	2	0	2
	Routt	0	0	0	0	0	0	1	0	1
	Total	0	0	0	0	0	0	3	1	4
15	Васа	0	0	0	0	0	0	3	1	4
	Cheyenne	0	0	0	0	0	0	3	0	3
	Kiowa	0	0	1	0	0	0	0	0	1
	Prowers	0	1	0	0	0	0	1	5	7
	Total	0	1	1	0	0	0	7	6	15
16	Bent	1	0	0	0	0	0	8	0	9
	Crowley	0	0	0	0	0	0	2	0	2
	Otero	0	6	1	0	0	0	24	0	31
	Total	1	6	1	0	0	0	34	0	42
17	Adams	12	3	1	8	1	0	368	0	393
	Broomfield	0	0	0	0	0	1	27	0	28
	Total	12	3	1	8	1	1	395	0	421
18	Arapahoe	22	0	2	2	1	3	482	0	512
	Douglas	1	0	1	0	0	0	5	135	142
	Elbert	0	0	0	0	0	0	1	6	7
	Lincoln	1	0	0	0	0	0	3	2	6
	Total	24	0	3	2	1	3	491	143	667
19	Weld	11	0	0	2	0	0	145	1	159
20	Boulder	2	0	1	15	0	0	355	8	381
21	Mesa	5	5	1	1	1	0	143	3	159
22	Dolores	0	0	0	0	0	0	0	0	0
	Montezuma	0	1	1	0	0	0	0	9	11
	Total	0	1	1	0	0	0	0	9	11
Perce	State Total ent State Total	176 4%	32 1%	66 1%	49 1%	11 0%	118 2%	3,691 77%	652 14%	4,795 100%

Table 22: District Court Probate Filings, FY 2009

District	Court Location		Special Administrator Informal	Ancillary Proceedings	Conservatorship/ Adult	Conservator/ Guardian
1	Gilpin	0	0	1	0	0
	Jefferson	1	7	13	27	32
	Total	1	7	14	27	32
2	Denver Probate	3	4	11	30	74
3	Huerfano		0	8	2	1
	Las Animas	0	0	7	3	1
	Total	0	0	15	5	2
4	El Paso	5	5	19	33	44
	Teller	0	0	11	0	0
	Total	5	5	30	33	44
5	Clear Creek		0	6	1	0
	Eagle		1	16	1	0
	Lake		0	3	1	1
	Summit		1	10	0	0
	Total	4	2	35	3	1
6	Archuleta		0	10	1	2
	La Plata		0	32	2	4
	San Juan		0	5	0	0
	Total	0	0	47	3	6
7	Delta		0	1	5	1
	Gunnison		0	4	1	1
	Hinsdale		0	1	0	0
	Montrose		0	1	3	3
	Ouray		0	0	0	2
	San Miguel		0	7	0	0
	Total	1	0	14	9	7
8	Jackson		0	2	0	0
	Larimer	2	0	7	7	17
	Total	2	0	9	7	17
9	Garfield	0	0	9	2	3
	Pitkin		0	7	0	0
	Rio Blanco		0	6	0	0
	Total	0	0	22	2	3
10	Pueblo	3	1	19	6	13
11	Chaffee		2	5	3	5
	Custer		0	1	0	0
	Fremont	0	1	9	1	4
	Park	0	0	19	0	0
	Total	0	3	34	4	9

Table 22: District Court Probate Filings, FY 2009

District Court Location Minor Of Heirship Estate Adult Minor Minor Minor Of Heirship Estate Adult Minor Mi								
Jefferson 22 19	District	Court Location			Estate			
Jefferson 22 19	1	Gilpin	1		2		0	0
Total 23 19 3 66 55 0			22	19		66	55	
3					3			
Las Animas	2	Denver Probate	22	11	11	91	92	0
Total	3		0					
### Filler			0		0		0	0
Teller		Total	0	5	0	7	1	0
Total 29	4							
5 Clear Creek 1 1 3 2 1 0 Lake 0 0 0 5 1 1 0 Summit 0 0 1 0 2 0 Total 5 5 9 5 12 0 6 Archuleta 1 0 0 3 0 0 La Plata 5 5 0 5 2 0 San Juan 0 0 1 0 0 0 0 Total 6 5 1 8 2 0 0 Gunnison 3 0 0 1 0								
Eagle		Total	29	2	4	101	131	0
Lake Summit O	5							
Summit Total 5								
Total 5 5 9 5 12 0								
6								
La Plata San Juan O		Total	5	5	9	5	12	0
San Juan	6							
Total 6 5 1 8 2 0								
7								
Gunnison Hinsdale 0				-				
Hinsdale	7							
Montrose								
San Miguel								
San Miguel 11								
Total								
8 Jackson 0 0 2 0 1 0 Larimer 9 0 0 23 18 0 Total 9 0 2 23 19 0 9 Garfield 6 2 0 5 7 0 Pitkin 0 0 1 1 0 0 Rio Blanco 0 0 1 1 0 0 Total 6 2 2 7 7 0 10 Pueblo 13 7 0 26 0 0 11 Chaffee 0 0 0 4 2 0 Custer 0 2 5 1 1 1 0 Fremont 9 7 5 6 1 0 Park 1 1 16 2 2 0								
Larimer 9 0 0 23 18 0 Total 9 0 2 23 19 0 Garfield 6 2 0 5 7 0 Pitkin 0 0 1 1 0 0 Rio Blanco 0 0 1 1 0 0 Total 6 2 2 7 7 0 10 Pueblo 13 7 0 26 0 0 11 Chaffee 0 0 0 4 2 0 Custer 0 2 5 1 Fremont 9 7 5 6 1 0 Park 1 1 16 2 2 0		Total	11	5	3	11	3	0
Total 9 0 2 23 19 0 9	8							
9								
Pitkin		Total	9	0	2	23	19	0
Rio Blanco	9	Garfield						
Total 6 2 2 7 7 0 10 Pueblo 13 7 0 26 0 0 11 Chaffee Custer O Suster Fremont Park 0 0 0 4 2 0 Fremont Park 9 7 5 6 1 0 Park 1 1 16 2 2 0								
10 Pueblo 13 7 0 26 0 0 11 Chaffee Custer 0 0 0 4 2 0 Custer Fremont Park 9 7 5 6 1 0 Park 1 1 16 2 2 0								
11 Chaffee 0 0 0 4 2 0 Custer 0 2 5 1 Fremont 9 7 5 6 1 0 Park 1 1 16 2 2 0		Total	6	2	2	7	7	0
Custer 0 2 5 1 Fremont 9 7 5 6 1 0 Park 1 1 16 2 2 0	10	Pueblo	13	7	0	26	0	0
Fremont 9 7 5 6 1 0 Park 1 1 16 2 2 2 0	11						2	0
Park 1 1 16 2 2 0								
Park 1 1 16 2 2 0 Total 10 10 26 13 5 0						6		
Total 10 10 26 13 5 0							2	
		Total	10	10	26	13	5	0

Table 22: District Court Probate Filings, FY 2009

District	Court Location	Intestate Formal	Intestate Informal	Personal Injury Settlement - Insurance	Other	Public Administrator Statement	Personal Injury Settlement	Small Estates
1	Gilpin	0	4	0	0	0	0	0
	Jefferson		154	36	10	6	5	10
	Total	7	158	36	10	6	5	10
					-	-		
2	Denver Probate	36	231	45	22	77	20	1
3	Huerfano	2	9	0	0	0	1	0
· ·	Las Animas	0	7	2	0	0	1	0
	Total	2	16	2	0	Ö	2	0
	, ota,	_	, 0	_	Ü	· ·	-	Ŭ
4	El Paso	21	173	22	5	0	62	4
•	Teller	1	8	0	0	0	0	1
	Total	22	181	22	5	Ö	62	5
	7 Otar		707		O	· ·	02	Ü
5	Clear Creek	0	4	0	1	0	1	0
3	Eagle		19	1	1	0	4	1
	Lake		2	0	1	0	1	0
	Summit		5	2	1	0	0	0
	Total	2	30	3	4	0	6	1
					-	-		
6	Archuleta		3	0	0	0	1	0
	La Plata	4	20	1	0	0	0	0
	San Juan	0	0	0	1	0	0	0
	Total	4	23	1	1	0	1	0
7	Delta	3	28	0	0	0	2	0
•	Gunnison	0	5	Ö	0	0	0	1
	Hinsdale	_	0	Ö	0	0	0	0
	Montrose		22	Ö	3	0	1	2
	Ouray		1	Ö	0	0	0	0
	San Miguel		3	Ö	0	0	0	0
	Total	5	59	o	3	0	3	3
						-		
8	Jackson		2	0	1	0	0	0
	Larimer	14	60	15	1	14	11	0
	Total	14	62	15	2	14	11	0
9	Garfield	3	22	1	1	0	2	1
	Pitkin	0	7	0	0	0	2	0
	Rio Blanco		6	0	0	0	0	0
	Total	3	35	1	1	0	4	1
10	Pueblo	14	110	5	1	9	3	0
11	Chaffee	3	9	1	1	0	0	0
	Custer		3	0	0	0	0	1
	Fremont		3 17	3	2	0	1	1
	Park		2	0	1	0	0	1
	Total	6	2 31	4	4	0	1	3
	iotai	0	31	4	4	U	ı	3

Table 22: District Court Probate Filings, FY 2009

District	Court Location	Single Transaction	Testate Formal	Testate Informal	Trust	Uniform Veterans Guardianship Act	Will Transfer	Total
1	Gilpin	0	3	1	0	0	0	12
	Jefferson		30	741	24	1	4	1,275
	Total	4	33	742	24	1	4	1,287
	7 Otar	,	00	, ,,_	- '	,	•	1,201
2	Denver Probate	5	62	822	65	6	3	1,744
3	Huerfano	0	1	13	0	0	0	40
	Las Animas	0	1	18	0	0	0	50
	Total	Ö	2	31	Ö	0	Ö	90
	7 Otar	Ŭ	_	01	O	· ·	Ü	30
4	El Paso	0	36	584	20	5	4	1,298
7	Teller	0	0	10	0	0	0	42
		-				5	4	
	Total	0	36	594	20	э	4	1,340
5	Clear Creek	0	0	5	0	0	0	26
Э								
	Eagle		1	23	0	0	1	89
	Lake	1	1	9	0	0	0	29
	Summit		0	14	0	0	0	38
	Total	1	2	51	0	0	1	182
6	Archuleta	0	0	15	1	0	0	37
	La Plata		3	70	0	0	0	153
	San Juan	Ö	0	0	0	0	0	7
	Total	0	3	85	1	0	0	197
	i Olai	0	3	63	,	U	U	197
7	Delta	0	3	59	3	0	0	117
	Gunnison		12	0	0	0	0	28
	Hinsdale		0	0	0	0	0	4
	Montrose		6	69	5	0	0	128
	Ouray	0	1	6	0	0	1	15
		0	0	5	0	0		16
	San Miguel						0	
	Total	1	22	139	8	0	1	308
8	Jackson	0	0	3	2	0	0	13
	Larimer	1	12	334	16	0	2	563
	Total	1	12	337	18	0	2	576
9	Garfield	1	4	65	1	0	0	135
•	Pitkin	Ö	0	17	3	0	0	38
	Rio Blanco	0	0	17	1	0	0	27
	Total	1	4	94	5	0	0	200
10	Pueblo	0	21	195	8	6	0	460
11	Chaffee	1	1	24	1	0	1	63
- •	Custer	Ö	1	6	1	Ö	0	22
	Fremont		0	58	1	0	0	127
	Park	0		9	0	0		56
			1				0	
	Total	1	3	97	3	0	1	268

Table 22: District Court Probate Filings, FY 2009

District	Court Location		Special Administrator Informal	Ancillary Proceedings	Conservatorship/ Adult	Conservator/ Guardian
12	Alamosa	0	0	3	1	0
	Conejos	0	0	0	0	0
	Costilla	0	1	31	0	0
	Mineral	0	0	4	0	0
	Rio Grande	0	0	4	3	0
	Saguache	0	0	5	1	4
	Total	0	1	47	5	4
13	Kit Carson	0	0	2	0	0
	Logan	0	0	5	1	0
	Morgan	0	0	0	0	1
	Phillips		0	1	1	0
	Sedgwick		0	0	0	0
	Washington	0	0	4	0	1
	Yuma	0	0	6	0	0
	Total	0	0	18	2	2
14	Grand	1	3	7	1	0
	Moffat	0	0	9	0	0
	Routt	0	0	11	1	0
	Total	1	3	27	2	0
15	Baca	0	0	10	0	0
	Cheyenne		0	2	1	0
	Kiowa	0	0	7	1	0
	Prowers	1	0	5	0	0
	Total	1	0	24	2	0
16	Bent		0	3	1	0
	Crowley		0	0	4	0
	Otero		0	5	0	0
	Total	0	0	8	5	0
17	Adams		0	5	10	27
	Broomfield	0	0	0	6	3
	Total	5	0	5	16	30
18	Arapahoe		0	5	13	22
	Douglas		0	2	9	21
	Elbert		0	0	0	2
	Lincoln	0	0	2	0	0
	Total	1	0	9	22	45
19	Weld	2	1	23	5	11
20	Boulder	4	0	12	19	23
21	Mesa	3	1	6	9	16
22	Dolores		0	1	0	0
	Montezuma		1	4	3	6
	Total	1	1	5	3	6
	State Total	37	29	434	219	345
	ent of State Total	0%	0%	4%	2%	3%

Table 22: District Court Probate Filings, FY 2009

12	c	Court Location	Conservatorship/ Minor	Determination of Heirship	Estate	Guardianship/ Adult	Guardianship/ Minor	Insurance Benefit
Costilla 1					2		1	0
Mineral Rio Grande				0	1	2	2	0
Rio Grande Saguache O		Costilla	1	2	1	0	3	0
Saguache Total 4		Mineral	0	0			0	0
Total 4 5 18 21		Rio Grande	0	1	12	5	0	0
13		Saguache	0	1	1	3	0	0
Logan Morgan 1		Total	4	5	18	21	6	0
Morgan			0	2		0	0	0
Phillips Sedgwick O				1	0	4	0	0
Sedgwick 0				9	2	1	2	0
Washington Yuma				1		0	0	0
Yuma 0 0 1 0 14 Grand Moffat A O A A D A A D A A D A A A D A A D A A A D A A D A A D A A D A A D A A D A A D A A D A A D A A D A A D A A D A A D A A D A A D A A D A A D A A D A D A A D A		Sedgwick	0	1	2	0	0	0
Total 2		Washington	0	1	5	1	0	0
14		Yuma	0	0	1	0	0	0
Moffat Routt Z Z S S S S S S S S		Total	2	15	11	6	2	0
Routt 2 2 5 3 3 11 6 6 6 3 11 6 6 6 11 6 6 6 7 11 6 6 6 7 11 6 6 6 7 11 6 6 6 7 11 6 6 6 7 6 6 6 6 6 6			0	1	2		2	0
Total 6		Moffat	4	0	4	2	7	0
15		Routt	2	2	5	3	0	0
Cheyenne Kiowa 0		Total	6	3	11	6	9	0
Kiowa Prowers 2 7 1 2 2 3 3 3 3 3 3 3 3			0		0	1	0	0
Prowers 2 7 1 2 3							0	0
Total 2							0	0
16 Bent Crowley 1 6 0 5 Crowley Otero 1 5 3 4 Total 4 12 5 10 17 Adams Broomfield 18 1 0 29 Broomfield 3 1 12 5 Total 21 2 12 34 18 Arapahoe Douglas 9 0 6 11 Elbert Douglas Elbert 1 0 6 3 Lincoln 2 1 1 0 0 0 Total 36 7 31 88 19 Weld 22 1 1 22 20 Boulder 6 1 3 28 21 Mesa 15 11 0 22 22 Dolores Montezuma 1 2 0 0 Montezuma 5 10 1 6		Prowers	2	7	1	2	1	0
Crowley Otero 2 1 2 1 Total 4 12 5 3 4 17 Adams Broomfield Total 18 1 0 29 Broomfield Total 3 1 12 5 Total 21 2 12 34 18 Arapahoe Douglas Pouglas Po		Total	2	13	2	3	1	0
Otero Total 1							1	0
Total 4 12 5 10 17 Adams Broomfield Total 18 1 0 29 Broomfield Total 3 1 12 5 18 Arapahoe Douglas 9 0 6 19 74 Douglas Elbert 1 0 6 3 11 Lincoln 7 2 1 0 0 3 Lincoln Total 2 1 0 0 3 19 Weld 22 1 1 22 20 Boulder 6 1 3 28 21 Mesa 15 11 0 22 22 Dolores Montezuma 1 2 0 0 Montezuma 5 10 1 6							4	0
17 Adams Broomfield Total 18 1 0 29 Broomfield Total 3 1 12 5 21 21 2 12 34 18 Arapahoe Douglas 9 0 6 11 9 0 6 11 1 0 6 3 Elbert 1 0 0 6 3 1 0 0 0 0 0 0 0 0 Lincoln Total 2 1 0 0 0 0 0 0 0 0 19 Weld 22 1 1 2 2 0 0 2 20 Boulder 6 1 3 28 15 11 0 22 0 0 0 21 Mesa 15 11 0 0 22 0 0 0 0 0 0 Montezuma 5 10 10 1 6 1 6 0 </td <td></td> <td></td> <td>1</td> <td></td> <td></td> <td></td> <td>10</td> <td>0</td>			1				10	0
Broomfield 3		Total	4	12	5	10	15	0
Total 21 2 12 34 18 Arapahoe Douglas Pouglas P							30	0
18 Arapahoe Douglas Pouglas Pouglas Pouglas Pouglas Elbert Pouglas Pougl							5	0
Douglas 9 0 6 11 11 11 12 12 13 14 15 14 15 16 16 16 16 16 16 16		Total	21	2	12	34	35	0
Elbert 1							89	0
Lincoln 2 1 0 0 Total 36 7 31 88 19 Weld 22 1 1 22 20 Boulder 6 1 3 28 21 Mesa 15 11 0 22 22 Dolores Montezuma 1 2 0 0 Montezuma 5 10 1 6							25	0
Total 36 7 31 88 19 Weld 22 1 1 22 20 Boulder 6 1 3 28 21 Mesa 15 11 0 22 22 Dolores Montezuma 1 2 0 0 Montezuma 5 10 1 6							5	0
19 Weld 22 1 1 22 20 Boulder 6 1 3 28 21 Mesa 15 11 0 22 22 Dolores Montezuma 1 2 0 0 Montezuma 5 10 1 6							0	0
20 Boulder 6 1 3 28 21 Mesa 15 11 0 22 22 Dolores Montezuma 1 2 0 0 Montezuma 5 10 1 6		Total	36	7	31	88	119	0
21 Mesa 15 11 0 22 22 Dolores Montezuma 1 2 0 0 Montezuma 5 10 1 6		Weld	22	1	1	22	28	0
22 Dolores 1 2 0 0 Montezuma 5 10 1 6		Boulder	6	1	3	28	11	0
Montezuma 5 10 1 6		Mesa	15	11	0	22	12	0
Montezuma 5 10 1 6		Dolores	1	2	0	0	2	0
							9	0
							11	0
State Total 258 153 156 604 Percent of State Total 2% 1% 1% 5%							576	0

Table 22: District Court Probate Filings, FY 2009

District	Court Location	Intestate Formal	Intestate Informal	Personal Injury Settlement - Insurance	Other	Public Administrator Statement	Personal Injury Settlement	Small Estates
12	Alamosa		7	0	0	0	0	0
	Conejos	1	4	2	0	0	0	0
	Costilla	3	10	0		0	0	
					0			0
	Mineral	0	0	0	0	0	0	0
	Rio Grande	2	12	0	0	0	0	0
	Saguache	0	4	3	0	0	0	0
	Total	6	37	5	0	0	0	0
13	Kit Carson	1	4	0	0	0	0	2
	Logan	3	10	0	0	0	0	0
	Morgan	7	6	1	1	0	3	0
	Phillips	0	2	1	0	0	1	0
	Sedgwick		0	0	0	0	0	0
	Washington	3	2	0	0	0	0	0
	Yuma							
		2	5	0	0	0	0	0
	Total	17	29	2	1	0	4	2
14	Grand	0	4	0	1	0	0	0
	Moffat	1	7	0	0	0	0	0
	Routt	0	9	1	0	0	0	0
	Total	1	20	1	1	0	0	0
15	Baca	1	8	0	0	0	0	0
13	Cheyenne	4	6	0	0	0	0	0
				0				
	Kiowa	0	8		0	0	0	0
	Prowers	0	1	1	0	0	0	0
	Total	5	23	1	0	0	0	0
16	Bent	1	5	0	0	0	0	0
	Crowley		1	0	0	0	0	0
	Otero	3	15	0	0	0	2	0
	Total	4	21	0	0	0	2	0
17	Adams	18	99	32	1	6	20	0
	Broomfield		16	3	0	0	2	0
	Total	18	115	35	1	6	22	o
18	Arapahoe	11	143	32	4	0	22	0
10	Douglas	6						0
			47	9	3	0	17	
	Elbert	0	7	0	0	0	1	0
	Lincoln		6	0	0	0	0	4
	Total	17	203	41	7	0	40	4
19	Weld	9	71	28	2	2	12	0
20	Boulder	12	70	4	1	0	13	0
21	Mesa	1	61	6	2	7	6	0
22	Dolores	0	2	0	0	0	0	0
	Montezuma	1	13	0	0	0	5	0
	Total	1	15	Ö	0	o	5	Ö
Dava	State Total ent of State Total		1,601 14%	257 2%	68 1%	121 1%	222 2%	30 0%

Table 22: District Court Probate Filings, FY 2009

		Single	Testate	Testate		Uniform Veterans Guardianship	Will	
District	Court Location		Formal	Informal	Trust	Act	Transfer	Total
12	Alamosa	0	0	8	0	0	0	34
	Conejos	0	1	12	0	0	0	28
	Costilla	0	9	11	0	1	0	73
	Mineral	0	1	2	0	0	0	8
	Rio Grande	0	3	12	1	1	0	56
	Saguache	0	0	9	0	0	0	31
	Total	0	14	54	1	2	0	230
13	Kit Carson	0	0	19	0	0	1	31
	Logan	0	1	44	0	0	0	70
	Morgan	0	11	35	1	0	0	81
	Phillips	0	1	11	0	0	0	20
	Sedgwick	0	0	0	0	0	0	4
	Washington	0	1	8	2	0	0	28
	Yuma	0	1	21	1	0	0	37
	Total	0	15	138	4	0	1	271
14	Grand	0	0	12	1	0	0	36
	Moffat	0	3	17	1	0	0	55
	Routt	0	2	29	1	0	0	66
	Total	0	5	58	3	o	0	157
15	Baca	0	2	19	0	0	0	44
	Cheyenne	0	0	0	1	0	0	17
	Kiowa	0	0	9	0	Ö	0	26
	Prowers	0	1	21	0	Ö	1	44
	Total	0	3	49	1	o	1	131
16	Bent	0	0	9	0	1	0	33
	Crowley	0	0	2	1	0	0	18
	Otero	0	5	27	0	0	0	80
	Total	0	5	38	1	1	Ö	131
17	Adams	1	34	254	5	0	4	599
	Broomfield	0	1	30	1	0	0	88
	Total	1	35	284	6	0	4	687
18	Arapahoe	2	30	601	34	0	5	1,137
	Douglas	0	8	134	6	0	1	314
	Elbert	0	1	22	0	0	0	48
	Lincoln	0	1	10	0	Ö	0	26
	Total	2	40	767	40	0	6	1,525
19	Weld	0	16	229	10	0	0	495
20	Boulder	4	26	343	31	0	2	613
21	Mesa	2	18	206	5	0	0	409
22	Dolores	0	0	7	0	0	0	15
	Montezuma	0	5	57	0	0	0	127
	Total	0	5	64	Ö	0	Ö	142
_	State Total ent of State Total	23 0%	382 3%	5,417 47%	254 2%	21 0%	30 0%	11,443 100%

Section IV: County Court



COUNTY COURT JUDGES

FIRST JUDICIAL DISTRICT

Frederic B. Rodgers Gilnin Jefferson

Bradley A. Burback (1) Verna L. Carpenter (2) John DeVita Susan L. Fisch * Tammy K. Green (3) Charles T. Hoppin K.J. Moore (4) Thomas E. Vance

DENVER COUNTY COURT

Denver

Mary A. Celeste, Presiding Judge Andrew S. Armatas Johnny C. Barajas Larry L. Bohning James B. Breese Doris E. Burd Brian T. Campbell Robert B. Crew. Jr. Herbert H. Galchinsky Clarisse M. Gonzales Kerry S. Hada (5) Alfred C. Harrell Claudia J. Jordan John M. Marcucci Aleene Ortiz-White Andre L. Rudolph Raymond N. Satter

THIRD JUDICIAL DISTRICT

Huerfano Gary R. Stork (6) Las Animas Bruce Billings

FOURTH JUDICIAL DISTRICT

El Paso

Teller

Christopher E. Acker Karla J. Hansen Larry D. Martin Marla R. Prudek (7) Ann M. Rotolo * Stephen J. Sletta Jonathan L. Walker Regina Walter (8) Daniel S. Wilson Jackson L. Peters, Jr.

FIFTH JUDICIAL DISTRICT

Rachel Olguin-Fresquez Clear Creek Eagle Katharine T. Sullivan Wavne Patton Lake Summit Edward J. Casias

SIXTH JUDICIAL DISTRICT

James E. Denvir Archuleta La Plata Martha T. Minot San Juan Lyndon K. Skinner

SEVENTH JUDICIAL DISTRICT

Sandra K. Miller Delta Gunnison Ben F. Eden Hinsdale Alvin K. Lutz Montrose Diana Barber John J. Mitchel Ouray David S. Westfall San Miguel Sharon E. Shuteran

EIGHTH JUDICIAL DISTRICT

Jackson Rex A. Shaw Christine A. Carney Larimer Cynthia M. Hartman * Peter Schoon Ronald L. Schultz C. Edward Stirman

NINTH JUDICIAL DISTRICT

Garfield Jason D. Jovanovich Paul Metzger Pitkin Erin Fernandez-Ely Rio Blanco Laurie Anne Noble

TENTH JUDICIAL DISTRICT

Steven Bruce Fieldman Pueblo Kathleen K. Hearn Ernest J. Ruybalid

ELEVENTH JUDICIAL DISTRICT

Chaffee William P. Alderton Custer Peter F. Michaelson Fremont Norman C. Cooling Park Brian L. Green

TWELFTH JUDICIAL DISTRICT

Alamosa Michael A. Gonzales Mary E. Garcia Conejos Costilla Kimberly Wood Frank S. Lentz Mineral Michael H. Trujillo Rio Grande Amanda K. Pearson Saguache

THIRTEENTH JUDICIAL DISTRICT

Kit Carson Michael Grinnan Logan Robert B. Smith Morgan Michael J. Schingle David O. Colver **Phillips** Max E. Carlson Sedgwick Washington Carl S. McGuire Yuma Sara Marie Wagers-Johnson

FOURTEENTH JUDICIAL DISTRICT

Ben W. McClelland Grand Moffat Sandra Gardner James H. Garrecht Routt

FIFTEENTH JUDICIAL DISTRICT

W. Michael Porter Baca Cheyenne Clifford E. Mays Kiowa Gary W. Davis **Prowers** Larry E. Stutler

SIXTEENTH JUDICIAL DISTRICT

Mark A. MacDonnell Bent Crowley Suzanne A. Grant Otero Douglas R. Manley

SEVENTEENTH JUDICIAL DISTRICT

Adams Cindy H. Bruner Michael A. Cox Robert S. Doyle Bryon L. Howell * Dianna Roybal Sabino E. Romano Jeffrey L. Romeo Amy Bockman Broomfield

EIGHTEENTH JUDICIAL DISTRICT

Addison L. Adams (9) Arapahoe Alex R. Bencze Christine M. Chauche Ethan D. Feldman Dana E. Murray Anne M. Ollada Robert C. Tobias Darren L. Vahle * Monica Jo Gomez Michelle A. Marker

Susanna Meissner-Cutler Elbert Palmer L. Boyette Lincoln Truston Lee Fisher

NINETEENTH JUDICIAL DISTRICT

Timothy G. Kerns Weld

Douglas

Michele L. Meyer Dana J. Nichols Charles S. Unfug

TWENTIETH JUDICIAL DISTRICT

Boulder David A. Archuleta Noel E. Blum

Carolyn Hoye Enichen Thomas J. B. Reed John F. Stavely

TWENTY-FIRST JUDICIAL DISTRICT

Craig P. Henderson Mesa Gretchen Buck Larson Bruce R. Raaum

TWENTY-SECOND JUDICIAL

Dolores Ernest Dale Boyd Montezuma Todd J. Plewe

DISTRICT

- Replaced Hon. Roy G. Olson
- (2)Replaced Hon. James C. Demlow
- (3) Replaced Hon. Judy L. Archuleta
- Replaced Hon. Tina Olson (4)
- Replaced Hon. Melvin Okamato (5)Replaced Hon. Ellen Haskins-Trujillo (6)
- Replaced Hon. James S. Patterson (7)
- Replaced Hon. Barney luppa (8)
- Replaced Hon. Christopher C. Cross
- New position authorized by HB07-1054

County Court

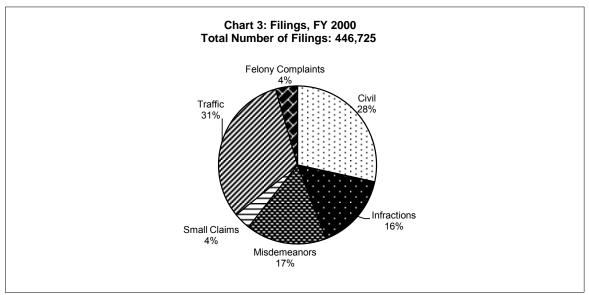
Colorado's county courts serve the citizens of each of the state's 64 counties. Every county has a county court served by one or more judges. County judges handle cases involving serious public safety issues such as misdemeanor cases, felony advisements, setting bonds, and preliminary hearings. County judges also issue search warrants and protection orders in cases involving domestic violence, preside over traffic cases, civil actions involving no more than \$15,000, and conduct jury trials. Appeals from the county court may be made to the district court.

Small claims courts are divisions of county court. Individuals are allowed to argue their own cases and to have speedy decisions on civil matters involving no more than \$7,500. Court sessions are held during the day or evening to accommodate the public. There are no jury trials in small claims courts, and magistrates sometimes hear these cases rather than a judge. No plaintiff may file more than two claims per month or eighteen claims per year in small claims court.

In Fiscal Year 2009, Colorado county courts had 561,374 cases filed and were able to terminate 546,668 cases during that same period. During the past 10 years, county court filings have increased 25.66 percent, rising from 451,897 to the current level of cases filed, with the greatest area of increase occurring in civil filings.

Specific information regarding each of the county courts is available at http://www.courts.state.co.us/district/counties.htm.

County Court Case Filings -- Proportion of Cases by Type Ten Year Comparison



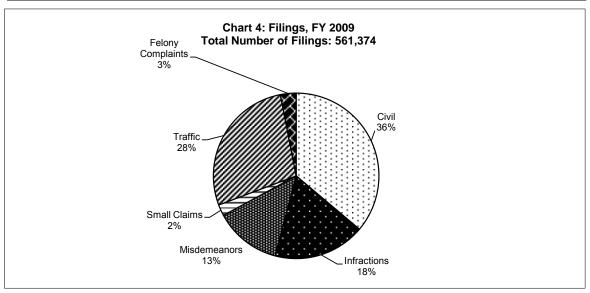


Table 23: County Court Filings, Terminations, and Percent Change: FY 2008, FY 2009 (Does not include Denver County Court)

			Percent
Case Class	FY08	FY09	Change
Civil	198,229	202,958	2.39%
Infractions	96,483	100,804	4.48%
Misdemeanors	74,136	72,876	-1.70%
Small Claims	12,600	12,266	-2.65%
Traffic	162,729	155,235	-4.61%
Felony Complaints	18,393	17,235	-6.30%
Total	562,570	561,374	-0.21%

			Percent
Case Class	FY08	FY09	Change
Civil	193,836	200,895	3.64%
Infractions	96,681	99,055	2.46%
Misdemeanors	78,886	74,147	-6.01%
Small Claims	12,778	12,337	-3.45%
Traffic	174,678	160,307	-8.23%
Felony Complaints	18,393	17,235	-6.30%
Total with Felony			
Complaints	575,252	563,976	-1.96%
Total without Felony	•	,	
Complaints	556,859	546,741	-1.82%

Table 24: County Court Caseload FY 2000 to FY 2009 (Does not include Denver County Court)

	FY00	FY01	FY02	FY03	FY04	FY05	FY06	FY07	FY08	FY09
CIVIL										
New Cases Filed	127,017	139,919	151,905	165,210	165,324	175,847	176,244	184,994	198,229	202,958
Cases Terminated	137,436	138,581	151,773	162,492	165,761	174,773	176,714	181,463	193,836	200,895
INFRACTIONS										
New Cases Filed	70,094	70,090	69,800	74,947	82,732	107,780	101,386	95,421	96,483	100,804
Cases Terminated	70,776	73,560	72,824	73,597	82,382	103,978	105,440	95,218	96,681	99,055
MISDEMEANORS										
New Cases Filed	73,853	72,354	72,973	74,367	74,779	72,607	75,703	74,094	74,136	72,876
Cases Terminated	76,011	71,727	75,212	72,932	74,168	71,386	74,938	73,451	78,886	74,147
SMALL CLAIMS										
New Cases Filed	15,568	14,961	15,591	15,438	14,292	13,588	13,380	12,880	12,600	12,266
Cases Terminated	17,174	14,587	15,624	15,036	15,113	14,005	13,329	12,933	12,778	12,337
TRAFFIC										
New Cases Filed	140,183	133,860	138,439	149,720	159,413	167.488	168,155	165,298	162,729	155,235
Cases Terminated	168,898	139,866	139,995	144,555	156,139	161,433	165,823	162,482	174,678	160,307
FELONY COMPLAINTS (a)	20,010	13,445	21,285	18,833	17,554	18,137	21,268	18,510	18,393	17,235
TOTAL										
New Cases Filed Cases Terminated (b)	446,725 470,295	444,629 438,321	469,993 455,428	498,515 468,612	514,094 493,563	555,447 525,575	556,136 536,244	551,197 525,547	580,963 556,859	561,374 546,741

⁽a) Felony complaints represent the number of criminal cases, docketed as (CR), that begin in county court. The processing of felony cases varies between locations. The counties processing CR cases hear advisements. Some counties do preliminary hearings in county court before moving the case to district court for completion of the felony process. The case can also be reduced to a misdemeanor and remain in county court. The cases retain the same docket number in either county or district court.

⁽b) Does not include felony complaints.

Table 25: County Court Filings, Terminations, and Percent Change: FY 2008, FY 2009

		Filings			Terminations(b)	
_			Percent			Percent
District	FY08	FY09	Change	FY08	FY09	Change
1	67,091	67,207	0.17%	65,062	63,658	-2.16%
2(a)	195,480	206,932	5.86%	n/a	n/a	n/a
3	5,223	5,681	8.77%	4,940	5,524	11.82%
4	81,579	81,681	0.13%	78,891	85,931	8.92%
5	16,540	17,979	8.70%	15,624	16,584	6.14%
6	7,427	7,480	0.71%	7,003	7,049	0.66%
7	12,394	13,140	6.02%	11,774	11,858	0.71%
8	31,776	31,541	-0.74%	45,027	31,570	-29.89%
9	11,247	12,367	9.96%	10,859	11,497	5.88%
10	22,171	21,519	-2.94%	21,830	21,088	-3.40%
11	13,978	13,120	-6.14%	14,038	13,729	-2.20%
12	9,289	9,176	-1.22%	8,162	8,499	4.13%
13	12,490	12,015	-3.80%	12,450	11,933	-4.15%
14	7,747	8,058	4.01%	7,060	7,308	3.51%
15	5,272	5,398	2.39%	4,977	5,289	6.27%
16	4,472	4,921	10.04%	4,305	4,814	11.82%
17	74,271	69,220	-6.80%	72,364	67,606	-6.58%
18	100,764	101,670	0.90%	93,189	96,241	3.28%
19	29,201	30,137	3.21%	30,671	29,737	-3.05%
20	27,550	25,967	-5.75%	25,772	24,381	-5.40%
21	18,268	19,347	5.91%	19,320	18,958	-1.87%
22	3,820	3,750	-1.83%	3,541	3,487	-1.52%
State Total Without						
Denver County Court	562,570	561,374	-0.21%	556,859	546,741	-1.82%
State Total	758,050	768,306	1.35%	n/a	n/a	n/a

⁽a) Denver County Court statistics are based on calendar year 2009

⁽b) Does not include felony complaints.

Table 26: County Court Filings and Terminations, FY 2009

	I	Ci	vil	Fel	ony	Misden	neanor	Infrac	tions
District	Court Location	Filings	Term.	Filings	Term.	Filings	Term.	Filings	Term.
1	Gilpin	179	170	98	98	487	568	195	208
	Jefferson	25,915	25,799	3,437	3,437	7,634	7,507	9,728	9,455
	Total	26,094	25,969	3,535	3,535	8,121	8,075	9,923	9,663
			4.1		<i>a</i> .		4.)	6.1	4.1
2	Denver(a)	37,178	n/a ^(b)	6,501	n/a ^(b)	21,466	n/a ^(b)	n/a ^(c)	n/a ^(b)
3	Huerfano	320	318	6	6	292	269	487	498
	Las Animas	751	772	12	12	576	582	1,086	1,034
	Total	1,071	1,090	18	18	868	851	1,573	1,532
4	El Paso	,	33,401	229	229	9,801	10,595	14,876	14,934
	Teller	721	689	19	19	403	497	683	658
	Total	33,424	34,090	248	248	10,204	11,092	15,559	15,592
_	01	000	000	00	00	074	000	4.070	4.000
5	Clear Creek		228	93	93	371	368	1,270	1,268
	Eagle-Basalt		58	0	0	108	96	264	267
	Eagle		820	423	423	893	887	1,832	1,813
	Lake	305	311	106	106	337	306	319	311
	Summit	597	572	271	271	892	914	1,533	1,502
	Total	2,067	1,989	893	893	2,601	2,571	5,218	5,161
•	A	242	200	100	100	240	226	E04	400
6	Archuleta	313	308	102	102	240	226	504	486
	La Plata		1,380	56 7	56	909	862	1,083	1,081
	San Juan	15	12	7	7	44	33	11	10
	Total	1,763	1,700	165	165	1,193	1,121	1,598	1,577
7	Delta	1,096	1,027	249	249	627	617	723	663
•	Gunnison	-	312	129	129	408	419	661	651
	Hinsdale	10	11	3	3	10	8	23	23
	Montrose-Nucla	61	72	15	15	66	73	55	56
	Montrose	1,738	1,618	339	339	1,040	972	790	762
	Ouray	69	67	26	26	103	121	337	356
	San Miguel		136	88	88	199	220	89	93
	Total	3,439	3,243	849	849	2,453	2,430	2,678	2,604
		-,	-,			_,	_,	_,	_,
8	Jackson	26	24	2	2	23	27	44	42
	Larimer	7,972	8,192	62	62	3,770	3,832	5,428	5,273
	Larimer-Loveland	2,765	2,591	0	0	2,103	2,088	0	0
	Total	10,763	10,807	64	64	5,896	5,947	5,472	5,315
9	Garfield	1,044	1,221	232	232	615	585	899	878
	Garfield-Rifle	906	733	0	0	842	826	743	737
	Pitkin	271	252	13	13	308	281	137	145
	Rio Blanco-Meeker	147	132	11	11	262	212	618	564
F	Rio Blanco-Rangely		22	0	0	150	121	237	230
	Total	2,390	2,360	256	256	2,177	2,025	2,634	2,554
		40.0=0	10.000			0.044	0.654	0 7 . 0	0.000
10	Pueblo	10,072	10,002	4	4	3,311	3,061	2,713	2,690
11	Chaffaa	428	111	11	11	651	654	3 006	2 161
11	Chaffee Custer		441 78	11 2	11 2	651 77	654 81	3,098 53	3,161 62
	Fremont		1,686	14	2 14	875	866	1,586	1,686
	Park	556	570	3	3	436	491	844	843
	Total	2,693	2,775	30	30	2,039	2,092	5,581	5,752
	iolai	2,030	2,110	30	50	۷,003	2,032	0,001	0,702
	ļ	I							

⁽a) Denver County Court filings based on calendar year, 2009.(b) Termination numbers are not available.(c) Denver County Traffic and Infraction cases are combined.(d) Termination totals do not include Felony Complaint.

Table 26: County Court Filings and Terminations, FY 2009

		Small	Claims	Tra	ffic	То	tal
District	Court Location	Filings	Term.	Filings	Term.	Filings	Term.(d)
1	Gilpin	10	11	565	590	1,534	1,547
	Jefferson	1,210	1,220	17,749	18,130	65,673	62,111
	Total	1,220	1,231	18,314	18,720	67,207	63,658
2	Denver(a)	1,688	n/a ^(b)	140,099	n/a ^(b)	206,932	0
3	Huerfano	39	46	540	567	1,684	1,698
•	Las Animas	87	93	1,485	1,345	3,997	3,826
	Total	126	139	2,025	1,912	5,681	5,524
4	El Paso	1,564	1,640	19,795	22,680	78,968	83,250
	Teller	62	69	825	768	2,713	2,681
	Total	1,626	1,709	20,620	23,448	81,681	85,931
_	Class Crask	27	40	1 620	1 400	2 024	2 207
5	Clear Creek	37 36	43	1,620	1,490	3,624	3,397
	Eagle-Basalt Eagle	26 270	26 255	206 2,182	193 2,141	665 6,471	640 5,916
	Lake	24	23	529	556	1,620	1,507
	Summit	203	181	2,103	1,955	5,599	5,124
	Total	560	528	6,640	6,335	17,979	16,584
				•	,	,	•
6	Archuleta	50	50	439	458	1,648	1,528
	La Plata	187	167	2,052	1,922	5,722	5,412
	San Juan	12	13	21	41	110	109
	Total	249	230	2,512	2,421	7,480	7,049
7	Delta	194	170	842	761	3,731	3,238
	Gunnison	62	62	508	511	2,098	1,955
	Hinsdale	2	3	9	9	57	54
	Montrose-Nucla	5	5	75	73	277	279
	Montrose	195	204	1,267	1,221	5,369	4,777
	Ouray	18	17	173	192	726	753
	San Miguel	51 507	41	320	312	882	802
	Total	527	502	3,194	3,079	13,140	11,858
8	Jackson	5	5	63	56	163	154
	Larimer	523	543	5,244	5,400	22,999	23,240
	Larimer-Loveland	166	165	3,345	3,332	8,379	8,176
	Total	694	713	8,652	8,788	31,541	31,570
9	Garfield	178	149	1,639	1,481	4,607	4,314
•	Garfield-Rifle	135	135	1,272	1,263	3,898	3,694
	Pitkin	95	87	493	470	1,317	1,235
	Rio Blanco-Meeker	30	26	757	682	1,825	1,616
R	Rio Blanco-Rangely	32	23	279	242	720	638
	Total	470	<i>4</i> 20	4,440	4,138	12,367	11,497
10	Pueblo	589	562	4,830	4,773	21,519	21,088
11	Chaffee	58	58	422	488	4,668	4,802
	Custer	12	13	30	35	253	269
	Fremont	141	148	1,464	1,526	5,710	5,912
	Park	44	42	606	800	2,489	2,746
	Total	255	261	2,522	2,849	13,120	13,729

⁽a) Denver County Court filings based on calendar year, 2009.(b) Termination numbers are not available.(c) Denver County Traffic and Infraction cases are combined.(d) Termination totals do not include Felony Complaint.

Table 26: County Court Filings and Terminations, FY 2009

			vil_		ony		neanor	Infrac	
District		Filings	Term.	Filings		Filings	Term.	Filings	Term.
12	Alamosa		671	299	299	545	500	623	632
	Conejos		202	89	89	167	190	306	310
	Costilla		119	34	34 0	140	183	692	692
	Mineral		13	0		30	26	30	26
	Rio Grande		414 128	177	177 73	333 175	340 179	489 443	519 455
	Saguache			73 672	73 672				
	Total	1,587	1,547	672	0/2	1,390	1,418	2,583	2,634
13	Kit Carson	245	224	67	67	223	207	771	811
	Logan		1,089	19	19	448	424	1,122	1,145
	Morgan	1,410	1,343	19	19	787	733	1,140	1,141
	Phillips		120	2	2	46	39	29	32
	Sedgwick		112	0	0	22	20	74	72
	Washington	154	160	4	4	70	74	196	212
	Yuma	303	328	6	6	128	128	154	152
	Total	3,367	3,376	117	117	1,724	1,625	3,486	3,565
14	Grand		452	174	174	493	516	442	419
	Moffat		496	261	261	382	374	477	489
	Routt		411	216	216	828	839	800	800
	Total	1,392	1,359	651	651	1,703	1,729	1,719	1,708
15	Baca	190	167	3	3	97	108	335	346
13	Cheyenne		43	0	0	28	45	265	261
	Kiowa		43 57	0	0	31	21	458	439
	Prowers	570	617	2	2	362	364	1,020	1,022
	Total	856	884	5	5	518	538	2,078	2,068
	rotur	000	007	O	O	010	000	2,070	2,000
16	Bent	205	212	1	1	162	151	310	289
	Crowley	148	151	0	0	94	84	322	317
	Otero	968	1,015	15	15	685	624	643	619
	Total	1,321	1,378	16	16	941	859	1,275	1,225
17	Adams	29,184	29,270	3,456	3,456	5,644	5,585	6,940	7,058
	Broomfield	1,974	1,968	329	329	584	589	603	615
	Total	31,158	31,238	3,785	3,785	6,228	6,174	7,543	7,673
18	Aranahaa Aurara	14,800	14 651	2,750	2.750	2.456	2 720	6 210	6 161
10	Arapahoe-Aurora Arapahoe-Littleton		14,651 19,638	2,750	2,750 0	2,456 2,397	2,729 3,249	6,318 1,652	6,164 1,623
	Douglas	,	6,436	748	748	2,397	2,974	7,835	7,025
	Elbert		463	66	66	2,931	2,974	1,623	1,336
	Lincoln		176	57	57	148	151	448	442
	Total	43,451	41,364	3,621	3,621	8,180	9,344	17,876	16,660
			,	-,	-,	-,	-,	,	,
19	Weld	11,179	10,917	152	152	3,967	3,948	4,531	4,473
20	Boulder		6,046	1,821	1,821	3,657	3,684	2,472	2,439
	Boulder-Longmont		1,968	0	0	1,106	1,091	606	600
	Total	8,091	8,014	1,821	1,821	4,763	4,775	3,078	3,039
24	Mass	E 010	E 004	100	109	2 022	3,787	2 167	3.063
21	Mesa	5,819	5,894	109	109	3,922	3,707	3,167	3,003
22	Dolores	43	43	10	10	45	42	92	91
	Montezuma	918	856	214	214	632	643	427	416
	Total	961	899	224	224	677	685	519	507
State To	otal Without Denver	202,958	200,895	17,235	17,235	72,876	74,147	100,804	99,055
	County Court								
2	- T- (-1 14/54 B	040 400	(- (b)	00.700	n/a ^(b)	04046	(- (b)	n/a ^(c)	(- (b)
State	e Total With Denver		n/a ^(b)	23,736	n/a 🖳	94,342	n/a ^(b)	n/a ¹⁻⁄	n/a ^(b)
	County Court	l							

⁽a) Denver County Court filings based on calendar year, 2009.(b) Termination numbers are not available.(c) Denver County Traffic and Infraction cases are combined.(d) Termination totals do not include Felony Complaint.

Table 26: County Court Filings and Terminations, FY 2009

		Small	Claims	Tra	ffic		tal
District	Court Location	Filings	Term.	Filings	Term.	Filings	Term.(d)
12	Alamosa	60	67	810	782	2,991	2,652
	Conejos	23	26	253	311	1,052	1,039
	Costilla	11	11	282	228	1,291	1,233
	Mineral	1	1	149	145	224	211
	Rio Grande	42 20	45 22	857 436	820 442	2,348 1,270	2,138 1,226
	Saguache <i>Total</i>	157	172	2,787	2,728	9,176	8,499
	70.07	101	112	2,707	2,720	3,170	0,400
13	Kit Carson	20	22	434	432	1,760	1,696
	Logan	48	49	684	759	3,356	3,466
	Morgan	86	77	1,381	1,358	4,823	4,652
	Phillips	20	19	55	65	260	275
	Sedgwick	9	9	50	59	267	272
	Washington	22	23	175	164	621	633
	Yuma <i>Total</i>	40 <i>245</i>	43 2 <i>4</i> 2	297	288 3,125	928 12.015	939 11,933
	i Olai	240	242	3,076	3,123	12,015	11,933
14	Grand	58	64	720	710	2,336	2,161
	Moffat	87	83	596	557	2,333	1,999
	Routt	116	111	1,016	987	3,389	3,148
	Total	261	258	2,332	2,254	8,058	7,308
	_						
15	Baca	34	32	222	220	881	873
	Cheyenne Kiowa	5 3	5 2	113 236	103 192	458 777	457 744
	Prowers	69	70	1,259	1,175	777 3,282	711 3,248
	Total	111	109	1,830	1,690	5,398	5,289
	70147	,,,	100	1,000	1,000	0,000	0,203
16	Bent	34	31	195	205	907	888
	Crowley	18	15	156	150	738	717
	Otero	90	91	875	860	3,276	3,209
	Total	142	137	1,226	1,215	4,921	4,814
17	Adams	1,003	939	17,361	19,304	63,588	62,156
.,	Broomfield	97	102	2,045	2,176	5,632	5,450
	Total	1,100	1.041	19,406	21,480	69,220	67,606
		,	, -	-,	,		,
18	Arapahoe-Aurora	1	142	11,837	11,828	38,162	35,514
	Arapahoe-Littleton	1,472	1,391	6,107	6,346	31,323	32,247
	Douglas	486	537	7,481	7,614	27,790	24,656
	Elbert	48	54	596	601	3,068	2,695
	Lincoln <i>Total</i>	21 2, <i>0</i> 28	17 2,141	493 26,514	343 26,732	1,327 101,670	1,129
	iotai	2,020	2,141	20,514	20,732	101,070	96,241
19	Weld	687	727	9,621	9,672	30,137	29,737
20	Boulder	440	451	5,564	5,831	20,054	18,451
	Boulder-Longmont	199	201	2,011	2,070	5,913	5,930
	Total	639	652	7,575	7,901	25,967	24,381
				,	,	, , ,	,
21	Mesa	513	493	5,817	5,721	19,347	18,958
22	Dolores	6	8	100	110	296	294
	Montezuma	61	62	1,202	1,216	3,454	3,193
	Total	67	70	1,302	1,326	3,750	3,487
State To	tal Without Denver County Court	12,266	12,337	155,235	160,307	561,374	546,741
State	Total With Denver County Court	13,954	n/a ^(b)	295,334	n/a ^(b)	768,306	546,741

⁽a) Denver County Court filings based on calendar year, 2009.(b) Termination numbers are not available.(c) Denver County Traffic and Infraction cases are combined.(d) Termination totals do not include Felony Complaint.

Table 27: Court and Jury Trials for County Court, FY 2009

		Court	vil Jury	Court	Jury	Small Claims Court	Tra Court	iffic Jury	Infractions Final	To Court	tal* Jury
Distric	t Court Location	Trials	Trials	Trials	Trials	Trials	Trials	Trials	Hearings	Trials	Trials
1	Gilpin	7	0	0	2	3	1	3	6	11	5
	Jefferson	117	0	34	79	315	37	58	257	503	137
	Total	124	0	34	81	318	38	61	263	514	142
3	Huerfano	11	0	0	0	20	2	0	50	33	0
	Las Animas	7	0	0	3	24	2	1	25	33	4
	Total	18	0	0	3	44	4	1	<i>7</i> 5	66	4
4	El Paso		6	39	81	45	6	20	2,688	213	107
	Teller	2	0	1	5	5	1	2	69	9	7
	Total	125	6	40	86	50	7	22	2,757	222	114
-	Olasa Ossala	_	0	•	_	0	0	0	5 4	40	-
5	Clear Creek Eagle-Basalt		0 0	3	5 0	2 0	2 0	2 0	54 0	10 0	7
	-		0	0 1	1	55	1	0	50	96	0 1
	Eagle Lake		0	0	0	55 0	0	0	13	96	0
	Summit		0	8	10	26	10	7	50	45	17
	Total	43	0	12	16	83	13	9	167	45 151	25
	Iolai	43	U	12	10	03	13	9	107	131	23
6	Archuleta	3	0	1	4	15	0	1	44	19	5
•	La Plata	_	0	3	6	46	4	6	124	69	12
	San Juan		0	0	1	0	0	Ö	0	0	1
	Total	19	0	4	11	61	4	7	168	88	18
											-
7	Delta	4	0	1	0	24	1	3	255	30	3
	Gunnison	1	0	0	9	5	6	2	74	12	11
	Hinsdale	0	0	0	0	1	0	0	0	1	0
	Montrose	5	0	4	3	64	8	1	64	81	4
	Montrose-Nucla	1	0	0	0	2	1	0	4	4	0
	Ouray	0	0	0	1	9	0	1	15	9	2
	San Miguel		0	1	1	9	3	2	18	14	3
	Total	12	0	6	14	114	19	9	430	151	23
_			_					_		_	_
8	Jackson	0	0	0	1	0	0	2	0	0	3
	Larimer		2	1	33	105	3	7	321	160	42
	Larimer-Loveland		0	4	9 <i>4</i> 3	32	3 6	7	0	54 24.4	16
	Total	66	2	5	43	137	О	16	321	214	61
9	Garfield	5	0	0	2	15	0	5	32	20	7
3	Garfield-Rifle	6	0	6	6	37	0	1	62	49	7
	Pitkin		0	0	2	31	0	Ö	16	34	2
	Rio Blanco		0	1	1	8	0	1	20	9	2
R	lio Blanco-Meeker		0	0	0	0	Ö	0	37	0	0
	Total	14	0	7	11	91	0	7	167	112	18
10	Pueblo	116	0	1	17	174	6	7	463	297	24
11	Chaffee		0	0	1	0	0	0	43	0	1
	_ Custer		0	1	0	4	0	0	7	5	0
	Fremont		0	10	5	16	6	6	114	72	11
	Park	14	0	0	8	16	2	2	30	32	10
	Total	54	0	11	14	36	8	8	194	109	22
		I									

^{*}Does not include Infractions Final Hearings.

Table 27: Court and Jury Trials for County Court, FY 2009

		Ci Court	vil Jury	Misden Court		Small Claims Court	Tra Court	iffic Jury	Infractions Final	To Court	tal* Jury
District	Court Location	Trials	Trials	Trials	Trials	Trials	Trials	Trials	Hearings	Trials	Trials
12	Alamosa	4	0	2	2	8	1	2	40	15	4
	Conejos		0	7	0	18	8	1	23	37	1
	Costilla		0	5	1	8	2	4	29	17	5
	Mineral	0	0	0	0	1	0	0	11	1	0
	Rio Grande	3	0	0	2	4	3	1	37	10	3
	Saguache		0	0	1	0	0	1	39	0	2
	Total	13	0	14	6	39	14	9	179	80	15
		_									
13	Kit Carson		0	1	0	11	0	0	805	14	0
	Logan		0	0	12	17	1	5	35	23	17
	Morgan		0 0	1	6 0	16	0 0	1 0	22	28	7
	Phillips Sedgwick		0	1 0	0	5 2	0	0	0 1	8 4	0 0
	Washington		0	0	1	2	0	1	10	4	2
	Yuma		0	0	Ö	1	0	1	4	1	1
	Total	24	Ö	3	19	54	1	8	877	82	27
	, otal	- '	J	J	.0	<i>\(\)</i>	,	3	011	<u>-</u>	
14	Grand	4	1	2	7	16	3	14	15	25	22
	Moffat	1	0	3	6	19	1	8	23	24	14
	Routt	6	0	2	1	46	0	2	31	54	3
	Total	11	1	7	14	81	4	24	69	103	39
	_										
15	Baca	3	0	0	0	5	1	0	34	9	0
	Cheyenne		0	0	0	0	0	0	14	0	0
	Kiowa	0	0	0	0	0	0	0	7	0	0
	Prowers	10 13	0	3	0 <i>0</i>	15	0	0	18 73	28 27	0
	Total	13	0	3	U	20	1	0	73	37	0
16	Bent	2	0	2	0	16	0	1	11	20	1
	Crowley	0	0	0	0	2	0	0	58	2	0
	Otero		0	5	0	26	1	1	24	37	1
	Total	7	0	7	0	44	1	2	93	59	2
17	Adams	182	0	21	128	156	19	55	355	378	183
	Broomfield		0	1	23	26	2	12	3	37	35
	Total	190	0	22	151	182	21	67	358	415	218
18	Aranahaa Aurara	89	0	3	27	33	8	24	226	422	61
	Arapahoe-Aurora apahoe-Littleton		1	3 4	33	180	2	34 26	336 72	133 252	60
A	Douglas		0	- 17	51	88	15	25	444	162	76
	Elbert		0	1	2	16	1	0	61	24	2
	Lincoln	1	0	0	3	6	0	Ö	10	7	3
	Total	204	1	25	116	323	26	85	923	578	202
19	Weld	76	2	6	52	324	4	36	252	410	90
				_		205	_	22	22		
20	Boulder		1	8	40	225	5	29	99	263	70
Во	ulder-Longmont		0	0	13	68	1	5	35	74	18
	Total	30	1	8	53	293	6	34	134	337	88
21	Mesa	67	1	23	49	68	12	25	240	170	75
22	Dolores	0	0	1	0	6	0	0	0	7	0
22	Montezuma	4	0	4	9	13	0	5	47	, 21	14
	Total	4	0	5	9	19	0	5	47	28	14
	, otar	'	J	J	J	.0	Ü	J		_0	• •
	State Total	1,230	14	243	765	2,555	195	442	8,250	4,223	1,221

^{*}Does not include Infractions Final Hearings.

Table 28: DUI/DWAI Filings^(b) by District FY 2000 to FY 2009

District	FY00	FY01	FY02	FY03	FY04	FY05	FY06	FY07	FY08	FY09
1	2,967	2,845	3,124	3,023	3,109	3,012	2,914	2,835	2,539	2,659
Denver County ^(a)	4,428	3,523	2,822	3,050	2,424	2,209	2,146	3,130	3,491	4,283
3	441	348	316	287	255	240	217	201	178	207
4	3,393	3,532	3,420	3,480	3,548	3,552	3,852	3,748	4,177	4,129
5	1,846	1,434	1,504	1,400	1,394	1,269	1,222	1,238	1,082	1,016
6	870	803	737	815	660	799	634	562	476	536
7	734	768	759	658	659	673	712	734	724	749
8	2,358	2,123	2,391	2,574	2,390	2,398	2,409	2,086	2,387	2,173
9	1,078	1,044	930	875	798	726	930	941	832	907
10	1,704	1,420	1,249	1,374	1,316	1,079	960	942	945	965
11	461	558	530	530	538	565	577	445	471	393
12	1,015	837	712	507	560	729	609	414	446	463
13	850	745	732	773	575	526	566	466	448	453
14	554	552	582	527	444	434	507	606	597	540
15	318	281	306	292	201	160	150	178	132	157
16	330	309	301	251	234	214	220	173	188	199
17	3,734	3,513	3,496	3,717	3,920	3,670	3,957	3,538	3,123	3,347
18	4,396	4,133	3,912	4,053	3,848	3,916	3,703	3,874	3,960	3,792
19	1,890	1,895	1,668	1,665	1,471	1,624	1,712	1,914	1,791	1,663
20	2,987	3,353	3,291	2,777	2,304	2,396	2,220	1,960	1,838	1,614
21	987	902	1,093	902	977	1,065	934	864	851	994
22	329	317	229	178	227	186	244	203	282	233
State Totals										
Without Denver										
County Court	33,242	31,712	31,282	30,658	29,428	29,233	29,249	27,925	27,467	27,189
State Totals	37,670	35,235	34,104	33,708	31,852	31,442	31,395	31,055	30,958	31,472

Table 29: County Court Civil Filings by Type, FY 2009

Distric	t Court Location	Change of Venue*	Restraining Order Domestic Abuse	Forcible Entry and Detainer	Foreign Judgment	Money	Name Change	Other	Replevin	Restraining Order	Total
1	Gilpin	0	0	20	0	141	2	0	0	16	179
	Jefferson	0	629	5,721	4	18,504	229	194	38	596	25,915
	Total	0	629	5,741	4	18,645	231	194	38	612	26,094
				,		,					,
3	Huerfano	0	9	18	0	245	0	2	2	44	320
•	Las Animas	Ö	34	51	Ö	577	6	1	3	79	751
	Total	Ö	43	69	Ö	822	6	3	5	123	1,071
	70.07	Ŭ	,0	00	Ü	OLL	Ŭ	Ŭ	Ü	,20	.,0
4	El Paso	0	2,631	8,088	4	21,022	291	17	56	594	32,703
	Teller	0	81	88	0	522	4	0	0	26	721
	Total	Ö	2,712	8,176	4	21,544	295	17	56	620	33,424
	70147	Ŭ	2,7.12	0,770	,	21,011	200		00	020	00, 12 .
5	Clear Creek	0	4	50	0	142	8	4	0	25	233
•	Eagle-Basalt		3	13	Ö	25	7	0	0	13	61
	Eagle	0	9	118	1	627	25	0	0	91	871
	Lake	Ö	7	83	0	195	4	1	0	15	305
	Summit		, 13	74	0	471	12	5	0	22	597
	Total	Ö	36	338	1	1.460	56	10	0	166	2,067
	Total	O	30	330	,	1,400	30	10	U	700	2,007
6	Archuleta	0	22	36	0	202	2	23	3	25	313
	La Plata	0	50	126	0	1,023	25	0	1	210	1,435
	San Juan	0	1	0	0	9	0	1	0	4	15
	Total	0	73	162	0	1,234	27	24	4	239	1,763
						, -					,
7	Delta	0	101	61	0	818	16	3	9	88	1,096
	Gunnison	0	14	35	0	242	9	0	0	30	330
	Hinsdale	0	2	1	0	7	0	0	0	0	10
	Montrose-Nucla	0	1	5	0	46	4	1	0	4	61
	Montrose	0	121	206	0	1,300	24	1	7	79	1,738
	Ouray	0	9	6	0	49	1	1	0	3	69
	San Miguel	0	9	24	0	91	2	0	0	9	135
	Total	0	257	338	Ō	2,553	<u>5</u> 6	6	16	213	3,439
				333	· ·	_,000		Ū	. •	2.0	0, 100
8	Jackson	0	0	1	0	19	1	0	0	5	26
	Larimer	0	219	1,283	1	6,076	129	13	5	246	7,972
	Larimer-Loveland	0	117	435	2	2,138	37	1	1	34	2,765
	Total	0	336	1,719	3	8,233	167	14	6	285	10,763
9	Garfield		50	85	0	824	24	3	2	56	1,044
	Garfield-Rifle		24	124	0	720	8	2	0	28	906
	Pitkin	0	5	16	0	204	9	2	0	35	271
	Rio Blanco-Meeker		3	0	0	130	5	2	0	3	147
	Rio Blanco-Rangely	0	4	8	0	3	2	2	0	3	22
	Total	4	86	233	0	1,881	<i>4</i> 8	11	2	125	2,390
40	5		540	4 4 4 4 0	0	0.400		•	•	0.17	40.070
10	Pueblo	0	510	1,112	0	8,169	55	9	0	217	10,072
11	Chaffee	0	4	37	0	351	5	1	0	30	428
	Custer	0	0	6	0	58	1	0	1	13	79
	Fremont		133	145	0	1,277	22	0	8	45	1,630
	Park		20	71	1	361	6	56	1	40	5 56
	Total		157	259	1	2,047	34	57	10	128	2,693
						•					-

^{*}Cases opened in another county- "Change of Venue" is not a cause of action

Table 29: County Court Civil Filings by Type, FY 2009

District	: Court Location	Change of Venue*	Restraining Order Domestic Abuse	Forcible Entry and Detainer	Foreign Judgment	Money	Name Change	Other	Replevin	Restraining Order	Total
12	Alamosa	0	20	38	0	523	7	8	0	58	654
	Conejos		5	8	0	169	2	2	0	28	214
	Costilla	0	15	7	0	70	1	10	0	29	132
	Mineral	0	1	0	0	7	0	0	0	6	14
	Rio Grande		6	18	1	378	1	0	0	46	450
	Saguache	Ö	1	5	0	89	5	Ö	Ö	23	123
	Total	Ö	<u>4</u> 8	76	1	1,236	16	20	Ö	190	1,587
13	Kit Carson	0	7	6	0	223	2	1	0	6	245
	Logan	0	17	85	1	905	_ 14	0	0	13	1,035
	Morgan	Ö	51	109	0	1,193	7	2	3	45	1,410
	Phillips	Ö	1	5	1	94	4	0	0	3	108
	Sedgwick		4	1	0	99	0	0	0	8	112
	Washington	Ö	5	5	0	130	2	3	0	9	154
	Yuma	0	0	9	1	271	2	2	0	18	303
	Total	0	85	220	3	2,915	31	8	3	102	3,367
44											
14	Grand		11	61 65	0	329	5	3	1	39	449
	Moffat	0	19	65	2	412	5	2	0	25	530
	Routt	0	9	0	41	309	6	6	0	42	413
	Total	0	39	126	43	1,050	16	11	1	106	1,392
15	Baca	0	8	3	0	175	0	0	0	4	190
	Cheyenne	0	0	0	0	44	0	0	0	3	47
	Kiowa	0	4	1	0	38	0	0	0	6	49
	Prowers	0	39	6	0	481	5	3	1	35	570
	Total	0	51	10	0	738	5	3	1	48	856
16	Bent	0	11	6	0	165	1	1	0	21	205
	Crowley	0	5	4	0	125	0	0	0	14	148
	Otero	0	65	51	0	760	8	2	0	82	968
	Total	0	81	61	0	1,050	9	3	0	117	1,321
17	Adams	0	594	9,052	3	18,684	172	45	69	565	29,184
	Broomfield	0	47	558	0	1,255	35	2	2	75	1,974
	Total	0	641	9,610	3	19,939	207	47	71	640	31,158
18	Arapahoe-Aurora	0	717	5,170	3	8,136	208	37	28	501	14,800
	Arapahoe-Littleton		58	5,367	4	13,667	91	1	78	429	19,695
	Douglas		244	1,700	0	5,984	135	26	32	168	8,289
	Elbert		18	67	0	385	3	4	1	29	507
	Lincoln		8	20	0	113	1	2	0	16	160
	Total	0	1,045	12,324	7	28,285	438	70	139	1,143	43,451
19	Weld	0	412	1,763	0	8,460	80	55	11	398	11,179
20	Boulder	0	79	1,218	0	4,408	140	17	2	236	6,100
	Boulder-Longmont		126	208	0	1,493	38	13	6	107	1,991
	Total	Ö	205	1,426	0	5,901	178	30	8	343	8,091
21	Mesa		266	844	3	4,469	57	2	17	161	5,819
22	Dolores		4	1	0	26	1	0	0	11	43
~~		0	4 87	53		673		1		93	43 918
	Montezuma <i>Total</i>		87 91	53 54	0	673 699	8 9		3 3	93 104	
					0 73			1			961
Pe	State Total ercent of State Total		7,803 4%	44,661 22%	73 0%	141,330 70%	2,021 1%	595 0%	391 0%	6,080 3%	202,958 100%

^{*}Cases opened in another county- "Change of Venue" is not a cause of action

Table 30: County Court Misdemeanor Filings by Type, FY 2009

			Cruelty to			Animal	Violation Bail	Child	Criminal
District	Court Location	Alcohol	Animals	Arson	Assault	Violation	Conditions	Abuse	Mischief
1	Gilpin	11	1	0	9	48	0	2	4
	Jefferson <i>Total</i>	49 <i>60</i>	13 <i>14</i>	10 <i>10</i>	359	334 382	2 2	440 <i>44</i> 2	167
	IOIai	00	14	10	368	302	2	442	171
3	Huerfano	7	0	1	28	1	0	4	6
	Las Animas	48	0	0	22	6	1	6	16
	Total	55	0	1	50	7	1	10	22
4	El Paso	127	277	5	530	163	1	293	286
7	Teller	1	3	0	14	36	2	20	5
	Total	128	280	5	544	199	3	313	291
5	Clear Creek	37	0	0	10	53	4	4	9
	Eagle-Basalt	2	0	0	12	12	0	1	2
	Eagle	22	0	0	50	32	3	8	13
	Lake	13	0	0	10	28	3	9	5
	Summit	32	0	1	50	37	3	15	17
	Total	106	0	1	132	162	13	37	46
6	Archuleta	21	10	0	5	10	5	3	2
	La Plata	37	0	0	54	164	34	18	25
	San Juan	6	0	0	1	0	0	1	2
	Total	64	10	0	60	174	39	22	29
7	Delta	22	0	0	43	22	6	19	19
	Gunnison	7	0	0	23	16	14	5	18
	Hinsdale	0	0	0	1	0	0	0	0
	Montrose-Nucla	0	1	0	4	4	0	5	3
	Montrose	2	4	1	46	39	7	21	15
	Ouray	0	2	0	4	9	0	1	1
	San Miguel <i>Total</i>	1 32	0 7	0 1	9 130	8 98	1 28	1 <i>5</i> 2	1 <i>57</i>
	i Otai	32	/	1	130	90	20	32	57
8	Jackson	0	0	0	1	0	0	0	2
	Larimer	257	0	2	244	92	13	59	91
	Larimer-Loveland	175	0	1	93	86	1	55	52
	Total	432	0	3	338	178	14	114	145
9	Garfield	62	0	1	22	18	0	8	14
	Garfield-Rifle	71	5	4	37	76	1	24	21
	Pitkin	6	0	0	36	13	1	2	8
	Rio Blanco-Meeker	56	0	0	15	2	6	4	4
	Rio Blanco-Rangely	8	0	0	8	1	1	0	1
	Total	203	5	5	118	110	9	38	48
10	Pueblo	86	17	0	83	385	0	59	46
11	Chaffee	60	1	0	20	27	12	4	6
	Custer	6	0	0	3	2	0	2	1
	Fremont	10	0	0	37	17	1	12	23
	Park	16	5	0	12	71	30	9	3
	Total	92	6	0	72	117	43	27	33

Table 30: County Court Misdemeanor Filings by Type, FY 2009

District	Court Location	Drugs	Domestic Violence	Escape	Fare Evasion	Fraud	Forgery	Gambling	Harassment	Habitual Traffic
1	Gilpin		22	0	0	28	73	98	17	19
	Jefferson		991	31	0	29	7	0	233	442
	Total	1,254	1,013	31	0	57	80	98	250	461
3	Huerfano		47	0	0	2	1	0	10	3
	Las Animas		87	0	0	0	0	0	20	15
	Total	73	134	0	0	2	1	0	30	18
4	El Paso		2,572	27	0	62	3	0	392	345
	Teller	0	101	0	0	2	0	35	18	5
	Total	1,498	2,673	27	0	64	3	35	410	350
5	Clear Creek		43	0	0	1	0	0	4	13
	Eagle-Basalt		18	0	0	1	2	0	10	0
	Eagle Lake		144 64	0 0	0 0	6 1	1 0	0 0	52 28	25 0
	Summit		136	0	0	0	0	0	24	1
	Total	<i>4</i> 69	405	Ö	Ö	9	3	o	118	39
6	Archuleta	36	45	0	0	0	1	0	7	8
	La Plata		199	0	0	2	0	0	30	4
	San Juan		1	0	0	0	0	0	5	0
	Total	124	245	0	0	2	1	0	42	12
7	Delta		132	0	0	4	0	0	13	22
	Gunnison Hinsdale		73 1	1 0	0 0	11 1	2 0	0 0	20 0	5 0
	Montrose-Nucla		8	0	0	1	0	0	8	3
	Montrose		202	1	0	18	0	0	16	35
	Ouray		14	0	Ö	0	Ö	Ö	2	3
	San Miguel		24	0	0	2	2	0	7	6
	Total	263	454	2	0	37	4	0	66	74
8	Jackson		2	0	0	0	0	0	0	0
	Larimer		621	1	0	4	4	0	139	107
	Larimer-Loveland <i>Total</i>	295 <i>74</i> 2	400 1, <i>0</i> 23	0 1	0 <i>0</i>	1 5	1 5	0 <i>0</i>	65 2 <i>04</i>	83 190
_			•		•		•	•		
9	Garfield		107	0	0	1	2	0	31	14
	Garfield-Rifle Pitkin		208 14	0 0	0 0	0 0	1 0	0 0	44 47	29 3
	Rio Blanco-Meeker		21	0	0	3	1	0	5	0
	Rio Blanco-Rangely		20	Ö	Ö	2	0	Ö	3	Ö
	Total		370	0	0	6	4	0	130	46
10	Pueblo	142	905	4	0	6	1	7	39	133
11	Chaffee		57	0	0	15	0	0	9	0
	Custer		7	0	0	6	0	0	4	0
	Fremont		146	0	0	72	0	0	58	0
	Park Total		37	0	0	0	0	0	16	9
	Total	256	247	0	0	93	0	0	87	9
	'	•								

Table 30: County Court Misdemeanor Filings by Type, FY 2009

District		Municipal Appeal (Court Not of Record)	Menacing	Other	Public Indecency	Perjury	Public Peace and Order	Prostitution	Sex Offenses	Theft
1	Gilpin	0	1	39	0	0	0	0	3	15
	Jefferson	0	5	618	11	0	194	1	80	427
	Total	0	6	657	11	0	194	1	83	442
3	Huerfano	0	6	42	0	0	4	0	0	11
	Las Animas	0	14	40	1	0	73	0	6	37
	Total	0	20	82	1	0	77	0	6	48
4	El Paso	0	47	462	41	0	266	53	86	482
	Teller	0	0	52	0	0	1	0	1	14
	Total	0	47	514	41	0	267	53	87	496
5	Clear Creek	0	3	18	1	0	4	0	0	4
	Eagle-Basalt	0	1	7	0	0	0	0	0	4
	Eagle		2	58	1	0	53	0	4	42
	Lake		1	53	0	0	1	0	1	8
	Summit		6	34	0	0	71	0	3	66
	Total	0	13	170	2	0	129	0	8	124
6	Archuleta	0	1	16	0	0	3	0	1	2
	La Plata	0	2	69	3	0	15	0	4	51
	San Juan		0	19	1	0	0	0	0	3
	Total	Ö	3	104	4	Ö	18	Ö	5	56
		, and the second	· ·		•	Ū		· ·	· ·	
7	Delta	0	0	37	2	2	5	0	9	12
	Gunnison		2	14	4	0	25	0	3	15
	Hinsdale		0	5	0	0	0	0	0	0
	Montrose-Nucla	_	1	8	0	0	0	0	0	2
	Montrose		0	58	0	0	15	0	0	23
	Ouray		Ö	8	Ö	Ö	4	Ö	Ö	3
	San Miguel		1	22	0	0	6	Ō	0	12
	Total	1	4	152	6	2	<i>5</i> 5	Ö	12	67
	70.0.	,	•	702	Ŭ	-	00	Ü	,_	0,
8	Jackson	0	0	3	0	0	0	0	0	0
	Larimer		8	296	9	0	175	2	27	259
	Larimer-Loveland		6	190	2	0	56	0	11	121
	Total	Ö	14	489	11	Ö	231	2	38	380
9	Garfield	0	3	23	1	0	39	2	9	16
	Garfield-Rifle	0	2	71	0	1	25	0	7	17
	Pitkin		1	28	2	0	4	0	3	15
	Rio Blanco-Meeker		0	31	0	0	0	0	0	9
	Rio Blanco-Rangely		0	11	1	0	1	0	1	2
	Total		6	164	4	1	69	2	20	59
10	Pueblo	7	10	57	3	5	117	1	24	98
11	Chaffee	0	0	309	1	0	8	0	0	11
• •	Custer		1	30	0	0	0	0	0	1
	Fremont		0	90	10	0	0	0	4	60
	Park		1	24	0	0	1	0	0	8
			2	453	11	0	9	0	4	80
	Total									

Table 30: County Court Misdemeanor Filings by Type, FY 2009

		_	Under Age Alcohol			Criminal	Curfew	Protection Order	
District	Court Location	Trespass	Offense	Wildlife	Weapon	Attempt	Violation	Violation	Total
1	Gilpin		3	0	1	0	0	38	487
	Jefferson		1,018	166	72	0	329	314	7,634
	Total	93	1,021	166	73	0	329	352	8,121
3	Huerfano	10	26	2	2	0	0	44	292
	Las Animas	5	47	21	4	0	0	69	576
	Total	15	73	23	6	0	0	113	868
4	El Paso	136	845	32	170	0	87	513	9,801
	Teller	9	40	15	10	0	0	19	403
	Total	145	885	47	180	0	87	532	10,204
5	Clear Creek	0	18	30	2	0	0	24	371
	Eagle-Basalt	6	13	2	1	0	0	11	108
	Eagle	24	128	8	2	0	0	58	893
	Lake	10	42	16	1	0	0	4	337
	Summit	25	123	15	5	0	0	47	892
	Total	65	324	71	11	0	0	144	2,601
6	Archuleta		11	16	2	0	12	22	240
	La Plata	15	25	11	8	0	0	51	909
	San Juan	3	0	0	0	0	0	2	44
	Total	19	36	27	10	0	12	75	1,193
7	Delta	-	49	7	12	0	0	114	627
	Gunnison	13	51	20	7	0	0	20	408
	Hinsdale	0	0	2	0	0	0	0	10
	Montrose-Nucla	3	3	3	3	0	0	5	66
	Montrose Ouray	6 1	158 7	5 19	22 2	0 0	0 0	247 9	1,040 103
	San Miguel	8	, 14	3	0	0	0	31	199
	Total	36	282	59	46	0	0	426	2,453
8	Jackson	2	2	8	0	0	0	2	23
0	Larimer	159	573	51	40	0	0	91	3,770
	Larimer-Loveland	45	243	4	27	0	0	90	2,103
	Total	206	818	63	67	Ö	Ö	183	5,896
9	Garfield	19	64	5	6	0	0	63	615
J	Garfield-Rifle		52	22	7	0	0	51	842
	Pitkin		77	3	2	Ő	0	13	308
	Rio Blanco-Meeker			18	5	0	0	18	262
	Rio Blanco-Rangely		19	11	0	0	0	20	150
	Total	53	212	59	20	0	0	165	2,177
10	Pueblo	12	309	126	35	0	2	592	3,311
11	Chaffee	4	11	14	6	0	0	20	651
	Custer	0	0	2	2	0	0	2	77
	Fremont		139	22	8	0	0	39	875
	Park		31	48	7	0	0	19	436
	Total	28	181	86	23	0	0	80	2,039

Table 30: County Court Misdemeanor Filings by Type, FY 2009

							Violation		
District	Court Location	Alcohol	Cruelty to Animals	Arson	Assault	Animal Violation	Bail Conditions	Child Abuse	Criminal Mischief
12	Alamosa	34	1	2	20	9	0	18	5
	Conejos	2	2	0	10	2	0	2	2
	Costilla Mineral	5 4	1 1	0 0	5 0	1 0	0 0	2	1 0
	Rio Grande	4 10	0	0	15	0	0	0 6	11
	Saguache	17	2	0	13	0	0	4	6
	Total	72	7	2	63	12	Ö	32	25
13	Kit Carson	27	0	0	18	4	0	8	0
	Logan	39	5	0	20	2	0	24	12
	Morgan	45	9	3	5	26	3	11	8
	Phillips	2	0	0	4	2	0	2	1
	Sedgwick	1	0	0	7	0	0	0	0
	Washington	3	0	0	5	0	0	3	1
	Yuma Total	6 123	2 16	0	11 <i>70</i>	9 <i>4</i> 3	0 3	1 <i>4</i> 9	0 22
	Total	123	10	3				49	
14	Grand	55	0	0	23	31	6	1	9
	Moffat	4	0	0	31	18	8	13	8
	Routt	12 71	0	0	35	45 04	12	4	11
	Total	71	0	0	89	94	26	18	28
15	Baca	11	1	1	10	0	0	0	0
	Cheyenne	4	0	0	1	1	0	0	1
	Kiowa	0	0	0	6	0	0	2	2
	Prowers	23	0	0	17	2	0	7	10
	Total	38	1	1	34	3	0	9	13
16	Bent	2	3	0	7	9	0	7	4
	Crowley	1	0	0	11	0	0	2	2
	Otero	34	0	0	37	22	0	11	23
	Total	37	3	0	55	31	0	20	29
17	Adams	560	4	2	108	221	0	293	56
	Broomfield	68	0	0	18	0	1	25	14
	Total	628	4	2	126	221	1	318	70
18	Arapahoe-Aurora		7	3	88	2	1	257	24
	Arapahoe-Littleton		1	1	44	31	1	62	23
	Douglas		3	1	73	99	4	99	39
	Elbert	10	2	0	13	24	0	11	4
	Lincoln	1 257	0	0	3	0 156	5 11	4	4
	Total	357	13	5	221	156	11	<i>4</i> 33	94
19	Weld	306	1	5	203	112	0	95	67
20	Boulder	158	2	4	109	17	7	56	60
	Boulder-Longmont	13	0	9	35	17	9	65	30
	Total	171	2	13	144	34	16	121	90
21	Mesa	168	8	1	154	447	3	74	105
22	Dolores	0	0	0	8	0	0	2	1
	Montezuma	59	3	0	53	11	0	12	14
	Total	59	3	0	61	11	0	14	15
	State Total	3,288	397	58	3,115	2,976	212	2,297	1,446
	Percent of State Total	5%	397 1%	<i>0</i> %	3,115 4%	2,970 4%	0%	3%	1,440 2%

Table 30: County Court Misdemeanor Filings by Type, FY 2009

Double Double Double Double Evasion Fare Frage Forgery Gambling Harbstrum Traffic											
12	Distric	t Court Location	Druge		Fecano		Fraud	Forgery	Gambling	Harassment	
Costilia 43 9 0 0 13 0 0 6 2					•						
Costilla 43 9 0 0 3 0 0 7 9	12										
Mineral 6											
Rio Grande 23 59 3 0 71 0 0 10 0 0											
Saguache											
Total 191 232 5											
Logan Norgan 144 92 0 0 11 3 0 23 31						0	145	0	0	66	23
Morgan	13	Kit Carson	32	28	0	0	3	0	0	9	0
Phillips 2											
Sedgwick 2											
Washington 7											
Yuma Total 11											
Total 232 220 3 0 28 3 0 67 48		_									
14 Grand 79 62 0 0 6 0 0 12 5											
Moffat		lotai	232	220	3	0	28	3	Ü	67	48
Route	14	Grand		62	0	0	6	0	0	12	5
Total 252 176		Moffat	46	44	1	1		0	0	9	1
15		Routt			0	0					
Cheyenne		Total	252	176	1	1	8	0	0	41	6
Cheyenne	15	Baca	24	18	0	0	1	0	0	4	1
No. No.											
Prowers 56											
16		Prowers		42	0	0	18	0	0	6	20
Crowley Otero 20		Total	93	64	0	0	20	0	0	11	28
Oteo 70tal 58 182 1 0 5 2 0 34 28 28 182 1 0 5 2 0 52 31	16	Bent	14	25	1	0	0	0	0	11	1
Total 58		Crowley	20	4	0	0	0	0	0	7	2
17		Otero	24	153	0	0	5	2	0	34	28
Broomfield 778		Total	58	182	1	0	5	2	0	52	31
Broomfield 778	17	Δdams	727	1 372	2	0	4	5	Ω	49	432
Total 778	••										
Arapahoe-Littleton 218 605 0 0 3 1 0 25 106											
Arapahoe-Littleton 218 605 0 0 3 1 0 25 106	10	Aranahaa Aurara	262	41	6	0	1	0	0	52	174
Douglas Elbert 15 33 1 0 2 1 0 17 6 6 6 6 6 6 6 6 6	10										
Elbert 15 33 1 0 2 1 0 17 6		-									
Lincoln 792 1,178 7 0 0 4 0 0 7 2 346		Fibert									
Total 792 1,178 7 0 13 3 0 167 346					0				-		2
20 Boulder Boulder Longmont Boulder-Longmont Total 789 447 11 0 6 6 0 85 49 21 Mesa 696 636 0 0 1 0 0 113 91 22 Dolores Montezuma Total 5 6 0 0 0 0 0 1 0 State Total 9,478 13,578 144 1 522 125 145 2,145 2,846											
Boulder-Longmont 138 286 1 0 2 0 0 28 42	19	Weld	332	1,047	48	0	5	4	5	75	434
Boulder-Longmont 138 286 1 0 2 0 0 28 42	20	Roulder	789	447	11	0	6	6	n	85	49
Total 927 733 12 0 8 6 0 113 91 21 Mesa 696 636 0 0 1 0 0 1 0 0 101 1 22 Dolores 5 6 0 0 0 0 0 0 1 0 0 Montezuma 50 131 0 0 4 0 0 16 13 Total 55 137 0 0 4 0 0 17 13 State Total 9,478 13,578 144 1 522 125 145 2,145 2,846											
22 Dolores Montezuma 5 6 0 0 0 0 0 1 0 Montezuma Total 50 131 0 0 4 0 0 16 13 55 137 0 0 4 0 0 17 13 State Total 9,478 13,578 144 1 522 125 145 2,145 2,846											
Montezuma 50 131 0 0 4 0 0 16 13 Total 55 137 0 0 4 0 0 17 13 State Total 9,478 13,578 144 1 522 125 145 2,145 2,846	21	Mesa	696	636	0	0	1	0	0	101	1
Montezuma 50 131 0 0 4 0 0 16 13 Total 55 137 0 0 4 0 0 17 13 State Total 9,478 13,578 144 1 522 125 145 2,145 2,846	22	Dolores	5	6	Ω	n	Ω	Ω	n	1	0
Total 55 137 0 0 4 0 0 17 13 State Total 9,478 13,578 144 1 522 125 145 2,145 2,846											

Table 30: County Court Misdemeanor Filings by Type, FY 2009

		Municipal Appeal (Court Not			Public		Public Peace and		Sex	
Distric	ct Court Location	of Record)	Menacing	Other	Indecency	Perjury	Order	Prostitution	Offenses	Theft
12	Alamosa		3	37	1	0	0	0	9	31
	Conejos		1	9	0	0	15	0	2	5
	Costilla		1	22	0	0	4	0	1	7
	Mineral		0	2	0	0	5	0	0	0
	Rio Grande		2	8	0	0	8	0	1	12
	Saguache		0	23	0	0	0	0	0	8
	Total	1	7	101	1	0	32	0	13	63
13	Kit Carson	0	1	9	0	0	1	0	1	6
	Logan	0	1	10	10	0	4	0	5	8
	Morgan		0	58	0	0	6	0	2	10
	Phillips		0	5	0	0	0	0	0	2
	Sedgwick	0	0	8	0	0	0	0	0	0
	Washington	0	1	7	0	0	0	0	1	1
	Yuma	0	1	15	0	0	0	0	0	3
	Total	0	4	112	10	0	11	0	9	30
14	Grand	0	2	22	1	0	22	0	1	26
1-7	Moffat		4	16	0	0	6	0	2	22
	Routt		1	71	1	0	7	0	2	75
	Total	0	7	109	2	0	35	Ö	5	123
			•		_	ū	00	•	ŭ	0
15	Baca	0	0	13	0	0	1	0	0	1
	Cheyenne		0	4	0	0	0	0	0	1
	Kiowa		0	2	0	0	0	0	0	0
	Prowers	0	3	22	1	0	30	0	2	32
	Total	0	3	41	1	0	31	0	2	34
16	Bent	0	0	27	0	0	0	0	1	16
	Crowley		1	25	0	0	0	0	1	3
	Otero		5	23	1	0	37	1	1	42
	Total	0	6	75	1	0	37	1	3	61
17	Adams	0	8	700	57	0	87	23	40	144
17	Broomfield			700 74		0				72
	Total	0 <i>0</i>	0 8	74 774	1 <i>5</i> 8	0	4 91	2 25	1 <i>41</i>	216
	iotai	U	O	774	30	U	91	20	41	210
18	Arapahoe-Aurora	0	4	444	23	0	4	0	38	66
	Arapahoe-Littleton		6	180	7	0	1	4	20	276
	Douglas	0	7	364	8	0	74	0	17	167
	Elbert	0	0	14	0	0	0	0	1	5
	Lincoln		1	11	0	0	0	0	0	12
	Total	0	18	1,013	38	0	79	4	76	526
19	Weld	0	10	315	2	0	16	1	30	185
20	Boulder	0	6	0	2	0	300	3	47	539
	Boulder-Longmont		12	50	1	1	63	0	9	101
	Total		18	50	3	1	363	3	56	640
21	Mesa	2	7	291	5	0	46	1	9	178
22	Dolores	0	2	2	0	0	0	0	0	2
22	Montezuma		2 5	2 12	1	0	15	0	5	2 12
	wontezuma <i>Total</i>		5 7	12 14	1	0	15 15	0	5 5	12 14
	State Total		220	5,737	216	9	1,922	94	536	3,920
	Percent of State Total		0%	8%	0%	0%	3%	0%	1%	5%

Table 30: County Court Misdemeanor Filings by Type, FY 2009

			Under Age Alcohol			Criminal	Curfew	Protection Order	
District	Court Location	Trespass	Offense	Wildlife	Weapon	Attempt	Violation	Violation	Total
12	Alamosa	3	38	0	8	0	0	51	545
	Conejos	2	28	7	2	0	0	8	167
	Costilla Mineral	3 0	2 1	5 10	4 0	0 0	0 0	5 0	140 30
	Rio Grande	3	41	9	2	0	0	29	333
	Saguache	1	14	8	1	0	0	12	175
	Total	12	124	39	17	o	o	105	1,390
13	Kit Carson	2	21	1	1	0	0	51	223
	Logan	5	44	16	7	0	0	99	448
	Morgan	8	87	76	9	0	0	117	787
	Phillips	3	6	4	0	0	0	6	46
	Sedgwick	0	0	0	0	0	0	1	22
	Washington	0	10	6	0	0	0	12	70
	Yuma	2	7	7	0	0	0	10	128
	Total	20	175	110	17	0	0	296	1,724
14	Grand	7	68	36	4	0	0	15	493
	Moffat	12	77	22	7	0	0	30	382
	Routt	15	244	31	8	0	0	35	828
	Total	34	389	89	19	0	0	80	1,703
15	Baca	0	8	2	0	0	0	1	97
	Cheyenne Kiowa	1	2 2	0	0	0	0	2 1	29 31
	Prowers	0 7	29	2 3	0 0	0 0	0 0	31	361
	Total	8	41	7	0	0	0	35	518
16	Bent	0	10	8	5	0	0	11	162
	Crowley	2	1	0	0	0	0	12	94
	Otero	14	114	3	6	0	0	65	685
	Total	16	125	11	11	0	0	88	941
17	Adams	98	254	19	42	0	0	337	5,644
	Broomfield	2	9	1	4	0	0	34	584
	Total	100	263	20	46	0	0	371	6,228
18	Arapahoe-Aurora	15	376	37	24	0	105	227	2,456
	Arapahoe-Littleton	13	498	0	23	0	11	206	2,397
	Douglas	45	465	96	29	0	3	346	2,951
	Elbert		33	1	4	0	0	27	228
	Lincoln <i>Total</i>	5 82	20 1,392	1 135	2 82	0 <i>0</i>	0 119	14 <i>820</i>	148 <i>8,180</i>
19	Weld	33	340	86	36	0	0	174	3,967
20	Boulder	54	751	22	23	0	0	104	3,657
	Boulder-Longmont	31	22	17	22	Ö	0	102	1,106
	Total		773	39	45	0	0	206	4,763
21	Mesa	71	633	67	37	0	0	180	3,922
22	Dolores	0	6	5	1	0	0	4	45
	Montezuma	7	93	7	17	0	0	92	632
	Total	7	99	12	18	0	0	96	677
P	State Total ercent of State Total	1,140 2%	8,495 12%	1,342 2%	799 1%	0 0%	549 1%	5,113 7%	72,876 100%

Table 31: County Court Small Claims Filings by Type: FY2009

	İ						
			Change	Landlord			
District	Court Location	Covenant	of Venue	Tenant	Money	Other	Total
1	Gilpin		0	0	10	0	10
	Jefferson	15	0	207	988	0	1,210
	Total	15	0	207	998	0	1,220
3	Huerfano	0	0	0	39	0	39
	Las Animas	0	0	0	87	0	87
	Total	0	0	0	126	0	126
4	El Paso	0	0	226	1,338	0	1,564
	Teller	2	0	0	60	0	62
	Total	2	0	226	1,398	0	1,626
5	Clear Creek	0	0	2	35	0	37
·	Eagle-Basalt	ő	0	1	25	0	26
	Eagle	Ö	0	1	269	0	270
	Lake	0	0	2	21	1	24
	Summit	0	0	20	182	1	203
	Total	0	0	26	532	2	560
6	Archuleta	0	0	3	47	0	50
	La Plata	0	0	13	174	0	187
	San Juan	0	0	0	12	0	12
	Total	0	0	16	233	0	249
7	Delta	0	0	0	194	0	194
	Gunnison	0	0	0	62	0	62
	Hinsdale	0	0	0	2	0	2
	Montrose-Nucla	0	0	0	5	0	5
	Montrose	2	0	6	187	0	195
	Ouray	0	0	3	15	0	18
	San Miguel	0	0	7	44	0	51
	Total	2	0	16	509	0	527
8	Jackson	0	0	0	5	0	5
	Larimer	0	0	0	523	0	523
	Larimer-Loveland	0	0	0	166	0	166
	Total	0	0	0	694	0	694
9	Garfield		0	8	170	0	178
	Pitkin	0	0	1	93	1	95
	Rio Blanco-Meeker	0	0	0	62	0	62
	Garfield-Rifle	0	0	0	135	0	135
	Rio Blanco <i>Total</i>	0 <i>0</i>	0 <i>0</i>	0 9	0 <i>460</i>	0 1	0 <i>470</i>
	iolai	U	U	9	400	,	470
10	Pueblo	1	0	67	518	3	589
11	Chaffee	0	0	0	58	0	58
	Custer	0	0	0	12	0	12
	Fremont	0	0	19	122	0	141
	Park	0	0	4	39	1	44
	Total	0	0	23	231	1	255
		I					

Table 31: County Court Small Claims Filings by Type: FY2009

			Change	Landlord			
District	Court Location	Covenant	of Venue	Tenant	Money	Other	Total
12	Alamosa		0	1	57	2	60
	Conejos		0	0	23	0	23
	Costilla	0	0 0	0 0	11 1	0	11 1
	Mineral Rio Grande	0 0	0	1	1 41	0 0	42
	Saguache	0	0	0	20	0	20
	Total	0	0	2	153	2	157
13	Kit Carson	0	0	0	20	0	20
	Logan	0	0	12	36	0	48
	Morgan	0	0	12	74	0	86
	Phillips	0	0	3	17	0	20
	Sedgwick Washington	0 0	0 0	0 0	8 22	1 0	9 22
	Yuma	0	0	0	40	0	40
	Total	Ö	Ö	27	217	1	245
14	Grand	0	0	3	55	0	58
	Moffat	0	0	7	80	0	87
	Routt	0	0	0	116	0	116
	Total	0	0	10	251	0	261
15	Baca	0	0	0	34	0	34
.0	Cheyenne	ő	0	Ö	5	0	5
	Kiowa	0	0	0	3	0	3
	Prowers	0	0	4	65	0	69
	Total	0	0	4	107	0	111
16	Bent	0	0	1	33	0	34
10	Crowley	0	0	0	33 18	0	3 4 18
	Otero	0	0	6	84	0	90
	Total	Ö	Ö	7	135	Ö	142
17	Adams	24	0	161	817	1	1,003
	Broomfield	0	0	0	97	0	97
	Total	24	0	161	914	1	1,100
18	Arapahoe-Aurora	0	0	0	1	0	1
	Arapahoe-Littleton		Ö	68	1,402	2	1,472
	Douglas		0	0	485	0	486
	Elbert	0	0	0	48	0	48
	Lincoln	0	0	0	21	0	21
	Total	1	0	68	1,957	2	2,028
19	Weld	1	0	131	551	4	687
		,			00.	•	•••
20	Boulder	0	0	6	433	1	440
	Boulder-Longmont	0	0	0	199	0	199
	Total	0	0	6	632	1	639
21	Mesa	0	0	38	475	0	513
			J			•	
22	Dolores	0	0	1	5	0	6
	Montezuma	0	0	2	59	0	61
	Total	0	0	3	64	0	67
	State Total	46	0	1,047	11,155	18	12,266
P	ercent of State Total		0%	9%	91%	0%	100%
		•					

Table 32: County Court Traffic Filings by Type, FY 2009

	ī	I					
		Driving Under		Driving	Municipal		
		Suspension,	Driving	While	Appeal		
		Revocation or	Under the	Ability	(Court Not of	Motor	
District	Court Location	Denial	Influence	Impaired	Record)	Vehicle	Total
1	Gilpin	221	102	13	0	229	565
	Jefferson	6,497	2,434	110	1	8,707	17,749
	Total	6,718	2,536	123	1	8,936	18,314
3	Huerfano	161	49	2	2	326	540
	Las Animas	264	139	17	0	1,065	1,485
	Total	<i>4</i> 25	188	19	2	1,391	2,025
	ELD	0.407	0.750	400	0	0.504	40.705
4	El Paso		3,752	102	0	9,504	19,795
	Teller <i>Total</i>	247 6,684	236 3,988	39 1 <i>4</i> 1	0 <i>0</i>	303 <i>9,807</i>	825
	iotai	0,004	3,900	141	U	9,007	20,620
5	Clear Creek	364	112	4	0	1,140	1,620
	Eagle-Basalt		67	0	Ö	109	206
	Eagle		421	10	0	1,198	2,182
	Lake		113	8	0	311	529
	Summit	451	264	17	0	1,371	2,103
	Total	1,495	977	39	0	4,129	6,640
		,				,	,
6	Archuleta	101	59	1	0	278	439
	La Plata	423	452	24	0	1,153	2,052
	San Juan	0	0	0	0	21	21
	Total	524	511	25	0	1,452	2,512
_	5 1/	050	405				2.42
7	Delta	258	165	4	0	415	842
	Gunnison	101	134	4	0	269	508
	Hinsdale		1	0	0	8	9
	Montrose-Nucla	24	13	0	0	38	75 4 267
	Montrose	396 45	286 18	33 5	2 0	550 105	1,267 173
	Ouray San Miguel		78	8	0	139	320
	San Wilguei Total	95 919	695	6 54	2	1,524	3,194
	rotar	919	095	J-4	2	1,024	3,134
8	Jackson	3	10	0	0	50	63
•	Larimer	1,514	1,377	47	0	2,306	5,244
	Larimer-Loveland		676	63	0	1,459	3,345
	Total	*	2,063	110	0	3,815	8,652
		·					ŕ
9	Garfield	450	370	12	0	807	1,639
	Garfield-Rifle	372	192	12	0	696	1,272
	Pitkin	104	193	9	0	187	493
	Rio Blanco-Meeker	127	64	9	1	556	757
	Rio Blanco-Rangely	58	44	2	0	175	279
	Total	1,111	863	44	1	2,421	4,440
		4.004	00.7	40	•	0.004	4.000
10	Pueblo	1,861	925	40	3	2,001	4,830
11	Chaffee	0	86	9	0	327	422
11	Cnamee Custer	1	1	0	0	28	30
	Fremont		196	6	0	20 737	30 1,464
	Park	227	85	10	0	284	606
	Total	753	368	25	0	1,376	2,522
	, Jtar	, 55	330	-0	J	1,010	_,==
		•					

Table 32: County Court Traffic Filings by Type, FY 2009

District	Court Location	Driving Under Suspension, Revocation or Denial	Driving Under the Influence	Driving While Ability Impaired	Municipal Appeal (Court Not of Record)	Motor Vehicle	Total
12	Alamosa	266	204	15	1	324	810
	Conejos	71	43	4	2	133	253
	Costilla	90	34	3	0	155	282
	Mineral	15	8	0	0	126	149
	Rio Grande		116	Ö	0	496	857
	Saguache	101	34	2	Ö	299	436
	_				3		
	Total	788	439	24	3	1,533	2,787
13	Kit Carson	152	45	3	0	234	434
13		237	105	14	0	328	684
	Logan						
	Morgan	421	187	11	0	762	1,381
	Phillips	13	12	0	0	30	55
	Sedgwick		3	0	0	32	50
	Washington		25	1	0	92	175
	Yuma	75	44	3	0	175	297
	Total	970	421	32	0	1,653	3,076
14	Grand	172	167	5	1	375	720
	Moffat	175	116	3	0	302	596
	Routt	256	234	15	0	511	1,016
	Total	603	517	23	1	1,188	2,332
					•	.,	_,
15	Baca	56	31	7	1	127	222
	Cheyenne	12	11	0	0	90	113
	Kiowa	49	7	1	1	178	236
	Prowers	241	, 99	1	0	918	1,259
	Total	358	148	9	2	1,313	1,830
	iolai	306	140	9	2	1,313	1,030
16	Bent	87	11	0	1	96	195
	Crowley	70	10	0	0	76	156
	Otero	387	164	14	0	310	875
	Total	544		14	1		
	iolai	544	185	14	,	482	1,226
17	Adams	6,279	2,916	134	0	8,032	17,361
••	Broomfield	870	293	4	0	878	2,045
	Total	7,149	3,209	138	0	8,910	19,406
	Total	7,149	3,209	130	U	0,910	19,400
18	Arapahoe-Aurora	3,529	1,396	26	0	6,886	11,837
.0	Arapahoe-Littleton		1,159	32	0	2,820	6,107
	Douglas	2,062	1,037	28	0	4,354	7,481
	Elbert	125	78	2	0	391	596
	Lincoln	112	30	4	0	347	493
	Total	7,924	3,700	92	0	14,798	26,514
19	Weld	3,798	1,542	121	0	4,160	9,621
20	Boulder	1,314	1,190	116	0	2,944	5,564
	Boulder-Longmont	715	293	15	0	988	2,011
	Total	2,029	1,483	131	0	3,932	<i>7,</i> 575
							•
21	Mesa	1,858	963	31	0	2,965	5,817
22	Dolores	33	16	1	0	50	100
	Montezuma	333	204	12	0	653	1,202
	Total	366	220	13	Ö	703	1,302
	. Star		0	, 0	ŭ		.,
P	State Total Percent of State Total	49,541 32%	25,941 17%	1,248 1%	16 0%	78,489 51%	155,235 100%

Section V: Water Court



WATER COURT JUDGES

Division One Greeley Roger A. Klein

Division Two Pueblo C. Dennis Maes

Division Three Alamosa O. John Kuenhold

Division Four Montrose J. Steven Patrick

Division Five Glenwood Springs Daniel B. Petre

Division Six Steamboat Springs Michael A. O'Hara, III

Division Seven Durango Gregory G. Lyman

Water Court

The Water Right Determination and Administration Act of 1969 created seven water divisions based upon the drainage patterns of major rivers in Colorado: the South Platte, Arkansas, Rio Grande, Gunnison, Colorado, White and San Juan rivers. Each water division is staffed by a division engineer appointed by the state engineer; a water judge appointed by the Colorado Supreme Court; a water referee appointed by the water judge; and a water clerk assigned by the district court.

Water judges are district judges who have jurisdiction in the determination of water rights, the use and administration of water, and all other water matters within the jurisdiction of the water division. There are no jury trials in water courts, and all appeals are filed directly with the Colorado Supreme Court.

All water courts operate under a standard case definition approved by the Colorado Supreme Court in 1981. This made possible the establishment of water court filing standards, which have been reported annually by water divisions since July 1, 1981.

Specific information regarding each of the seven water divisions is available at http://www.courts.state.co.us/supct/supctwaterctindex.htm.

Table 33: Water Court Filings, Claims, and Percent Change: FY 2008, FY 2009

			Percent
Division	FY08	FY09	Change
One - Weld	d County, G	reeley	
Filings	336	509	51%
Claims	1,778	2,219	25%
Two - Pue	blo County	, Pueblo	
Filings	112	161	44%
Claims	874	600	-31%
Three - Ala	amosa Cou	nty, Alamo	sa
Filings	28	35	25%
Claims	1,235	96	-92%
Four - Mor	ntrose Cou	nty, Montre	ose
Filings	210	203	-3%
Claims	518	599	16%
Five - Garf	ield Count	y, Glenwoo	od Springs
Filings	215	195	-9%
Claims	1,189	897	-25%
Six - Routt	t County, S	teamboat \$	Springs
Filings	126	79	-37%
Claims	573	147	-74%
Seven - La	Plata Cou	nty, Duran	go
Filings	104	86	-17%
Claims	247	241	-2%
State Tota	1		
Filings	1,131	1,268	12%
Claims	6,414	4,799	-25%

Section VI: Office of Dispute Resolution



The Office of Dispute Resolution

The Office of Dispute Resolution (ODR) was created by the Colorado Dispute Resolution Act in 1983. The ODR's mission is to establish or make available dispute resolution programs and related services throughout the state, as designated by the Chief Justice of Colorado's Supreme Court. The courts were encouraged to expand use of the Dispute Resolution Act by HJR 97-1020.

ODR assists the courts in designing, implementing, and administering dispute resolution programs, including multi-door courthouse programs which provide case screening to assist in matching cases to an appropriate dispute resolution process. ODR also provides dispute resolution services, including mediation and other services; helps establish Colorado's dispute resolution policies; provides information to the public regarding dispute resolution and Colorado's dispute resolution programs; collaborates with other individuals and organizations, including governmental units, such as bar associations, community mediation centers, schools, private and public dispute resolution programs, and others to increase access to dispute resolution services; consults with state and local governments regarding the design, implementation, and administration of dispute resolution programs; and provides dispute resolution education and training.

ODR first began mediating cases in FY 1985, with 54 domestic relations cases. In FY 2009, an estimated 8,886 domestic relations, civil, criminal, juvenile, dependency and neglect, truancy, county court, and probate cases were filed with ODR from 20 of the state's 22 judicial districts. Of these, 6,050 were mediated or provided other ADR services; the remaining cases were withdrawn by the parties for a variety of reasons, including settlement prior to mediation. Mediation services constituted approximately 96 percent of ODR's services in FY2009.

Other dispute resolution services provided include parenting coordination, parenting facilitation, family group conferences, settlement conferences, senior judge ADR Settlement Conferences, senior judge ADR screening conferences, and arbitration.

ODR receives a General Fund appropriation for program/administrative costs, and the parties pay the mediators directly for their services. ODR continues to provide subsidized ADR services for indigent parties based on its General Fund appropriation and its continuing receipt of the federal Access and Visitation Program grant funds. General information regarding the Office of Dispute Resolution is available at www.coloradoODR.org.

Table 33: ADR Services Provided by Case Type and Disposition Percentage for FY2009

	Cases partially or		Cases served left	Cases		Total # of cases		
	completely	Cases not	with	inappropriate	Cases	ADR	ADR not	Total cases filed
Case Type	resolved	resolved 1	proposal ²	for ADR	ongoing	provided	provided ³	with ODR ⁴
Domestic	2,961	907	490	91	45	4,494	2,257	6,751
Percentage	66%	20%	11%	2%	1%			
District Civil	126	87	46	1	4	264	221	485
Percentage	48%	33%	17%	0%	2%			
Juvenile	107	36	10	4	0	157	65	222
Percentage	68%	23%	6%	3%	0%			
Criminal	200	20	4	4	7	235	28	263
Percentage	85%	9%	2%	2%	2%			
County Civil	163	124	39	3	3	332	151	483
Percentage	49%	37%	12%	1%	1%			
Dependency & Neglect	310	33	26	3	4	376	58	434
Percentage	82%	9%	7%	1%	1%			
Child Support Enforcement	105	19	6	0	2	132	42	174
Percentage	80%	14%	5%	0%	1%			
Probate	2	1	1	0	0	4	5	9
Percentage	50%	25%	25%	0%	0%			
Small Claims	21	5	0	0	0	26	4	30
Percentage	81%	19%	0%	0%	0%			
Restraining Orders	16	3	2	0	0	21	4	25
Percentage	76%	14%	10%	0%	0%			
Court of Appeals Domestic	3	5	0	0	0	8	1	9
Percentage	38%	62%	0%	0%	0%			
Truancy	0	1	0	0	0	1	0	1
Percentage	0%	100%	0%	0%	0%			
Total Cases Provided	4,014	1,241	624	106	65	6,050	2,836	8,886
Percentage	66%	21%	10%	2%	1%			

¹ No agreement was reached or award entered at time of service. The parties may or may not have settled subsequent to ADR service; this information is not available.

² A proposed agreement was reached at time of service, but not signed. Parties left with proposal. Information is not available as to whether this agreement was finalized.

³ ADR was not provided for a variety of reasons, including settlement prior to mediation, refusal by one party, decision to use another provider, and ⁴ Total number of cases filed indicates the number of party contacts to initiate ADR services (mediation, arbitration, parenting plan facilitation, etc.) Prior to FY2008 data on number of case contacts was not measured in ODR reports.

Table 34: ADR Services Provided by District and Case Type for FY2009*

Judicial District	Domestic	District Civil	Juvenile	Criminal	County Civil	Dependency & Neglect	Child Support Enforcement	Probate	Small Claims	Restraining Orders	Court of Appeals	Truancy	Total Cases Served
1	264	29	6	0	22	0	1	0	0	0	0	0	322
2	295	27	57	0	0	174	67	0	0	0	8	1	629
3	36	3	0	0	0	0	0	1	0	0	0	0	40
4	1,104	56	2	235	173	176	0	1	1	21	0	0	1,769
5	29	3	1	0	5	2	0	0	0	0	0	0	40
6	4	0	0	0	0	0	0	0	0	0	0	0	4
7	15	0	0	0	58	0	0	0	0	0	0	0	73
8	453	10	20	0	0	20	15	0	0	0	0	0	518
9	27	4	1	0	1	0	0	0	0	0	0	0	33
10	378	35	8	0	11	0	0	0	2	0	0	0	434
11	199	14	1	0	8	0	0	0	17	0	0	0	239
12	0	0	0	0	0	0	0	0	0	0	0	0	0
13	124	0	0	0	0	0	0	0	0	0	0	0	124
14	31	1	2	0	1	0	0	1	0	0	0	0	36
15	0	0	0	0	0	0	0	0	0	0	0	0	0
16	8	0	0	0	0	0	0	0	0	0	0	0	8
17	111	1	4	0	0	0	5	0	0	0	0	0	121
18	810	61	18	0	41	0	36	1	5	0	0	0	972
19	156	1	26	0	2	4	8	0	1	0	0	0	198
20	137	18	5	0	7	0	0	0	0	0	0	0	167
21	313	1	6	0	2	0	0	0	0	0	0	0	322
22	0	0	0	0	1	0	0	0	0	0	0	0	1
State Total	4,494	264	157	235	332	376	132	4	26	21	8	1	6,050

^{*}Mediation services constituted approximately 96% of ODR's services in FY2009. For detail concerning mediation services see Table 35 of this report. Other dispute resolution services provided include parenting plan facilitation, parenting coordination and decision making, family group conferences, settlement conferences, senior judge ADR settlement conferences, arbitration, mediation-arbitration, and early neutral evaluation.

Court of Appeals domestic case pilot program started FY2008 with senior appellate judges.

135

Table 35: Mediation Services Provided by District and Case Type for FY2009

Judicial District	Domestic	District Civil	Juvenile	Criminal		Dependency & Neglect	Child Support Enforcement	Probate		Restraining Orders	Court of Appeals*	Other	Truancy	Total Cases Mediated
1	263	29	6	0	22	0	1	0	0	0	0		0	321
2	249	27	38	0	0	83	67	0	0	0	8		1	473
3	36	3	0	0	0	0	0	1	0	0	0		0	40
4	1,093	56	2	235	172	175	0	1	1	21	0		0	1,756
5	29	3	1	0	5	2	0	0	0	0	0		0	40
6	4	0	0	0	0	0	0	0	0	0	0		0	4
7	15	0	0	0	58	0	0	0	0	0	0		0	73
8	453	10	20	0	0	20	15	0	0	0	0		0	518
9	27	4	1	0	1	0	0	0	0	0	0		0	33
10	378	35	8	0	11	0	0	0	2	0	0		0	434
11	199	14	1	0	8	0	0	0	17	0	0		0	239
12	0	0	0	0	0	0	0	0	0	0	0		0	0
13	124	0	0	0	0	0	0	0	0	0	0		0	124
14	31	1	2	0	1	0	0	1	0	0	0		0	36
15	0	0	0	0	0	0	0	0	0	0	0		0	0
16	7	0	0	0	0	0	0	0	0	0	0		0	7
17	111	1	4	0	0	0	5	0	0	0	0		0	121
18	789	43	18	0	40	0	36	1	5	0	0		0	932
19	156	1	26	0	2	1	8	0	1	0	0		0	195
20	124	18	4	0	7	0	0	0	0	0	0		0	153
21	313	1	6	0	2	0	0	0	0	0	0		0	322
22	0	0	0	0	1	0	0	0	0	0	0		0	1
State Total	4,401	246	137	235	330	281	132	4	26	21	8	0	1	5,822

^{*}Court of Appeals domestic case pilot program started FY2008 with senior appellate judges.

Section VII: Financial Information



FINANCIAL INFORMATION

In Fiscal Year 2009, the Judicial Branch had a budget of \$338.8 million (\$233.2 million in general funds and \$105.6 million in cash and federal funds) and 3,359.6 full-time equivalent staff. The increase over FY2008 reflects \$17.0 in salary-related statewide common policy adjustments, \$8.1 for new probation and trial court staff, \$6.4 in cash-funds to allow for the second year of HB07-1054 judges and staff, and \$2.7 for court-appointed counsel rate increases and language interpreter costs.

In FY2009, personnel costs of \$237.6 million comprised the largest portion of the budget. Benefits accounted for \$35.7 million, operating costs \$12.4 million, victims' compensation and assistance programs \$27.2 million dollars and \$18.9 million was appropriated to mandated/interpreter costs for court appointed counsel, jury, interpreter and court costs. The remaining \$7.0 million was appropriated in various areas including federal funds and grants, the collections program, training, courthouse furnishings, leased space and other miscellaneous items.

	FY2009 Total Costs (Millions)
Personal Services (non Judge)	\$201,629,188
Personal Services (Judge)	\$35,987,463
Benefits	\$35,735,348
Operating	\$12,423,070
Mandated Costs/Interpreter Costs	\$18,987,821
Victims Comp/Assistance	\$27,215,160
Other	\$6,880,101
	338,858,151

The Judicial Branch's FY2009 appropriation represented 2.3% of the State of Colorado's total appropriated budget.

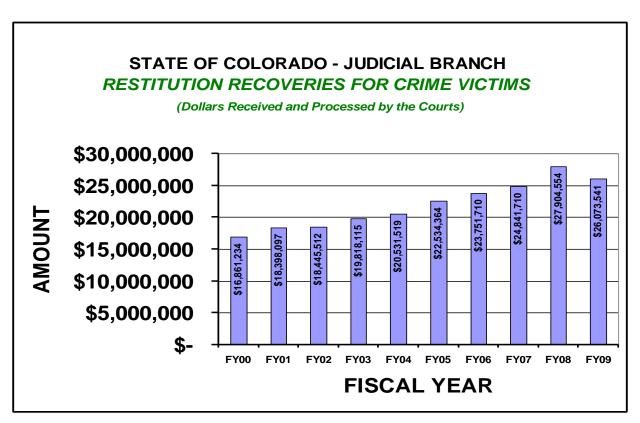
COLORADO JUDICIAL BRANCH Fiscal Year 2008-09 Collections

CATEGORY		AMOUNT
GENERAL FUND		
1% Asset Forfeiture	\$	14,675
Copy Work, Certifications, etc.	\$	804,984
Court Registry Interest, NSF Fees, and Other Miscellaneous Fees	\$	82,869
Miscellaneous Civil/Probate Docket Fees and Related	\$	18,618,387
Miscellaneous Criminal Docket Fees and Related	\$	1,914,123
Public Defender Fees	\$	179,329
Supreme Court Docket Fee Tax (Non-Appeal Filings) Unclaimed Funds	\$	437
Victims Assistance (General Fund Portion)	\$	805,797 1,393,594
Water Case Filing & Mailing Fees	\$	139,631
Subtotal	\$	23,953,826
Percentage of Total	Ψ	12.6%
HIGHWAY USER'S TRUST FUND		
D.U.I. Fines	\$	1,452,628
Traffic Fines & Forfeits	\$	10,141,407
Subtotal	\$	11,594,035
Percentage of Total		6.1%
/ICTIM FUNDS		
Restitution (Reimbursements to Victims of Crime for Losses Incurred)	\$	26,073,541
Victims Assistance Surcharges (for Local and State Victims Assistance Grant Programs)	\$	16,390,049
Victims Compensation Costs (for Local Victims Compensation Programs)	\$	12,207,407
Subtotal	\$	54,670,997
Percentage of Total		28.8%
OTHER SPECIAL PURPOSES AND FUNDS		
Adolescent Substance Abuse Surcharges (for Div. of Alcohol & Drug Abuse)	\$	70,859
Alcohol Evaluation/Supervision Fees	\$	5,171,402
Animal Cruelty Surcharges (for Dept. of Agriculture)	\$	1,554
Attorney Fee Reimbursements	\$	166,462
Child Abuse Investigation Surcharge (for Div. of Criminal Justice)	\$	61,221
Colorado Children's Trust Fund (for Dept. of Public Health and Environment)	\$	320,182
Continuing Legal Education Fund	\$	362,852
Court Security Fund	\$	3,397,130
Displaced Homemaker Fee (for Dept. of Labor and Employment)	\$	107,882
Drug Offender Surcharge Cash Fund (for Various Criminal Justice Agencies)	\$	4,650,326
Family Friendly Courts Surcharge	\$	340,877
Family Stabilization Fees (for Dept. of Human Services)	\$	2,478,929
Felony, Misdemeanor Fines (Judicial Fines Collection Cash Fund)	\$	1,805,947
Fines - Parks and Outdoor Recreation Fund	\$	40,134
Fines - Wildlife Cash Fund	\$	60,535
Highway Constr. Workers Safety Fund (for Dept. of Transportation)	\$	82,763
Illegal Alien - Bond Forfeitures (for Dept. of Corrections and County Jails)	\$	6,375
Judicial Information Technology Fund	\$	3,263,575
Judicial Performance Fund	\$	848,533
Judicial Stabilization Fund	\$	22,857,560
Justice Center Cash Fund	\$	13,997,721
Law Enforcement Assistance Fees (for Dept. of Health and Environment, Transportation Safety, Human Services)	\$	2,023,899
Law Examiner Board Fund	\$	953,340
Misc. Cost Recoveries (Various Trial Court and Probation costs recovered, incl. court share of OJW)	\$	2,802,064
Municipalities & Counties Share of Fees & Fines Collected, DMV's share of OJW	\$	9,080,386
Offender ID Fund (for Dept. of Public Safety and Judicial Dept.)	\$	535,481
Office of Dispute Resolution Fund Persistent Drunk Driver Surcharge (for Dept. of Transportation, Revenue, Human Services)	\$	4,402
	\$	1,229,725
Probation Supervision Fees (for Judicial Offender Services Fund) Sex Offender Surcharge Fund (for Various Criminal Justice Agencies)	\$	11,047,497
Supreme Court Committee Fund (Attorney Regulation)	\$	408,196 6,937,540
Supreme Court Law Library Fund	\$	480,751
Tax- Vital Statistics (for Dept. of Public Health and Environment)	\$	78,641
Time Payment/Late Fees (Judicial Collection Enhancement Fund)	\$	2,799,436
Traumatic Brain Injury Surcharges (for Dept. of Human Services)	\$	762,929
Victim Address Confidentiality Surcharges (for Secy of State)	\$	118,513
Useful Public Service Fees Collected (Judicial Operated Programs)	\$	346,396
Youthful Offender Surcharge	\$	872
Subtotal	\$	99,702,887
Percentage of Total		52.5%
TOTAL ALL CATEGORIES	•	400 004 747
TOTAL ALL CATEGORIES	\$	189,921,745

JUDICIAL BRANCH COLLECTIONS

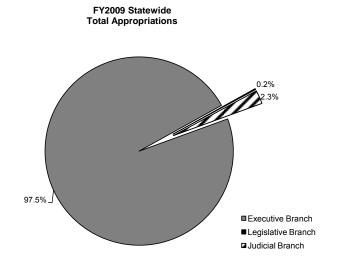
In Fiscal Year 2009, the state courts throughout Colorado collected \$26 million in restitution for victims of crime along with \$164 million in other statutory fines, fees, and costs. Collection efforts are concentrated in Collections Investigator offices in the local courts and probation departments. Under this statewide program, the Judicial Branch has implemented a variety of proactive strategies and procedures to maximize the collection of restitution, fines and fees. Examples include: investigating offender assets and earnings; issuing wage attachments; locating offenders who are attempting to avoid their financial obligations to the court; intercepting state income tax refunds, lottery winnings, and property previously unclaimed; bank account garnishments; suspensions of drivers licenses; and referral of accounts to private collection agencies. In addition to the efforts of Collections Investigators, other system personnel also play key roles in enforcing payment including judges, clerks, probation officers, court administrators, district attorneys and other criminal justice agencies.

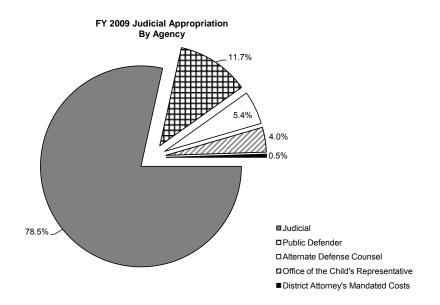
Helping make victims of crime whole through the recovery of restitution continues to be a major emphasis. The chart below shows the restitution recoveries over the last ten years. (Note: The economic unrest, layoffs, and spiking unemployment in 2008-09 are viewed as being the major driving forces that contributed to the decline in restitution collections from FY08 to FY09.)

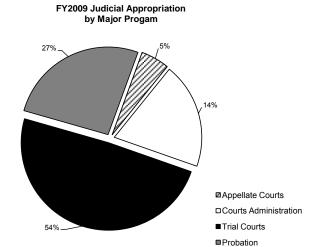


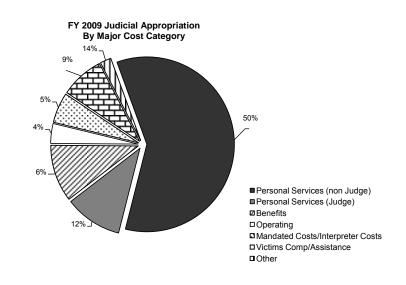
FY 2009 Final Appropriations

UPDATE LINKS ON CHARTS ONCE FINANCIAL FIGURES UPDATED









Section VIII: Colorado Probation



CHIEF PROBATION OFFICERS

FIRST JUDICIAL DISTRICT

Cheryl Lammers

SECOND ADULT
JUDICIAL DISTRICT

Fran Jamison, Acting

SECOND JUDICIAL DISTRICT
JUVENILE

Shawn Cohn

THIRD
JUDICIAL DISTRICT

Bernie Fay

FOURTH JUDICIAL DISTRICT

Jack Ruszczyk

FIFTH JUDICIAL DISTRICT

Laurel Lamont

SIXTH JUDICIAL DISTRICT

Vic Blasi

SEVENTH JUDICIAL DISTRICT

Carrol Warner

EIGHTH JUDICIAL DISTRICT

Paul Cooper

NINTH JUDICIAL DISTRICT

Shawnee Barnes

TENTH JUDICIAL DISTRICT

David Simental

ELEVENTH JUDICIAL DISTRICT

Chris Gastelle

TWELFTH JUDICIAL DISTRICT

Bill Gurule

THIRTEENTH
JUDICIAL DISTRICT

Steven Proctor

FOURTEENTH
JUDICIAL DISTRICT

Dennis Martinez

FIFTEENTH
JUDICIAL DISTRICT

Byron Hall

SIXTEENTH JUDICIAL DISTRICT

Tobin Wright

SEVENTEENTH
JUDICIAL DISTRICT

Mike Garcia

EIGHTEENTH JUDICIAL DISTRICT

Robin Leaf Shelly Sack, Deputy

<u>NINETEENTH</u>

JUDICIAL DISTRICT
Kevin Nelan

Mary Nagler, Deputy

TWENTIETH
JUDICIAL DISTRICT

Greg Brown

TWENTY-FIRST
JUDICIAL DISTRICT

Susan Gilbert

TWENTY-SECOND JUDICIAL

<u>DISTRICT</u>

Vic Blasi

Updated 9/09

COLORADO PROBATION

Colorado Probation is Committed to Public Safety, Victim and Community Reparation through Offender Accountability, Skill and Competency Development and Services to the Communities of Colorado.

The above Statement of Common Ground was developed to clearly identify the critical functions of justice that unify all probation departments in carrying out their mission. Probation's commitment to these practices requires the implementation of innovative approaches to offender assessment, supervision, victim involvement and services to the community. As new research becomes available and as best practices evolve it is necessary to adapt Probation's practices to better serve the public and increase public safety for the residents of Colorado.

This year's statistical report reflects our commitment to improve results, protect the public, reduce the overall cost of the correctional system and increase services to victims of crime.

Probation Programs

The Colorado Judicial Department administers adult and juvenile probation in the state's 22 judicial districts. This includes 23 probation departments with over 50 separate probation locations throughout the state. The Division of Probation Services develops and publishes guidelines and standards for regular probation supervision and all intensive probation programs. Within the limits of statute and these state standards, each district is free to develop and structure programs that address the needs of the local court and the community. In all districts, offenders are assessed on risk and need factors. Based on this assessment, those placed on regular probation are put on minimum, medium or maximum supervision.

The number of adult offenders sentenced to state probation in FY 2009 was 28,262 and on June 30, 2009 there were 40,968 adult offenders on supervision. In FY 2009, 64 percent of adults completed regular state probation successfully. An additional 2,176 adult offenders were sentenced to an intensive program and 15,587 were sentenced to private probation supervision.

In Fiscal Year 2009, 5,707 juvenile offenders were sentenced to probation and on June 30, 2009 there were 6,947 juvenile offenders on supervision. In FY 2009, 74 percent of juveniles completed regular state probation successfully. An additional 512 juvenile offenders were sentenced to Juvenile Intensive Supervision Probation (JISP).

Intensive Offender Programs

Intensive programs are created in statute or otherwise established through a specific appropriation and provide the court with community sentencing options for high-risk offenders. These programs are offered only through state probation. Three main goals drive intensive probation programs. They are to assess criminal risk and provide enhanced levels of supervision; target offenders' service needs that relate to ongoing criminal activity; and identify and make referrals for appropriate treatment and services to reduce criminal behavior. Offenders must meet certain criteria, based on assessed risk and need, before being screened for placement in an intensive probation program. These programs offer specialized assessments, offense specific treatment, electronic monitoring, cognitive skills training, educational assessments, and literacy and employment programs. These intensive offender programs include adult intensive supervision; juvenile intensive supervision; the female offender program; and sex offender intensive supervision for adults.

Adult Intensive Supervision Probation

The Adult Intensive Supervision Probation (AISP) Program was implemented statewide in FY 1982, as a community sentencing alternative to incarceration for selected high risk adult offenders. In FY 1997, as a result of its proven effectiveness, the General Assembly approved expansion of the program's capacity from

750 to 1,500 offenders annually. The program is designed to deliver intensive case management that includes daily contact with the offender, increased levels of drug testing, curfews, electronic monitoring, home visits and required employment or educational/vocational efforts and attendance in treatment, as deemed necessary. There are 59.75 FTE AISP officers and the number of offenders assigned to an AISP officer is capped at 25. In FY2009 there were 1,498 offenders sentenced to AISP and on June 30, 2009 there were 1,571 on AISP. In FY 2009, 810 (66%) offenders successfully completed the program who might otherwise have served sentences to the Department of Corrections.

Juvenile Intensive Supervision Probation

The Juvenile Intensive Supervision Probation (JISP) Program was implemented in FY 1991 as a community sentencing option for selected high risk juvenile offenders. As a result of its proven effectiveness the General Assembly approved expansion of the program sufficient to allow its existence in all 22 judicial districts. The program is designed to deliver intensive case management to include monitoring of school progress, referral for remedial educational assistance, home visits, electronic monitoring, drug testing, skill building and treatment services, as required. There are 26.75 FTE JISP officers and the number of juveniles assigned to a JISP officer is capped at 18. In FY2009 there were 512 juveniles sentenced to JISP and on June 30, 2009 there were 440 on JISP. In FY 2009, 245 (45%) juveniles successfully completed the program who might otherwise have served sentences in the Division of Youth Corrections.

Female Offender Program

The Female Offender Program (FOP) was initially a grant funded pilot project developed in FY 1991, to intervene in the lives of high risk, substance abusing female offenders. In FY 1995 the General Assembly, based on the results of the pilot program, provided state funding. The program is designed to deliver intensive gender based case management to include frequent contact, skill building, regular employment or vocational/educational efforts, drug testing, home visits, electronic monitoring and participation in treatment, as required. The program was terminated in FY 2004 as a result of required budget reductions. Prior to the programs termination there was a 0% recidivism rate, for one year following termination from probation, for those offenders that successfully completed the program in FY 2001 and FY 2002. The FOP was re-funded to its previous level in FY 2005 and increased by additional 3.5 FTE. There are 9.5 FTE FOP officers (located in the 10 judicial districts with the highest percent of women sentenced to DOC). The number of women assigned to each FOP officer is capped at 30. In FY 2009 there were 186 female offenders sentenced to FOP and on June 30, 2009 there were 265 on FOP. In FY 2009, 147 (73%) women successfully completed the program who might otherwise have served sentences to the Department of Corrections.

Sex Offender Intensive Supervision Probation

The Sex Offender Intensive Supervision Probation (SOISP) Program is designed to provide the highest level of supervision to adult sex offenders who are placed on probation. Although initially created in statute in FY 1998 primarily for lifetime supervision cases, based on the risk posed by those offenders, the legislature made a significant change to the statute in FY 2001. All felony sex offenders convicted on or after July 1, 2001, are statutorily mandated to be supervised by the SOISP program. The initial staffing appropriated (46 FTE) in FY 1999 and FY 2000 was judged to be sufficient to meet the supervision requirements for the period necessary to achieve full program implementation. The program design includes a capped caseload of 25 offenders per SOISP officer.

Adult sex offending behavior is a considered to be a life-long problem in which the goal is not "curing" the offender, but rather management or control of the assaultive behavior. The State of Colorado has adopted a model of containment in the supervision and management of sex offenders. Depending on the offender, elements of containment may include severely restricted activities, daily contact with a probation officer, curfew checks, home visitation, employment visitation and monitoring, drug and alcohol screening, and/or sex offense specific treatment to include the use of polygraph testing. SOISP consists of three phases, each with specific criteria that must be met prior to a reduction in the level of supervision. In FY 2009 there were 492 offenders

sentenced to SOISP and on June 30, 2009 there were 1,296 on SOISP. In FY 2009 the program successfully terminated 129 (46%) offenders from the SOISP program who might otherwise have served sentences to the Department of Corrections. It is important to note that approximately half of the SOISP probationers are serving indeterminate sentences (minimum of 10 years), so fewer in this group are eligible for termination each year.

Other Probation Programs

Private Probation

Chief Justice Directive 04-03 (originally CJD 96-05), defines the priority use of probation resources and defines the circumstances under which districts may contract with private probation. Part III of the directive states that districts may enter into agreements with public or private entities for the provision of probation services, including investigation services and the supervision of lower risk adult probationers. Although not every judicial district has access to or utilizes a private provider, Colorado Probation has contracted for private probation services since FY 1996, due in part to the inadequacy of staff resources to supervise all offenders sentenced to probation at the level required by Standard. In FY2009 there were 15,587 offenders sentenced to private probation. Of these 9,040 were on supervision for a DUI/DWAI while 6,547 were sentenced for some other criminal offense. On June 30, 2009 there were 24,278 offenders being managed under private probation service contracts. Of these, 14,157 were on supervision for a DUI/DWAI while 10,121 were on supervision for some other criminal offense. In FY2009 private probation successfully terminated 6,819 (83%) DUI/DWAI offenders and another 4,886 (81%) criminal offenders. By utilizing private probation for these lower risk offenders, State probation departments can concentrate their resources on the higher risk offenders.

DUI/DWAI Offenders

In FY 2007 the Alcohol and Drug Driving Safety (ADDS) Program was fully integrated within each probation department. This integration provides an enhanced ability to deliver supervision for the higher risk portion of the Drinking/Driving offending population. The ADDS program conducts alcohol/drug evaluations and makes treatment recommendations for offenders convicted of driving under the influence of, or impaired by, drugs or alcohol. In FY 2009 the program completed 26,340 DUI/DWAI Evaluations for Colorado's county courts, excluding Denver County. The total number of monitored offenders is now included in this report. In FY2009 there were 9,882 offenders sentenced to monitoring. On June 30, 2009 there were 13,782 DUI/DWAI offenders being monitored by State Probation. In FY2009 state probation successfully terminated 9,735 (76%) DUI monitored offenders. Other DUI/DWAI offenders who were sentenced to probation supervision are included in this report in the Adult Probation section but are not separately identified.

Victim Services

In FY 1993 Colorado's General Assembly enacted victims' rights legislation for victims of personal crime. In 1996, the Victims' Rights Act was amended to require Colorado Probation departments to provide victim services. Each of the state's 23 probation departments is providing services to victims when the offender is placed on probation. In addition to provision of referrals and general assistance, in FY 2009 Probation Victim Assistance Coordinators sent 16,183 letters to victims of crime informing them of their right to receive notification; of these victims twenty percent (3,224) requested receipt of the statutorily required notification. There was a total of 10,396 critical probation notification events (defined in Table 97) in which victims were notified.

Grand Totals - Probation

Adult Regular, Private, Juvenile, Intensive Programs, Monitoring and Investigations for FY2008 and FY2009

	•	tions/DUI ations	New C	Clients	Clos	ures		of June 30 n/Monitoring)
	FY2008	FY2009	FY2008	FY2009	FY2008	FY2009	FY2008	FY2009
State Adult Regular	15,391	14,659	25,778	28,275	18,878	19,651	39,727	40,968
Adult Intensive Supervision								
(AISP)			1,508	1,498	1,655	1,536	1,490	1,571
Sex Offender Intensive								
Supervision (SOISP)			453	492	326	323	1,184	1,296
Female Offender Program (FOP)			231	186	243	249	338	265
Private Probation Non- DUI/DWAI			6,693	6,547	5,455	6,090	9,992	10,121
Private Probation DUI/DWAI			7,289	9,040	5,738	8,257	10,310	14,157
State Monitored DUI/DWAI	27,255	26,340	14,672	9,882	15,598	12,945	18,515	13,782
Grand Total Adult Population	42,646	40,999	56,624	55,920	47,893	49,051	81,556	82,160

	Investi	gations	New C	Clients	Clos	ures		of June 30 vision)
	FY2008	FY2009	FY2008	FY2009	FY2008	FY2009	FY2008	FY2009
State Juvenile	2,437	2,153	5,924	5,707	4,733	4,753	7,205	6,947
Juvenile Intensive Supervision (JISP)			479	512	508	555	465	440
Grand Total Juvenile Population	2,437	2,153	6,403	6,219	5,241	5,308	7,670	7,387

150

FY 2009 Colorado Adult Probation State Regular and Non-DUI/DWAI Private Combined Successful/Unsuccessful Terminations

Note: Because adult state and private programs are reprted separately, this summary table was created to identify termination rates for all non-DUI adult probationers. A similar table ws not created for juveniles because they are not supervised by private.

	SI	JCCESSFUL TE	RMINATION	NS			UNSUC	CESSFUL	TERMINAT	IONS						
TYPE:		Success	sful			Revok	ed			Abscon	ded			Total Term	inations	
	State	Private (Non- DUI/DWAI)	TO	TAL	State	Private (Non- DUI/DWAI)	TO 1	ΓAL	State	Private (Non- DUI/DWAI)	тот	-AL	State	Private (Non- DUI/DWAI)	тот	ΓAL
DISTRICT	Number	Number	Number	%	Number	Number	Number	%	Number	Number	Number	%	Number	Number	Number	%
1	922	649	1,571	68%	299	73	372	16%	253	123	376	16%	1,474	845	2,319	100%
2*	1,151	0	1,151	59%	381	0	381	20%	417	0	417	21%	1,949	0	1,949	100%
3*	142	0	142	85%	12 0 12 7% 333 65 398 20%					0	14	8%	168	0	168	100%
4	835	335	1,170	60%	333	65	234	140	374	19%	1,402	540	1,942	100%		
5	470	67	537	75%	73	1	109	0	109	15%	652	68	720	100%		
6	261	57	318	74%	45	1	62	4	66	15%	368	62	430	100%		
7	272	1	273	78%	28	0	28	8%	50	0	50	14%	350	1	351	100%
8	921	414	1,335	76%	157	41	198	11%	155	78	233	13%	1,233	533	1,766	100%
9	224	135	359	81%	24	0	24	5%	32	28	60	14%	280	163	443	100%
10	329	138	467	59%	140	3	143	18%	166	12	178	23%	635	153	788	100%
11	405	79	484	69%	113	10	123	18%	83	10	93	13%	601	99	700	100%
12	139	94	233	67%	44	15	59	17%	43	12	55	16%	226	121	347	100%
13	242	68	310	73%	53	21	74	17%	39	3	42	10%	334	92	426	100%
14*	187	0	187	79%	20	0	20	8%	29	0	29	12%	236	0	236	100%
15*	91	0	91	89%	4	0	4	4%	7	0	7	7%	102	0	102	100%
16	105	1	106	83%	13	0	13	10%	9	0	9	7%	127	1	128	100%
17	1,243	507	1,750	68%	408	13	421	16%	340	70	410	16%	1,991	590	2,581	100%
18	1,227	1,241	2,468	68%	453	54	507	14%	544 99	87	631	17%	2,224	1,382	3,606	100%
19	550	271	821	71%	198 20 218 19%					24	123	11%	847	315	1,162	100%
20	450	487	937	73%	105 84 189 15%					61	150	12%	644	632	1,276	100%
21	339	321	660	77%	61 20 81 10%					47	111	13%	464	388	852	100%
22	124	21	145	66%	34	4	38	17%	29	9	38	17%	187	34	221	100%
STATE	10,629	4,886	15,515	69%	2,998	425	3,423	15%	2,867	708	3,575	16%	16,494	6,019	22,513	100%

^{*} Private Probaton Supervision is not available in this district.

Key: Successful Terminations: This number includes the state successful terminations and private (Non-DUI/DWAI) successful terminations.

Unsuccessful Terminations: This column includes those probationers who were revoked or absconded. A revocation is defined as a termination from probation supervision for a technical violation, new misdemeanor, or new felony. A revocation to Community Corrections is NOT included in this section. These offenders are not included on this table as they are still under the supervision and jurisdiction of probation. Absconded refers to probationers who became fugitives and are no longer compliant with probation supervision.

Total Terminations: In this table only, the total terminations include: revocations, absconders and successful terminations from probation supervision. Additional types of probation closures are included in Table 48 and Table 62.

Note: Percentages may not total 100 percent because of rounding.

Source: Private Probation Monthly Statistical Reports and Regular Adult Monthly Statistical Reports sumbitted by probation districts for July 2008- June 2009.

Colorado Probation:

Regular Adult Probation



FY 2009 Colorado State Adult Probation Investigations

TYPE:	Sex Offe		Pre-Ser Investig		DUI/D Evaluat		Update Sente Investig	ence	Intake Eva	aluations	Inters Investigat Colora	ions to	Adminis Investiç (additiona	jations	TOT INVESTIG	
DISTRICT	Number	%	Number	%	Number	%	Number	%	Number	%	Number	%	Number	%	Number	%
1	304	7%	1,271	30%	2,476	58%	37	1%	0	0%	32	1%	158	4%	4,278	100%
2	219	10%	1,780	82%	0	0%	0	0%	0	0%	72	3%	105	5%	2,176	100%
3	7	3%	97	35%	142	51%	0	0%	0	0%	4	1%	26	9%	276	100%
4	131	2%	958	18%	3,887	74%	0	0%	22	0%	105	2%	164	3%	5,267	100%
5	19	1%	196	15%	1,009	79%	14	1%	0	0%	4	0%	31	2%	1,273	100%
6	24	3%	267	36%	414	56%	2	0%	0	0%	18	2%	9	1%	734	100%
7	0	0%	175	16%	741	69%	10	1%	93	9%	12	1%	49	5%	1,080	100%
8	52	2%	598	18%	2,445	72%	73	2%	0	0%	37	1%	200	6%	3,405	100%
9	7	1%	160	15%	678	63%	52	5%	122	11%	16	1%	38	4%	1,073	100%
10	31	2%	465	27%	1,022	60%	18	1%	89	5%	3	0%	83	5%	1,711	100%
11	41	6%	120	18%	421	64%	4	1%	1	0%	12	2%	60	9%	659	100%
12	3	0%	252	25%	462	46%	1	0%	264	26%	5	0%	14	1%	1,001	100%
13	35	4%	334	35%	482	51%	28	3%	0	0%	6	1%	60	6%	945	100%
14	19	2%	231	25%	532	58%	9	1%	0	0%	14	2%	109	12%	914	100%
15	2	1%	22	10%	183	85%	1	0%	0	0%	6	3%	2	1%	216	100%
16	1	1%	56	39%	72	50%	6	4%	0	0%	1	1%	8	6%	144	100%
17	124	3%	1,162	26%	3,142	70%	2	0%	0	0%	19	0%	52	1%	4,501	100%
18	171	4%	450	9%	4,063	84%	1	0%	0	0%	86	2%	69	1%	4,840	100%
19	112	4%	911	31%	1,635	56%	34	1%	1	0%	14	0%	191	7%	2,898	100%
20	19	1%	316	17%	1,451	77%	0	0%	0	0%	6	0%	83	4%	1,875	100%
21	72	6%	258	21%	805	65%	3	0%	5	0%	2	0%	90	7%	1,235	100%
22	14	3%	180	36%	278	56%	1	0%	0	0%	16	3%	9	2%	498	100%
STATE	1,407	3%	10,259	25%	26,340	64%	296	1%	597	1%	490	1%	1,610	4%	40,999	100%
Denver County ²	0	0%	0	0%	3,386	100%	0	0%	0	0%	0	0%	0	0%	3,386	100%
STATE TOTAL (with Denver County)	1,407	3%	10,259	23%	29,726	67%	296	1%	597	1%	490	1%	1,610	4%	44,385	100%

¹DUI/DWAI Evaluations: In previous annual reports this data was in Table 94. As of FY2008 this information is now included in this table.

²Denver County: Colorado Judicial contracts with the Denver County Court for alcohol evaluations. Denver County Court is not part of the State Court data system. Note: Percentages may not total 100 percent because of rounding.

FY 2009 Colorado State Adult Probation New Clients by Court of Origin

					Interstate Tr	anefore to		
TYPE:	District	Court	County	Court	Color		TOTAL NEV	V CLIENTS
DISTRICT	Number	%	Number	%	Number	%	Number	%
1	1,336	54%	1,126	45%	32	1%	2,494	100%
2	2,626	98%	8	0%	46	2%	2,680	100%
3	134	43%	172	56%	3	1%	309	100%
4	1,042	61%	594	35%	72	4%	1,708	100%
5	378	43%	490	56%	8	1%	876	100%
6	236	57%	167	40%	13	3%	416	100%
7	355	58%	244	40%	10	2%	609	100%
8	778	41%	1,071	57%	43	2%	1,892	100%
9	249	64%	121	31%	17	4%	387	100%
10	643	58%	443	40%	14	1%	1,100	100%
11	254	49%	255	49%	12	2%	521	100%
12	211	60%	130	37%	8	2%	349	100%
13	365	75%	114	23%	9	2%	488	100%
14	248	55%	196	43%	11	2%	455	100%
15	98	69%	42	30%	2	1%	142	100%
16	130	50%	125	48%	6	2%	261	100%
17	1,809	40%	2,640	59%	35	1%	4,484	100%
18	1,858	36%	3,282	63%	75	1%	5,215	100%
19	763	66%	374	32%	23	2%	1,160	100%
20	602	35%	1,108	64%	25	1%	1,735	100%
21	501	65%	240	31%	31	4%	772	100%
22	103	46%	107	48%	12	5%	222	100%
STATE	14,719	52%	13,049	46%	507	2%	28,275	100%

FY 2009
Colorado State Adult Probation
New Clients by Offense Type

									Other (o			
									coded wi		TOTAL	
TYPE:	Felo		Misdem		Petty Of		Traff		law cl		CLIE	
DISTRICT	Number	%	Number	%	Number	%	Number	%	Number	%	Number	%
1	1,011	41%	1,440	58%	9	0%	0	0%	34	1%	2,494	100%
2	2,148	80%	481	18%	0	0%	1	0%	50	2%	2,680	100%
3	75	24%	228	74%	0	0%	1	0%	5	2%	309	100%
4	940	55%	682	40%	3	0%	0	0%	83	5%	1,708	100%
5	287	33%	567	65%	7	1%	2	0%	13	1%	876	100%
6	182	44%	216	52%	3	1%	0	0%	15	4%	416	100%
7	284	47%	299	49%	4	1%	4	1%	18	3%	609	100%
8	664	35%	1,120	59%	47	2%	16	1%	45	2%	1,892	100%
9	207	53%	156	40%	7	2%	0	0%	17	4%	387	100%
10	393	36%	683	62%	3	0%	5	0%	16	1%	1,100	100%
11	174	33%	319	61%	2	0%	6	1%	20	4%	521	100%
12	100	29%	226	65%	7	2%	1	0%	15	4%	349	100%
13	282	58%	190	39%	3	1%	2	0%	11	2%	488	100%
14	169	37%	271	60%	1	0%	1	0%	13	3%	455	100%
15	52	37%	85	60%	0	0%	3	2%	2	1%	142	100%
16	83	32%	168	64%	0	0%	1	0%	9	3%	261	100%
17	1,102	25%	3,207	72%	120	3%	14	0%	41	1%	4,484	100%
18	1,495	29%	3,552	68%	34	1%	29	1%	105	2%	5,215	100%
19	644	56%	483	42%	3	0%	6	1%	24	2%	1,160	100%
20	419	24%	1,254	72%	19	1%	10	1%	33	2%	1,735	100%
21	449	58%	284	37%	4	1%	1	0%	34	4%	772	100%
22	84	38%	125	56%	1	0%	0	0%	12	5%	222	100%
STATE	11,244	40%	16,036	57%	277	1%	103	0%	615	2%	28,275	100%

FY 2009 Colorado State Adult Probation New Clients by Supervision Type

TYPE:	Proba	ation	Proba Revoke Re-sent	d and	Inters Transfe Color	ers to	Court Supervisi Other Co Probation	on from olorado	Direct Se Comm Correc	unity	Defe Judgme Sente	ent and	TOTAI CLIE	
DISTRICT	Number	%	Number	%	Number	%	Number	%	Number	%	Number	%	Number	%
1	2,084	84%	96	4%	32	1%	140	6%	134	5%	8	0%	2,494	100%
2	1,624	61%	168	6%	46	2%	150	6%	148	6%	544	20%	2,680	100%
3	206	67%	5	2%	3	1%	30	10%	4	1%	61	20%	309	100%
4	1,171	69%	55	3%	72	4%	240	14%	43	3%	127	7%	1,708	100%
5	522	60%	17	2%	8	1%	99	11%	17	2%	213	24%	876	100%
6	288	69%	4	1%	13	3%	28	7%	11	3%	72	17%	416	100%
7	371	61%	6	1%	10	2%	115	19%	19	3%	88	14%	609	100%
8	1,295	68%	11	1%	43	2%	192	10%	70	4%	281	15%	1,892	100%
9	174	45%	5	1%	17	4%	71	18%	14	4%	106	27%	387	100%
10	556	51%	36	3%	14	1%	127	12%	45	4%	322	29%	1,100	100%
11	279	54%	12	2%	12	2%	55	11%	12	2%	151	29%	521	100%
12	211	60%	3	1%	8	2%	48	14%	15	4%	64	18%	349	100%
13	262	54%	9	2%	9	2%	84	17%	18	4%	106	22%	488	100%
14	248	55%	7	2%	11	2%	74	16%	17	4%	98	22%	455	100%
15	81	57%	2	1%	2	1%	31	22%	4	3%	22	15%	142	100%
16	170	65%	2	1%	6	2%	35	13%	11	4%	37	14%	261	100%
17	3,769	84%	77	2%	35	1%	294	7%	208	5%	101	2%	4,484	100%
18	3,567	68%	101	2%	75	1%	272	5%	151	3%	1,049	20%	5,215	100%
19	713	61%	26	2%	24	2%	138	12%	69	6%	190	16%	1,160	100%
20	1,348	78%	21	1%	25	1%	156	9%	44	3%	141	8%	1,735	100%
21	530	69%	14	2%	31	4%	66	9%	65	8%	66	9%	772	100%
22	154	69%	3	1%	12	5%	20	9%	1	0%	32	14%	222	100%
STATE	19,623	69%	680	2%	508	2%	2,465	9%	1,120	4%	3,879	14%	28,275	100%

Note: Percentages may not total 100 percent because of rounding.

FY 2009 Colorado State Adult Probation New Clients by Gender

TYPE:	Fem	ale	Ma	le	Unkno	own	TOTAL NEV	V CLIENTS
DISTRICT	Number	%	Number	%	Number	%	Number	%
1	640	26%	1,848	74%	6	0%	2,494	100%
2	691	26%	1,987	74%	2	0%	2,680	100%
3	59	19%	249	81%	1	0%	309	100%
4	369	22%	1,337	78%	2	0%	1,708	100%
5	157	18%	718	82%	1	0%	876	100%
6	106	25%	310	75%	0	0%	416	100%
7	129	21%	480	79%	0	0%	609	100%
8	434	23%	1,458	77%	0	0%	1,892	100%
9	76	20%	311	80%	0	0%	387	100%
10	274	25%	826	75%	0	0%	1,100	100%
11	120	23%	401	77%	0	0%	521	100%
12	98	28%	251	72%	0	0%	349	100%
13	139	28%	349	72%	0	0%	488	100%
14	99	22%	355	78%	1	0%	455	100%
15	32	23%	108	76%	2	1%	142	100%
16	55	21%	205	79%	1	0%	261	100%
17	1,121	25%	3,362	75%	1	0%	4,484	100%
18	1,439	28%	3,774	72%	2	0%	5,215	100%
19	260	22%	900	78%	0	0%	1,160	100%
20	441	25%	1,293	75%	1	0%	1,735	100%
21	203	26%	568	74%	1	0%	772	100%
22	55	25%	167	75%	0	0%	222	100%
STATE	6,997	25%	21,257	75%	21	0%	28,275	100%

FY 2009 Colorado State Adult Probation New Clients by Age

															TOTAL	
TYPE:	12-17 Y	'ears*	18-20 \	ears	21-24 Y	ears	25-32	Years	33-39 \	Years	40 and	above	Unkn	own	CLIE	
DISTRICT	Number	%	Number	%	Number	%	Number	%	Number	%	Number	%	Number	%	Number	%
1	9	0%	259	10%	463	19%	661	27%	420	17%	682	27%	0	0%	2,494	100%
2	0	0%	357	13%	503	19%	716	27%	435	16%	669	25%	0	0%	2,680	100%
3	1	0%	36	12%	63	20%	69	22%	43	14%	97	31%	0	0%	309	100%
4	1	0%	166	10%	305	18%	496	29%	279	16%	461	27%	0	0%	1,708	100%
5	1	0%	92	11%	165	19%	254	29%	153	17%	211	24%	0	0%	876	100%
6	1	0%	49	12%	74	18%	116	28%	66	16%	110	26%	0	0%	416	100%
7	3	0%	83	14%	105	17%	156	26%	99	16%	163	27%	0	0%	609	100%
8	7	0%	294	16%	364	19%	532	28%	280	15%	415	22%	0	0%	1,892	100%
9	0	0%	40	10%	60	16%	117	30%	62	16%	108	28%	0	0%	387	100%
10	8	1%	138	13%	186	17%	281	26%	184	17%	303	28%	0	0%	1,100	100%
11	5	1%	93	18%	87	17%	108	21%	68	13%	159	31%	1	0%	521	100%
12	1	0%	41	12%	63	18%	101	29%	42	12%	101	29%	0	0%	349	100%
13	0	0%	79	16%	99	20%	122	25%	67	14%	121	25%	0	0%	488	100%
14	1	0%	57	13%	94	21%	116	25%	73	16%	114	25%	0	0%	455	100%
15	1	1%	17	12%	32	23%	34	24%	16	11%	40	28%	2	1%	142	100%
16	1	0%	36	14%	38	15%	68	26%	40	15%	78	30%	0	0%	261	100%
17	18	0%	438	10%	828	18%	1,355	30%	788	18%	1,056	24%	1	0%	4,484	100%
18	39	1%	656	13%	919	18%	1,418	27%	835	16%	1,347	26%	1	0%	5,215	100%
19	2	0%	164	14%	193	17%	343	30%	208	18%	250	22%	0	0%	1,160	100%
20	30	2%	221	13%	350	20%	459	26%	231	13%	444	26%	0	0%	1,735	100%
21	1	0%	102	13%	143	19%	206	27%	112	15%	208	27%	0	0%	772	100%
22	1	0%	27	12%	37	17%	64	29%	37	17%	56	25%	0	0%	222	100%
STATE	131	0%	3,445	12%	5,171	18%	7,792	28%	4,538	16%	7,193	25%	5	0%	28,275	100%

^{*12-17} Years: Statistically DUI/DWAI and underage consumption are captured as "adult offenses" and represent most of the new cases in this age group. Additionally, few of these young offenders were processed as adults either due to a transfer hearing or direct file.

Note: Percentages may not total 100 percent because of rounding.

FY 2009
Colorado State Adult Probation
New Clients by Ethnic Group

													TOTAL	
TYPE:	Cauca	asian	African A	merican	Asi	an	Hisp	anic	Native A	merican	Oth	er	CLIE	NTS
DISTRICT	Number	%	Number	%	Number	%	Number	%	Number	%	Number	%	Number	%
1	2,008	81%	91	4%	41	2%	309	12%	23	1%	22	1%	2,494	100%
2	1,227	46%	687	26%	30	1%	680	25%	21	1%	35	1%	2,680	100%
3	209	68%	5	2%	0	0%	91	29%	3	1%	1	0%	309	100%
4	1,137	67%	296	17%	15	1%	237	14%	11	1%	12	1%	1,708	100%
5	701	80%	5	1%	5	1%	160	18%	3	0%	2	0%	876	100%
6	302	73%	9	2%	3	1%	53	13%	41	10%	8	2%	416	100%
7	503	83%	6	1%	3	0%	92	15%	4	1%	1	0%	609	100%
8	1,678	89%	56	3%	9	0%	128	7%	10	1%	11	1%	1,892	100%
9	333	86%	8	2%	1	0%	42	11%	1	0%	2	1%	387	100%
10	669	61%	48	4%	0	0%	363	33%	8	1%	12	1%	1,100	100%
11	486	93%	8	2%	1	0%	18	3%	2	0%	6	1%	521	100%
12	213	61%	10	3%	0	0%	120	34%	3	1%	3	1%	349	100%
13	393	81%	12	2%	2	0%	74	15%	4	1%	3	1%	488	100%
14	410	90%	13	3%	3	1%	19	4%	3	1%	7	2%	455	100%
15	93	65%	3	2%	0	0%	44	31%	0	0%	2	1%	142	100%
16	179	69%	5	2%	0	0%	77	30%	0	0%	0	0%	261	100%
17	3,723	83%	366	8%	50	1%	313	7%	15	0%	17	0%	4,484	100%
18	3,820	73%	816	16%	91	2%	447	9%	19	0%	22	0%	5,215	100%
19	935	81%	21	2%	7	1%	194	17%	1	0%	2	0%	1,160	100%
20	1,542	89%	51	3%	24	1%	106	6%	3	0%	9	1%	1,735	100%
21	603	78%	31	4%	1	0%	125	16%	6	1%	6	1%	772	100%
22	127	57%	1	0%	1	0%	18	8%	70	32%	5	2%	222	100%
STATE	21,291	75%	2,548	9%	287	1%	3,710	13%	251	1%	188	1%	28,275	100%

Note: Percentages may not total 100 percent because of rounding.

FY 2009 Colorado State Adult Probation Successful/Unsuccessful Terminations

	SUCCESSFUL 1	TERMINATIONS		UNSUCCESSFUL	. TERMINATIONS			
TYPE:	Succe	essful	Revo	ked	Absco	nded	TOTAL TEF	RMINATIONS
DISTRICT	Number	%	Number	%	Number	%	Number	%
1	922	63%	299	20%	253	17%	1,474	100%
2	1,151	59%	381	20%	417	21%	1,949	100%
3	142	85%	12	7%	14	8%	168	100%
4	835	60%	333	24%	234	17%	1,402	100%
5	470	72%	73	11%	109	17%	652	100%
6	261	71%	45	12%	62	17%	368	100%
7	272	78%	28	8%	50	14%	350	100%
8	921	75%	157	13%	155	13%	1,233	100%
9	224	80%	24	9%	32	11%	280	100%
10	329	52%	140	22%	166	26%	635	100%
11	405	67%	113	19%	83	14%	601	100%
12	139	62%	44	19%	43	19%	226	100%
13	242	72%	53	16%	39	12%	334	100%
14	187	79%	20	8%	29	12%	236	100%
15	91	89%	4	4%	7	7%	102	100%
16	105	83%	13	10%	9	7%	127	100%
17	1,243	62%	408	20%	340	17%	1,991	100%
18	1,227	55%	453	20%	544	24%	2,224	100%
19	550	65%	198	23%	99	12%	847	100%
20	450	70%	105	16%	89	14%	644	100%
21	339	73%	61	13%	64	14%	464	100%
22	124	66%	34	18%	29	16%	187	100%
STATE	10,629	64%	2,998	18%	2,867	17%	16,494	100%

Key: Successful Terminations: This number is exclusively state successful terminations.

Unsuccessful Terminations: This column includes those probationers who were revoked or absconded. A revocation is defined as a termination from probation supervision for a technical violation, new misdemeanor, or new felony. A revocation to Community Corrections is NOT included in this section. These offenders are not included on this table as they are still under the supervision and jurisdiction of probation. Absconded refers to probationers who became fugitives and are no longer compliant with probation supervision.

Total Terminations: In this table only, the total terminations include: revocations, absconders and successful terminations from probation supervision. Additional types of probation closures are included in Table 48.

Note: Percentages may not total 100 percent because of rounding.

FY 2009 **Colorado State Adult Probation** All Probation Supervision Closure Types

TYPE:	Succe	ssful	Revo	ked	Absco	nded	Comm Correc Disch	tions	Depo	orted	Dea	th	Adminis Clos		TOT CLOS		Courtesy	Transfers ¹
DISTRICT	Number	%	Number	%	Number	%	Number	%	Number	%	Number	%	Number	%	Number	%	Number	DISTRICT
1	922	51%	299	17%	253	14%	278	15%	18	1%	18	1%	23	1%	1,811	100%	146	1
2	1,151	45%	381	15%	417	16%	385	15%	136	5%	22	1%	85	3%	2,577	100%	187	2
3	142	79%	12	7%	14	8%	5	3%	0	0%	4	2%	3	2%	180	100%	16	3
4	835	51%	333	20%	234	14%	150	9%	49	3%	16	1%	13	1%	1,630	100%	157	4
5	470	65%	73	10%	109	15%	19	3%	29	4%	15	2%	5	1%	720	100%	74	5
6	261	62%	45	11%	62	15%	24	6%	7	2%	2	0%	17	4%	418	100%	39	6
7	272	72%	28	7%	50	13%	15	4%	8	2%	4	1%	3	1%	380	100%	85	7
8	921	68%	157	12%	155	11%	92	7%	6	0%	9	1%	18	1%	1,358	100%	137	8
9	224	68%	24	7%	32	10%	37	11%	7	2%	5	2%	1	0%	330	100%	51	9
10	329	44%	140	19%	166	22%	95	13%	4	1%	10	1%	6	1%	750	100%	107	10
11	405	64%	113	18%	83	13%	8	1%	0	0%	7	1%	12	2%	628	100%	56	11
12	139	52%	44	16%	43	16%	33	12%	0	0%	4	1%	5	2%	268	100%	34	12
13	242	64%	53	14%	39	10%	33	9%	7	2%	3	1%	4	1%	381	100%	64	13
14	187	71%	20	8%	29	11%	17	6%	0	0%	4	2%	5	2%	262	100%	60	14
15	91	81%	4	4%	7	6%	7	6%	0	0%	2	2%	2	2%	113	100%	30	15
16	105	74%	13	9%	9	6%	12	8%	0	0%	2	1%	1	1%	142	100%	39	16
17	1,243	50%	408	16%	340	14%	429	17%	47	2%	8	0%	8	0%	2,483	100%	241	17
18	1,227	46%	453	17%	544	21%	343	13%	18	1%	35	1%	27	1%	2,647	100%	145	18
19	550	50%	198	18%	99	9%	174	16%	51	5%	7	1%	11	1%	1,090	100%	133	19
20	450	61%	105	14%	89	12%	69	9%	9	1%	7	1%	14	2%	743	100%	106	20
21	339	63%	61	11%	64	12%	32	6%	26	5%	5	1%	10	2%	537	100%	101	21
22	124	61%	34	17%	29	14%	7	3%	6	3%	3	1%	0	0%	203	100%	20	22
STATE	10,629	54%	2,998	15%	2,867	15%	2,264	12%	428	2%	192	1%	273	1%	19,651	100%	2,028	STATE

-	-			-					
¹ Coutesy Tra	nsfers: Beginning i	in FY2008 courtesy	transfers were remove	ed from "Total Clos	ures" because they	are accounted for w	ithin the existing clos	sure categories.	They are also reported
separately to	allow for tracking the	e cases transferred	between districts.						

Note: Percentages may not total 100 percent because of rounding.

FY 2009 Colorado State Adult Probation Type of Revocation

TYPE:	New F	elonv	New Misd	emeanor	Techi	nical	TOTAL REV	OCATIONS
DISTRICT	Number	%	Number	%	Number	%	Number	%
1	56	19%	63	21%	180	60%	299	100%
2	84	22%	50	13%	247	65%	381	100%
3	2	17%	1	8%	9	75%	12	100%
4	74	22%	39	12%	220	66%	333	100%
5	14	19%	22	30%	37	51%	73	100%
6	8	18%	3	7%	34	76%	45	100%
7	6	21%	5	18%	17	61%	28	100%
8	25	16%	38	24%	94	60%	157	100%
9	1	4%	3	13%	20	83%	24	100%
10	28	20%	25	18%	87	62%	140	100%
11	17	15%	15	13%	81	72%	113	100%
12	3	7%	6	14%	35	80%	44	100%
13	9	17%	10	19%	34	64%	53	100%
14	1	5%	7	35%	12	60%	20	100%
15	0	0%	0	0%	4	100%	4	100%
16	1	8%	2	15%	10	77%	13	100%
17	78	19%	99	24%	231	57%	408	100%
18	88	19%	161	36%	204	45%	453	100%
19	46	23%	47	24%	105	53%	198	100%
20	14	13%	14	13%	77	73%	105	100%
21	27	44%	14	23%	20	33%	61	100%
22	0	0%	7	21%	27	79%	34	100%
STATE	582	19%	631	21%	1,785	60%	2,998	100%

Key: New Felony: Includes revocations for a new felony offense committed while on probation supervision.

New Misdemeanor: Includes revocations for a new misdemeanor offense committed while on probation supervision.

Technical: Includes revocations for technical probation supervision violations (e.g. drug use, failure to report/attend treatment, etc).

Total Revocations: Total includes all felony, misdemeanor, and technical violations resulting in a revocation from probation.

Note: Percentages may not total 100 percent because of rounding.

FY 2009 Colorado State Adult Probation Length of Stay

TYPE:	0-12 m	onths	13-24 m	onths	25-36 m	onths	37 + m	onths	TOTAL CL	OSURES
DISTRICT	Number	%	Number	%	Number	%	Number	%	Number	%
1	611	34%	649	36%	285	16%	266	15%	1,811	100%
2	933	36%	961	37%	387	15%	296	11%	2,577	100%
3	103	57%	52	29%	18	10%	7	4%	180	100%
4	532	33%	511	31%	284	17%	303	19%	1,630	100%
5	356	49%	237	33%	74	10%	53	7%	720	100%
6	150	36%	161	39%	75	18%	32	8%	418	100%
7	130	34%	154	41%	55	14%	41	11%	380	100%
8	533	39%	478	35%	190	14%	157	12%	1,358	100%
9	105	32%	118	36%	65	20%	42	13%	330	100%
10	333	44%	234	31%	102	14%	81	11%	750	100%
11	261	42%	198	32%	93	15%	76	12%	628	100%
12	125	47%	91	34%	28	10%	24	9%	268	100%
13	110	29%	152	40%	76	20%	43	11%	381	100%
14	99	38%	92	35%	41	16%	30	11%	262	100%
15	42	37%	44	39%	11	10%	16	14%	113	100%
16	49	35%	54	38%	20	14%	19	13%	142	100%
17	1,178	47%	752	30%	345	14%	208	8%	2,483	100%
18	1,002	38%	898	34%	451	17%	296	11%	2,647	100%
19	363	33%	426	39%	179	16%	122	11%	1,090	100%
20	309	42%	269	36%	91	12%	74	10%	743	100%
21	191	36%	214	40%	74	14%	58	11%	537	100%
22	92	45%	79	39%	22	11%	10	5%	203	100%
STATE	7,607	39%	6,824	35%	2,966	15%	2,254	11%	19,651	100%

FY 2009 Colorado State Adult Probation Active Client Risk Levels on June 30, 2009

Risk Levels:	New: w/in t 30 days supervisio date	s of n start	Maxir	num	Med	ium	Minir	num	Admin	strative	Comn Corre	•	Dom Viole		Sex Off	ender²	Inters Trans Anothe	fer to	TOTAL PROB CLIE	ATION
DISTRICT	Number	%	Number	%	Number	%	Number	%	Number	%	Number	%	Number	%	Number	%	Number	%	Number	%
1	85	2%	292	8%	740	20%	730	20%	537	14%	387	10%	583	16%	182	5%	168	5%	3,704	100%
2	92	2%	677	15%	1,047	23%	1,176	26%	857	19%	424	9%	190	4%	47	1%	66	1%	4,576	100%
3	10	3%	47	13%	103	28%	128	34%	31	8%	6	2%	33	9%	7	2%	8	2%	373	100%
4	105	3%	405	11%	766	21%	644	18%	470	13%	25	1%	881	24%	151	4%	200	5%	3,647	100%
5	27	3%	58	6%	191	19%	272	26%	176	17%	46	4%	196	19%	17	2%	44	4%	1,027	100%
6	7	1%	80	11%	125	18%	106	15%	71	10%	36	5%	140	20%	28	4%	104	15%	697	100%
7	14	1%	185	18%	260	25%	350	34%	95	9%	47	5%	3	0%	39	4%	42	4%	1,035	100%
8	65	2%	284	10%	802	27%	546	19%	396	13%	423	14%	179	6%	62	2%	182	6%	2,939	100%
9	10	2%	77	12%	127	20%	123	19%	124	19%	38	6%	77	12%	11	2%	60	9%	647	100%
10	63	4%	182	12%	390	25%	194	13%	194	13%	175	11%	299	19%	23	1%	31	2%	1,551	100%
11	26	3%	42	5%	164	20%	233	29%	116	14%	22	3%	147	18%	31	4%	34	4%	815	100%
12	22	4%	52	10%	137	27%	160	32%	41	8%	34	7%	31	6%	16	3%	11	2%	504	100%
13	7	1%	82	10%	156	19%	214	26%	140	17%	58	7%	70	9%	17	2%	74	9%	818	100%
14	17	2%	47	7%	121	18%	195	28%	72	10%	44	6%	123	18%	13	2%	55	8%	687	100%
15	3	1%	33	14%	59	25%	58	24%	33	14%	19	8%	11	5%	10	4%	11	5%	237	100%
16	9	2%	61	15%	67	16%	117	28%	31	7%	33	8%	81	20%	2	0%	13	3%	414	100%
17	143	3%	377	8%	1,016	21%	1,189	24%	935	19%	461	9%	632	13%	83	2%	62	1%	4,898	100%
18	178	3%	560	8%	2,315	33%	889	13%	967	14%	567	8%	974	14%	165	2%	332	5%	6,947	100%
19	30	2%	206	12%	458	26%	223	13%	265	15%	166	9%	311	18%	45	3%	63	4%	1,767	100%
20	27	2%	171	10%	357	21%	389	23%	387	23%	131	8%	79	5%	85	5%	83	5%	1,709	100%
21	20	1%	101	6%	284	17%	514	31%	181	11%	262	16%	138	8%	65	4%	102	6%	1,667	100%
22	5	2%	41	13%	74	24%	59	19%	19	6%	3	1%	66	21%	8	3%	34	11%	309	100%
STATE	965	2%	4,060	10%	9,759	24%	8,509	21%	6,138	15%	3,407	8%	5,244	13%	1,107	3%	1,779	4%	40,968	100%

¹Domestic Violence: A detailed breakout of the risk levels of these offenders can be found in Table 52.

²Sex Offender: A detailed breakout of the risk levels of these offenders can be found in Table 52.

FY 2009 Colorado State Adult Probation Domestic Violence and Sex Offender Caseloads Active Client Risk Levels on June 30, 2009

					Domestic	c Violenc	e Offen	ders			
	Risk Level:	DV Max	kimum	DV M	edium	DV Min	imum	DV Admir	nistrative	TOTAL OFFENI	
	DISTRICT	Number	%	Number	%	Number	%	Number	%	Number	%
İ	1	284	49%	190	33%	93	16%	16	3%	583	100%
ı	2	61	32%	61	32%	64	34%	4	2%	190	100%
ı	3	5	15%	17	52%	10	30%	1	3%	33	100%
	4	277	31%	356	40%	161	18%	87	10%	881	100%
ı	5	43	22%	52	27%	79	40%	22	11%	196	100%
١	6	46	33%	71	51%	20	14%	3	2%	140	100%
ì	7	0	0%	2	67%	1	33%	0	0%	3	100%
	8	83	46%	87	49%	9	5%	0	0%	179	100%
	9	13	17%	27	35%	31	40%	6	8%	77	100%
	10	185	62%	78	26%	11	4%	25	8%	299	100%
	11	21	14%	78	53%	46	31%	2	1%	147	100%
	12	17	55%	5	16%	9	29%	0	0%	31	100%
	13	13	19%	38	54%	17	24%	2	3%	70	100%
ı	14	53	43%	47	38%	22	18%	1	1%	123	100%
	15	4	36%	6	55%	1	9%	0	0%	11	100%
	16	30	37%	29	36%	17	21%	5	6%	81	100%
ı	17	270	43%	234	37%	110	17%	18	3%	632	100%
ı	18	77	8%	814	84%	45	5%	38	4%	974	100%
ı	19	96	31%	84	27%	123	40%	8	3%	311	100%
	20	23	29%	26	33%	19	24%	11	14%	79	100%
Į	21	29	21%	80	58%	22	16%	7	5%	138	100%
	22	23	35%	24	36%	19	29%	0	0%	66	100%
I	STATE	1,653	32%	2,406	46%	929	18%	256	5%	5,244	100%

				Sex Offe	enders (N	on-SOI	SP)*			
Risk Level:	Sex Of Maxii		Sex Of Med		Sex Off Minim		Sex Off Adminis		TOTAL OFFEN	
DISTRICT	Number	%	Number	%	Number	%	Number	%	Number	%
1	46	25%	93	51%	41	23%	2	1%	182	100%
2	25	53%	15	32%	4	9%	3	6%	47	100%
3	5	71%	2	29%	0	0%	0	0%	7	100%
4	30	20%	56	37%	65	43%	0	0%	151	100%
5	4	24%	6	35%	6	35%	1	6%	17	100%
6	1	4%	16	57%	9	32%	2	7%	28	100%
7	16	41%	17	44%	5	13%	1	3%	39	100%
8	22	35%	17	27%	5	8%	18	29%	62	100%
9	2	18%	3	27%	6	55%	0	0%	11	100%
10	8	35%	9	39%	6	26%	0	0%	23	100%
11	16	52%	11	35%	3	10%	1	3%	31	100%
12	5	31%	4	25%	6	38%	1	6%	16	100%
13	6	35%	6	35%	3	18%	2	12%	17	100%
14	3	23%	7	54%	3	23%	0	0%	13	100%
15	6	60%	1	10%	3	30%	0	0%	10	100%
16	1	50%	1	50%	0	0%	0	0%	2	100%
17	41	49%	24	29%	9	11%	9	11%	83	100%
18	40	24%	68	41%	40	24%	17	10%	165	100%
19	19	42%	20	44%	5	11%	1	2%	45	100%
20	23	27%	32	38%	27	32%	3	4%	85	100%
21	17	26%	21	32%	25	38%	2	3%	65	100%
22	2	25%	6	75%	0	0%	0	0%	8	100%
STATE	338	31%	435	39%	271	24%	63	6%	1,107	100%

Note: Percentages may not total 100 percent because of rounding.

*SOISP's (Sex Offender Intensive Supervision Probation) active client numbers can be found in Table 96

FY 2009 Colorado Adult State and Private (Non-DUI/DWAI) Probation Active Clients on June 30, 2009

	TOTAL SUPERVISE CLIE	D CRIMINAL NTS	TOTAL NON CRIMINAL CLIE	PRIVATE NTS	TOTAL COLORADO PROBATION POPULATION Number %		
DISTRICT	Number	%	Number	%	Number	%	
1	3,704	73%	1,378	27%	5,082	100%	
2	4,576	100%	0	0%	4,576	100%	
3	373	100%	0	0%	373	100%	
4	3,647	70%	1,551	30%	5,198	100%	
5	1,027	92%	90	8%	1,117	100%	
6	697	89%	85	11%	782	100%	
7	1,035	95%	52	5%	1,087	100%	
8	2,939	81%	696	19%	3,635	100%	
9	647	76%	201	24%	848	100%	
10	1,551	86%	263	14%	1,814	100%	
11	815	87%	123	13%	938	100%	
12	504	90%	54	10%	558	100%	
13	818	86%	136	14%	954	100%	
14	687	100%	0	0%	687	100%	
15	237	100%	0	0%	237	100%	
16	414	100%	0	0%	414	100%	
17	4,898	86%	827	14%	5,725	100%	
18	6,947	78%	1,994	22%	8,941	100%	
19	1,767	73%	664	27%	2,431	100%	
20	1,709	58%	1,236	42%	2,945	100%	
21	1,667	70%	731	30%	2,398	100%	
22	309	89%	40	11%	349	100%	
STATE	40,968	80%	10,121	20%	51,089	100%	

FY 2009 Colorado State Adult and All Private Adult Probation Active Clients on June 30, 2009

	TOTAL	STATE	TOTAL NON	I-DUI/DWAI			TOTAL CO	LORADO
	SUPER	VISED	CRIMINAL	PRIVATE	TOTAL D	UI/DWAI	PROB	ATION
TYPE	CRIMINAL	CLIENTS	CLIE	NTS	PRIVATE	CLIENTS	POPUL	ATION
DISTRICT	Number	%	Number	%	Number	%	Number	%
1	3,704	54%	1,378	20%	1,772	26%	6,854	100%
2*	4,576	100%	0	0%	0	0%	4,576	100%
3*	373	100%	0	0%	0	0%	373	100%
4	3,647	60%	1,551	25%	916	15%	6,114	100%
5	1,027	86%	90	8%	73	6%	1,190	100%
6	697	87%	85	11%	15	2%	797	100%
7	1,035	94%	52	5%	18	2%	1,105	100%
8	2,939	57%	696	13%	1,548	30%	5,183	100%
9	647	72%	201	22%	53	6%	901	100%
10	1,551	62%	263	11%	678	27%	2,492	100%
11	815	64%	123	10%	336	26%	1,274	100%
12	504	51%	54	6%	422	43%	980	100%
13	818	85%	136	14%	3	0%	957	100%
14*	687	100%	0	0%	0	0%	687	100%
15*	237	100%	0	0%	0	0%	237	100%
16	414	100%	0	0%	0	0%	414	100%
17	4,898	61%	827	10%	2,315	29%	8,040	100%
18	6,947	56%	1,994	16%	3,382	27%	12,323	100%
19	1,767	61%	664	23%	486	17%	2,917	100%
20	1,709	37%	1,236	27%	1,613	35%	4,558	100%
21	1,667	61%	731	27%	341	12%	2,739	100%
22	309	58%	40	7%	186	35%	535	100%
STATE	40,968	63%	10,121	16%	14,157	22%	65,246	100%

^{*} Private probation superviision is not available in this district.

Colorado Probation:

Private Probation



FY 2009 Colorado Private Probation New Clients by Supervision Type

	NON- DUI/DWAI PRIVATE PROBATION											
			Transfe	er from	TOTAL	NEW						
TYPE:	Direct Se	ntence ¹	State Pro	obation ²	CLIE	NTS						
DISTRICT	Number	%	Number	%	Number	%						
1	580	55%	467	45%	1,047	100%						
2	0	0%	0	0%	0	0%						
3	0	0%	0	0%	0	0%						
4	0	0%	966	100%	966	100%						
5	2	20%	8	80%	10	100%						
6	0	0%	43	100%	43	100%						
7	0	0%	3	100%	3	100%						
8	0	0%	712	100%	712	100%						
9	0	0%	166	100%	166	100%						
10	0	0%	83	100%	83	100%						
11	47	48%	51	52%	98	100%						
12	0	0%	44	100%	44	100%						
13	103	98%	2	2%	105	100%						
14	0	0%	0	0%	0	0%						
15	0	0%	0	0%	0	0%						
16	0	0%	0	0%	0	0%						
17	2	0%	793	100%	795	100%						
18	0	0%	631	100%	631	100%						
19	0	0%	406	100%	406	100%						
20	501	61%	325	39%	826	100%						
21	0	0%	572	100%	572	100%						
22	36	90%	4	10%	40	100%						
STATE	1,271	19%	5,276	81%	6,547	100%						

	DUI/DWAI PRIVATE PROBATION												
TYPE:	Direct Se	Transfer from State TOTAL NEW Direct Sentence ¹ Probation ² CLIENTS											
DISTRICT	Number	%	Number	%	Number	%							
1	377	38%	614	62%	991	100%							
2	0	0%	0	0%	0	0%							
3	0	0%	0	0%	0	0%							
4	0	0%	569	100%	569	100%							
5	3	12%	23	88%	26	100%							
6	0	0%	15	100%	15	100%							
7	0	0%	2	100%	2	100%							
8	0	0%	1,928	100%	1,928	100%							
9	0	0%	39	100%	39	100%							
10	0	0%	615	100%	615	100%							
11	229	88%	31	12%	260	100%							
12	0	0%	392	100%	392	100%							
13	0	0%	3	100%	3	100%							
14	0	0%	0	0%	0	0%							
15	0	0%	0	0%	0	0%							
16	0	0%	24	100%	24	100%							
17	0	0%	1,140	100%	1,140	100%							
18	0	0%	1,680	100%	1,680	100%							
19	0	0%	387	100%	387	100%							
20	20	4%	530	96%	550	100%							
21	0	0%	241	100%	241	100%							
22	173	97%	5	3%	178	100%							
STATE	802	9%	8,238	91%	9,040	100%							

¹Direct Sentence: A probationer sentenced to be supervised by a private provider. This practice is not uniform thoughout the state.

²Transfer from State Probation: A probationer originally sentenced to state probation but later determined appropriate for transfer to a private provider. Note: Percentages may not total 100 percent because of rounding.

FY 2009 Colorado Private Probation New Clients by Gender

	NON-DUI/DWAI PRIVATE PROBATION												
			/		<u></u>	,,,,,,,,,,,,,,,,,,,,,,,,,,,,,,,,,,,,,,,	Ī						
TVDE	_		l		l		TOTAL						
TYPE:	Fem	ale	Ma		Unkno	own	CLIE	NTS					
DISTRICT	Number	%			Number	%	Number	%					
1	315	30%	727	69%	5	0%	1,047	100%					
2	0	0%	0	0%	0	0%	0	0%					
3	0	0%	0	0%	0	0%	0	0%					
4	275	28%	690	71%	1	0%	966	100%					
5	2	20%	8	80%	0	0%	10	100%					
6	12	28%	31	72%	0	0%	43	100%					
7	2	67%	1	33%	0	0%	3	100%					
8	208	29%	504	71%	0	0%	712	100%					
9	45	27%	121	73%	0	0%	166	100%					
10	28	34%	54	65%	1	1%	83	100%					
11	24	24%	74	76%	0	0%	98	100%					
12	16	36%	28	64%	0	0%	44	100%					
13	19	18%	86	82%	0	0%	105	100%					
14	0	0%	0	0%	0	0%	0	0%					
15	0	0%	0	0%	0	0%	0	0%					
16	0	0%	0	0%	0	0%	0	0%					
17	287	36%	508	64%	0	0%	795	100%					
18	219	35%	412	65%	0	0%	631	100%					
19	111	27%	295	73%	0	0%	406	100%					
20	212	26%	612	74%	2	0%	826	100%					
21	170	30%	400	70%	2	0%	572	100%					
22	10	25%	30	75%	0	0%	40	100%					
STATE	1,955	30%	4,581	70%	11	0%	6,547	100%					

	DUI/DWAI PRIVATE PROBATION											
TYPE:	Fem	ale	Ma	le	Unkno	own	TOTAL CLIE					
DISTRICT	Number	%	Number	%	Number	%	Number	%				
1	259	26%	732	74%	0	0%	991	100%				
2	0	0%	0	0%	0	0%	0	0%				
3	0	0%	0	0%	0	0%	0	0%				
4	122	21%	447	79%	0	0%	569	100%				
5	5	19%	21	81%	0	0%	26	100%				
6	3	20%	12	80%	0	0%	15	100%				
7	1	50%	1	50%	0	0%	2	100%				
8	554	29%	1,374	71%	0	0%	1,928	100%				
9	10	26%	29	74%	0	0%	39	100%				
10	168	27%	447	73%	0	0%	615	100%				
11	67	26%	193	74%	0	0%	260	100%				
12	88	22%	304	78%	0	0%	392	100%				
13	0	0%	3	100%	0	0%	3	100%				
14	0	0%	0	0%	0	0%	0	0%				
15	0	0%	0	0%	0	0%	0	0%				
16	2	8%	22	92%	0	0%	24	100%				
17	291	26%	849	74%	0	0%	1,140	100%				
18	518	31%	1,162	69%	0	0%	1,680	100%				
19	75	19%	312	81%	0	0%	387	100%				
20	159	29%	391	71%	0	0%	550	100%				
21	47	20%	194	80%	0	0%	241	100%				
22	54	30%	124	70%	0	0%	178	100%				
STATE	2,423	27%	6,617	73%	0	0%	9,040	100%				

Note: Percentages may not total 100 percent because of rounding.

FY 2009 Colorado Private Probation: Non- DUI /DWAI New Clients by Age

						N	ON- DUI/	DWAI P	RIVATE P	PROBAT	ΓΙΟΝ					
TYPE:	*12-17	⁄ears	18-20 `	Years	21-24 \	ears/	25-32	Years	33-39 \	/ ears	40 and	above	Unkne	own	TOTAL NEV	W CLIENTS
DISTRICT	Number	%	Number	%	Number	%	Number	%	Number	%	Number	%	Number	%	Number	%
1	3	0%	130	12%	178	17%	270	26%	161	15%	303	29%	2	0%	1,047	100%
2	0	0%	0	0%	0	0%	0	0%	0	0%	0	0%	0	0%	0	0%
3	0	0%	0	0%	0	0%	0	0%	0	0%	0	0%	0	0%	0	0%
4	0	0%	121	13%	193	20%	265	27%	148	15%	239	25%	0	0%	966	100%
5	1	10%	3	30%	2	20%	2	20%	2	20%	0	0%	0	0%	10	100%
6	0	0%	13	30%	8	19%	7	16%	4	9%	11	26%	0	0%	43	100%
7	0	0%	0	0%	0	0%	1	33%	2	67%	0	0%	0	0%	3	100%
8	0	0%	147	21%	189	27%	158	22%	78	11%	140	20%	0	0%	712	100%
9	0	0%	18	11%	34	20%	38	23%	29	17%	47	28%	0	0%	166	100%
10	0	0%	23	28%	22	27%	10	12%	7	8%	21	25%	0	0%	83	100%
11	3	3%	26	27%	13	13%	18	18%	11	11%	27	28%	0	0%	98	100%
12	1	2%	5	11%	13	30%	11	25%	3	7%	11	25%	0	0%	44	100%
13	0	0%	15	14%	22	21%	24	23%	19	18%	25	24%	0	0%	105	100%
14	0	0%	0	0%	0	0%	0	0%	0	0%	0	0%	0	0%	0	0%
15	0	0%	0	0%	0	0%	0	0%	0	0%	0	0%	0	0%	0	0%
16	0	0%	0	0%	0	0%	0	0%	0	0%	0	0%	0	0%	0	0%
17	0	0%	110	14%	174	22%	225	28%	126	16%	158	20%	2	0%	795	100%
18	1	0%	123	19%	119	19%	134	21%	96	15%	158	25%	0	0%	631	100%
19	0	0%	61	15%	81	20%	110	27%	80	20%	73	18%	1	0%	406	100%
20	4	0%	160	19%	163	20%	204	25%	116	14%	179	22%	0	0%	826	100%
21	0	0%	81	14%	116	20%	183	32%	71	12%	120	21%	1	0%	572	100%
22	0	0%	8	20%	6	15%	13	33%	3	8%	10	25%	0	0%	40	100%
STATE	13	0%	1,044	16%	1,333	20%	1,673	26%	956	15%	1,522	23%	6	0%	6,547	100%

*12-17 Years: Adults in the 12-17 year category are the result of direct file or transfer hearing.

Note: Percentages may not total 100 percent because of rounding.

FY 2009 Colorado Private Probation : DUI/DWAI New Clients by Age

							DUI/DW	AI PRIV	ATE PRO	DBATIC	N					
TYPE:	*12-17	Years	18-20 `	Years	21-24	ears/	25-32 \	Years	33-39 \	r ears	40 and	above	Unkne	own	TOTAL NEV	W CLIENTS
DISTRICT	Number	%	Number	%	Number	%	Number	%	Number	%	Number	%	Number	%	Number	%
1	2	0%	49	5%	160	16%	235	24%	164	17%	381	38%	0	0%	991	100%
2	0	0%	0	0%	0	0%	0	0%	0	0%	0	0%	0	0%	0	0%
3	0	0%	0	0%	0	0%	0	0%	0	0%	0	0%	0	0%	0	0%
4	0	0%	25	4%	98	17%	163	29%	90	16%	193	34%	0	0%	569	100%
5	0	0%	0	0%	3	12%	15	58%	4	15%	4	15%	0	0%	26	100%
6	0	0%	0	0%	8	53%	3	20%	1	7%	3	20%	0	0%	15	100%
7	0	0%	1	50%	0	0%	0	0%	0	0%	1	50%	0	0%	2	100%
8	15	1%	229	12%	520	27%	534	28%	233	12%	397	21%	0	0%	1,928	100%
9	0	0%	2	5%	3	8%	10	26%	4	10%	20	51%	0	0%	39	100%
10	10	2%	62	10%	132	21%	149	24%	84	14%	178	29%	0	0%	615	100%
11	1	0%	10	4%	42	16%	55	21%	30	12%	122	47%	0	0%	260	100%
12	12	3%	48	12%	74	19%	85	22%	53	14%	120	31%	0	0%	392	100%
13	0	0%	0	0%	1	33%	1	33%	0	0%	1	33%	0	0%	3	100%
14	0	0%	0	0%	0	0%	0	0%	0	0%	0	0%	0	0%	0	0%
15	0	0%	0	0%	0	0%	0	0%	0	0%	0	0%	0	0%	0	0%
16	0	0%	0	0%	4	17%	5	21%	4	17%	11	46%	0	0%	24	100%
17	2	0%	81	7%	212	19%	338	30%	193	17%	314	28%	0	0%	1,140	100%
18	5	0%	103	6%	263	16%	496	30%	277	16%	536	32%	0	0%	1,680	100%
19	0	0%	23	6%	64	17%	92	24%	78	20%	130	34%	0	0%	387	100%
20	6	1%	58	11%	129	23%	157	29%	57	10%	143	26%	0	0%	550	100%
21	1	0%	15	6%	51	21%	68	28%	21	9%	85	35%	0	0%	241	100%
22	3	2%	13	7%	37	21%	38	21%	24	13%	63	35%	0	0%	178	100%
STATE	57	1%	719	8%	1,801	20%	2,444	27%	1,317	15%	2,702	30%	0	0%	9,040	100%

*12-17 Years: Statistically DUI/DWAI and underage consumption are captured as "adult offenses" and represent most of the new cases in this age group.

Note: Percentages may not total 100 percent because of rounding.

FY 2009 Colorado Private Probation: Non- DUI/DWAI New Clients by Ethnic Group

					NC	N- DUI/	DWAI PRI	VATE P	ROBATIO	N				
TYPE:	Cauca	ısian	African A	merican	Asia	an	Hispa	anic	Native Ar	nerican	Oth	er	TOTAL NEV	V CLIENTS
DISTRICT	Number	%	Number	%	Number	%	Number	%	Number	%	Number	%	Number	%
1	928	89%	42	4%	15	1%	43	4%	6	1%	13	1%	1,047	100%
2	0	0%	0	0%	0	0%	0	0%	0	0%	0	0%	0	0%
3	0	0%	0	0%	0	0%	0	0%	0	0%	0	0%	0	0%
4	713	74%	152	16%	10	1%	81	8%	5	1%	5	1%	966	100%
5	7	70%	1	10%	0	0%	2	20%	0	0%	0	0%	10	100%
6	36	84%	0	0%	0	0%	4	9%	3	7%	0	0%	43	100%
7	3	100%	0	0%	0	0%	0	0%	0	0%	0	0%	3	100%
8	642	90%	24	3%	6	1%	33	5%	2	0%	5	1%	712	100%
9	152	92%	1	1%	1	1%	10	6%	1	1%	1	1%	166	100%
10	58	70%	3	4%	0	0%	20	24%	0	0%	2	2%	83	100%
11	92	94%	0	0%	0	0%	6	6%	0	0%	0	0%	98	100%
12	19	43%	1	2%	0	0%	23	52%	1	2%	0	0%	44	100%
13	92	88%	3	3%	1	1%	7	7%	1	1%	1	1%	105	100%
14	0	0%	0	0%	0	0%	0	0%	0	0%	0	0%	0	0%
15	0	0%	0	0%	0	0%	0	0%	0	0%	0	0%	0	0%
16	0	0%	0	0%	0	0%	0	0%	0	0%	0	0%	0	0%
17	730	92%	27	3%	11	1%	25	3%	1	0%	1	0%	795	100%
18	486	77%	67	11%	18	3%	46	7%	3	0%	11	2%	631	100%
19	343	84%	11	3%	1	0%	49	12%	1	0%	1	0%	406	100%
20	750	91%	19	2%	10	1%	37	4%	2	0%	8	1%	826	100%
21	475	83%	13	2%	1	0%	62	11%	4	1%	17	3%	572	100%
22	24	60%	0	0%	1	3%	4	10%	10	25%	1	3%	40	100%
STATE	5,550	85%	364	6%	75	1%	452	7%	40	1%	66	1%	6,547	100%

Note: Percentages may not total 100 percent because of rounding.

FY 2009 Colorado Private Probation: DUI/DWAI New Clients by Ethnic Group

						DUI/D	WAI PRIV	ATE PF	ROBATION	١				
TYPE:	Cauca	sian	African A	merican	Asia	ın	Hispa	nic	Native Ar	merican	Oth	er	TOTAL NEV	V CLIENTS
DISTRICT	Number	%	Number	%	Number	%	Number	%	Number	%	Number	%	Number	%
1	854	86%	19	2%	8	1%	106	11%	4	0%	0	0%	991	100%
2	0	0%	0	0%	0	0%	0	0%	0	0%	0	0%	0	0%
3	0	0%	0	0%	0	0%	0	0%	0	0%	0	0%	0	0%
4	407	72%	53	9%	2	0%	104	18%	2	0%	1	0%	569	100%
5	26	100%	0	0%	0	0%	0	0%	0	0%	0	0%	26	100%
6	13	87%	0	0%	0	0%	1	7%	1	7%	0	0%	15	100%
7	2	100%	0	0%	0	0%	0	0%	0	0%	0	0%	2	100%
8	1,803	94%	38	2%	11	1%	61	3%	10	1%	5	0%	1,928	100%
9	34	87%	1	3%	0	0%	3	8%	0	0%	1	3%	39	100%
10	418	68%	11	2%	2	0%	174	28%	3	0%	7	1%	615	100%
11	249	96%	0	0%	0	0%	8	3%	3	1%	0	0%	260	100%
12	200	51%	8	2%	2	1%	178	45%	4	1%	0	0%	392	100%
13	2	67%	0	0%	0	0%	1	33%	0	0%	0	0%	3	100%
14	0	0%	0	0%	0	0%	0	0%	0	0%	0	0%	0	0%
15	0	0%	0	0%	0	0%	0	0%	0	0%	0	0%	0	0%
16	15	63%	0	0%	0	0%	9	38%	0	0%	0	0%	24	100%
17	952	84%	38	3%	12	1%	130	11%	5	0%	3	0%	1,140	100%
18	1,324	79%	134	8%	32	2%	171	10%	6	0%	13	1%	1,680	100%
19	244	63%	5	1%	0	0%	135	35%	2	1%	1	0%	387	100%
20	516	94%	8	1%	3	1%	21	4%	1	0%	1	0%	550	100%
21	212	88%	2	1%	1	0%	25	10%	1	0%	0	0%	241	100%
22	90	51%	1	1%	0	0%	8	4%	77	43%	2	1%	178	100%
STATE	7,361	81%	318	4%	73	1%	1,135	13%	119	1%	34	0%	9,040	100%

Note: Percentages may not total 100 percent because of rounding.

FY 2009 Colorado Private Probation Successful/Unsuccessful Terminations

		NON	-DUI/DW	/AI PF	RIVATE	PROB	ATION	
	SUCCE: TERMIN	ATIONS			_ TERMINA		тот	
TYPE:	Succe	ssful	Revol	ked	Absco	nded	TERMINA	ATIONS
DISTRICT	Number	%	Number	%	Number	%	Number	%
1	649	77%	73	9%	123	15%	845	100%
2	0	0%	0	0%	0	0%	0	0%
3	0	0%	0	0%	0	0%	0	0%
4	335	62%	65	12%	140	26%	540	100%
5	67	99%	1	1%	0	0%	68	100%
6	57	92%	1	2%	4	6%	62	100%
7	1	100%	0	0%	0	0%	1	100%
8	414	78%	41	8%	78	15%	533	100%
9	135	83%	0	0%	28	17%	163	100%
10	138	90%	3	2%	12	8%	153	100%
11	79	80%	10	10%	10	10%	99	100%
12	94	78%	15	12%	12	10%	121	100%
13	68	74%	21	23%	3	3%	92	100%
14	0	0%	0	0%	0	0%	0	0%
15	0	0%	0	0%	0	0%	0	0%
16	1	100%	0	0%	0	0%	1	100%
17	507	86%	13	2%	70	12%	590	100%
18	1,241	90%	54	4%	87	6%	1,382	100%
19	271	86%	20	6%	24	8%	315	100%
20	487	77%	84	13%	61	10%	632	100%
21	321	83%	20	5%	47	12%	388	100%
22	21	62%	4	12%	9	26%	34	100%
STATE	4,886	81%	425	7%	708	12%	6,019	100%

			OUI/DW/	AI PRI	VATE P	ROBAT	ION	
	SUCCE		UNSUC	CESSFU	L TERMIN	ATIONS		
TYPE:	Succe	ssful	Revo	ked	Absco	nded		TAL NATIONS
DISTRICT	Number	%	Number	%	Number	%	Number	%
1	580	79%	81	11%	69	9%	730	100%
2	0	0%	0	0%	0	0%	0	0%
3	0	0%	0	0%	0	0%	0	0%
4	236	60%	83	21%	74	19%	393	100%
5	40	93%	3	7%	0	0%	43	100%
6	2	100%	0	0%	0	0%	2	100%
7	0	0%	0	0%	1	100%	1	100%
8	1,001	90%	25	2%	86	8%	1,112	100%
9	11	48%	0	0%	12	52%	23	100%
10	308	83%	20	5%	43	12%	371	100%
11	276	88%	15	5%	23	7%	314	100%
12	254	73%	59	17%	37	11%	350	100%
13	0	0%	0	0%	0	0%	0	0%
14	0	0%	0	0%	0	0%	0	0%
15	0	0%	0	0%	0	0%	0	0%
16	4	80%	1	20%	0	0%	5	100%
17	551	88%	10	2%	63	10%	624	100%
18	2,331	86%	147	5%	238	9%	2,716	100%
19	62	59%	31	30%	12	11%	105	100%
20	944	87%	76	7%	68	6%	1,088	100%
21	122	82%	14	9%	13	9%	149	100%
22	97	56%	15	9%	62	36%	174	100%
STATE	6,819	83%	580	7%	801	10%	8,200	100%

Key: Successful Terminations: This number is exclusively private successful terminations.

Unsuccessful Terminations: This column includes probationers supervised by private who were revoked or absconded. A revocation is defined as a termination from probation supervision for a technical violation, new misdemeanor, or new felony. A revocation to Community Corrections is NOT included in this section. These offenders are not included on this table as they are still under the supervision and jurisdiction of probation. Absconders refers to probationers who become fugitives and are no longer compliant with probation supervision.

Total Terminations: In this table only, the total terminations include: revocations, absconders and successful terminations from probation supervision. Additional types of private probation closures are included in Table 62 and 63.

Note: Percentages may not total 100 percent because of rounding.

FY 2009 Colorado Private Probation: Non- DUI/DWAI All Closure Types

						NON	- DUI/D\	WAI P	RIVATE	PROE	BATION					
TYPE:	Succe	essful	Revo	oked	Absco	nded	Comm Correc Disch	tions	Depo	orted	Dea	th	Adminis Clost		TO ¹ CLOS	
DISTRICT	Number	%	Number	%	Number	%	Number	%	Number	%	Number	%	Number	%	Number	%
1	649	76%	73	9%	123	14%	0	0%	0	0%	3	0%	2	0%	850	100%
2	0	0%	0	0%	0	0%	0	0%	0	0%	0	0%	0	0%	0	0%
3	0	0%	0	0%	0	0%	0	0%	0	0%	0	0%	0	0%	0	0%
4	335	58%	65	11%	140	24%	6	1%	18	3%	4	1%	5	1%	573	100%
5	67	99%	1	1%	0	0%	0	0%	0	0%	0	0%	0	0%	68	100%
6	57	88%	1	2%	4	6%	1	2%	0	0%	0	0%	2	3%	65	100%
7	1	100%	0	0%	0	0%	0	0%	0	0%	0	0%	0	0%	1	100%
8	414	78%	41	8%	78	15%	0	0%	0	0%	1	0%	0	0%	534	100%
9	135	83%	0	0%	28	17%	0	0%	0	0%	0	0%	0	0%	163	100%
10	138	89%	3	2%	12	8%	0	0%	0	0%	1	1%	1	1%	155	100%
11	79	80%	10	10%	10	10%	0	0%	0	0%	0	0%	0	0%	99	100%
12	94	76%	15	12%	12	10%	0	0%	0	0%	1	1%	2	2%	124	100%
13	68	72%	21	22%	3	3%	0	0%	0	0%	1	1%	2	2%	95	100%
14	0	0%	0	0%	0	0%	0	0%	0	0%	0	0%	0	0%	0	0%
15	0	0%	0	0%	0	0%	0	0%	0	0%	0	0%	0	0%	0	0%
16	1	100%	0	0%	0	0%	0	0%	0	0%	0	0%	0	0%	1	100%
17	507	85%	13	2%	70	12%	0	0%	0	0%	1	0%	2	0%	593	100%
18	1,241	89%	54	4%	87	6%	0	0%	0	0%	4	0%	1	0%	1,387	100%
19	271	85%	20	6%	24	8%	0	0%	1	0%	1	0%	0	0%	317	100%
20	487	76%	84	13%	61	10%	0	0%	5	1%	3	0%	1	0%	641	100%
21	321	82%	20	5%	47	12%	0	0%	0	0%	1	0%	1	0%	390	100%
22	21	62%	4	12%	9	26%	0	0%	0	0%	0	0%	0	0%	34	100%
STATE	4,886	80%	425	7%	708	12%	7	0%	24	0%	21	0%	19	0%	6,090	100%

Cou	rtesy
Trans	sfers ¹
Number	DISTRICT
53	1
0	2
0	3
34	4
5	5
6	6
0	7
31	8
27	9
28	10
6	11
0	12
2	13
0	14
0	15
0	16
9	17
50	18
62	19
62	20
26	21
1	22
402	STATE

¹Coutesy Transfers: Beginning in FY2008 courtesy transfers were removed from "Total Closures" because they are accounted for within the existing closure categories. They are also reported separately to allow for tracking the cases transferred between districts.

Note: Percentages may not total 100 percent because of rounding.

FY 2009 Colorado Private Probation: DUI/DWAI All Closure Types

						DU	I/DWAI	PRIV	ATE PR	OBAT	ION					
TYPE:	Succe	ssful	Revo	oked	Absco	nded	Comm Correc Disch	tions	Depo	rted	Dea	th	Adminis Clos			TAL SURES
DISTRICT	Number	%	Number	%	Number	%	Number	%	Number	%	Number	%	Number	%	Number	%
1	580	79%	81	11%	69	9%	0	0%	0	0%	5	1%	0	0%	735	100%
2	0	0%	0	0%	0	0%	0	0%	0	0%	0	0%	0	0%	0	0%
3	0	0%	0	0%	0	0%	0	0%	0	0%	0	0%	0	0%	0	0%
4	236	60%	83	21%	74	19%	0	0%	0	0%	3	1%	0	0%	396	100%
5	40	93%	3	7%	0	0%	0	0%	0	0%	0	0%	0	0%	43	100%
6	2	67%	0	0%	0	0%	0	0%	0	0%	1	33%	0	0%	3	100%
7	0	0% 0 0% 1 100% 0 0% 0 0% 0									0%	0	0%	1	100%	
8	1,001	90%	25	2%	86	8%	0	0%	0	0%	4	0%	0	0%	1,116	100%
9	11	48%	0	0%	12	52%	0	0%	0	0%	0	0%	0	0%	23	100%
10	308	81%	20	5%	43	11%	0	0%	3	1%	4	1%	1	0%	379	100%
11	276	87%	15	5%	23	7%	0	0%	0	0%	2	1%	0	0%	316	100%
12	254	72%	59	17%	37	10%	0	0%	1	0%	2	1%	2	1%	355	100%
13	0	0%	0	0%	0	0%	0	0%	0	0%	0	0%	0	0%	0	0%
14	0	0%	0	0%	0	0%	0	0%	0	0%	0	0%	0	0%	0	0%
15	0	0%	0	0%	0	0%	0	0%	0	0%	0	0%	0	0%	0	0%
16	4	80%	1	20%	0	0%	0	0%	0	0%	0	0%	0	0%	5	100%
17	551	88%	10	2%	63	10%	0	0%	0	0%	2	0%	1	0%	627	100%
18	2,331	86%	147	5%	238	9%	0	0%	0	0%	3	0%	0	0%	2,719	100%
19	62	56%	31	28%	12	11%	1	1%	2	2%	2	2%	0	0%	110	100%
20	944	85%	76	7%	68	6%	0	0%	8	1%	9	1%	1	0%	1,106	100%
21	122	82%	14	9%	13	9%	0	0%	0	0%	0	0%	0	0%	149	100%
22	97	56%	15	9%	62	36%	0	0%	0	0%	0	0%	0	0%	174	100%
STATE	6,819	83%	580	7%	801	10%	1	0%	14	0%	37	0%	5	0%	8,257	100%

	1
Courtesy	Transfers ¹
Number	DISTRICT
40	1
0	2
0	3
47	4
4	5
2	6
0	7
28	8
13	9
9	10
1	11
2	12
2	13
0	14
0	15
0	16
38	17
46	18
55	19
49	20
11	21
2	22
349	STATE

¹Coutesy Transfers: Beginning in FY2008 courtesy transfers were removed from "Total Closures" because they are accounted for within the existing closure categories. They are also reported separately to allow for tracking the cases transferred between districts.

Note: Percentages may not total 100 percent because of

FY 2009 Colorado Private Probation Type of Revocation

		NON-DU	JI/DWAI	PRIVA	TE PROI	BATION		
TYPE:	New F	elony	Ne Misdem		Tech	nical	TOT. REVOCAT Non-DUI Private	IONS for /DWAI
DISTRICT	Number	%	Number	%	Number	%	Number	%
1	7	10%	10	14%	56	77%	73	100%
2	0	0%	0	0%	0	0%	0	0%
3	0	0%	0	0%	0	0%	0	0%
4	20	31%	10	15%	35	54%	65	100%
5	0	0%	1	100%	0	0%	1	100%
6	0	0%	0	0%	1	100%	1	100%
7	0	0%	0	0%	0	0%	0	0%
8	2	5%	9	22%	30	73%	41	100%
9	0	0%	0	0%	0	0%	0	0%
10	1	33%	0	0%	2	67%	3	100%
11	0	0%	0	0%	10	100%	10	100%
12	0	0%	5	33%	10	67%	15	100%
13	0	0%	8	38%	13	62%	21	100%
14	0	0%	0	0%	0	0%	0	0%
15	0	0%	0	0%	0	0%	0	0%
16	0	0%	0	0%	0	0%	0	0%
17	1	8%	4	31%	8	62%	13	100%
18	8	15%	23	43%	23	43%	54	100%
19	2	10%	6	30%	12	60%	20	100%
20	8	10%	27	32%	49	58%	84	100%
21	6	30%	5	25%	9	45%	20	100%
22	0	0%	0	0%	4	100%	4	100%
STATE	55	13%	108	25%	262	62%	425	100%

		DUI/D	WAI PRI	VATE F	PROBAT	ION		
TYPE:	New F	- elony	Ne [,] Misdem		Tech	nical	TOT REVOCA for Pri DUI/DWA	ATIONS ivate
DISTRICT	Number	%	Number	%	Number	%	Number	%
1	1	1%	27	33%	53	65%	81	100%
2	0	0%	0	0%	0	0%	0	0%
3	0	0%	0	0%	0	0%	0	0%
4	4	5%	11	13%	68	82%	83	100%
5	0	0%	1	33%	2	67%	3	100%
6	0	0%	0	0%	0	0%	0	0%
7	0	0%	0	0%	0	0%	0	0%
8	3	12%	6	24%	16	64%	25	100%
9	0	0%	0	0%	0	0%	0	0%
10	0	0%	2	10%	18	90%	20	100%
11	0	0%	2	13%	13	87%	15	100%
12	3	5%	13	22%	43	73%	59	100%
13	0	0%	0	0%	0	0%	0	0%
14	0	0%	0	0%	0	0%	0	0%
15	0	0%	0	0%	0	0%	0	0%
16	0	0%	0	0%	1	100%	1	100%
17	1	10%	3	30%	6	60%	10	100%
18	7	5%	73	50%	67	46%	147	100%
19	3	10%	8	26%	20	65%	31	100%
20	6	8%	37	49%	33	43%	76	100%
21	0	0%	6	43%	8	57%	14	100%
22	0	0%	2	13%	13	87%	15	100%
STATE	28	5%	191	33%	361	62%	580	100%

Key: New Felony: Includes revocations for a new felony offense committed while on probation supervision.

New Misdemeanor: Includes revocations for a new misdemeanor offense committed while on probation supervision.

Technical: Includes revocations for technical probation supervision violations (i.e. drug use, failure to report/attend treatment, etc).

Total Revocations: Total includes all felony, misdemeanor, and technical violations resulting in a revocation from probation.

Note: Percentages may not total 100 percent because of rounding.

FY 2009 Colorado Private Probation Length of Stay

NON-DUI/DWAI PRIVATE PROBATION												
TYPE:	0-12 m	nonths	13-24 n	nonths	25-36 n	nonths	37 + m	onths	TOTAL CLOSURES			
DISTRICT	#	%	#	%	#	%	#	%	#	%		
1	547	64%	251	30%	31	4%	21	2%	850	100%		
2	0	0%	0	0%	0	0%	0	0%	0	0%		
3	0	0%	0	0%	0	0%	0	0%	0	0%		
4	260	45%	226	39%	52	9%	35	6%	573	100%		
5	33	49%	28	41%	4	6%	3	4%	68	100%		
6	27	42%	27	42%	10	15%	1	2%	65	100%		
7	1	100%	0	0%	0	0%	0	0%	1	100%		
8	403	75%	126	24%	4	1%	1	0%	534	100%		
9	111	68%	50	31%	2	1%	0	0%	163	100%		
10	92	59%	47	30%	7	5%	9	6%	155	100%		
11	60	61%	33	33%	6	6%	0	0%	99	100%		
12	104	84%	20	16%	0	0%	0	0%	124	100%		
13	46	48%	45	47%	3	3%	1	1%	95	100%		
14	0	0%	0	0%	0	0%	0	0%	0	0%		
15	0	0%	0	0%	0	0%	0	0%	0	0%		
16	0	0%	0	0%	0	0%	1	100%	1	100%		
17	442	75%	147	25%	2	0%	2	0%	593	100%		
18	420	30%	720	52%	188	14%	59	4%	1,387	100%		
19	112	35%	183	58%	19	6%	3	1%	317	100%		
20	320	50%	265	41%	45	7%	11	2%	641	100%		
21	189	48%	170	44%	18	5%	13	3%	390	100%		
22	17	50%	17	50%	0	0%	0	0%	34	100%		
STATE	3,184	52%	2,355	39%	391	6%	160	3%	6,090	100%		

	DUI/DWAI PRIVATE PROBATION												
TYPE:	0-12 m	onths	13-24 m	nonths	25-36 r	months	37 + m	onths		TAL SURES			
DISTRICT	#	%	#	%	#	%	#	%	#	%			
1	219	30%	482	66%	34	5%	0	0%	735	100%			
2	0	0%	0	0%	0	0%	0	0%	0	0%			
3	0	0%	0	0%	0	0%	0	0%	0	0%			
4	156	39%	200	51%	37	9%	3	1%	396	100%			
5	15	35%	26	60%	2	5%	0	0%	43	100%			
6	2	67%	1	33%	0	0%	0	0%	3	100%			
7	1	100%	0	0%	0	0%	0	0%	1	100%			
8	1,040	93%	71	6%	5	0%	0	0%	1,116	100%			
9	15	65%	8	35%	0	0%	0	0%	23	100%			
10	282	74%	97	26%	0	0%	0	0%	379	100%			
11	183	58%	129	41%	3	1%	1	0%	316	100%			
12	260	73%	92	26%	3	1%	0	0%	355	100%			
13	0	0%	0	0%	0	0%	0	0%	0	0%			
14	0	0%	0	0%	0	0%	0	0%	0	0%			
15	0	0%	0	0%	0	0%	0	0%	0	0%			
16	4	80%	1	20%	0	0%	0	0%	5	100%			
17	489	78%	129	21%	9	1%	0	0%	627	100%			
18	1,506	55%	1,052	39%	149	5%	12	0%	2,719	100%			
19	60	55%	40	36%	8	7%	2	2%	110	100%			
20	638	58%	453	41%	14	1%	1	0%	1,106	100%			
21	81	54%	63	42%	4	3%	1	1%	149	100%			
22	114	66%	46	26%	12	7%	2	1%	174	100%			
STATE	5,065	61%	2,890	35%	280	3%	22	0%	8,257	100%			

Note: Percentages may not total 100 percent because of rounding.

FY 2009 Colorado Private Probation Active NON-DUI/DWAI PRIVATE Clients Risk Levels on June 30, 2009

	NON- DUI/DWAI PRIVATE PROBATION																	
Risk Levels:	- Cupoc.c cum.			num	Medi	ium	Minir	num	Admini	strative	Comn Correc	-	Dom Viol	estic ence	Inters	state	NON-DI PROB	PRIVATE UI/DWAI ATION ENTS
DISTRICT	Number	%	Number	%	Number	%	Number	%	Number	%	Number	%	Number	%	Number	%	Number	%
1	30	2%	22	2%	214	16%	702	51%	112	8%	0	0%	298	22%	0	0%	1,378	100%
2	0	0%	0	0%	0	0%	0	0%	0	0%	0	0%	0	0%	0	0%	0	0%
3	0	0%	0	0%	0	0%	0	0%	0	0%	0	0%	0	0%	0	0%	0	0%
4	1	0%	18	1%	206	13%	313	20%	799	52%	0	0%	212	14%	2	0%	1,551	100%
5	0	0%	2	2%	10	11%	67	74%	3	3%	0	0%	8	9%	0	0%	90	100%
6	0	0%	0	0%	9	11%	68	80%	4	5%	0	0%	4	5%	0	0%	85	100%
7	0	0%	0	0%	19	37%	31	60%	2	4%	0	0%	0	0%	0	0%	52	100%
8	26	4%	6	1%	56	8%	562	81%	46	7%	0	0%	0	0%	0	0%	696	100%
9	4	2%	0	0%	8	4%	76	38%	17	8%	0	0%	96	48%	0	0%	201	100%
10	0	0%	0	0%	15	6%	179	68%	7	3%	1	0%	61	23%	0	0%	263	100%
11	0	0%	0	0%	23	19%	79	64%	4	3%	0	0%	17	14%	0	0%	123	100%
12	0	0%	1	2%	5	9%	38	70%	5	9%	0	0%	5	9%	0	0%	54	100%
13	8	6%	0	0%	4	3%	32	24%	5	4%	0	0%	87	64%	0	0%	136	100%
14	0	0%	0	0%	0	0%	0	0%	0	0%	0	0%	0	0%	0	0%	0	0%
15	0	0%	0	0%	0	0%	0	0%	0	0%	0	0%	0	0%	0	0%	0	0%
16	0	0%	0	0%	0	0%	0	0%	0	0%	0	0%	0	0%	0	0%	0	0%
17	23	3%	5	1%	78	9%	376	45%	130	16%	0	0%	215	26%	0	0%	827	100%
18	19	1%	8	0%	140	7%	1,378	69%	51	3%	0	0%	395	20%	3	0%	1,994	100%
19	10	2%	5	1%	102	15%	273	41%	49	7%	0	0%	225	34%	0	0%	664	100%
20	25	2%	23	2%	129	10%	685	55%	197	16%	1	0%	176	14%	0	0%	1,236	100%
21	29	4%	11	2%	93	13%	531	73%	66	9%	0	0%	1	0%	0	0%	731	100%
22	<u>'</u>	3%	0	0%	4	10%	28	70%	5	13%	0	0%	2	5%	0	0%	40	100%
STATE	176	2%	101	1%	1,115	11%	5,418	54%	1,502	15%	2	0%	1,802	18%	5	0%	10,121	100%

Note: Percentages may not total 100 percent because of rounding.

FY 2009 Colorado Private Probation Active DUI/DWAI Client Risk Levels on June 30, 2009

	DUI/DWAI PRIVATE PROBATION																
Risk Levels:	oupon morom oran			Cor								Community Corrections Interstate				TOTAL DUI/DWAI PRIVATE PROBATION CLIENTS	
DISTRICT	Number	%	Number	%	Number	%	Number	%	Number	%	Number	%	Number	%	Number	%	
1	8	0%	14	1%	237	13%	1,399	79%	114	6%	0	0%	0	0%	1,772	100%	
2	0	0%	0	0%	0	0%	0	0%	0	0%	0	0%	0	0%	0	0%	
3	0	0%	0	0%	0	0%	0	0%	0	0%	0	0%	0	0%	0	0%	
4	0	0%	0	0%	14	2%	22	2%	878	96%	2	0%	0	0%	916	100%	
5	1	1%	0	0%	6	8%	57	78%	9	12%	0	0%	0	0%	73	100%	
6	1	7%	0	0%	2	13%	12	80%	0	0%	0	0%	0	0%	15	100%	
7	0	0%	0	0%	3	17%	14	78%	1	6%	0	0%	0	0%	18	100%	
8	65	4%	14	1%	164	11%	1,231	80%	73	5%	0	0%	1	0%	1,548	100%	
9	2	4%	0	0%	6	11%	27	51%	18	34%	0	0%	0	0%	53	100%	
10	4	1%	5	1%	137	20%	480	71%	52	8%	0	0%	0	0%	678	100%	
11	11	3%	0	0%	52	15%	261	78%	12	4%	0	0%	0	0%	336	100%	
12	23	5%	1	0%	21	5%	278	66%	99	23%	0	0%	0	0%	422	100%	
13	0	0%	0	0%	1	33%	2	67%	0	0%	0	0%	0	0%	3	100%	
14	0	0%	0	0%	0	0%	0	0%	0	0%	0	0%	0	0%	0	0%	
15	0	0%	0	0%	0	0%	0	0%	0	0%	0	0%	0	0%	0	0%	
16	0	0%	0	0%	0	0%	0	0%	0	0%	0	0%	0	0%	0	0%	
17	14	1%	12	1%	179	8%	1,611	70%	499	22%	0	0%	0	0%	2,315	100%	
18	2	0%	3	0%	156	5%	3,140	93%	80	2%	0	0%	1	0%	3,382	100%	
19	22	5%	14	3%	127	26%	257	53%	66	14%	0	0%	0	0%	486	100%	
20	5	0%	15	1%	155	10%	1,247	77%	191	12%	0	0%	0	0%	1,613	100%	
21	9	3%	3	1%	44	13%	241	71%	44	13%	0	0%	0	0%	341	100%	
22	7	4%	1	1%	14	8%	144	77%	20	11%	0	0%	0	0%	186	100%	
STATE	174	1%	82	1%	1,318	9%	10,423	74%	2,156	15%	2	0%	2	0%	14,157	100%	

Note: Percentages may not total 100 percent because of rounding.

Colorado Probation:

Regular Juvenile Probation



FY 2009 Colorado State Juvenile Probation Investigations

TYPE:	Sex Off	ations	Pre- Sentence Investigations		Updated Pre- Sentence Investigations		Intake Evaluations		Interstate Investigations to Colorado		Administrative Investigations (additional cases)		TOTAL INVESTIGATIONS	
DISTRICT	Number	%	Number	%	Number	%	Number	%	Number	%	Number	%	Number	%
1	17	7%	207	81%	1	0%	0	0%	6	2%	26	10%	257	100%
2	26	5%	452	93%	0	0%	0	0%	0	0%	10	2%	488	100%
3	0	0%	26	84%	0	0%	0	0%	0	0%	5	16%	31	100%
4	5	2%	148	71%	0	0%	0	0%	26	12%	30	14%	209	100%
5	2	5%	34	81%	2	5%	0	0%	0	0%	4	10%	42	100%
6	3	6%	40	82%	1	2%	0	0%	1	2%	4	8%	49	100%
7	0	0%	78	92%	2	2%	1	1%	1	1%	3	4%	85	100%
8	10	8%	82	62%	0	0%	0	0%	2	2%	38	29%	132	100%
9	2	2%	95	73%	6	5%	0	0%	3	2%	24	18%	130	100%
10	7	41%	6	35%	0	0%	0	0%	0	0%	4	24%	17	100%
11	6	86%	0	0%	0	0%	0	0%	1	14%	0	0%	7	100%
12	4	10%	29	74%	1	3%	4	10%	0	0%	1	3%	39	100%
13	3	5%	40	63%	7	11%	0	0%	2	3%	12	19%	64	100%
14	6	10%	42	67%	1	2%	0	0%	2	3%	12	19%	63	100%
15	0	0%	7	58%	0	0%	0	0%	1	8%	4	33%	12	100%
16	2	9%	11	48%	3	13%	0	0%	1	4%	6	26%	23	100%
17	22	10%	174	82%	0	0%	0	0%	1	0%	14	7%	211	100%
18	29	28%	41	40%	0	0%	0	0%	5	5%	27	26%	102	100%
19	28	24%	37	32%	0	0%	0	0%	7	6%	43	37%	115	100%
20	1	5%	17	81%	0	0%	0	0%	0	0%	3	14%	21	100%
21	10	50%	6	30%	0	0%	0	0%	1	5%	3	15%	20	100%
22	4	11%	27	75%	0	0%	0	0%	1	3%	4	11%	36	100%
STATE	187	9%	1,599	74%	24	1%	5	0%	61	3%	277	13%	2,153	100%

Note: Percentages may not total 100 percent because of rounding

FY 2009 Colorado State Juvenile Probation New Clients by Offense Type

									Other (c			
									coded w		TOTAL NEW	
TYPE:	Felony		Misdem		Petty Of		Traff		law cl		CLIENTS	
DISTRICT	Number	%	Number	%	Number	%	Number	%	Number	%	Number	%
1	199	31%	376	59%	23	4%	0	0%	42	7%	640	100%
2	210	38%	317	57%	5	1%	0	0%	26	5%	558	100%
3	5	20%	19	76%	0	0%	0	0%	1	4%	25	100%
4	145	37%	219	56%	0	0%	2	1%	27	7%	393	100%
5	11	17%	46	70%	3	5%	0	0%	6	9%	66	100%
6	30	47%	32	50%	1	2%	0	0%	1	2%	64	100%
7	30	31%	58	59%	2	2%	1	1%	7	7%	98	100%
8	102	16%	355	57%	68	11%	0	0%	95	15%	620	100%
9	37	42%	39	44%	2	2%	0	0%	10	11%	88	100%
10	58	34%	97	57%	7	4%	0	0%	7	4%	169	100%
11	31	25%	68	54%	10	8%	0	0%	16	13%	125	100%
12	11	11%	54	53%	11	11%	0	0%	25	25%	101	100%
13	33	35%	57	61%	0	0%	0	0%	4	4%	94	100%
14	10	20%	31	62%	2	4%	0	0%	7	14%	50	100%
15	6	27%	13	59%	0	0%	0	0%	3	14%	22	100%
16	9	20%	32	73%	0	0%	0	0%	3	7%	44	100%
17	206	37%	307	55%	11	2%	1	0%	34	6%	559	100%
18	322	38%	461	54%	34	4%	0	0%	33	4%	850	100%
19	146	23%	396	62%	46	7%	2	0%	47	7%	637	100%
20	73	26%	168	60%	25	9%	0	0%	14	5%	280	100%
21	61	30%	102	51%	8	4%	0	0%	30	15%	201	100%
22	4	17%	11	48%	0	0%	0	0%	8	35%	23	100%
STATE	1,739	30%	3,258	57%	258	5%	6	0%	446	8%	5,707	100%

FY 2009 Colorado State Juvenile Probation New Clients by Supervision Type

			Proba	-		_	Inters					
TVDE			Revoke		Defe		Transfe				TOTAL	
TYPE:	Proba		Resente			cation	Color		Change of		CLIE	
DISTRICT	Number	%	Number	%	Number	%	Number	%	Number	%	Number	%
1	452	71%	4	1%	121	19%	4	1%	59	9%	640	100%
2	242	43%	15	3%	97	17%	3	1%	201	36%	558	100%
3	15	60%	0	0%	5	20%	0	0%	5	20%	25	100%
4	317	81%	9	2%	26	7%	21	5%	20	5%	393	100%
5	59	89%	0	0%	2	3%	0	0%	5	8%	66	100%
6	40	63%	0	0%	18	28%	0	0%	6	9%	64	100%
7	71	72%	1	1%	21	21%	2	2%	3	3%	98	100%
8	193	31%	3	0%	388	63%	2	0%	34	5%	620	100%
9	30	34%	0	0%	45	51%	4	5%	9	10%	88	100%
10	75	44%	4	2%	70	41%	4	2%	16	9%	169	100%
11	66	53%	4	3%	48	38%	1	1%	6	5%	125	100%
12	30	30%	0	0%	59	58%	3	3%	9	9%	101	100%
13	38	40%	0	0%	50	53%	2	2%	4	4%	94	100%
14	28	56%	0	0%	17	34%	1	2%	4	8%	50	100%
15	16	73%	0	0%	3	14%	1	5%	2	9%	22	100%
16	30	68%	0	0%	9	20%	1	2%	4	9%	44	100%
17	363	65%	6	1%	40	7%	9	2%	141	25%	559	100%
18	501	59%	12	1%	235	28%	4	0%	98	12%	850	100%
19	553	87%	5	1%	30	5%	7	1%	42	7%	637	100%
20	103	37%	1	0%	150	54%	1	0%	25	9%	280	100%
21	174	87%	1	0%	10	5%	6	3%	10	5%	201	100%
22	10	43%	0	0%	10	43%	1	4%	2	9%	23	100%
STATE	3,406	60%	65	1%	1,454	25%	77	1%	705	12%	5,707	100%

Note: Percentages may not total 100 percent because of rounding

FY 2009 Colorado State Juvenile Probation New Clients by Gender

7.05	_			_				
TYPE:	Fem		<u>Ma</u>		Unkno		TOTAL NEV	
DISTRICT	Number	%	Number	%	Number	%	Number	%
1	146	23%	492	77%	2	0%	640	100%
2	106	19%	452	81%	0	0%	558	100%
3	4	16%	21	84%	0	0%	25	100%
4	84	21%	309	79%	0	0%	393	100%
5	17	26%	49	74%	0	0%	66	100%
6	22	34%	42	66%	0	0%	64	100%
7	15	15%	83	85%	0	0%	98	100%
8	188	30%	432	70%	0	0%	620	100%
9	12	14%	76	86%	0	0%	88	100%
10	46	27%	123	73%	0	0%	169	100%
11	31	25%	94	75%	0	0%	125	100%
12	31	31%	70	69%	0	0%	101	100%
13	23	24%	71	76%	0	0%	94	100%
14	8	16%	42	84%	0	0%	50	100%
15	5	23%	17	77%	0	0%	22	100%
16	7	16%	37	84%	0	0%	44	100%
17	101	18%	457	82%	1	0%	559	100%
18	171	20%	679	80%	0	0%	850	100%
19	202	32%	435	68%	0	0%	637	100%
20	65	23%	215	77%	0	0%	280	100%
21	57	28%	144	72%	0	0%	201	100%
22	3	13%	20	87%	0	0%	23	100%
STATE	1,344	24%	4,360	76%	3	0%	5,707	100%

Note: Percentages may not total 100 percent because of rounding

FY 2009 Colorado State Juvenile Probation New Clients by Age

TYPE:	10-14 Y	/oors	15 Ye	arc	16 Ye	arc	17 Y	oarc	18+ Ye	ore ¹	Unkn	own	TOTAL CLIE	
DISTRICT	Number	%	Number	% %	Number	% %	Number	%	Number	% %	Number	%	Number	%
1	160	25%	103	16%	144	23%	160	25%	73	11%	0	0%	640	100%
2	127	23%	85	15%	119	21%	158	28%	69	12%	0	0%	558	100%
3 4	5 85	20%	62	16% 16%	10 94	40% 24%	95	16% 24%	2 57	8% 15%	0	0% 0%	25 393	100%
5	14	21%	9	14%	16	24%	15	23%	12	18%	0	0%	66	100%
6	13	20%	9	14%	16	25%	18	28%	8	13%	0	0%	64	100%
7	15	15%	16	16%	25	26%	25	26%	17	17%	0	0%	98	100%
8	129	21%	148	24%	156	25%	148	24%	39	6%	0	0%	620	100%
9	17	19%	13	15%	19	22%	32	36%	7	8%	0	0%	88	100%
10	37	22%	29	17%	39	23%	47	28%	17	10%	0	0%	169	100%
11	20	16%	32	26%	23	18%	35	28%	15	12%	0	0%	125	100%
12	27	27%	12	12%	28	28%	26	26%	8	8%	0	0%	101	100%
13	23	24%	15	16%	19	20%	27	29%	10	11%	0	0%	94	100%
14	11	22%	12	24%	12	24%	10	20%	5	10%	0	0%	50	100%
15	6	27%	2	9%	5	23%	4	18%	5	23%	0	0%	22	100%
16	17	39%	2	5%	5	11%	14	32%	6	14%	0	0%	44	100%
17	108	19%	91	16%	128	23%	147	26%	85	15%	0	0%	559	100%
18	145	17%	154	18%	188	22%	244	29%	119	14%	0	0%	850	100%
19	178	28%	125	20%	136	21%	150	24%	48	8%	0	0%	637	100%
20	49	18%	57	20%	74	26%	87	31%	13	5%	0	0%	280	100%
21	44	22%	33	16%	40	20%	51	25%	33	16%	0	0%	201	100%
22	7	30%	4	17%	2	9%	7	30%	3	13%	0	0%	23	100%
STATE	1,237	22%	1,017	18%	1,298	23%	1,504	26%	651	11%	0	0%	5,707	100%

¹18+ Years: Youth in this category committed their crime while still under the age of 18 but were new to probation after they turned 18.

Note: Percentages may not total 100 percent because of rounding

FY 2009 Colorado State Juvenile Probation New Clients by Ethnic Group

													TOTAL	. NEW
TYPE:	Cauca	asian	African A	merican	As	ian	Hisp	anic	Native A	merican	Oth	er	CLIE	NTS
DISTRICT	Number	%	Number	%	Asian	%	Number	%	Number	%	Number	%	Number	%
1	454	71%	30	5%	8	1%	129	20%	13	2%	6	1%	640	100%
2	147	26%	157	28%	6	1%	236	42%	9	2%	3	1%	558	100%
3	20	80%	0	0%	0	0%	5	20%	0	0%	0	0%	25	100%
4	230	59%	73	19%	4	1%	55	14%	2	1%	29	7%	393	100%
5	55	83%	0	0%	0	0%	11	17%	0	0%	0	0%	66	100%
6	43	67%	1	2%	1	2%	7	11%	6	9%	6	9%	64	100%
7	75	77%	1	1%	0	0%	18	18%	0	0%	4	4%	98	100%
8	572	92%	18	3%	1	0%	16	3%	3	0%	10	2%	620	100%
9	60	68%	0	0%	1	1%	25	28%	0	0%	2	2%	88	100%
10	88	52%	5	3%	0	0%	67	40%	1	1%	8	5%	169	100%
11	117	94%	1	1%	1	1%	4	3%	1	1%	1	1%	125	100%
12	80	79%	0	0%	0	0%	21	21%	0	0%	0	0%	101	100%
13	73	78%	0	0%	0	0%	18	19%	1	1%	2	2%	94	100%
14	47	94%	0	0%	0	0%	1	2%	0	0%	2	4%	50	100%
15	14	64%	0	0%	0	0%	8	36%	0	0%	0	0%	22	100%
16	33	75%	1	2%	0	0%	9	20%	0	0%	1	2%	44	100%
17	417	75%	36	6%	8	1%	85	15%	5	1%	8	1%	559	100%
18	554	65%	186	22%	13	2%	76	9%	4	0%	17	2%	850	100%
19	541	85%	6	1%	1	0%	86	14%	2	0%	1	0%	637	100%
20	240	86%	9	3%	5	2%	25	9%	1	0%	0	0%	280	100%
21	149	74%	5	2%	1	0%	44	22%	2	1%	0	0%	201	100%
22	12	52%	2	9%	0	0%	4	17%	5	22%	0	0%	23	100%
STATE	4,021	70%	531	9%	50	1%	950	17%	55	1%	100	2%	5,707	100%

Note: Percentages may not total 100 percent because of rounding

FY 2009 Colorado State Juvenile Probation Successful/Unsuccessful Terminations

	SUCCESSFUL T	ERMINATIONS	ţ	JNSUCCESSFUL				
TYPE:	Succe	ssful	Revo	ked	Absco	nded	TOTAL TE	RMINATIONS
DISTRICT	Number	%	Number	%	Number	%	Number	%
1	273	68%	107	27%	19	5%	399	100%
2	388	67%	138	24%	50	9%	576	100%
3	14	93%	1	7%	0	0%	15	100%
4	288	69%	107	25%	25	6%	420	100%
5	67	88%	7	9%	2	3%	76	100%
6	42	66%	20	31%	2	3%	64	100%
7	58	81%	9	13%	5	7%	72	100%
8	206	78%	51	19%	6	2%	263	100%
9	42	71%	14	24%	3	5%	59	100%
10	117	70%	38	23%	13	8%	168	100%
11	89	71%	34	27%	3	2%	126	100%
12	94	82%	18	16%	3	3%	115	100%
13	83	84%	16	16%	0	0%	99	100%
14	43	86%	5	10%	2	4%	50	100%
15	24	92%	2	8%	0	0%	26	100%
16	21	72%	8	28%	0	0%	29	100%
17	357	71%	109	22%	34	7%	500	100%
18	467	71%	155	23%	39	6%	661	100%
19	446	81%	92	17%	14	3%	552	100%
20	246	85%	41	14%	3	1%	290	100%
21	95	73%	27	21%	9	7%	131	100%
22	25	66%	11	29%	2	5%	38	100%
STATE	3,485	74%	1,010	21%	234	5%	4,729	100%

Key: Successful Terminations: This number includes those probationers supervised by the state who terminated successfully.

Unsuccessful Terminations: This column includes those probationers who were revoked or absconded. A revocation is defined as a termination from probation supervision for a technical violation, new misdemeanor, or new felony. Absconders refers to probationers who become fugitives and are no longer compliant with probation supervision.

Total Terminations: In this table only, the total terminations include: revocations, absconders and successful terminations from probation supervision. Additional types of juvenile probation closures are included in Table 75.

Note: Percentages may not total 100 percent because of rounding

TYPE:	Succes	ssful	Revo	ked	Abscor	nded	Commi Correct Discha	tions	Depo	rted	Dea	th	Adminis Closi		TOT CLOS	
DISTRICT	Number	%	Number	%	Number	%	Number	%	Number	%	Number	%	Number	%	Number	%
1	273	68%	107	27%	19	5%	0	0%	0	0%	0	0%	2	0%	401	100%
2	388	67%	138	24%	50	9%	0	0%	1	0%	2	0%	0	0%	579	100%
3	14	93%	1	7%	0	0%	0	0%	0	0%	0	0%	0	0%	15	100%
4	288	68%	107	25%	25	6%	0	0%	0	0%	0	0%	1	0%	421	100%
5	67	88%	7	9%	2	3%	0	0%	0	0%	0	0%	0	0%	76	100%
6	42	66%	20	31%	2	3%	0	0%	0	0%	0	0%	0	0%	64	100%
7	58	76%	9	12%	5	7%	0	0%	1	1%	0	0%	3	4%	76	100%
8	206	77%	51	19%	6	2%	0	0%	0	0%	0	0%	3	1%	266	100%
9	42	71%	14	24%	3	5%	0	0%	0	0%	0	0%	0	0%	59	100%
10	117	70%	38	23%	13	8%	0	0%	0	0%	0	0%	0	0%	168	100%
11	89	71%	34	27%	3	2%	0	0%	0	0%	0	0%	0	0%	126	100%
12	94	82%	18	16%	3	3%	0	0%	0	0%	0	0%	0	0%	115	100%
13	83	84%	16	16%	0	0%	0	0%	0	0%	0	0%	0	0%	99	100%
14	43	86%	5	10%	2	4%	0	0%	0	0%	0	0%	0	0%	50	100%
15	24	92%	2	8%	0	0%	0	0%	0	0%	0	0%	0	0%	26	100%
16	21	72%	8	28%	0	0%	0	0%	0	0%	0	0%	0	0%	29	100%
17	357	71%	109	22%	34	7%	0	0%	1	0%	2	0%	1	0%	504	100%
18	467	70%	155	23%	39	6%	0	0%	1	0%	1	0%	1	0%	664	100%
19	446	81%	92	17%	14	3%	0	0%	0	0%	0	0%	1	0%	553	100%
20	246	84%	41	14%	3	1%	0	0%	0	0%	0	0%	3	1%	293	100%
21	95	73%	27	21%	9	7%	0	0%	0	0%	0	0%	0	0%	131	100%
22	25	66%	11	29%	2	5%	0	0%	0	0%	0	0%	0	0%	38	100%
STATE	3,485	73%	1,010	21%	234	5%	0	0%	4	0%	5	0%	15	0%	4,753	100%

Ch and	
Chang Ven	
Number	%
68	1
70	2 3 4
2	3
20	
7	5
1	6
7	7
10	8
1	9
15	10
13	11
4	12
9	13
4	14
5	15
4	16
98	17
112	18
32	19
12	20
13	21
0	22
507	STATE

¹Changes of Venue: Beginning in FY2008 changes of venue were removed from "Total Closures" because they are accounted for within the existing closure categories. They are also reported separately to continue to track the changes of venue between courts and probation.

Note: Percentages may not total 100 percent because of rounding

FY 2009 Colorado State Juvenile Probation Type of Revocation

TYPE:	New F	elony	New Misd	emeanor	Techi	nical	TOTAL REV	OCATIONS
DISTRICT	Number	%	Number	%	Number	%	Number	%
1	12	11%	22	21%	73	68%	107	100%
2	16	12%	9	7%	113	82%	138	100%
3	0	0%	0	0%	1	100%	1	100%
4	23	21%	18	17%	66	62%	107	100%
5	3	43%	1	14%	3	43%	7	100%
6	4	20%	1	5%	15	75%	20	100%
7	2	22%	1	11%	6	67%	9	100%
8	10	20%	12	24%	29	57%	51	100%
9	1	7%	1	7%	12	86%	14	100%
10	8	21%	5	13%	25	66%	38	100%
11	5	15%	6	18%	23	68%	34	100%
12	2	11%	5	28%	11	61%	18	100%
13	1	6%	9	56%	6	38%	16	100%
14	0	0%	1	20%	4	80%	5	100%
15	0	0%	0	0%	2	100%	2	100%
16	0	0%	2	25%	6	75%	8	100%
17	20	18%	21	19%	68	62%	109	100%
18	19	12%	34	22%	102	66%	155	100%
19	16	17%	15	16%	61	66%	92	100%
20	1	2%	3	7%	37	90%	41	100%
21	13	48%	5	19%	9	33%	27	100%
22	0	0%	5	45%	6	55%	11	100%
STATE	156	15%	176	17%	678	67%	1,010	100%

Key: New Felony: Includes revocations for a new felony offense committed while on probation supervision.

New Misdemeanor: Includes revocations for a new misdemeanor offense committed while on probation supervision.

Technical: Includes revocations for technical probation supervision violations (e.g. drug use, failure to report/attend treatment, etc).

Total Revocations: Total includes all felony, misdemeanor, and technical violations resulting in a revocation from probation.

Note: Percentages may not total 100 percent because of rounding

FY 2009 Colorado State Juvenile Probation Length of Stay

TYPE:	0-3 mo	onths	4-6 mg	nths	7-12 m	onths	13-18 m	onths	19-24 m	onths	25 + m	onths	TOTAL CL	.osures
DISTRICT	Number	%	Number	%	Number	%	Number	%	Number	%	Number	%	Number	%
1	49	12%	35	9%	113	28%	68	17%	62	15%	74	18%	401	100%
2	37	6%	44	8%	147	25%	127	22%	105	18%	119	21%	579	100%
3	1	7%	1	7%	6	40%	1	7%	3	20%	3	20%	15	100%
4	15	4%	36	9%	127	30%	79	19%	70	17%	94	22%	421	100%
5	10	13%	8	11%	29	38%	18	24%	7	9%	4	5%	76	100%
6	4	6%	5	8%	22	34%	20	31%	7	11%	6	9%	64	100%
7	2	3%	6	8%	39	51%	12	16%	9	12%	8	11%	76	100%
8	16	6%	43	16%	105	39%	60	23%	27	10%	15	6%	266	100%
9	4	7%	11	19%	21	36%	8	14%	9	15%	6	10%	59	100%
10	11	7%	43	26%	63	38%	33	20%	11	7%	7	4%	168	100%
11	13	10%	17	13%	44	35%	24	19%	14	11%	14	11%	126	100%
12	6	5%	14	12%	60	52%	15	13%	12	10%	8	7%	115	100%
13	3	3%	9	9%	50	51%	19	19%	14	14%	4	4%	99	100%
14	3	6%	0	0%	24	48%	9	18%	7	14%	7	14%	50	100%
15	2	8%	2	8%	6	23%	3	12%	9	35%	4	15%	26	100%
16	1	3%	1	3%	7	24%	6	21%	7	24%	7	24%	29	100%
17	50	10%	49	10%	164	33%	84	17%	68	13%	89	18%	504	100%
18	52	8%	77	12%	222	33%	132	20%	89	13%	92	14%	664	100%
19	89	16%	119	22%	188	34%	89	16%	35	6%	33	6%	553	100%
20	31	11%	108	37%	73	25%	36	12%	29	10%	16	5%	293	100%
21	10	8%	21	16%	36	27%	24	18%	25	19%	15	11%	131	100%
22	0	0%	2	5%	14	37%	11	29%	6	16%	5	13%	38	100%
STATE	409	9%	651	14%	1,560	33%	878	18%	625	13%	630	13%	4,753	100%

Note: Percentages may not total 100 percent because of rounding.

FY 2009 Colorado State Juvenile Probation Active Client Risk Levels on June 30, 2009

Risk Levels:	New: w/in tl 30 days supervision date	of n start	Maxir	num	Med	ium	Minir	num	Admini	strative	Comn Corre	•	Sex Off	ender ¹	Inters Transf Another	er to	TOTAL JUVE CLIE	NILE
DISTRICT	Number	%	Number	%	Number	%	Number	%	Number	%	Number	%	Number	%	Number	%	Number	%
1	22	3%	111	17%	229	34%	146	22%	95	14%	2	0%	62	9%	5	1%	672	100%
2	17	2%	148	19%	231	29%	219	28%	95	12%	0	0%	75	10%	0	0%	785	100%
3	0	0%	4	11%	11	30%	13	35%	5	14%	0	0%	0	0%	4	11%	37	100%
4	6	1%	150	21%	244	33%	180	25%	72	10%	1	0%	64	9%	13	2%	730	100%
5	2	2%	13	16%	23	28%	24	29%	15	18%	0	0%	1	1%	4	5%	82	100%
6	2	2%	20	24%	24	29%	18	21%	2	2%	0	0%	9	11%	9	11%	84	100%
7	2	1%	35	25%	38	28%	52	38%	8	6%	0	0%	1	1%	2	1%	138	100%
8	13	2%	101	16%	121	19%	13	2%	350	55%	1	0%	18	3%	14	2%	631	100%
9	0	0%	31	29%	16	15%	44	41%	9	8%	0	0%	8	7%	0	0%	108	100%
10	9	5%	18	10%	56	30%	73	40%	27	15%	0	0%	0	0%	1	1%	184	100%
11	6	4%	16	9%	109	64%	15	9%	7	4%	1	1%	13	8%	3	2%	170	100%
12	2	2%	13	11%	25	22%	56	49%	10	9%	0	0%	6	5%	2	2%	114	100%
13	0	0%	16	15%	26	24%	40	37%	14	13%	0	0%	6	6%	5	5%	107	100%
14	1	1%	20	22%	27	29%	22	24%	11	12%	1	1%	4	4%	6	7%	92	100%
15	0	0%	6	17%	10	29%	11	31%	1	3%	1	3%	4	11%	2	6%	35	100%
16	0	0%	19	28%	18	26%	21	30%	8	12%	0	0%	1	1%	2	3%	69	100%
17	17	2%	107	15%	233	33%	195	27%	111	16%	0	0%	46	6%	7	1%	716	100%
18	73	7%	124	12%	299	28%	367	35%	94	9%	2	0%	62	6%	35	3%	1,056	100%
19	18	3%	76	12%	215	35%	225	36%	48	8%	0	0%	33	5%	7	1%	622	100%
20	3	1%	41	18%	48	21%	75	33%	39	17%	2	1%	20	9%	2	1%	230	100%
21	11	4%	18	7%	61	24%	104	40%	35	14%	1	0%	19	7%	9	3%	258	100%
22	0	0%	9	33%	9	33%	7	26%	2	7%	0	0%	0	0%	0	0%	27	100%
STATE	204	3%	1,096	16%	2,073	30%	1,920	28%	1,058	15%	12	0%	452	7%	132	2%	6,947	100%

¹Sex Offender: A detailed breakout of the risk levels of these offenders can be found in Table 79.

Note: Percentages may not total 100 percents because of rounding

FY 2009 Colorado State Juvenile Probation Active Sex Offender Client Risk Levels on June 30, 2009

			*Ju	venile Se	c Offende	rs (Nor	- SOISP)			
Risk Level:	Sex Of Maxii			fender lium	Sex Off Minin		Sex Off Adminis		TOTAL OFFEN	
DISTRICT	Number	%	Number	%	Number	%	Number	%	Number	%
1	16	26%	46	74%	0	0%	0	0%	62	100%
2	18	24%	32	43%	24	32%	1	1%	75	100%
3	0	0%	0	0%	0	0%	0	0%	0	0%
4	38	59%	24	38%	2	3%	0	0%	64	100%
5	0	0%	1	100%	0	0%	0	0%	1	100%
6	1	11%	5	56%	2	22%	1	11%	9	100%
7	1	0%	0	0%	0	0%	0	0%	1	100%
8	11	61%	5	28%	1	6%	1	6%	18	100%
9	0	0%	6	75%	1	13%	1	13%	8	100%
10	0	0%	0	0%	0	0%	0	0%	0	0%
11	0	0%	12	92%	0	0%	1	8%	13	100%
12	0	0%	1	17%	5	83%	0	0%	6	100%
13	1	17%	0	0%	3	50%	2	33%	6	100%
14	2	50%	2	50%	0	0%	0	0%	4	100%
15	2	50%	2	50%	0	0%	0	0%	4	100%
16	0	0%	1	100%	0	0%	0	0%	1	100%
17	9	20%	21	46%	12	26%	4	9%	46	100%
18	13	21%	43	69%	6	10%	0	0%	62	100%
19	8	24%	19	58%	0	0%	6	18%	33	100%
20	1	5%	6	30%	13	65%	0	0%	20	100%
21	3	16%	15	79%	1	5%	0	0%	19	100%
22	0	0%	0	0%	0	0%	0	0%	0	0%
STATE	124	27%	241	53%	70	15%	17	4%	452	100%

^{*} Juvenile Sex Offenders Non SOISP: This chart does not include Juvenile Sex Offenders who have been placed on Juvenile Intensive Supervision Probation (JISP). Colorado does not currently have an ISP program for juvenile sex offenders.

Note: Percentages may not total 100 percent because of rounding.

Colorado Probation:

Adult Intensive Supervision Probation (AISP)



FY2009 Colorado State Probation Intensive Programs Adult Intensive Supervision Probation (AISP) New Clients by Order Type

	Direct Se	entence	Transfer fro Proba	_	Courtesy Tra other Co Probation	olorado	Interstate Tr Color		Total New	/ Clients
DISTRICT	Number	%	Number	%	Number	%	Number	%	Number	%
1	106	55%	77	40%	9	5%	0	0%	192	100%
2A*	120	43%	126	45%	31	11%	0	0%	277	100%
3	7	41%	9	53%	1	6%	0	0%	17	100%
4	40	40%	54	53%	7	7%	0	0%	101	100%
5	14	61%	9	39%	0	0%	0	0%	23	100%
6	3	50%	3	50%	0	0%	0	0%	6	100%
7	0	0%	3	60%	2	40%	0	0%	5	100%
8	62	41%	81	54%	7	5%	0	0%	150	100%
9	4	40%	5	50%	1	10%	0	0%	10	100%
10	13	27%	32	65%	4	8%	0	0%	49	100%
11	4	36%	7	64%	0	0%	0	0%	11	100%
12	4	50%	4	50%	0	0%	0	0%	8	100%
13	5	15%	29	85%	0	0%	0	0%	34	100%
14	4	57%	2	29%	1	14%	0	0%	7	100%
15	2	100%	0	0%	0	0%	0	0%	2	100%
16	4	40%	5	50%	1	10%	0	0%	10	100%
17	87	53%	57	35%	20	12%	0	0%	164	100%
18	50	23%	153	70%	17	8%	0	0%	220	100%
19	29	28%	62	61%	11	11%	0	0%	102	100%
20	30	44%	33	49%	5	7%	0	0%	68	100%
21	4	10%	32	82%	3	8%	0	0%	39	100%
22	2	67%	0	0%	1	33%	0	0%	3	100%
TOTAL	594	40%	783	52%	121	8%	0	0%	1,498	100%

2A*: Denver Adult Probation.

Note: Percentages may not total 100 percent because of rounding.

Source: Intensive Programs Data Collection Coversheet-ISP submitted by probation districts July 2008-June 2009.

FY 2009
Colorado State Intensive Programs
Adult Intensive Supervision Probation (AISP)
Successful/Unsuccessful Terminations

	SUCCESSFUL	TERMINATIONS	U	NSUCCESSFU	LTERMINATION	s		
TYPE:	Succ	essful	Revo	ked	Absco	nded	TOTAL TER	MINATIONS
DISTRICT	Number	%	Number	%	Number	%	Number	%
1	121	65%	57	31%	7	4%	185	100%
2	112	55%	66	32%	26	13%	204	100%
3	6	50%	4	33%	2	17%	12	100%
4	55	63%	20	23%	13	15%	88	100%
5	6	55%	5	45%	0	0%	11	100%
6	7	88%	1	13%	0	0%	8	100%
7	4	57%	3	43%	0	0%	7	100%
8	81	78%	20	19%	3	3%	104	100%
9	9	82%	0	0%	2	18%	11	100%
10	21	48%	19	43%	4	9%	44	100%
11	8	67%	4	33%	0	0%	12	100%
12	5	100%	0	0%	0	0%	5	100%
13	20	69%	9	31%	0	0%	29	100%
14	5	100%	0	0%	0	0%	5	100%
15	3	100%	0	0%	0	0%	3	100%
16	1	100%	0	0%	0	0%	1	100%
17	103	74%	27	19%	10	7%	140	100%
18	120	69%	41	24%	12	7%	173	100%
19	47	60%	27	35%	4	5%	78	100%
20	46	71%	9	14%	10	15%	65	100%
21	29	88%	2	6%	2	6%	33	100%
22	1	100%	0	0%	0	0%	1	100%
STATE	810	66%	314	26%	95	8%	1,219	100%

Key: Successful Terminations: This category includes those probationers that have terminated from ISP and probation or transition to regular supervision probation.

Unsuccessful Terminations: This column includes AISP probationers who were revoked or absconded. A revocation is defined as a termination from AISP for a technical violation, new misdemeanor, or new felony. A revocation to Community Corrections is NOT included in this section. These offenders are not included on this table as they are still under the supervision and jurisdiction of probation. Absconders refers to probationers who become fugitives and are no longer compliant with probation supervision.

Total Terminations: In this table only, the total terminations include: revocations, absconders and successful terminations from probation supervision. Additional types of AISP discharges are included in Table 82.

Note: Percentages may not total 100 percent because of rounding.

FY2009 Colorado State Probation Intensive Programs Adult Intensive Supervision Probation (AISP) Discharges

Courtesy Transfers¹

District

STATE

	Succe Trans Regu Proba	fer to ular	Succe Comp Progra Ionge Prob	oleted am no er on	Absco	onded	Re-Sente Comm Correc	nunity	Rev	oked	Dep	orted	De	eath	Adminis Clos		Trans Ano Specia Prog	ther alized	Total Dis	scharges	C: Tra
DISTRICT	Number	%	Number	%	Number	%	Number	%	Number	%	#	%	#	%	Number	%	Number	%	Number	%	Numbe
1	114	52%	7	3%	7	3%	32	15%	57	26%	0	0%	1	0%	0	0%	0	0%	218	100%	11
2	91	37%	21	9%	26	11%	32	13%	66	27%	4	2%	2	1%	1	0%	0	0%	243	100%	25
3	5	38%	1	8%	2	15%	1	8%	4	31%	0	0%	0	0%	0	0%	0	0%	13	100%	3
4	53	51%	2	2%	13	13%	12	12%	20	19%	0	0%	2	2%	1	1%	0	0%	103	100%	9
5	6	46%	0	0%	0	0%	2	15%	5	38%	0	0%	0	0%	0	0%	0	0%	13	100%	1
6	7	78%	0	0%	0	0%	1	11%	1	11%	0	0%	0	0%	0	0%	0	0%	9	100%	0
7	4	57%	0	0%	0	0%	0	0%	3	43%	0	0%	0	0%	0	0%	0	0%	7	100%	2
8	78	55%	3	2%	3	2%	36	25%	20	14%	0	0%	2	1%	0	0%	0	0%	142	100%	1
9	9	82%	0	0%	2	18%	0	0%	0	0%	0	0%	0	0%	0	0%	0	0%	11	100%	0
10	18	34%	3	6%	4	8%	8	15%	19	36%	0	0%	1	2%	0	0%	0	0%	53	100%	4
11	7	54%	1	8%	0	0%	0	0%	4	31%	0	0%	1	8%	0	0%	0	0%	13	100%	0
12	5	83%	0	0%	0	0%	1	17%	0	0%	0	0%	0	0%	0	0%	0	0%	6	100%	0
13	20	51%	0	0%	0	0%	9	23%	9	23%	0	0%	0	0%	1	3%	0	0%	39	100%	1
14	4	67%	1	17%	0	0%	1	17%	0	0%	0	0%	0	0%	0	0%	0	0%	6	100%	0
15	1	14%	2	29%	0	0%	4	57%	0	0%	0	0%	0	0%	0	0%	0	0%	7	100%	1
16	1	17%	0	0%	0	0%	4	67%	0	0%	0	0%	0	0%	0	0%	1	17%	6	100%	1
17	99	54%	4	2%	10	5%	41	22%	27	15%	1	1%	1	1%	0	0%	1	1%	184	100%	16
18	119	51%	1	0%	12	5%	60	26%	41	18%	0	0%	0	0%	1	0%	0	0%	234	100%	25
19	46	46%	1	1%	4	4%	19	19%	27	27%	1	1%	0	0%	1	1%	2	2%	101	100%	12
20	44	52%	2	2%	10	12%	19	22%	9	11%	0	0%	0	0%	0	0%	1	1%	85	100%	6
21	25	60%	4	10%	2	5%	8	19%	2	5%	0	0%	0	0%	1	2%	0	0%	42	100%	4
22	1	100%	0	0%	0	0%	0	0%	0	0%	0	0%	0	0%	0	0%	0	0%	1	100%	0
TOTAL	757	49%	53	3%	95	6%	290	19%	314	20%	6	0%	10	1%	6	0%	5	0%	1,536	100%	122

¹Coutesy Transfers: Beginning in FY2008 courtesy transfers were removed from "Total Discharges" because they are accounted for within the existing discharge categories. They are also reported separately to allow for tracking the cases transferred between districts.

Note: Percentages may not total 100 percent because of rounding.

FY2009 Colorado State Probation Intensive Programs Adult Intensive Supervision Probation (AISP) Type of Revocation

	Revoked: N	lew Felony	Revoked: New	/ Misdemeanor	Revoked:	Technical	Total Re	vocations
DISTRICT	Number	%	Number	%	Number	%	Number	%
1	12	21%	3	5%	42	74%	57	100%
2	14	21%	8	12%	44	67%	66	100%
3	1	25%	0	0%	3	75%	4	100%
4	8	40%	2	10%	10	50%	20	100%
5	2	40%	1	20%	2	40%	5	100%
6	0	0%	0	0%	1	100%	1	100%
7	1	33%	1	33%	1	33%	3	100%
8	8	40%	4	20%	8	40%	20	100%
9	0	0%	0	0%	0	0%	0	100%
10	4	21%	1	5%	14	74%	19	100%
11	1	25%	0	0%	3	75%	4	100%
12	0	0%	0	0%	0	0%	0	100%
13	2	22%	3	33%	4	44%	9	100%
14	0	0%	0	0%	0	0%	0	100%
15	0	0%	0	0%	0	0%	0	100%
16	0	0%	0	0%	0	0%	0	100%
17	9	33%	7	26%	11	41%	27	100%
18	9	22%	6	15%	26	63%	41	100%
19	12	44%	8	30%	7	26%	27	100%
20	2	22%	1	11%	6	67%	9	100%
21	0	0%	2	100%	0	0%	2	100%
22	0	0%	0	0%	0	0%	0	100%
TOTAL	85	27%	47	15%	182	58%	314	100%

Key:

TABLE 83

New Felony: Includes revocations for a new felony offense committed while on probation supervision.

New Misdemeanor: Includes revocations for a new misdemeanor offense committed while on probation supervision.

Technical: Includes revocations for technical probation supervision violations (e.g. drug use, failure to report/attend treatment, etc).

Total Revocations: Total includes all felony, misdemeanor, and technical violations resulting in a revocation from probation.

Note: Percentages may not total 100 percent because of rounding.

Source: Intensive Programs Data Collection Coversheet-ISP submitted by probation districts July 2008-June 2009.

Colorado Probation:

Sex Offender Intensive Supervision Probation (SOISP)



FY2009
Colorado State Probation Intensive Programs
Sex Offender Intensive Supervision Probation (SOISP)
New Clients by Order Type

			-	ransfer from Colorado	Interstate 1	Transfers to		
DISTRICT	Direct S	Sentence		n Districts		orado	Total Ne	w Clients
1	101	95%	5	5%	0	0%	106	100%
2	49	92%	4	8%	0	0%	53	100%
3	1	100%	0	0%	0	0%	1	100%
4	80	90%	9	10%	0	0%	89	100%
5	5	71%	2	29%	0	0%	7	100%
6	1	100%	0	0%	0	0%	1	100%
7	0	0%	0	0%	0	0%	0	0%
8	30	91%	3	9%	0	0%	33	100%
9	3	60%	2	40%	0	0%	5	100%
10	13	87%	2	13%	0	0%	15	100%
11	0	0%	0	0%	0	0%	0	0%
12	0	0%	0	0%	0	0%	0	0%
13	4	67%	2	33%	0	0%	6	100%
14	2	100%	0	0%	0	0%	2	100%
15	0	0%	0	0%	0	0%	0	0%
16	1	100%	0	0%	0	0%	1	100%
17	47	85%	8	15%	0	0%	55	100%
18	83	90%	9	10%	0	0%	92	100%
19	10	100%	0	0%	0	0%	10	100%
20	5	83%	1	17%	0	0%	6	100%
21	8	100%	0	0%	0	0%	8	100%
22	2	100%	0	0%	0	0%	2	100%
TOTAL	445	90%	47	10%	0	0%	492	100%

Note: Percentages may not total 100 percent because of rounding.

FY 2009

Colorado State Probation Intensive Programs Sex Offender Intensive Supervision Program (SOISP) Successful/Unsuccessful Terminations

Note: Approximately half of the SOISP probationers are serving indeterminate sentences (minimum of 10 years). Therefore, it is important to consider terminations within the context of the active SOISP caseload. Many more probationers are being successfully supervised on SOISP (1,296) than are terminating unsuccessfully (148) as reflected below in the 6/30/09 active caseload and termination table.

Intensive Some	Sex Offender Intensive Supervision Program (SOISP) Active as of 6/30/09 ¹							
DISTRICT	Number							
1	170							
2A	102							
3	7							
4	243							
5	12							
6	27							
7	0							
8	100							
9	10							
10	72							
11	19							
12	5							
13	21							
14	4							
15	1							
16	1							
17	104							
18 260								
19	60							
20	41							
21	32							
22	5							
STATE	1,296							

TABLE 85

	SUCCESSFUL	TERMINATIONS	UNS	UCCESSFUL	TERMINATIO	NS		
TYPE:	Suc	cessful	Revo	ked	Absco	nded	TOTAL TER	RMINATIONS
DISTRICT	Number	%	Number	%	Number	%	Number	%
1	40	68%	17	29%	2	3%	59	100%
2A	1	6%	16	94%	0	0%	17	100%
3	1	100%	0	0%	0	0%	1	100%
4	31	46%	27	40%	10	15%	68	100%
5	2	67%	1	33%	0	0%	3	100%
6	0	0%	2	100%	0	0%	2	100%
7	0	0%	0	0%	0	0%	0	0%
8	4	33%	7	58%	1	8%	12	100%
9	2	100%	0	0%	0	0%	2	100%
10	7	41%	10	59%	0	0%	17	100%
11	0	0%	1	50%	1	50%	2	100%
12	0	0%	0	0%	0	0%	0	0%
13	0	0%	1	100%	0	0%	1	100%
14	1	100%	0	0%	0	0%	1	100%
15	0	0%	0	0%	0	0%	0	0%
16	2	100%	0	0%	0	0%	2	100%
17	5	31%	10	63%	1	6%	16	100%
18	17	43%	20	50%	3	8%	40	100%
19	5	36%	7	50%	2	14%	14	100%
20	2	33%	3	50%	1	17%	6	100%
21	4	57%	2	29%	1	14%	7	100%
22	0	0%	2	100%	0	0%	2	100%
STATE	124	46%	126	46%	22	8%	272	100%

Key:

Successful Termination: This category includes those probationers that have terminated from SOISP and probation or transition to regular supervision probation. Unsuccessful Terminations: This column includes SOISP probationers who were revoked or absconded. A revocation is defined as a termination from SOISP for a technical violation, new misdemeanor, or new felony.

A revocation to Community Corrections is NOT included in this section. These offenders are not included on this table as they are still under the supervision and jurisdiction of probation.

Absconder refers to probationers who become fugitives and are no longer compliant with probation supervision.

Total Terminations: In this table only, the total terminations include: revocations, absconders and successful terminations from probation supervision. Additional types of SOISP discharges are included in Table 86.

Note: Percentages may not total 100 percent because of rounding.

Source: Intensive Programs Data Collection Coversheet-SOISP submitted by probation districts for July 2008- June 2009.

¹Sex Offender Intensive Supervision Probation: The Non- SOISP sex offender population is included in Regular Adult Probation.

FY2009 Colorado State Probation Intensive Programs Sex Offender Intensive Supervision Probation (SOISP) Discharges

Courtesy
Transfers

Number DISTRICT

3 4

TOTAL

	Trans	ular	Comp Progra Iong	essful: oleted am no er on ation	Absco	nded	Re-Sente Comm	nunity	Revo	oked	Dep	orted	De	eath	Adminis Clos		Transi Anot Specia Prog	her lized	Total Dis	scharges
DISTRICT	Number	%	Number	%	Number	%	Number	%	Number	%	#	%	#	%	Number	%	Number	%	Number	%
1	36	51%	4	6%	2	3%	12	17%	17	24%	0	0%	0	0%	0	0%	0	0%	71	100%
2	1	4%	0	0%	0	0%	0	0%	16	62%	7	27%	1	4%	1	4%	0	0%	26	100%
3	0	0%	1	100%	0	0%	0	0%	0	0%	0	0%	0	0%	0	0%	0	0%	1	100%
4	18	24%	13	17%	10	13%	0	0%	27	36%	4	5%	3	4%	0	0%	0	0%	75	100%
5	2	67%	0	0%	0	0%	0	0%	1	33%	0	0%	0	0%	0	0%	0	0%	3	100%
6	0	0%	0	0%	0	0%	0	0%	2	100%	0	0%	0	0%	0	0%	0	0%	2	100%
7	0	0%	0	0%	0	0%	0	0%	0	0%	0	0%	0	0%	0	0%	0	0%	0	0%
8	2	13%	2	13%	1	7%	2	13%	7	47%	1	7%	0	0%	0	0%	0	0%	15	100%
9	2	67%	0	0%	0	0%	0	0%	0	0%	1	33%	0	0%	0	0%	0	0%	3	100%
10	0	0%	7	39%	0	0%	0	0%	10	56%	0	0%	1	6%	0	0%	0	0%	18	100%
11	0	0%	0	0%	1	33%	0	0%	1	33%	0	0%	1	33%	0	0%	0	0%	3	100%
12	0	0%	0	0%	0	0%	0	0%	0	0%	0	0%	0	0%	0	0%	0	0%	0	0%
13	0	0%	0	0%	0	0%	0	0%	1	100%	0	0%	0	0%	0	0%	0	0%	1	100%
14	1	100%	0	0%	0	0%	0	0%	0	0%	0	0%	0	0%	0	0%	0	0%	1	100%
15	0	0%	0	0%	0	0%	0	0%	0	0%	0	0%	0	0%	0	0%	0	0%	0	0%
16	0	0%	2	100%	0	0%	0	0%	0	0%	0	0%	0	0%	0	0%	0	0%	2	100%
17	1	5%	4	21%	1	5%	1	5%	10	53%	1	5%	1	5%	0	0%	0	0%	19	100%
18	0	0%	17	33%	3	6%	2	4%	20	39%	2	4%	3	6%	3	6%	1	2%	51	100%
19	3	21%	2	14%	2	14%	0	0%	7	50%	0	0%	0	0%	0	0%	0	0%	14	100%
20	2	33%	0	0%	1	17%	0	0%	3	50%	0	0%	0	0%	0	0%	0	0%	6	100%
21	0	0%	4	40%	1	10%	2	20%	2	20%	1	10%	0	0%	0	0%	0	0%	10	100%
22	0	0%	0	0%	0	0%	0	0%	2	100%	0	0%	0	0%	0	0%	0	0%	2	100%
TOTAL	68	21%	56	17%	22	7%	19	6%	126	39%	17	5%	10	3%	4	1%	1	0%	323	100%

¹Coutesy Transfers: Beginning in FY2008 courtesy transfers were removed from "Total Discharges" because they are accounted for within the existing discharge categories. They are also reported separately to allow for tracking the cases transferred between districts.

Note: Percentages may not total 100 percent because of rounding.

Source: Intensive Programs Data Collection Coversheet-SOISP submitted by probation districts July 2008- June 2009.

FY2009
Colorado State Probation Intensive Programs
Sex Offender Intensive Supervision Probation (SOISP)
Type of Revocation

	Revoked: N	lew Felony	Revoked: New M	isdemeanor	Revoked:	Technical	Total Rev	ocations
DISTRICT	Number	%	Number	%	Number	%	Number	%
1	3	18%	1	6%	13	76%	17	100%
2	3	19%	1	6%	12	75%	16	100%
3	0	0%	0	0%	0	0%	0	0%
4	5	19%	2	7%	20	74%	27	100%
5	0	0%	0	0%	1	100%	1	100%
6	0	0%	0	0%	2	100%	2	100%
7	0	0%	0	0%	0	0%	0	0%
8	0	0%	1	14%	6	86%	7	100%
9	0	0%	0	0%	0	0%	0	0%
10	1	10%	0	0%	9	90%	10	100%
11	0	0%	0	0%	1	100%	1	100%
12	0	0%	0	0%	0	0%	0	0%
13	0	0%	0	0%	1	100%	1	100%
14	0	0%	0	0%	0	0%	0	0%
15	0	0%	0	0%	0	0%	0	0%
16	0	0%	0	0%	0	0%	0	0%
17	0	0%	0	0%	10	100%	10	100%
18	1	5%	1	5%	18	90%	20	100%
19	0	0%	0	0%	7	100%	7	100%
20	1	33%	0	0%	2	67%	3	100%
21	1	50%	0	0%	1	50%	2	100%
22	0	0%	0	0%	2	100%	2	100%
TOTAL	15	12%	6	5%	105	83%	126	100%

Key: New Felony: Includes revocations for a new felony offense committed while on probation supervision.

New Misdemeanor: Includes revocations for a new misdemeanor offense committed while on probation supervision.

Technical: Includes revocations for technical probation supervision violations (e.g. drug use, failure to report/attend treatment, etc).

Total Revocations: Total includes all felony, misdemeanor, and technical violations resulting in a revocation from probation.

Note: Percentages may not total 100 percent because of rounding.

Colorado Probation:

Female Offender Program (FOP)



FY2009 Colorado State Probation Intensive Programs Female Offender Program (FOP) New Clients by Order Type

	Direct Se	entence	Transfer fro Proba	_	Courtesy Tra other Co Probation	lorado	Interstate Tr Color		Total Nev	v Clients
DISTRICT	Number	%	Number	%	Number	%	Number	%	Number	%
1	17	49%	13	37%	5	14%	0	0%	35	100%
2	1	10%	6	60%	3	30%	0	0%	10	100%
3	0	0%	0	0%	0	0%	0	0%	0	0%
4	9	39%	14	61%	0	0%	0	0%	23	100%
5	0	0%	0	0%	0	0%	0	0%	0	0%
6	0	0%	0	0%	0	0%	0	0%	0	0%
7	0	0%	0	0%	0	0%	0	0%	0	0%
8	4	44%	4	44%	1	11%	0	0%	9	100%
9	0	0%	0	0%	0	0%	0	0%	0	0%
10	10	48%	10	48%	1	5%	0	0%	21	100%
11	0	0%	0	0%	0	0%	0	0%	0	0%
12	0	0%	0	0%	0	0%	0	0%	0	0%
13	0	0%	0	0%	0	0%	0	0%	0	0%
14	0	0%	0	0%	0	0%	0	0%	0	0%
15	0	0%	0	0%	0	0%	0	0%	0	0%
16	0	0%	0	0%	0	0%	0	0%	0	0%
17	12	50%	8	33%	4	17%	0	0%	24	100%
18	0	0%	13	87%	2	13%	0	0%	15	100%
19	4	20%	15	75%	1	5%	0	0%	20	100%
20	9	75%	2	17%	1	8%	0	0%	12	100%
21	4	24%	13	76%	0	0%	0	0%	17	100%
22	0	0%	0	0%	0	0%	0	0%	0	0%
TOTAL	70	38%	98	53%	18	10%	0	0%	186	100%

Note: Percentages may not total 100 percent because of rounding.

Source: Intensive Programs Data Collection Coversheet-FOP submitted by probation districts July 2008-June 2009.

FY 2009

Colorado State Probation Intensive Programs Female Offender Program (FOP) Successful/Unsuccessful Terminations

	SUCCESSFUL	rerminations	UI	NSUCCESSFUL	TERMINATION	s		
TYPE:	Succe	essful	Revo	ked	Absco	nded	TOTAL TERI	MINATIONS
DISTRICT	Number	%	Number	%	Number	%	Number	%
1	15	60%	9	36%	1	4%	25	100%
2	13	57%	6	26%	4	17%	23	100%
3	0	0%	0	0%	0	0%	0	0%
4	13	81%	3	19%	0	0%	16	100%
5	0	0%	0	0%	0	0%	0	0%
6	0	0%	0	0%	0	0%	0	0%
7	0	0%	0	0%	0	0%	0	0%
8	14	88%	1	6%	1	6%	16	100%
9	0	0%	0	0%	0	0%	0	0%
10	9	64%	2	14%	3	21%	14	100%
11	0	0%	0	0%	0	0%	0	0%
12	0	0%	0	0%	0	0%	0	0%
13	0	0%	0	0%	0	0%	0	0%
14	0	0%	0	0%	0	0%	0	0%
15	0	0%	0	0%	0	0%	0	0%
16	0	0%	0	0%	0	0%	0	0%
17	25	78%	5	16%	2	6%	32	100%
18	11	73%	3	20%	1	7%	15	100%
19	17	63%	9	33%	1	4%	27	100%
20	17	0%	1	100%	0	0%	18	100%
21	13	87%	2	13%	0	0%	15	100%
22	0	0%	0	0%	0	0%	0	0%
STATE	147	73%	41	20%	13	6%	201	100%

Key: Successful Terminations: This category includes those probationers that have terminated from FOP and probation or transition to regular supervision probation.

Unsuccessful Terminations: This column includes FOP probationers who were revoked or absconded. A revocation is defined as a termination from FOP for a technical violation, new misdemeanor, or new felony. A revocation to Community Corrections is NOT included in this section.

These offenders are not included on this table as they are still under the supervision and jurisdiction of probation.

Absconders refers to probationers who become fugitives and are no longer compliant with probation supervision.

Total Terminations: In this table only, the total terminations include: revocations, absconders and successful terminations from probation supervision. Additional types of FOP discharges are included in Table 90.

Note: Percentages may not total 100 percent because of rounding.

Source: Intensive Programs Data Collection Coversheet-FOP submitted by probation districts for July 2008-June 2009.

FY2009 Colorado State Probation Intensive Programs Female Offender Program (FOP) Discharges

	Succe Trans Reg Prob	fer to ular	Succe Comp Progra Ionge Prob	oleted am no er on	Absco	nded	Re-Sente Comm Correc	unity	Revo	oked	Dep	orted	De	ath	Adminis Clos		Transf Anot Specia Prog	her lized	To Disch	
DISTRICT	Number	%	Number	%	Number	%	Number	%	Number	%	#	%	#	%	Number	%	Number	%	Number	%
1	11	34%	4	13%	1	3%	5	16%	9	28%	0	0%	0	0%	0	0%	2	6%	32	100%
2	6	22%	7	26%	4	15%	3	11%	6	22%	0	0%	1	4%	0	0%	0	0%	27	100%
3	0	0%	0	0%	0	0%	0	0%	0	0%	0	0%	0	0%	0	0%	0	0%	0	0%
4	13	62%	0	0%	0	0%	4	19%	3	14%	0	0%	0	0%	0	0%	1	5%	21	100%
5	0	0%	0	0%	0	0%	0	0%	0	0%	0	0%	0	0%	0	0%	0	0%	0	0%
6	0	0%	0	0%	0	0%	0	0%	0	0%	0	0%	0	0%	0	0%	0	0%	0	0%
7	0	0%	0	0%	0	0%	0	0%	0	0%	0	0%	0	0%	0	0%	0	0%	0	0%
8	7	35%	7	35%	1	5%	4	20%	1	5%	0	0%	0	0%	0	0%	0	0%	20	100%
9	0	0%	0	0%	0	0%	0	0%	0	0%	0	0%	0	0%	0	0%	0	0%	0	0%
10	5	25%	4	20%	3	15%	6	30%	2	10%	0	0%	0	0%	0	0%	0	0%	20	100%
11	0	0%	0	0%	0	0%	0	0%	0	0%	0	0%	0	0%	0	0%	0	0%	0	0%
12	0	0%	0	0%	0	0%	0	0%	0	0%	0	0%	0	0%	0	0%	0	0%	0	0%
13	0	0%	0	0%	0	0%	0	0%	0	0%	0	0%	0	0%	0	0%	0	0%	0	0%
14	0	0%	0	0%	0	0%	0	0%	0	0%	0	0%	0	0%	0	0%	0	0%	0	0%
15	0	0%	0	0%	0	0%	0	0%	0	0%	0	0%	0	0%	0	0%	0	0%	0	0%
16	0	0%	0	0%	0	0%	0	0%	0	0%	0	0%	0	0%	0	0%	0	0%	0	0%
17	22	52%	3	7%	2	5%	10	24%	5	12%	0	0%	0	0%	0	0%	0	0%	42	100%
18	8	47%	3	18%	1	6%	2	12%	3	18%	0	0%	0	0%	0	0%	0	0%	17	100%
19	16	48%	1	3%	1	3%	6	18%	9	27%	0	0%	0	0%	0	0%	0	0%	33	100%
20	16	80%	1	5%	0	0%	1	5%	1	5%	0	0%	0	0%	0	0%	1	5%	20	100%
21	12	71%	1	6%	0	0%	2	12%	2	12%	0	0%	0	0%	0	0%	0	0%	17	100%
22	0	0%	0	0%	0	0%	0	0%	0	0%	0	0%	0	0%	0	0%	0	0%	0	0%
TOTAL	116	47%	31	12%	13	5%	43	17%	41	16%	0	0%	1	0%	0	0%	4	2%	249	100%

%	7	1
%		2
1	0	3
%	1	4
1	0	5
	0	6 7
	0	
%	0	8
1	0	9
%	0	10
	0	11
1	0	12
	0	13
	0	14
1	0	15
	0 3 2 2 1 0	16
%	3	17
%	2	18
%	2	19
%	1	20
%		21
	0	22
%	18	TOTAL

Courtesy
Transfers¹
DISTRICT

¹Coutesy Transfers: Beginning in FY2008 courtesy transfers were removed from "Total Discharges" because they are accounted for within the existing discharge categories. They are also reported separately to allow for tracking the cases transferred between districts.

Note: Percentages may not total 100 percent because of rounding.

Colorado State Probation Intensive Programs Female Offender Program (FOP) Type of Revocation

DISTRICT	Revoked: N	Revoked: New Felony		Misdemeanor	Revoked:	Technical	Total Rev	ocations
DISTRICT	Number	%	Number	%	Number	%	Number	%
1	1	11%	2	22%	6	67%	9	100%
2	1	17%	1	17%	4	67%	6	100%
3	0	0%	0	0%	0	0%	0	0%
4	1	33%	0	0%	2	67%	3	100%
5	0	0%	0	0%	0	0%	0	0%
6	0	0%	0	0%	0	0%	0	0%
7	0	0%	0	0%	0	0%	0	0%
8	0	0%	0	0%	1	100%	1	100%
9	0	0%	0	0%	0	0%	0	0%
10	0	0%	1	50%	1	50%	2	100%
11	0	0%	0	0%	0	0%	0	0%
12	0	0%	0	0%	0	0%	0	0%
13	0	0%	0	0%	0	0%	0	0%
14	0	0%	0	0%	0	0%	0	0%
15	0	0%	0	0%	0	0%	0	0%
16	0	0%	0	0%	0	0%	0	0%
17	0	0%	0	0%	5	100%	5	100%
18	1	0%	2	0%	0	0%	3	100%
19	2	22%	0	0%	7	78%	9	100%
20	0	0%	0	0%	1	100%	1	100%
21	2	100%	0	0%	0	0%	2	100%
22	0	0%	0	0%	0	0%	0	0%
TOTAL	8	20%	6	15%	27	66%	41	100%

Key: New Felony: Includes revocations for a new felony offense committed while on probation supervision.

New Misdemeanor: Includes revocations for a new misdemeanor offense committed while on probation supervision.

Technical: Includes revocations for technical probation supervision violations (e.g. drug use, failure to report/attend treatment, etc).

Total Revocations: Total includes all felony, misdemeanor, and technical violations resulting in a revocation from probation.

Note: Percentages may not total 100 percent because of rounding.

Source: Intensive Programs Data Collection Coversheet-FOP submitted by probation districts July 2008- June 2009.

Colorado Probation:

Juvenile Intensive Supervision Probation (JISP)



Table 92

FY2009
Colorado State Probation Intensive Programs
Juvenile Intensive Supervision Probation (JISP)
New Clients by Order Type

			Transfer fro	m Regular			Interstate T	ransfer to		
	Direct Se	entence	Probation		Change o	of Venue	Color	ado	Total New Clients	
DISTRICT	Number	%	Number	%	Number	%	Number	%	Number	%
1	33	47%	31	44%	6	9%	0	0%	70	100%
2	64	66%	29	30%	4	4%	0	0%	97	100%
3	1	25%	3	75%	0	0%	0	0%	4	100%
4	7	44%	9	56%	0	0%	0	0%	16	100%
5	0	0%	0	0%	0	0%	0	0%	0	0%
6	3	38%	5	63%	0	0%	0	0%	8	100%
7	0	0%	0	0%	0	0%	0	0%	0	100%
8	8	28%	19	66%	2	7%	0	0%	29	100%
9	3	50%	3	50%	0	0%	0	0%	6	100%
10	10	30%	23	70%	0	0%	0	0%	33	100%
11	1	50%	1	50%	0	0%	0	0%	2	100%
12	2	40%	3	60%	0	0%	0	0%	5	100%
13	4	36%	7	64%	0	0%	0	0%	11	100%
14	0	0%	2	100%	0	0%	0	0%	2	100%
15	0	0%	1	50%	1	50%	0	0%	2	100%
16	5	45%	5	45%	1	9%	0	0%	11	100%
17	13	20%	43	65%	10	15%	0	0%	66	100%
18	29	31%	61	65%	4	4%	0	0%	94	100%
19	2	18%	9	82%	0	0%	0	0%	11	100%
20	3	27%	8	73%	0	0%	0	0%	11	100%
21	4	15%	21	81%	1	4%	0	0%	26	100%
22	6	75%	2	25%	0	0%	0	0%	8	100%
TOTAL	198	39%	285	56%	29	6%	0	0%	512	100%

Note: Percentages may not total 100 percent because of rounding.

Source: Intensive Programs Data Collection Coversheet-JISP submitted by probation districts July 2008-June 2009.

FY 2009
Colorado State Probation Intensive Programs
Juvenile Intensive Supervision Probation (JISP)
Successful/Unsuccessful Terminations

	SUCCESSFUL 1	TERMINATIONS	·	JNSUCCESSFU	L TERMINATIONS				
TYPE:	Successful		Revo	ked	Absco	nded	TOTAL TERMINATIONS		
DISTRICT	Number	%	Number %		Number	%	Number	%	
1	17	35%	27	56%	4	8%	48	100%	
2	51	47%	42	39%	15	14%	108	100%	
3	5	63%	3	38%	0	0%	8	100%	
4	12	39%	19	61%	0	0%	31	100%	
5	3	43%	4	57%	0	0%	7	100%	
6	3	27%	8	73%	0	0%	11	100%	
7	1	100%	0	0%	0	0%	1	100%	
8	14	50%	14	50%	0	0%	28	100%	
9	3	43%	3	43%	1	14%	7	100%	
10	10	31%	20	63%	2	6%	32	100%	
11	0	0%	0	0%	0	0%	0	0%	
12	7	78%	2	22%	0	0%	9	100%	
13	3	38%	5	63%	0	0%	8	100%	
14	0	0%	1	100%	0	0%	1	100%	
15	0	0%	0	0%	0	0%	0	0%	
16	2	29%	4	57%	1	14%	7	100%	
17	53	62%	32	37%	1	1%	86	100%	
18	32	36%	55	61%	3	3%	90	100%	
19	8	47%	8	47%	1	6%	17	100%	
20	10	77%	3	23%	0	0%	13	100%	
21	8	29%	16	57%	4	14%	28	100%	
22	3	75%	1	25%	0	0%	4	100%	
STATE	245	45%	267	49%	32	6%	544	100%	

Key: Successful Terminations: This category includes those probationers that have terminated from JISP and probation or transition to regular supervision probation.

Unsuccessful Terminations: This column includes JISP probationers who were revoked or absconded. A revocation is defined as a termination from JISP for a technical violation, new misdemeanor, or new felony.

Absconded refers to probationers who become fugitives and are no longer compliant with probation services.

Total Terminations: In this table only, the total terminations include: revocations, absconders and successful terminations from probation supervision. Additional types of JISP discharges are included in Table 94.

Note: Percentages may not total 100 percent because of rounding.

Source: Intensive Programs Data Collection Coversheet-JISP submitted by probation districts for July 2008-June 2009.

FY2009 Colorado State Probation Intensive Programs Juvenile Intensive Supervision Probation (JISP) Discharges

	Succe Trans Reg Prob	fer to ular	Succe Comp Progr Iong Prob	oleted am no er on	Absco	onded	to Con	ntenced nmunity ctions	Revo	oked	Dep	orted	De	eath	Adminis Clos		Transf Anot Specia Prog	her Ilized	Total Dis	scharges
DISTRICT	Number	%	Number	%	Number	%	#	%	Number	%	#	%	#	%	Number	%	Number	%	Number	%
1	12	24%	5	10%	4	8%	0	0%	27	55%	0	0%	0	0%	1	2%	0	0%	49	100%
2	43	38%	8	7%	15	13%	0	0%	42	37%	0	0%	0	0%	0	0%	5	4%	113	100%
3	2	25%	3	38%	0	0%	0	0%	3	38%	0	0%	0	0%	0	0%	0	0%	8	100%
4	9	28%	3	9%	0	0%	0	0%	19	59%	0	0%	0	0%	0	0%	1	3%	32	100%
5	3	43%	0	0%	0	0%	0	0%	4	57%	0	0%	0	0%	0	0%	0	0%	7	100%
6	1	9%	2	18%	0	0%	0	0%	8	73%	0	0%	0	0%	0	0%	0	0%	11	100%
7	0	0%	1	100%	0	0%	0	0%	0	0%	0	0%	0	0%	0	0%	0	0%	1	100%
8	9	32%	5	18%	0	0%	0	0%	14	50%	0	0%	0	0%	0	0%	0	0%	28	100%
9	2	29%	1	14%	1	14%	0	0%	3	43%	0	0%	0	0%	0	0%	0	0%	7	100%
10	2	6%	8	24%	2	6%	1	3%	20	61%	0	0%	0	0%	0	0%	0	0%	33	100%
11	0	0%	0	0%	0	0%	0	0%	0	0%	0	0%	0	0%	0	0%	0	0%	0	0%
12	6	67%	1	11%	0	0%	0	0%	2	22%	0	0%	0	0%	0	0%	0	0%	9	100%
13	2	25%	1	13%	0	0%	0	0%	5	63%	0	0%	0	0%	0	0%	0	0%	8	100%
14	0	0%	0	0%	0	0%	0	0%	1	100%	0	0%	0	0%	0	0%	0	0%	1	100%
15	0	0%	0	0%	0	0%	0	0%	0	0%	0	0%	0	0%	0	0%	0	0%	0	0%
16	1	14%	1	14%	1	14%	0	0%	4	57%	0	0%	0	0%	0	0%	0	0%	7	100%
17	50	58%	3	3%	1	1%	0	0%	32	37%	0	0%	0	0%	0	0%	0	0%	86	100%
18	23	25%	9	10%	3	3%	0	0%	55	60%	0	0%	0	0%	2	2%	0	0%	92	100%
19	7	41%	1	6%	1	6%	0	0%	8	47%	0	0%	0	0%	0	0%	0	0%	17	100%
20	0	0%	10	77%	0	0%	0	0%	3	23%	0	0%	0	0%	0	0%	0	0%	13	100%
21	7	24%	1	3%	4	14%	0	0%	16	55%	0	0%	1	3%	0	0%	0	0%	29	100%
22	1	25%	2	50%	0	0%	0	0%	1	25%	0	0%	0	0%	0	0%	0	0%	4	100%
TOTAL	180	32%	65	12%	32	6%	1	0%	267	48%	0	0%	1	0%	3	1%	6	1%	555	100%

		iges of
_	Ve	nue ¹
	Number	DISTRICT
	15	1
	25	2
	0	3
	0	4
	0	5
	0	6
	0	7
	0	8
	0	9
	0	10
	0	11
	1	12
	1	13
	0	14
	1	15
	1	16
	17	17
	11	18
	0	19
	0	20
	1	21
	0	22
	73	TOTAL

¹Changes of Venue: Beginning in FY2008 changes of venue were removed from "Total Discharges" because they are accounted for within the existing closure categories. They are also reported separately to allow for tracking the changes of venue between courts and probation.

Note: Percentages may not total 100 percent because of rounding.

FY2009
Colorado State Probation Intensive Programs
Juvenile Intensive Supervision Probation (JISP)
Type of Revocation

	Revoked: N	lew Felony	Revoked: New	Misdemeanor	Revoked:	Technical	Total Rev	ocations
DISTRICT	Number	%	Number	%	Number	%	Number	%
1	5	19%	2	7%	20	74%	27	100%
2	6	14%	4	10%	32	76%	42	100%
3	0	0%	2	67%	1	33%	3	100%
4	8	42%	2	11%	9	47%	19	100%
5	2	50%	0	0%	2	50%	4	100%
6	1	13%	1	13%	6	75%	8	100%
7	0	0%	0	0%	0	0%	0	100%
8	4	29%	3	21%	7	50%	14	100%
9	0	0%	0	0%	3	100%	3	100%
10	5	25%	1	5%	14	70%	20	100%
11	0	0%	0	0%	0	0%	0	0%
12	0	0%	0	0%	2	100%	2	100%
13	1	20%	0	0%	4	80%	5	100%
14	0	0%	0	0%	1	100%	1	100%
15	0	0%	0	0%	0	0%	0	0%
16	0	0%	0	0%	4	100%	4	100%
17	6	19%	8	25%	18	56%	32	100%
18	10	18%	9	16%	36	65%	55	100%
19	1	13%	2	25%	5	63%	8	100%
20	0	0%	0	0%	3	100%	3	100%
21	4	25%	7	44%	5	31%	16	100%
22	0	0%	0	0%	1	100%	1	100%
TOTAL	53	20%	41	15%	173	65%	267	100%

Key: New Felony: Includes revocations for a new felony offense committed while on probation supervision.

New Misdemeanor: Includes revocations for a new misdemeanor offense committed while on probation supervision.

Technical: Includes revocations for technical probation supervision violations (e.g. drug use, failure to report/attend treatment, etc).

Total Revocations: Total includes all felony, misdemeanor, and technical violations resulting in a revocation from probation.

Note: Percentages may not total 100 percent because of rounding.

Source: Intensive Programs Data Collection Coversheet-JISP submitted by probation districts July 2008-June 2009.

Colorado Probation:

Intensive Programs Summary



FY2009 Colorado State Probation Intensive Programs Active Clients Summary on June 30, 2009

DISTRICT	Adult Intensive Supervision Probation - (AISP)		Sex Offender Intensive Supervision Probation (SOISP) ¹		Female Offender Program (FOP)		Supervisio	Intensive n Probation SP) ²	TOTAL CLIE	
1	170	39%	170	39%	42	10%	54	12%	436	100%
$2A^3$	336	70%	102	21%	39	8%	0	0%	477	100%
$2J^4$	0	0%	0	0%	0	0%	75	100%	75	100%
3	21	57%	7	19%	0	0%	9	24%	37	100%
4	158	35%	243	54%	31	7%	15	3%	447	100%
5	25	64%	12	31%	0	0%	2	5%	39	100%
6	6	15%	27	69%	0	0%	6	15%	39	100%
7	10	83%	0	0%	0	0%	2	17%	12	100%
8	160	52%	100	32%	14	5%	34	11%	308	100%
9	16	50%	10	31%	0	0%	6	19%	32	100%
10	53	28%	72	38%	30	16%	34	18%	189	100%
11	9	28%	19	59%	0	0%	4	13%	32	100%
12	9	60%	5	33%	0	0%	1	7%	15	100%
13	27	48%	21	38%	0	0%	8	14%	56	100%
14	8	53%	4	27%	0	0%	3	20%	15	100%
15	6	67%	1	11%	0	0%	2	22%	9	100%
16	12	44%	1	4%	0	0%	14	52%	27	100%
17	143	46%	104	34%	12	4%	49	16%	308	100%
18	149	29%	260	51%	35	7%	63	12%	507	100%
19	98	51%	60	31%	21	11%	14	7%	193	100%
20	56	41%	41	30%	21	15%	18	13%	136	100%
21	35	33%	32	30%	20	19%	19	18%	106	100%
22	5	28%	5	28%	0	0%	8	44%	18	100%
TOTAL	1,512	43%	1,296	37%	265	8%	440	13%	3,513	100%

¹Sex Offender Intensive Supervision Probation: The Non-SOISP sex offender population is included in the Regular Adult Probation Tables.

²Juvenile Intensive Supervision Probation: This number may include sex offenders that have been sentenced to JISP.

³2A: Denver Adult Probation. This is the only district with just adult offenders, all other districts include both adult and juvenile.

⁴2J: Denver Juvenile Probation. This is the only district with just juvenile offenders, all other districts include both adult and juvenile. Note: Percentages may not total 100 percent because of rounding.

Colorado Probation:

Victim Services



Colorado Probation Summary of Victims Services FY 2004 to FY 2009

	FY2004	FY2005	FY2006	FY2007	FY2008	FY2009
VICTIM SERVICES ²		11200	11200		11200	1 1200
Initial Notifications Sent	10,934	12,077	13,936	14,949	16,988	16,183
Notification Requests Returned	2,635	2,363	2,165	2,512	3,066	3,224
Percent of Victims Requesting Notification	24%	20%	16%	17%	18%	20%
VICTIM NOTIFICATION OF CRITICAL PROBATION EVENTS ³						
Date of Probation Termination	1,936	1,914	1,807	1,741	2,209	2,251
Early Termination Requests	439	300	316	315	318	451
Probation Revocation Hearing/Disposition	3,434	3,392	3,710	4,040	4,532	4,738
Modification of Probation Sentence/Supervision	467	307	309	480	678	680
Change of Venue/Transfer of Jurisdiction	441	429	331	481	509	430
Abscond/Warrant	1,379	1,494	1,385	1,355	1,565	1,812
Death of a Probationer	25	36	21	28	15	34
TOTAL NOTIFICATIONS	8,121	14,307	7,879	8,440	9,826	10,396

¹Summary of Colorado Probation Victim Services: Effective in FY2008 the information included in this chart reflects only activities that are statutorily required. In previous years additional courtesy notification events were reported; these were "Change of Probation Officer and Supervision Location" and "Hearing Other than Revocation". Prior to FY07 the VRA stated that probation had to notify victims of domestic violence of "any violation of probation". In the 2006 legislative session this requirement was repealed and the following provision for notification: "concerning domestic violence cases, any conduct by the defendant that results in an increase in supervision level by the probation department" was added. This new provision replaced the old legislation and became effective in FY07 and is now reported in "Modification of Probation Sentence/Supervision".

²VICTIM SERVICES: These notifications are done by state probation and private probation providers.

³VICTIM NOTIFICATION OF CRITICAL PROBATION EVENTS: These numbers include all of the statutorily (24-4.1-303 (13.5) (a) C.R.S) required notifications of the critical stages of probation supervision. These notifications are done by state probation and private probation providers.

Colorado Probation:

Alcohol/Drug Driving Safety Program (ADDS)



FY 2009 Colorado State Probation- ADDS New State DUI/DWAI Monitored Clients

	Monitoring Sentence (Alcohol Evaluation completed pre- sentence)		Monitoring Sentence (Alcohol Evaluation completed post- sentence)		Monitoring Sentence Revoked and Reinstated		Monitoring Sent		TOTAL Monitoring		
DISTRICT	Number	%	Number	%	Number	%	Number	%	Number	%	
1	85	11%	658	85%	29	4%	0	0%	772	100%	
2*	0	0%	0	0%	0	0%	0	0%	0	0%	
3	55	55%	9	9%	1	1%	35	35%	100	100%	
4	2,051	63%	237	7%	33	1%	913	28%	3,234	100%	
5	160	21%	587	76%	23	3%	4	1%	774	100%	
6	139	33%	264	62%	0	0%	23	5%	426	100%	
7	270	39%	400	58%	13	2%	12	2%	695	100%	
8	0	0%	0	0%	3	100%	0	0%	3	100%	
9	219	26%	616	72%	10	1%	9	1%	854	100%	
10	0	0%	0	0%	4	100%	0	0%	4	100%	
11	0	0%	0	0%	2	100%	0	0%	2	100%	
12	2	20%	6	60%	0	0%	2	20%	10	100%	
13	338	81%	11	3%	8	2%	59	14%	416	100%	
14	337	69%	129	26%	22	4%	3	1%	491	100%	
15	17	9%	126	68%	0	0%	43	23%	186	100%	
16	91	81%	0	0%	0	0%	22	19%	113	100%	
17	0	0%	0	0%	2	100%	0	0%	2	100%	
18	0	0%	1	7%	14	93%	0	0%	15	100%	
19	225	18%	981	77%	72	6%	0	0%	1,278	100%	
20	0	0%	2	67%	1	33%	0	0%	3	100%	
21	178	36%	321	64%	0	0%	0	0%	499	100%	
22	2	40%	2	40%	1	20%	0	0%	5	100%	
STATE	4,169	42%	4,350	44%	238	2%	1,125	11%	9,882	100%	

Note: Percentages may not total 100 percent because of rounding.

^{*} Denver District Court. DUI/DWAI cases are filed in Denver County Court, which is not part of the State Court data system.

FY 2009 Colorado State Probation- ADDS New State DUI/DWAI Monitored Clients by Gender

TYPE:	Fem	ale	Ма	le	Unkno	own	TOTAL NEW	TOTAL NEW CLIENTS		
DISTRICT	Number	%	Number	%	Number %		Number	%		
1	219	28%	553	72%	0	0%	772	100%		
2*	0	0%	0	0%	0	0%	0	0%		
3	30	30%	70	70%	0	0%	100	100%		
4	953	29%	2,281	71%	0	0%	3,234	100%		
5	139	18%	635	82%	0	0%	774	100%		
6	93	22%	331	78%	2	0%	426	100%		
7	154	22%	541	78%	0	0%	695	100%		
8	0	0%	3	100%	0	0%	3	100%		
9	129	15%	721	84%	4	0%	854	100%		
10	1	25%	3	75%	0	0%	4	100%		
11	0	0%	2	100%	0	0%	2	100%		
12	2	20%	8	80%	0	0%	10	100%		
13	88	21%	328	79%	0	0%	416	100%		
14	108	22%	383	78%	0	0%	491	100%		
15	43	23%	143	77%	0	0%	186	100%		
16	25	22%	88	78%	0	0%	113	100%		
17	0	0%	2	100%	0	0%	2	100%		
18	3	20%	12	80%	0	0%	15	100%		
19	293	23%	985	77%	0	0%	1,278	100%		
20	1	33%	2	67%	0	0%	3	100%		
21	132	26%	367	74%	0	0%	499	100%		
22	1	20%	4	80%	0	0%	5	100%		
STATE	2,414	24%	7,462	76%	6	0%	9,882	100%		

Note: Percentages may not total 100 percent because of rounding.

*Denver District Court. DUI/DWAI cases are filed in Denver County Court, which is not part of the State Court data system.

FY 2009 Colorado State Probation New State DUI/DWAI Monitored Clients by Ethnic Group

													TOTAL	. NEW
TYPE:	Cauca	Caucasian African American		Asian Hispanic			anic	Native A	merican	Oth	er	CLIENTS		
DISTRICT	Number	%	Number	%	Number	%	Number	%	Number	%	Number	%	Number	%
1	657	85%	15	2%	8	1%	89	12%	2	0%	1	0%	772	100%
2*	0	0%	0	0%	0	0%	0	0%	0	0%	0	0%	0	0%
3	81	81%	0	0%	0	0%	17	17%	2	2%	0	0%	100	100%
4	2,314	72%	337	10%	41	1%	501	15%	19	1%	22	1%	3,234	100%
5	628	81%	7	1%	5	1%	133	17%	0	0%	1	0%	774	100%
6	338	79%	2	0%	2	0%	35	8%	47	11%	2	0%	426	100%
7	583	84%	8	1%	1	0%	98	14%	2	0%	3	0%	695	100%
8	3	100%	0	0%	0	0%	0	0%	0	0%	0	0%	3	100%
9	802	94%	3	0%	1	0%	42	5%	4	0%	2	0%	854	100%
10	2	50%	0	0%	0	0%	2	50%	0	0%	0	0%	4	100%
11	2	100%	0	0%	0	0%	0	0%	0	0%	0	0%	2	100%
12	7	70%	0	0%	0	0%	3	30%	0	0%	0	0%	10	100%
13	353	85%	12	3%	0	0%	49	12%	2	0%	0	0%	416	100%
14	454	92%	3	1%	1	0%	26	5%	3	1%	4	1%	491	100%
15	156	84%	5	3%	0	0%	24	13%	1	1%	0	0%	186	100%
16	103	91%	1	1%	0	0%	9	8%	0	0%	0	0%	113	100%
17	1	50%	0	0%	0	0%	1	50%	0	0%	0	0%	2	100%
18	10	67%	2	13%	0	0%	2	13%	1	7%	0	0%	15	100%
19	786	62%	22	2%	5	0%	459	36%	4	0%	2	0%	1,278	100%
20	3	100%	0	0%	0	0%	0	0%	0	0%	0	0%	3	100%
21	435	87%	9	2%	1	0%	49	10%	3	1%	2	0%	499	100%
22	5	100%	0	0%	0	0%	0	0%	0	0%	0	0%	5	100%
STATE	7,723	78%	426	4%	65	1%	1,539	16%	90	1%	39	0%	9,882	100%

Note: Percentages may not total 100 percent because of rounding.

*Denver District Court. DUI/DWAI cases are filed in Denver County Court which is not a part of the State Court data system.

FY 2009 Colorado State Probation New State DUI/DWAI Monitored Clients by Age

															TOTAL	NEW
TYPE:	0-17 Y	ears	18-20 \	ears/	21-24	ears/	25-32	Years	33-39 \	Years	40 and	above	Unkn	own	CLIE	NTS
DISTRICT	Number	%	Number	%	Number	%	Number	%	Number	%	Number	%	Number	%	Number	%
1	9	1%	73	9%	149	19%	187	24%	113	15%	241	31%	0	0%	772	100%
2*	0	0%	0	0%	0	0%	0	0%	0	0%	0	0%	0	0%	0	0%
3	1	1%	9	9%	16	16%	28	28%	12	12%	34	34%	0	0%	100	100%
4	41	1%	316	10%	702	22%	925	29%	400	12%	850	26%	0	0%	3,234	100%
5	11	1%	78	10%	156	20%	237	31%	108	14%	184	24%	0	0%	774	100%
6	1	0%	36	8%	88	21%	122	29%	52	12%	127	30%	0	0%	426	100%
7	15	2%	61	9%	129	19%	196	28%	87	13%	207	30%	0	0%	695	100%
8	0	0%	0	0%	0	0%	1	33%	1	33%	1	33%	0	0%	3	100%
9	3	0%	57	7%	179	21%	266	31%	154	18%	195	23%	0	0%	854	100%
10	0	0%	0	0%	1	25%	0	0%	2	50%	1	25%	0	0%	4	100%
11	0	0%	0	0%	0	0%	1	50%	1	50%	0	0%	0	0%	2	100%
12	0	0%	0	0%	3	30%	2	20%	3	30%	2	20%	0	0%	10	100%
13	5	1%	57	14%	78	19%	94	23%	64	15%	118	28%	0	0%	416	100%
14	10	2%	34	7%	87	18%	141	29%	71	14%	147	30%	1	0%	491	100%
15	14	8%	32	17%	39	21%	35	19%	17	9%	49	26%	0	0%	186	100%
16	4	4%	16	14%	22	19%	23	20%	12	11%	36	32%	0	0%	113	100%
17	0	0%	0	0%	0	0%	2	100%	0	0%	0	0%	0	0%	2	100%
18	0	0%	0	0%	0	0%	5	33%	3	20%	7	47%	0	0%	15	100%
19	9	1%	151	12%	264	21%	384	30%	175	14%	295	23%	0	0%	1,278	100%
20	0	0%	0	0%	1	33%	0	0%	0	0%	2	67%	0	0%	3	100%
21	6	1%	55	11%	106	21%	148	30%	58	12%	125	25%	1	0%	499	100%
22	0	0%	0	0%	0	0%	3	60%	0	0%	2	40%	0	0%	5	100%
STATE	129	1%	975	10%	2,020	20%	2,800	28%	1,333	13%	2,623	27%	2	0%	9,882	100%

Note: Percentages may not total 100 percent because of rounding.

*Denver District Court. DUI/DWAI cases are filed in Denver County Court, which is not part of the State Court data system.

FY 2009 Colorado State Probation State DUI/DWAI Monitored Clients Successful/Unsuccessful Terminations

	SUCCESSFUL	TERMINATIONS	(JNSUCCESSFUL	. TERMINATIONS				
TYPE:	Succe	essful	Revoc	ation	Absco	nded	TOTAL TERMINATIONS		
DISTRICT	Number	%	Number	%	Number	%	Number	%	
1	1,169	88%	45	3%	116	9%	1,330	100%	
2*	0	0%	0	0%	0	0%	0	0%	
3	62	91%	2	3%	4	6%	68	100%	
4	1,763	65%	940	35%	2	0%	2,705	100%	
5	715	89%	16	2%	68	9%	799	100%	
6	323	69%	53	11%	94	20%	470	100%	
7	609	83%	9	1%	114	16%	732	100%	
8	979	77%	100	8%	197	15%	1,276	100%	
9	436	69%	13	2%	180	29%	629	100%	
10	207	52%	72	18%	120	30%	399	100%	
11	12	75%	2	13%	2	13%	16	100%	
12	36	72%	6	12%	8	16%	50	100%	
13	260	67%	74	19%	55	14%	389	100%	
14	335	83%	7	2%	64	16%	406	100%	
15	84	90%	0	0%	9	10%	93	100%	
16	85	83%	0	0%	17	17%	102	100%	
17	1,350	80%	91	5%	251	15%	1,692	100%	
18	4	57%	3	43%	0	0%	7	100%	
19	975	80%	114	9%	133	11%	1,222	100%	
20	30	71%	2	5%	10	24%	42	100%	
21	297	98%	0	0%	7	2%	304	100%	
22	4	80%	0	0%	1	20%	5	100%	
STATE	9,735	76%	1,549	12%	1,452	11%	12,736	100%	

Key: Successful Terminations: This number includes the state successful terminations.

Unsuccessful Terminations: This column includes revocations and absconsions. A revocation is defined as a termination from monitoring for a technical violation, new misdemeanor, or new felony. Absconsion refers to probationers who become fugitives and are no longer compliant with monitoring.

Total Terminations: In this table only, the total terminations include: revocations, absconsions and successful terminations from probation supervision. Additional types of monitoring closures are included in Table 103.

Note: Percentages may not total 100 percent because of rounding.

*Denver District Court. DUI/DWAI cases are filed in Denver County Court, which is not part of the State Court data system.

FY 2009 Colorado State Probation State DUI/DWAI Monitored Closure Types

TYPE:	Succe	ssful	Revoc	Revocation		nded	Deported		Death		Adminis Clos		TOT CLOSI	
DISTRICT	Number	%	Number	%	Number	%	Number	%	Number	%	Number	%	Number	%
1	1,169	87%	45	3%	116	9%	0	0%	5	0%	3	0%	1,338	100%
2*	0	0%	0	0%	0	0%	0	0%	0	0%	0	0%	0	0%
3	62	91%	2	3%	4	6%	0	0%	0	0%	0	0%	68	100%
4	1,763	65%	940	34%	2	0%	2	0%	11	0%	9	0%	2,727	100%
5	715	89%	16	2%	68	8%	2	0%	3	0%	1	0%	805	100%
6	323	66%	53	11%	94	19%	9	2%	3	1%	5	1%	487	100%
7	609	78%	9	1%	114	15%	11	1%	6	1%	33	4%	782	100%
8	979	76%	100	8%	197	15%	0	0%	3	0%	3	0%	1,282	100%
9	436	69%	13	2%	180	28%	1	0%	1	0%	3	0%	634	100%
10	207	52%	72	18%	120	30%	0	0%	0	0%	1	0%	400	100%
11	12	75%	2	13%	2	13%	0	0%	0	0%	0	0%	16	100%
12	36	55%	6	9%	8	12%	0	0%	2	3%	14	21%	66	100%
13	260	66%	74	19%	55	14%	0	0%	2	1%	1	0%	392	100%
14	335	73%	7	2%	64	14%	5	1%	3	1%	42	9%	456	100%
15	84	89%	0	0%	9	10%	1	1%	0	0%	0	0%	94	100%
16	85	83%	0	0%	17	17%	0	0%	0	0%	1	1%	103	100%
17	1,350	80%	91	5%	251	15%	0	0%	6	0%	0	0%	1,698	100%
18	4	50%	3	38%	0	0%	1	13%	0	0%	0	0%	8	100%
19	975	79%	114	9%	133	11%	4	0%	6	0%	5	0%	1,237	100%
20	30	70%	2	5%	10	23%	1	2%	0	0%	0	0%	43	100%
21	297	98%	0	0%	7	2%	0	0%	0	0%	0	0%	304	100%
22	4	80%	0	0%	1	20%	0	0%	0	0%	0	0%	5	100%
STATE	9,735	75%	1,549	12%	1,452	11%	37	0%	51	0%	121	1%	12,945	100%

Note: Percentages may not total 100 percent because of rounding.

*Denver District Court. DUI/DWAI cases are filed in Denver County Court, which is not part of the State Court data system.

FY 2009
Colorado State Adult Probation
State DUI/DWAI Monitored Clients
Type of Revocation

TYPE:	New Felony		New Misd	emeanor	Techi	nical	TOTAL REV	OCATIONS
DISTRICT	Number	%	Number	%	Number	%	Number	%
1	3	7%	12	27%	30	67%	45	100%
2*	0	0%	0	0%	0	0%	0	0%
3	0	0%	1	50%	1	50%	2	100%
4	8	1%	47	5%	885	94%	940	100%
5	2	13%	6	38%	8	50%	16	100%
6	0	0%	1	2%	52	98%	53	100%
7	0	0%	0	0%	9	100%	9	100%
8	2	2%	5	5%	93	93%	100	100%
9	0	0%	0	0%	13	100%	13	100%
10	1	1%	1	1%	70	97%	72	100%
11	1	50%	0	0%	1	50%	2	100%
12	0	0%	0	0%	6	100%	6	100%
13	7	9%	11	15%	56	76%	74	100%
14	2	29%	1	14%	4	57%	7	100%
15	0	0%	0	0%	0	0%	0	0%
16	0	0%	0	0%	0	0%	0	0%
17	4	4%	5	5%	82	90%	91	100%
18	0	0%	1	33%	2	67%	3	100%
19	0	0%	15	13%	99	87%	114	100%
20	0	0%	0	0%	2	100%	2	100%
21	0	0%	0	0%	0	0%	0	0%
22	0	0%	0	0%	0	0%	0	0%
STATE	30	2%	106	7%	1,413	91%	1,549	100%

Key: New Felony: Includes revocations for a new felony offense committed while on monitoring.

New Misdemeanor: Includes revocations for a new misdemeanor offense committed while on monitoring.

Technical: Includes revocations for technical violations (e.g. drug use, failure to report/attend treatment, etc).

Total Revocations: Total includes all felony, misdemeanor, and technical violations resulting in a revocation from monitoring.

Note: Percentages may not total 100 percent because of rounding.

*Denver District Court. DUI/DWAI cases are filed in Denver County Court, which is not part of the State Court data system.

FY2009 Colorado State Probation State DUI/DWAI Monitored Clients Length of Stay

TYPE:	0-6 mo	nths	7-12 m	onths	13-18 m	onths	19-24 months		25-48 months		49+ months		TOTAL CLOSURES	
DISTRICT	Number	%	Number	%	Number	%	Number	%	Number	%	Number	%	Number	%
1	436	33%	505	38%	273	20%	101	8%	23	2%	0	0%	1,338	100%
2*	0	0%	0	0%	0	0%	0	0%	0	0%	0	0%	0	0%
3	1	1%	44	65%	15	22%	6	9%	2	3%	0	0%	68	100%
4	1,120	41%	1,163	43%	353	13%	77	3%	14	1%	0	0%	2,727	100%
5	257	32%	288	36%	159	20%	65	8%	31	4%	5	1%	805	100%
6	29	6%	193	40%	146	30%	60	12%	52	11%	7	1%	487	100%
7	121	15%	297	38%	124	16%	150	19%	87	11%	3	0%	782	100%
8	42	3%	471	37%	458	36%	187	15%	120	9%	4	0%	1,282	100%
9	122	19%	215	34%	145	23%	82	13%	69	11%	1	0%	634	100%
10	1	0%	8	2%	149	37%	127	32%	110	28%	5	1%	400	100%
11	2	13%	0	0%	1	6%	2	13%	11	69%	0	0%	16	100%
12	14	21%	12	18%	9	14%	16	24%	14	21%	1	2%	66	100%
13	51	13%	107	27%	97	25%	98	25%	37	9%	2	1%	392	100%
14	132	29%	140	31%	73	16%	70	15%	34	7%	7	2%	456	100%
15	29	31%	21	22%	21	22%	11	12%	11	12%	1	1%	94	100%
16	42	41%	20	19%	9	9%	8	8%	21	20%	3	3%	103	100%
17	30	2%	927	55%	389	23%	179	11%	124	7%	49	3%	1,698	100%
18	2	25%	0	0%	0	0%	1	13%	0	0%	5	63%	8	100%
19	275	22%	371	30%	297	24%	178	14%	115	9%	1	0%	1,237	100%
20	0	0%	0	0%	0	0%	6	14%	31	72%	6	14%	43	100%
21	89	29%	148	49%	50	16%	13	4%	4	1%	0	0%	304	100%
22	2	40%	3	60%	0	0%	0	0%	0	0%	0	0%	5	100%
STATE	2,797	22%	4,933	38%	2,768	21%	1,437	11%	910	7%	100	1%	12,945	100%

Note: Percentages may not total 100 percent because of rounding.

*Denver District Court. DUI/DWAI cases are filed in Denver County Court, which is not part of the State Court data system.

FY 2009 Colorado State Probation Total Active DUI/DWAI Monitored Clients on June 30, 2009

DISTRICT	NUMBER
1	626
2*	0
3	118
4	2,864
5	955
6	535
7	862
8	285
9	1,444
10	150
11	31
12	28
13	559
14	653
15	318
16	141
17	1,155
18	315
19	1,762
20	346
21	631
22	4
TOTAL STATE	13,782

^{*}Denver District Court. DUI/DWAI cases are filed in Denver County Court, which is not part of the State Court data system.

Section IX: Glossary of Terms



Probation

Absconder: Refers to probationers who become fugitives and are no longer compliant with

probation supervision.

Adjudication: Refers to a juvenile case indicating that the charges have been proven or the

juvenile has pled guilty to committing a delinquent act. The equivalent for adult

offenders is "conviction."

Investigations: A supplemental report to a Pre- Sentence Report addressing additional cases.

Administrative

Administrative

Includes no services provided to an offender (i.e. in custody in another Closure:

jurisdiction).

Administrative Client Risk Level or

Active:

An assigned supervision level indicating lower supervision need by probation because of other more intensive "supervision" being provided elsewhere (such as jail or an inpatient treatment facility) or minimal conditions of the sentence remain

and more intensive supervision is no longer necessary.

Change of Venue: Occurs when a delinquent juvenile has been transferred from one Colorado

judicial district, where the offense occurred, to another one where the juvenile will receive supervision. Change of Venue typically occurs because the juvenile

resides in a jurisdiction other than where the offense took place.

Client Risk Level:

Probation offenders are classified using a risk assessment instrument. The instrument used for adults are the LSI (Level of Supervision Inventory), the SARA (Spousal Assault Risk Assessment) and the Oregon Sex Offender assessment instrument. The juvenile instrument is the CYO-LSI (Colorado Young Offender Level of Service Inventory) and the O'Brien Sex Offender Assessment is used for juvenile sex offenders. These instruments determine the level of supervision for

an offender (e.g. Maximum, Medium, and Minimum).

Courtesy Transfers: A case that has closed in the supervising jurisdiction and returned to the

originating or sentencing district.

Courtesy Supervision: Occurs when an adult offender has received a probation sentence in one

Colorado judicial district but will be supervised by the probation department in another Colorado judicial district because they reside in that jurisdiction.

Community Corrections: A community-based sentence that is more restricted than probation supervision

but less restrictive than a secure facility. A community corrections sentence typically includes both a residential and non-residential component with supervision from a case manager. Because probation maintains jurisdiction over offenders sentenced to community corrections, they are also monitored by a

probation officer.

Deferred Judgment and Sentence/Adjudication:

Refers to a case status in which the offender, (adult or juvenile) has entered a

plea of guilty and, through an agreement with the district attorney and consent of the court, the case is continued for a set period of time. The offender is usually supervised by probation and upon successful completion of the deferred

judgment the case is dismissed.

Direct File: The District Attorney files a case in which a juvenile is prosecuted as an adult.

Intake: The initial process for setting up the supervision of probationers in the absence of

a pre-sentence investigation. The intake process typically entails a review of the Terms and Conditions of the probation sentence, an assessment of risk and

needs, and initial referral for services.

Refers to offenders who have committed crimes in a state other then where they Interstate:

reside. These offenders apply to have their supervision transferred to their state of residence and are screened by the Interstate Compact Office prior to

acceptance of supervision.

An investigative process conducted by probation officers prior to sentencing on a Investigations:

criminal offense. The information (e.g. risk for re-offense, service needs, criminal, social, education and substance abuse history, impact of the offense on victim(s) etc.) gathered during a pre-sentence investigation is used to inform sentencing

decisions and supervision strategies.

Length of Stay: The period of time an offender is on probation supervision.

Monitoring: DUI/DWAI offenders who as a part of their sentence are required to have their

compliance with court orders monitored by the probation department.

Revoked: The withdrawal of a probation sentence due to a new misdemeanor or felony

offense or a technical violation of the Terms and Conditions of the probation sentence. Following a revocation of probation, the offender is re-sentenced by

the court.

Success: Successful terminations represent those offenders who meet their Terms and

Conditions of their probation sentence and the length of their sentence has

expired.

Technical Violation: Occurs when a probationer has been non-compliant with the Term(s) and

Condition(s) of the probation sentence (e.g. drug use, missed appointments etc).

Transfer Hearing: The court makes a determination after a hearing to prosecute a juvenile as an

adult.

Supreme Court Glossary of Terms

Civil Appeal: A written request to modify or reverse the judgment of a trial court or intermediate

level appellate court in a civil case.

Criminal Appeal: A request to modify or reverse the judgment of a trial court or intermediate level

appellate court in a criminal case.

Habeas Corpus: (Habeas corpus ad subjiciendum) "An independent civil action to determine not

the guilt or innocence of the person held in custody, but whether the custody is unlawful. Common grounds for relief under the writ include a conviction based on illegally obtained evidence, a denial of effective assistance of counsel, or a conviction by a jury that was improperly selected and impaneled. Use of the writ is not limited to criminal matters. It is also available in civil matters, as, for example, to challenge a person's custody of a child or the institutionalization of a

person declared incompetent." (http://dictionary.lp.findlaw.com)

Interlocutories: An interlocutory appeal is one which is not determinable of the controversy, but

which is necessary for a suitable adjudication of the merits. Colorado Appellate Rule 4.1 governs interlocutory appeals in criminal cases and provides that the state may file an interlocutory appeal in the Supreme Court from a district court ruling granting a motion in advance of the trial by the defendant for the return of property and to suppress evidence or to suppress an extra-judicial confession or

admission. This is only one example of an interlocutory appeal.

Interrogatories: Pursuant to Article VI, section 3 of the state Constitution, the Court may be

required to answer "important questions upon solemn occasions" propounded by the Governor, the Senate, or the House of Representatives. These questions are

called "interrogatories."

Judicial Discipline or Disability: Judges who are alleged to have engaged in misconduct or to be suffering from a

disability which is or is likely to become of a permanent character may be subject

to judicial discipline. The Colorado Commission on Judicial Discipline

investigates such allegations and, if it concludes that the judge has engaged in misconduct or is disabled, it may recommend to the Supreme Court a range of sanctions, including removal of the judge from office, retirement of the judge for a disability, reprimand or censure of the judge, or assessment of costs against the

judge.

Original Proceedings: Colorado Rules of Civil Procedure 21 provides the Colorado Supreme Court with

discretion to exercise original jurisdiction in extraordinary circumstances where no other remedy is available. Original proceedings are used to test whether the trial court is proceeding without jurisdiction or in excess of its jurisdiction and to review a serious abuse of discretion when an appellate remedy would be inadequate. The remedy in an original proceeding takes the form of a special mandate from the Supreme Court addressed to an individual, official body, or lower court and may be used to restrain or compel the acts of a trial court. The

Court issues a "rule to show cause" why the relief requested in the petition should not be granted. After considering the written briefs, the Supreme Court

either makes the rule absolute (grants the relief requested) or discharges the rule (denies the relief requested).

Petitions in Certiorari: A writ of common la

A writ of common law origin issued by a superior to an inferior court requiring the latter to produce a certified record of a particular case tried therein. The writ is generally issued so that the issuing court may inspect the proceedings and determine whether there have been any irregularities. Like the United States Supreme Court, the Colorado Supreme Court uses the writ as a discretionary device to choose which cases it wishes to hear. Colorado Appellate Rules 49-58

govern writs of certiorari.

Reapportionment: Article 5, section 48 of the state Constitution provides that after the decennial federal census, the senatorial districts and representative districts shall be

established, revised, or altered, and the members of the Senate and the House of Representatives apportioned among them, by a Colorado reapportionment

commission. The commission must publish a preliminary plan for

reapportionment of the members of the General Assembly and shall hold public hearings thereon. After the completion of such hearings, the commission must finalize its plan and submit the same to the Colorado Supreme Court for review and determination as to whether the plan meets constitutional standards. The Supreme Court must either approve the plan or return the plan and the court's reasons for disapproval to the commission. If the plan is returned, the

commission shall revise and modify it to conform to the court's requirements and resubmit the plan to the court. If the plan is approved by the court, it shall be filed

with the secretary of state for implementation.

Request for Stay Pending Appeal:

A stay is a suspension of the case or some designated proceedings within it. Colorado Appellate Rule 8 governs stays pending appeal.

colorado / appointo / tallo o governo etajo ponanig appoai.

Rule 21.1: This rule of appellate procedure governs certification of questions of law to the

Colorado Supreme Court by the United States Supreme Court, federal courts of appeals, federal district courts, and the federal Court of Claims. Under the rule, a certifying court may request that the Colorado Supreme Court answer a question of law if there is involved in any proceeding before the certifying court a question of state law which may be determinative of the cause pending and to which it appears that there is no controlling precedent in the Colorado Supreme Court's

decisions.

Special Concurrences: An opinion in which a justice expresses agreement with the particular result in a

given case while objecting to a line of reasoning. The special concurrence may

relate to the majority opinion in its entirety or to the result only.

Statutory Reviews: Section 1-40-107, C.R.S., provides a mechanism by which registered electors

who meet certain criteria and who believe that a ballot title contains multiple subjects may petition the Supreme Court to review the title board's action or

decision.

Unauthorized Practice: The practice of law by one who is not licensed as an attorney in Colorado. The

Supreme Court has the exclusive jurisdiction to define the practice of law and to prohibit the unauthorized practice of law within the state (see C.R.C.P. 229

through 240.1).

Trial Court Glossary of Terms

Administrative Support Order: Cases in which the delegate child support unit (typically the department of social

services) files a paternity or child support case (See §26-13.5-101 C.R.S.).

Ancillary Proceedings: A type of probate filing in which a probate case had been opened in another state

but the decedent had property in the state of Colorado.

Breach of Contract: A civil case in which the plaintiff claims parties made an agreement either written

or otherwise and the other side has breached this contract (e.g. §13-80-102

C.R.S.).

Breach of Warranty: A civil case in which a plaintiff claims that a product does not perform as

represented.

C.R.C.C.P.: Abbreviation for Colorado Rules of County Civil Procedure

C.R.C.P.: Abbreviation for Colorado Rules of Civil Procedure

C.R.S.: Abbreviation for Colorado Revised Statutes.

Civil Protection Orders: (Prior to 7/1/03, known as Restraining Orders). District and county courts have

original concurrent jurisdiction to issue temporary or permanent civil protection orders for any of the following purposes: 1) to prevent assaults and threatened bodily harm; 2) to prevent domestic abuse; 3) to prevent emotional abuse of the elderly; and 4) to prevent stalking (See 13-14-102 C.R.S. and 13-1-136 C.R.S.

and C.R.C.C.P. Rule 365)

Condemnation: A civil case in which the plaintiff, usually the Department of Transportation but

may be a city or state district, is asking that property be condemned and taken so

that it may be put to that department's use (See §38-3-105 C.R.S.).

County Court Counter Claim: A civil case in which a defendant desires to counterclaim against the Plaintiff. In

County Court if the counterclaim exceeds the jurisdiction of County Court, a transfer of the case to District Court may be requested by the defendant or made

automatically by the court (See C.R.C.P. 313).

County Felony: Criminal felony cases that have preliminary work done at the County Court level

before being bound over (sent) to District Court.

Covenant: Provisions in a deed limiting the use of the property and prohibiting certain uses.

Breach of covenant claims are usually filed by homeowners associations.

Criminal Non-support: A criminal action for the non-payment of child support.

Declaratory Judgment: A civil case in which the plaintiff is asking the court to declare (order) something.

It is used to settle and gain relief from uncertainty with respect to rights, status, or

other legal relations.

Dependency and Neglect: A child is dependent or neglected if a parent, guardian, or legal custodian has

abandoned the child or has subjected the child to mistreatment or abuse, whether the parent is or is not at fault. In addition, a child is dependent or neglected if the child has run away from home or is beyond the control of his or

her parents (For other examples, see §19-3-102 C.R.S.).

Determination of Interests: A civil case in which the plaintiff asks the court to determine his or her interest in

something (e.g. two attorneys have been partners in a law practice. Now the partnership is being dissolved, and the attorneys cannot agree on who gets what, for example: furniture, computer, client

list, etc.).

Disposition: The final settlement of a matter. With reference to decisions announced by a

court, a judge's ruling is commonly referred to as a disposition.

Distraint Warrant: A filing by the State Department of Revenue for a judgment for outstanding state

taxes that allows for a lien to be placed on the debtor's assets.

Expedited Placement: A dependency and neglect case in which at least one child of the family is under

the age of 6 years on the date the petition is filed qualifies as an Expedited

Permanency Planning (EPP) case (§19-3-104 C.R.S.).

Felony: A crime punishable by death or by imprisonment in a state penal institution.

Forcible Entry and Detainer: Eviction; a civil case in which the plaintiff is seeking to regain possession of

leased real property and possibly money damages (See §13-40-110 C.R.S.).

Foreclosure other than Rule 120: A legal proceeding to terminate a mortgager's interest in property,

instituted by the lender either to gain title or to force a sale in order to satisfy the

unpaid debt secured by the property (See §38-38-701 C.R.S.).

Foreign Judgment: A judgment from any state or federal court granting or denying recovery for a

sum of money other than judgments for taxes, a fine or other penalty, or a judgment for support in family or matrimonial matters (See §13-53-102 C.R.S.).

Goods Sold and Delivered: A civil case in which the plaintiff claims that defendant purchased products, not

services, but has failed to pay for them.

Incoming Registration of

Support:

A domestic case in which a person had a Support Order that was entered in another state and he or she wants to enforce the case here, generally to modify the support order or to issue garnishments or wage assignments.

Infraction: A breach, violation, or infringement, as of a law, contract, right, or duty. A

violation of a statute for which the only sentence authorized is a fine.

Injunctive Relief: Plaintiff asks the court to restrain or enjoin another party from taking an action

that may cause harm or result in injury, loss or damage to the plaintiff. May also

include a temporary protection order. (See C.R.C.P. 65)

Intestate-Formal: Formal probate proceedings, with no will involved, may be commenced by an

interested person filing a petition and, after notice and hearing, the court enters an order, adjudicates intestacy, determines heirs and appoints a personal

representative.

Informal probate proceedings, with no will involved, may be commenced by an

interested person filing an application for informal appointment.

Lien: A civil case in which the plaintiff has provided goods and/or services to a party,

and has not been paid. Plaintiff retains right to hold property until payment for services is received. If services were provided on real property, see Mechanic's

Lien. (See §38-22-101 C.R.S.)

Mechanic's Lien: Plaintiff has provided goods and/or services on a property (real property) for

which he or she has not been paid and plaintiff has subsequently filed a lien

against the property to ensure payment. (See §38-22-101 C.R.S.)

Misdemeanor: A criminal offense punishable by a sentence in the county jail.

Money: A civil case in which the plaintiff claims a demand for money owed.

Note: A civil case in which the plaintiff claims defendant has signed a note (a

borrower's legally binding written promise to repay a debt to a lender on a

specified date) and has defaulted on the payment for that note.

Outgoing Registration of UIFSA:

An administrative order filed by the Department of Health Services that

it wants to have enforced in another state.

Public Administrator Statement: A type of probate filing. The public administrator files statements of

accounts in small estates.

Public Utilities Commission: A review of a decision by the Public Utilities Commission for the purpose of

having the lawfulness of the final decision inquired into and determined. (See

§40-6-115 C.R.S.)

Registration of Foreign Decree: When a party to a domestic relations case, filed in another state, seeks to

register (or file) an out-of-state case into the State of Colorado for purposes of

enforcement. (See §14-11-101 C.R.S.)

Replevin: A civil case in which a party having right to possession is asking to recover from

another who has either wrongfully taken or detained property. (See C.R.C.P.

104.)

Restraining Orders: See Civil Protection Orders

Rule 105 Quiet Title: Plaintiff asks the court to determine the rights of all parties with respect to real

property and its possession (See C.R.C.P. 105 and C.R.C.P. 105.1(b)).

Rule 106 Writs/Contempt: A civil case brought in District Court that allows for relief to be obtained in the

following instances: 1) where any person not being committed or detained for any criminal or supposed criminal matter is illegally confined or restrained; 2) to

compel a lower judicial body, governmental body, corporation, board, officer or person to perform an act which the law specially enjoins as a duty resulting from an office, trust, or station, or to compel the admission of a party to the use and enjoyment of a right or office to which he is entitled, and from which he is unlawfully precluded; 3) when any person usurps, intrudes into, or unlawfully holds or exercises any office or franchise; 4) where any governmental body or officer or any lower judicial body exercising judicial or quasi-judicial functions has exceeded its jurisdiction or abused its discretion, and there is no remedy otherwise provided by law.

Rule 120 Deed of Trust: A party holding interest in property through an instrument in which there is default

on the instrument, may ask the court to order the property sold by the public

trustee (See C.R.C.P. Rule 120).

Services Rendered: A civil case in which a party performs a service but is not compensated as

agreed.

Single Transaction: A type of probate filing in which the court, without appointing a conservator, may

enter an order to authorize, direct or ratify any transaction necessary or desirable

for the best interests of the protected person.

Special Administrator-Formal: A type of probate filing. A Special Administrator may be appointed by the Court

on petition of any interested person and finding, after notice and hearing, that appointment is necessary to preserve the estate or secure its proper administration, including when a personal representative cannot or should not

act. (See §15-12-614 C.R.S.)

Special Administrator-Informal: A type of probate filing. A Special Administrator may be appointed informally by

the Registrar on application of any interested person when necessary to protect the estate of a decedent prior to the appointment of a general personal representative or if a prior appointment has been terminated. (See §15-12-614 C.R.S.) Note there is a general policy in most courts to accept only formal

proceedings.

Special District: Persons proposing the organization of a special district (i.e. water, fire protection,

metropolitan, park & recreation, sanitation etc.) may petition the court for the

organization of the district. (See §32-1-301 C.R.S.)

Specific Performance: A civil case in which the plaintiff claims that a contract exists between parties and

one party has failed to perform the conditions of the contract. The plaintiff asks

the court to order that the conditions of the contract be performed.

Test at e-Formal: A probate filing. A formal proceeding for adjudication regarding the priority or

qualification of one who is an applicant for appointment as personal representative, or of one who previously has been appointed personal representative in informal proceedings, or if an issue concerning the testacy of

the decedent is or may be involved (See §15-12-414 C.R.S.).

Test at e-Inf or mal: A probate filing. An informal probate of will and informal appointment of personal

representative.

Termination (terminated case): A case in which all outstanding issues have been resolved; a case that has

reached final resolution.

Uniform Veterans Guardianship

Act: A type of probate filing, commonly referred to as a UVGA case, which applies to

beneficiaries of monies from the Veterans Administration. The word guardian and guardianship is used but in essence this is a conservatorship and essentially

treated as a conservatorship.

Writ of Habeas Corpus: Plaintiff claims that he or she has been illegally confined and is asking for an

order releasing him or her. (See §13-45-101 C.R.S. and §13-45-102 C.R.S.)